The

Technical Bulletins

of

Dianetics and Scientology

by

L. Ron Hubbard

FOUNDER OF DIANETICS AND SCIENTOLOGY

Volume

XII

1978-1979

I will not always be here on guard.

The stars twinkle in the Milky Way
And the wind sighs for songs

Across the empty fields of a planet
A Galaxy away.

You won't always be here.

But before you go,


Whisper this to your sons

And their sons—

"The work was free.

Keep it so."

L. RON HUBBARD



L. Ron HubbardFounder of Dianetics and Scientology

EDITOR'S NOTE

This is Volume XII of *The Technical Bulletins of Dianetics and Scientology* by L. Ron Hubbard. It contains the many fantastic technical breakthroughs achieved by Ron during the latter part of 1978 up to the end of 1979, carrying on directly from where Volume XI ends.

As in other Technical Volumes, if an issue has been revised, replaced, or canceled, this has been indicated in the upper right-hand corner along with the date of the issue which should be referred to.

The Chronological Contents shows at what point on the time track each issue in this volume was released, and the Long Contents gives you a breakdown of the subject content of each separate HCOB or issue.

In the Subject Index at the back of this volume. main entries appear in boldface type to make it easy to find any subject.

If the title of a bulletin is known but not the date of issue, the Alphabetical List of Titles may be consulted to locate the issue fast.

Lastly, the Cancellations and Revisions lists show you which issues in previous Technical Volumes have been canceled or revised by issues presented in Volume XII.

The Editor

TECHNICAL BULLETINS 1978-1979

CONTENTS

1961

8	June R	E-Meter Watching (revised 22 Feb. 1979)	1
		1965	
16	Nov. R	E-Meter Sensitivity Setting (revised 22 Feb. 1979)	4
		1966	
10	Feb. R	Tech Recovery (HCO PL) (revised 22 Feb. 1979)	5
11	Feb. R	Free Needles, How to Get Them on a Pc (revised 22 Feb . 1979)	9
		1967	
12	Feb.	The Responsibilities of Leaders (corrected and reissued 4 Sept. 1979)	11
		1969	
19	May RB	Drug and Alcohol Cases—Prior Assessing (re-revised 14 Nov. 1978)	22
16	Aug. R	Handling Illness in Scientology (revised 25 Sept. 1978)	24
		1970	
7	Apr. RB	Green Form (HCO PL) (revised 8 Dec. 1978)	27
11	Apr. R	Auditing Past Exterior (Int. RD. Series 6) (revised 23 Sept. 1978)	32
6	May R	Blows—Auditing Past Exterior (Int. RD. Series 7) (revised 24 Sept. 1978)	34
27	May R	Unreading Questions and Items (revised 3 Dec. 1978)	36
30	May R	Interiorization Intensive—2-Way Comm (Int. RD. Series 3) (revised 23 Sept. 1978)	38
20	Aug. R	Interiorization Rundown Musts (Int. RD. Series 8) (revised 23 Sept. 1978)	40
		1971	
4	Jan. R	Exteriorization and High TA—The Interiorization Rundown Revised (Int. RD. Series 2) (revised 24 Sept. 1978)	43

1971 (cont.)

13	Jan. R	Exteriorization (Int. RD. Series 9) (revised 24 Sept. 1978)	51
7	Mar. R	Use of Quadruple Dianetics (C/S Series 28RA-1RA) (revised 12 Dec. 1978)	53
15	Mar. R	Data Series Auditing (HCO PL) (Data Series 21R) (revised 6 Jan. 1979)	56
4	Apr. R	Use of Quad Dianetics (C/S Series 32RA-1RC) (revised 12 Dec. 1978)	57
30	June RB	Expanded Green Form 40RD—EXGF 40RD (revised 4 Dec. 1978)	60
3	July R	Auditing by Lists (revised 22 Feb. 1979)	70
15	July RC	Drug Handling (C/S Series 48RD) (NED Series 9RB) (re-revised 31 Jan . 1979)	73
24	Sept. R	Interiorization Rundown—Correction Drill: Date to Blow/ Locate to Blow (Int. RD. Series 11) (revised 24 Sept. 1978)	79
29	Oct. RA	Int Rundown Correction List Revised (Int. RD. Series 12) (re-revised 24 Sept. 1978)	84
9	Dec. RC	PTS Rundown, Audited (re-revised 8 Dec. 1978)	90
16	Dec. RB	Interiorization Errors (C/S Series 35RB, Int. RD. Series 10) (re-revised 24 Sept. 1978)	98
17	Dec. RB	Interiorization Summary (Int. RD. Series 15, C/S Series 23RB) (re-revised 24 Sept. 1978)	102
		1972	
1	Jan. RB	LIX Hi-Lo TA List Revised (revised 10 Feb. 1977) 107	
20	Jan. R	PTS RD Addition (revised 8 Dec. 1978) 124	
3	June RA	PTS Rundown, Final Step (re-revised 8 Dec. 1978) 126	
		1973	
30	Jan. RC	Method 9 Word Clearing the Right Way (W/C Series 46RC) (revised 19 Dec. 1979) 128	
7	Apr. RA	Gradients in TRs (revised 22 Feb. 1979)	142
15	Oct. RB	Nulling and F/Ning Prepared Lists (C/S Series 87RB) (re-revised 4 Dec. t978)	144
24	Nov. RD	Short Hi-Lo TA Assessment C/S (C/S Series 53RL SF) (revised 30 Oct. 1978)	147
24	Nov. RE	C/S Series 53RL LF (Long Form) (revised 30 Oct. 1978)	150
		1974	
18	Mar. R	E-Meters—Sensitivity Errors (revised 22 Feb. 1979) 154	
		1975	
29	Mar. R	Antibiotics, Administering of (revised 23 Oct. 1978) 156	

1977

14	June -1	Paid Comps Simplified—Addition I —C/S Series 81RA—Auditor's Rights Modified—Addition I (addition of 12 June 1979)	162
		1978	
6	Feb. RA	The Purification Rundown Replaces the Sweat Program (re-revised 4 Dec. 1979)	163
6	Feb.RA-1	The Purification Rundown—Errata and Additions (addition of 20 Dec. 1979)	180
23	Mar. RA	Clearing Words (W/C Series 59RA) (revised 14 Dec. 1979)	182
19	Sept. R	The End of Endless Drug RDs (revised 31 Jan. 1979)	185
19	Sept. R	The End of Endless Drug Rundowns Repair List (revised 31 Jan. 1979)	187
24	Sept. RA	The End of Endless Int Repair Rundown (Int. RD. Series 4RA) (revised 21 Feb. 1979)	189
24	Sept.	Preassessment, AESPs and Int (Int. RD. Series 13)	199
24	Sept.	Dianetic Clear	200
25	Sept.	Quad Commands for Int Buttons (Int. RD. Series 5)	201
25	Sept.	Starrate Checkouts for Interiorization Rundown (Int. RD. Series 14)	206
29	Sept.	FESing of Folders and Full Flow Tables	209
3	Oct.	NED Rule	210
4	Oct.	Interiorization Handling Simplified (Int. RD. Series 1)	211
16	Oct.	Repair Correction List	214
16	Oct.	C/S Checklist of Int Errors (Int. RD. Series 16, C/S Series 102)	217
30	Oct.	C/S Series 53, Use of	220
30	Oct.	Courses—Their Ideal Scene	223
10	Nov. R	Proclamation—Power to Forgive (revised 3 Dec. 1978)	225
10	Nov. R-1	Proclamation: Power to Forgive Addition (addition of 26 Nov. 1978)	227
15	Nov.	Dating and Locating	228
19	Nov.	L & N Lists—The Item "Me"	237
27	Nov.	Word Clearing Correction List (W/C Series 35RF)	238
28	Nov.	Auditors Who Miss Withholds, Penalty	242
29	Nov.	Dianetic Clear Attests (C/S Series 104)	243
30	Nov.	Confessional Procedure	245
	Dec.	What Is Scientology?	251
1	Dec.	Programming the Dianetic Clear for His Next Step	252
3	Dec.	Unreading Flows	253
4	Dec.	How to Read through an F/N	254
5	Dec.	Dianetic Clear Attests—Additional Data (C/S Series 105)	256
6	Dec.	Revivification	259

1978 (cont.)

7	Dec.	HCOB 1 October 1978, HCOB 6 October 1978 on Bright Think Rundown Withdrawn	260
8	Dec.	Green Form and Expanded Green Form 40RDs Use of	261
9	Dec.	HCO PL 23 Oct. 76 and BPL 29 Nov. 1976 Canceled (HCO PL)	263
13	Dec. R	Pc Set-Ups and C/S 53 (revised 24 Sept. 1979)	264
17	Dec.	Ron's Journal 30—1978—The Year of Lightning Fast New Tech (LRH ED 301 INT)	265
29	Dec.	The Suppressed Person Rundown	276
30	Dec. R	Suppressed Person Rundown Problems Processes (revised 6 Jan. 1979)	279
31	Dec.	Outline of PTS Handling	290
31	Dec.	Educating the Potential Trouble Source, the First Step Toward Handling: PTS C/S-1	293
		1979	
6	Jan.	HCOB 24 July 1970 and HCOB 28 August 1970RA Canceled (<i>canceled—see</i> HCOB 28 Aug. 1970RB Vol. XIII)	300
6	Jan.	Correction to Ron's Journal 30—Requirements for Super Power Auditors (LRH ED 301-1 INT)	301
9	Jan.	BTB Cancellation	302
17	Jan.	A New Type of Crime (HCO PL)	303
19	Jan.	Cancellation (HCO PL) (Data Series 47)	304
28	Jan.	C/S Qualifications	304
31	Jan.	Mood Drills	305
3	Feb.	Change the Civilization Eval (corrected and reissued 8 Feb. 1979)	307
3	Feb.	Confront Tech Has to Be Part of the TR Checksheet	311
7	Feb. R	E-Meter Drill 5RA—Can Squeeze (revised 15 Feb. 1979)	312
9	Feb.	How to Defeat Verbal Tech	317
15	Feb.	Verbal Tech: Penalties	318
21	Feb.	E-Meter Essentials Errata Sheet (HCO PL) (corrected and reissued 6 May 1979)	319
22	Feb.	Errata—P.A.B. No. 147 (HCO PL)	324
	Mar.	Group Auditor's Handbook	325
4	Mar. R	Art in Its Basics (Art Series 6) (revised 30 Dec. 1979)	326
5	Mar. R	Dianetic Clear False Declares (revised 6 Mar. 1979)	328
26	Mar. RB	Misunderstood Words and Cycles of Action (Esto Series 35RB, W/C Series 60RB, Product Debug Series 7R) (revised 2 Sept. 1979)	329
15	Apr.	Fine Arts versus Illustrations (Art Series 7)	331
30	Apr.	Auditing the Dianetic Clear (C/S Series 106)	331
- 0	P		JJ2

1979 (cont.)

May	Dianetic Clear Special Intensive	333
May	Dianetic Clear Special Intensive Assessment List	339
May	Dianetic Clear Special Intensive—C/S and Auditor Requirements	344
June	A Professional (Art Series 8)	346
June	Crashing Mis-Us: The Key to Completed Cycles of Action; and Products (W/C Series 61, Product Debug Series 3)	347
June	The Crashing Mis-U Repair List—LC1 (Product Debug Series 4, W/C Series 62)	357
July	Crashing Mis-U Definition	360
July	The "Elusive" Mis-U or Crashing Mis-U (Product Debug Series 5, W/C Series 63)	361
July	The Misunderstood Word Defined (W/C Series 64)	363
Aug.	False Data Stripping (Product Debug Series 8, Esto Series 36)	367
Aug.	High Crime—Addition—High Crime Checkouts and Word Clearing	375
Aug.	Twinning	377
Aug.	Crashing Mu's Blocks to Finding Them (W/C Series 659 Product Debug Series 6)	386
Aug.	Product Debug Repair List (Product Debug Series 10)	391
Aug.	Debug Tech (HCO PL) (Product Debug Series 1, Esto Series 37)	400
Aug.	Debug Tech Checklist (HCO PL) (Esto Series 389	
	Product Debug Series 2)	408
Sept.	Cancellation of Destructive BTBs and BPLs on TRs	417
Sept.	Flying Ruds in Cramming (Cramming Series 19)	421
Oct.	Conceptual Understanding (W/C Series 66)	425
Oct.	SSO Responsibility for Standard Staff Courses (HCO PL)	426
Dec.	Auditor Assignment Policies, Cramming Assignment Policies (C/S Series 107, Cramming Series 20, Qual Corrective Actions on OTs Series 1)	431
Dec.	,	433
Dec.	How to Build a Sauna	439
	Subject Index	449
	Alphabetical List of Titles	507
	Cancellations and Revisions	509
	May May May May May May May June June July July Aug. Aug. Aug. Aug. Aug. Aug. Aug. Aug.	May Dianetic Clear Special Intensive Assessment List May Dianetic Clear Special Intensive—C/S and Auditor Requirements June A Professional (Art Series 8) June Crashing Mis-Us: The Key to Completed Cycles of Action; and Products (W/C Series 61, Product Debug Series 3) June The Crashing Mis-U Repair List—LC1 (Product Debug Series 4, W/C Series 62) July Crashing Mis-U Definition July The "Elusive" Mis-U or Crashing Mis-U (Product Debug Series 5, W/C Series 63) July The Misunderstood Word Defined (W/C Series 64) Aug. False Data Stripping (Product Debug Series 8, Esto Series 36) Aug. High Crime—Addition—High Crime Checkouts and Word Clearing Aug. Twinning Aug. Crashing Mu's Blocks to Finding Them (W/C Series 659 Product Debug Series 6) Aug. Product Debug Repair List (Product Debug Series 10) Aug. Debug Tech (HCO PL) (Product Debug Series 1) Esto Series 37) Aug. Debug Tech Checklist (HCO PL) (Esto Series 389 Product Debug Series 2) Sept. Cancellation of Destructive BTBs and BPLs on TRs Sept. Flying Ruds in Cramming (Cramming Series 19) Oct. Conceptual Understanding (W/C Series 66) Oct. SSO Responsibility for Standard Staff Courses (HCO PL) Dec. Auditor Assignment Policies, Cramming Assignment Policies (C'S Series 107, Cramming Series 20, Qual Corrective Actions on OTs Series 1) Dec. TRs Basics Resurrected Dec. How to Build a Sauna

The Chronological Contents is a full contents list showing the chronology of the issues in this volume. It lists the issues under the date when each was last revised or reissued. If the issue has never been revised or reissued then it is simply listed under its original issue date. Persons who wish to study the HCOBs in chronological sequence will find the Chronological Contents especially useful.

1977

10 Feb.	LIX Hi-Lo TA List Revised (revision of HCOB I Jan. 1972)	107
	1978	
23 Sept.	Auditing Past Exterior (Int. RD. Series 6) (revision of HCOB 11 Apr. 1970)	32
23 Sept.	Interiorization Intensive—2-Way Comm (Int. RD. Series 3) (revision of HCOB 30 May 1970)	38
23 Sept.	Interiorization Rundown Musts (Int. RD. Series 8) (revision of HCOB 20 Aug. 1970)	40
24 Sept.	Blows—Auditing Past Exterior (Int. RD. Series 7) (revision of HCOB 6 May 1970)	34
24 Sept.	Exteriorization and High TA—The Interiorization Rundown Revised (Int. RD. Series 2) (revision of HCOB 4 Jan. 1971)	43
24 Sept.	Exteriorization (Int. RD. Series 9) (revision of HCOB 13 Jan. 1971)	51
24 Sept.	Interiorization Rundown—Correction Drill: Date to Blow/ Locate to Blow (Int. RD. Series 11) (revision of HCOB 24 Sept. 1971)	79
24 Sept.	Int Rundown Correction List Revised (Int. RD. Series 12) (re-revision of HCOB 29 Oct. 1971)	84
24 Sept.	Interiorization Errors (C/S Series 35RB, Int. RD. Series 10) (re-revision of HCOB 16 Dec. 1971)	98
24 Sept.	Interiorization Summary (Int. RD. Series 15, C/S Series 23RB) (re-revision of HCOB 17 Dec. 1971)	102
24 Sept.	Preassessment, AESPs and Int (Int. RD. Series 13)	199
24 Sept.	Dianetic Clear	200
25 Sept.	Handling Illness in Scientology (revision of HCOB 16 Aug. 1969)	24
25 Sept.	Quad Commands for Int Buttons (Int. RD. Series 5)	201
25 Sept.	Starrate Checkouts for Interiorization Rundown (Int. RD. Series 14)	206
29 Sept.	FESing of Folders and Full Flow Tables	209
3 Oct.	NED Rule	210
4 Oct.	Interiorization Handling Simplified (Int. RD. Series 1)	211
16 Oct.	Repair Correction List	214
16 Oct.	C/S Checklist of Int Errors (Int. RD. Series 16, C/S Series 102)	217

23 Oct.	Antibiotics, Administering of (revision of HCOB 29 Mar. 1975)	156
30 Oct.	Short Hi-Lo TA Assessment C/S (C/S Series 53RL SF) (revision of HCOB 24 Nov. 1973)	147
30 Oct.	C/S Series 53RL LF (Long Form) (revision of HCOB 24 Nov. 1973)	150
30 Oct.	C/S Series 53, Use of	220
30 Oct.	Courses—Their Ideal Scene	223
15 Nov.	Dating and Locating	228
19 Nov.	L & N Lists—The Item "Me"	237
26 Nov.	Proclamation: Power to Forgive Addition (addition to HCOB 10 Nov. 1978R)	227
27 Nov.	Word Clearing Correction List (W/C Series 35RF)	238
28 Nov.	Auditors Who Miss Withholds, Penalty	242
29 Nov.	Dianetic Clear Attests (C/S Series 104)	243
30 Nov.	Confessional Procedure	245
Dec.	What Is Scientology?	251
1 Dec.	Programming the Dianetic Clear for His Next Step	252
3 Dec.	Unreading Questions and Items (revision of HCOB 27 May 1970)	36
3 Dec.	Proclamation—Power to Forgive (revision of HCOB 10 Nov. 1978)	225
3 Dec.	Unreading Flows	253
4 Dec.	Expanded Green Form 40RD—EXGF 40RD (revision of HCOB 30 June 1971)	60
4 Dec.	Nulling and F/Ning Prepared Lists (C/S Series 87RB) (re-revision of HCOB 15 Oct. 1973)	144
4 Dec.	How to Read through an F/N	254
5 Dec.	Dianetic Clear Attests—Additional Data (C/S Series 105)	256
6 Dec.	Revivification	259
7 Dec.	HCOB 1 October 1978, HCOB 6 October 1978 on Bright Think Rundown Withdrawn	260
8 Dec.	Green Form (HCO PL) (revision of HCO PL 7 Apr. 1970)	27
8 Dec.	PTS Rundown, Audited (re-revision of HCOB 9 Dec. 1971)	90
8 Dec.	PTS RD Addition (revision of HCOB 20 Jan. 1972)	124
8 Dec.	PTS Rundown, Final Step (re-revision of HCOB 3 June 1972)	126
8 Dec.	Green Form and Expanded Green Form 40RD, Use of	261
9 Dec.	HCO PL 23 Oct. 76 and BPL 29 Nov. 1976 Canceled (HCO PL)	263
12 Dec.	Use of Quadruple Dianetics (C/S Series 28RA-1RA) (revision of HCOB 7 Mar. 1971)	53
12 Dec.	Use of Quad Dianetics (C/S Series 32RA-1RC) (revision of HCOB 4 Apr. 1971)	57
17 Dec.	Ron's Journal 30—1978—The Year of Lightning Fast New Tech (LRH ED 301 Int)	265

29 Dec.	The Suppressed Person Rundown	276
31 Dec.	Outline of PTS Handling	290
31 Dec.	Educating the Potential Trouble Source, The First Step Toward Handling: PTS C/S-1	293
	1979	
6 Jan.	Data Series Auditing (HCO PL) (Data Series 21R) (revision of HCO PL 15 Mar. 1971)	56
6 Jan.	Suppressed Person Rundown Problems Processes (revision of HCOB 30 Dec. 1978)	279
6 Jan.	HCOB 24 July 1970 and HCOB 28 August 1970RA Canceled (canceled—see HCOB 28 Aug. 1970RB Vol. XIII)	300
6 tan.	Correction to Ron's Journal 30—Requirements for Super Power Auditors (LRH ED 301-1 INT)	301
9 Jan.	BTB Cancellation	302
17 Jan.	A New Type of Crime (HCO PL)	303
19 Jan.	Cancellation (HCO PL) (Data Series 47)	304
28 Jan.	C/S Qualifications	304
31 Jan.	Drug Handling (C/S Series 48RD, NED Series 9RB) (revision of HCOB 15 July 1971)	73
31 Jan.	The End of Endless Drug RDs (revision of HCOB 19 Sept. 1978)	185
31 Jan.	The End of Endless Drug Rundowns Repair List (revision of HCOB 19 Sept. 1978)	187
31 Jan.	Mood Drills	305
3 Feb.	Confront Tech Has to Be Part of the TR Checksheet	311
8 Feb.	Change the Civilization Eval (correction and reissue of HCOB 3 Feb. 1979)	307
9 Feb.	How to Defeat Verbal Tech	317
15 Feb.	E-Meter Drill 5RA—Can Squeeze (revision of HCOB 7 Feb . 1979)	312
15 Feb.	Verbal Tech: Penalties	318
21 Feb.	The End of Endless Int Repair Rundown (Int. RD. Series 4RA) (revision of HCOB 24 Sept. 1978)	189
22 Feb.	E-Meter Watching (revision of HCOB 8 June 1961)	1
22 Feb.	E-Meter Sensitivity Setting (revision of HCOB 16 Nov. 1965)	4
22 Feb.	Tech Recovery (HCO PL) (revision of HCO PL 10 Feb. 1966)	5
22 Feb.	Free Needles, How to Get Them on a Pc (revision of HCOB 11 Feb . 1966)	9
22 Feb.	Auditing by Lists (revision of HCOB 3 July 1971)	70
22 Feb.	Gradients in TRs (revision of HCOB 7 Apr. 1973)	142
22 Feb.	E-Meters—Sensitivity Errors (revision of HCOB 18 Mar. 1974)	154
22 Feb.	Errata—P.A.B. No. 147 (HCO PL)	324
Mar.	Group Auditor's Handbook	325

6 Mar.	Dianetic Clear False Declares (revision of HCOB 5 Mar. 1979)	328
15 Apr.	Fine Arts versus Illustrations (Art Series 7)	331
30 Apr.	Auditing the Dianetic Clear (C/S Series 106)	332
2 May	Dianetic Clear Special Intensive	333
2 May	Dianetic Clear Special Intensive Assessment List	339
3 May	Dianetic Clear Special Intensive—C/S and Auditor Requirements	344
6 May	E-Meter Essentials Errata Sheet (HCO PL) (correction and reissue of HCO PL 21 Feb. 1979)	319
10 June	A Professional (Art Series 8)	346
12 June	Paid Comps Simplified—Addition I —C/S Series 81 RA—Auditor's Rights Modified—Addition I (addition to HCOB 14 June 1977 and HCOB 16 June 1972RA)	162
17 June	Crashing Mis-Us: The Key to Completed Cycles of Action and Products (W/C Series 61, Product Debug Series 3)	347
18 June	The Crashing Mis-U Repair List—LC1 (Product Debug Series 4, W/C Series 62)	357
7 July	Crashing Mis-U Definition	360
16 July	The "Elusive" Mis-U or Crashing Mis-U (Product Debug Series 5, W/C Series 63)	361
17 July	The Misunderstood Word Defined (W/C Series 64)	363
7 Aug.	False Data Stripping (Product Debug Series 8, Esto Series 36)	367
19 Aug.	High Crime—Addition—High Crime Checkouts and Word Clearing	375
21 Aug.	Twinning	377
23 Aug.	Crashing MUs, Blocks to Finding Them (W/C Series 65, Product Debug Series 6)	386
23 Aug.	Product Debug Repair List (Product Debug Series 10)	391
23 Aug.	Debug Tech (HCO PL) (Product Debug Series 1, Esto Series 37)	400
23 Aug.	Debug Tech Checklist (HCO PL) (Esto Series 38, Product Debug Series 2)	408
2 Sept.	Misunderstood Words and Cycles of Action (Esto Series 35RB, W/C Series 60RB, Product Debug Series 7R) (revision of HCOB 26 Mar. 1979)	329
4 Sept.	The Responsibilities of Leaders (correction and reissue of HCOB 12 Feb. 1967)	11
23 Sept.	Cancellation of Destructive BTBs and BPLs on TRs	417
24 Sept.	Pc Set-Ups and C/S 53 (revision of HCOB 13 Dec. 1978)	264
24 Sept.	Flying Ruds in Cramming (Cramming Series 19)	421
13 Oct.	Conceptual Understanding (W/C Series 66)	425
29 Oct.	SSO Responsibility for Standard Staff Courses (HCO PL)	426
14 Nov.	Drug and Alcohol Cases—Prior Assessing (re-revision of HCOB 19 May 1969)	22

14 Nov.	Clearing Words (W/C Series 59RA) (revision of HCOB 23 Mar. 1978)	182
4 Dec.	The Purification Rundown Replaces the Sweat Program (re-revision of HCOB 6 Feb. 1978)	163
19 Dec.	Method 9 Word Clearing the Right Way (W/C Series 46RC) (revision of HCOB 30 Jan. 1973)	128
20 Dec.	The Purification Rundown—Errata and Additions (amendment to HCOB 6 Feb. 1978RA)	180
21 Dec.	Auditor Assignment Policies, Cramming Assignment Policies (C/S Series 107, Cramming Series 20, Qual Corrective Actions on OTs Series 1)	431
24 Dec.	TRs Basics Resurrected	433
30 Dec.	Art in Its Basics (Art Series 6) (revision of HCOB 4 Mar. 1979)	326
30 Dec.	How to Build a Sauna	439
	Subject Index	449
	·	
	Alphabetical List of Titles	507
	Cancellations and Revisions	509

LONG CONTENTS

HCO B 8 June 1961R E-METER WATCHING, 1

Reactive mind responds instantly, 1 Pc response, analytical vs. reactive, 1 Why assessments can be wrong, 1 E-Meter responds instantly, 2 How to assess Pre-Hav Scale, 2 Don't think you have to wait for a needle response, 3

HCO B 16 Nov. 1965R E-METER SENSITIVITY SETTING, 4

Setting up an E-Meter for session, 4 Determining pc's sensitivity setting, 4

HCO PL 10 Feb. 1966R TECH RECOVERY, 5

Rehabbing lower grades, 5
Overrunning free needles, 5
Rehab by rehab procedure, don't use another process, 6
Don't use unusual solutions, 6
When SP is discovered, give an S & D to his associates, 6
After SP is removed, if stats are still down, look for another SP, 6
Case Supervisor lives in an Ivory Tower, 7
Primary indication of the presence of an SP, 8

HCO B 11 Feb. 1966R FREE NEEDLES, HOW TO GET THEM ON A PC, 9

Rehabbing several overruns, 9 Free needle and sensitivity setting, 9 Pcs are most apt to go free needle after a big cog, 9 Three causes of dirty needles, 10

HCO B 12 Feb. 1967 THE RESPONSIBILITIES OF LEADERS, 11

Comments on power, 11 Bolivar's errors, 11 The tragedy of Manuela Saenz, 16 Seven things about power, 19

HCO B 19 May 1969RB DRUG AND ALCOHOL CASES—PRIOR ASSESSING, 22

Characteristics of drug cases, 22 Prior assessment steps, 22 Noting and handling reads, 22

HCO B 16 Aug. 1969R HANDLING ILLNESS IN SCIENTOLOGY, 24

Sickness is the result of engram chains in restimulation, 24 Illness handling steps, 24 Life ruds, 25 Procedure for three S & Ds, 25 Handling a resistive illness situation, 26

HCO PL 7 Apr. 1970RB GREEN FORM, 27

Interiorization Rundown Series 6 HCO B 11 Apr. 1970R AUDITING PAST EXTERIOR, 32

> "Audited over exterior" symptoms, 32 Clears, OTs, Dianetic Clears and the Int Rundown, 32 Handling pcs who have exteriorized in auditing, 33

Interiorization Rundown Series 7 HCO B 6 May 1970R BLOWS—AUDITING PAST EXTERIOR, 34

Causes of blows, 34 Blow as an effort to exteriorize, 34

HCO B 27 May 1970R UNREADING QUESTIONS AND ITEMS, 36

Never list a listing question that doesn't read, 36 Never prepcheck an item that doesn't read, 36 What is a read, 36 Listing errors, 36 Dianetic "list" is not a listing action, 36 Things that don't read won't run, 37 Suppress and Invalidate buttons, 37

Interiorization Rundown Series 3 HCO B 30 May 1970R INTERIORIZATION INTENSIVE—2-WAY COMM, 38

Interiorization Rundown is always followed by a final session with "2-way comm on interiorization-exteriorization," 38 Cognition on Int RD, 38

Interiorization Rundown Series 8 HCO B 20 Aug. 1970R INTERIORIZATION RUNDOWN MUSTS, 40

Interiorization Rundown rules, 40 Completing the rundown on an intensive basis, 40 Int Rundown must be flubless, 41 Int Rundown must be followed by a two-way comm session, 41

Interiorization Rundown Series 2 HCO B 4 Jan. 1971R EXTERIORIZATION AND HIGH TA—THE INTERIORIZATION RUNDOWN REVISED, 43

Auditing trouble after exteriorization, 43
Exteriorization defined, 44
Engram behavior, 44
The missed beginning of an exteriorization, 45
Remedy is to audit out interiorizations, 45
Int Rundown Revised by steps, 45
Int buttons, 46
Running Int with R3RA, 48
Vital data on Int RD end phenomenon 48
Future auditing, 49
Warning, 49
The end of endless Int repair, 49
Summary, 50

Interiorization Rundown Series 9 HCO B 13 Jan. 1971R EXTERIORIZATION, 51

Interiorization Rundown flubs, 51 No auditor may audit materials or apply HCOBs on which he has not been starrated, 52

C/S Series 28RA-1RA HCO B 7 Mar. 1971-1RA USE OF QUADRUPLE DIANETICS, 53

How to C/S a case for Quad Dianetics, 53 Dianetic Full Flow Table, 54 Auditing the fourth flow on Int, 54 Flubs, 54 Requirements to audit Quad Dianetics, 55 Dianetics is its own field of C/Sing, 55 Results of Quad Dianetics, 55

Data Series 21R HCO PL 15 Mar. 1971R DATA SERIES AUDITING, 56

Handling a student who cannot grasp or retain the data of the Data Series policy letters, 56

C/S Series 32 RA-1 RC HCO B 4 Apr. 1971-1RC USE OF QUAD DIANETICS, 57

Triple Dianetics, 57

Quad, 57

Int RD, 57

Run only flows that instant read when called, 57

Full Flow Table, 58

The four flows, 58

Multiple somatic items, 58

Repair, 58

Result, 59

Offering Full Flow Dianetics, 59

Warning, 59

HCO B 30 June 1971RB EXPANDED GREEN FORM 40RD— EXGF 40RD, 60

HCO B 3 July 1971R AUDITING BY LISTS, 70

Auditing by Lists, Method 3, 70

Going earlier similar in Auditing by Lists, 71

Auditing by Lists procedure, 71

Big win, 71

GF and Method 3, 72

GF is best done by Method 5, 72

L1C, L3RF, L7 and other such lists are best done Method 3, 72

C/S Series 48RD

New Era Dianetics Series 9RB

HCO B 15 July 1971RC DRUG HANDLING, 73

Person who has been on drugs is one of the "seven types of resistive cases," 73

Effects of drugs, 73

Drug engrams, 74

Those on drugs, 74

Drugs are done first, 75

Full Drug Rundown steps, 75

Interiorization Rundown Series 11

HCO B 24 Sept. 1971R INTERIORIZATION RUNDOWN—CORRECTION DRILL: DATE TO BLOW/LOCATE TO BLOW, 79

Unnecessary Int Rundowns, 79

Flubbed R3RA, 79

Overrun Int Rundown, 79

Reason for errors on Int Rundown, 80

Headaches and Int Rundown, 80

Correction Drill for an Int Rundown, 80

Auditor requirements to do Int RD correction, 80

Failed Int/Ext RD repair, date to blow—locate to blow procedure, 81

Interiorization Rundown Series 12

HCO B 29 Oct. 1971RA INT RUNDOWN CORRECTION LIST REVISED, 84

HCO B 9 Dec. 1971RC PTS RUNDOWN, AUDITED, 90

Cause of roller-coaster is PTS, 90

Who does PTS handlings, 90

Clears, OTs, Dianetic Clears and the PTS Rundown, 91

The only PTS situation that is serious and lasting and can cause a roller-coaster comes from having known the person before this life, 91

Four points of breakdown of the PTS Rundown, 91

Behavior of the PTS Rundown, 92

PTS Rundown end phenomena, 92

Description of flows on PTS Rundown, 92

Re-dos on PTS Rundown, 93

Commands and steps of the PTS Rundown, 93

Do not run unreading flows, 96

Repair, 96

C/S Series 35RB

Interiorization Series 10

HCO B 16 Dec. 1971RB INTERIORIZATION ERRORS, 98

Correct an Int RD error as a first action, 98

Int Rundown errors, 98

Int Rundown auditor requirements, 99

Repair of Int RD, 99

Ext in session, 99

Dianetic C/S-1, 100

Interiorization Rundown Series 15

C/S Series 23RB

HCO B 17 Dec. 1971RB INTERIORIZATION SUMMARY, 102

References covering the subject of interiorization/exteriorization, 102

Unnecessary Int RD being done, 103

Quads or Triples, 103

Int RD overrun, 103

Repair of Int RD, 104

Two-way comm step of Int RD, 104

Preassessments, AESPs not used on Int RDs 104

C/Sing Int RD, 104

Int RD is a remedy, 105

C/S wins, 106

HCO B 1 Jan. 1972RB LIX HI-LO TA LIST REVISED, 107

HCO B 20 Jan. 1972R PTS RD ADDITION, 124

The only reasons a PTS RD does not work, 124

Rules of PTS, 124

Remedies for PTS Rundown errors, 124

HCO B 3 June 1972RA PTS RUNDOWN, FINAL STEP, 126

"Can't have" steps and commands, 126

SPs are SPs because they deny Hav and enforce unwanted Hav, 127

L & N questions and the PTS RD, 127

Word Clearing Series 46RC

HCO B 30 Jan. 1973RC METHOD 9 WORD CLEARING THE RIGHT WAY, 128

History of Method 9 Word Clearing, 128

How to learn Method 9, 129

Misunderstood words, 129

Why Method 9 works, 130

The glib student, 131

Method 9 on common reading materials, 132 How to do Method 9, 132 Method 9 caution, 134 Examples of student reactions and their correct handling, 135 TRs and M9, 140 Quarrels or upsets, 140 Worksheets, 140 Teaching the student to do Method 0 140

HCO B 7 Apr. 1973RA GRADIENTS IN TRs, 142

[CANCELED]

Purpose of TRs, 142 How to do TRs, 142 Cycling through the TRs, 143

C/S Series 87RB

HCO B 15 Oct. 1973RB NULLING AND F/Ning PREPARED LISTS, 144

To F/N a list, you do it Method 3, 144 "Non-reading, non-F/Ning" lists, 144 Reading through an F/N, 145 The "rabbit buttons, "145

C/S Series 53RL SF HCO B 24 Nov. 1973RD SHORT HI-LO TA ASSESSMENT C/S, 147

C/S Series 53RL LF HCO B 24 Nov. 1973RE C/S SERIES 53 RL LF (LONG FORM), 150

HCO B 18 Mar. 1974R E-METERS—SENSITIVITY ERRORS, 154

An auditor must set the sensitivity of an E-Meter exactly right for each pc and each session, 154

Too low sensitivity, 154

Too high sensitivity, 154

Set the sensitivity for the pc for 1/3 of a dial drop on a correct can squeeze per E-Meter Drill 5RA, 155

HCO B 29 Mar. 1975R ANTIBIOTICS, ADMINISTERING OF, 156

Definition of antibiotics, 156

Germs and virus, 156

Bringing down temperature with antibiotics, 156

How to administer antibiotics, 157

Antibiotics and temperature, 157

The general rule when administering antibiotics, 158

Antibiotics taking effect, 158 Past maladministration of antibiotics, 158

Person on antibiotics is given vitamins before session, 158

Key procedure, 159

Side effects of antibiotics, 159

Disease cycles, 159

Sulfa drugs, 159

Penicillin, 160

Other antibiotics, 161

Vitamins and antibiotics, 161

Intestinal bacteria, 161

HCO B 14 June 1977-1 PAID COMPS SIMPLIFIED—ADDITION 1— C/S SERIES 81RA—AUDITOR'S RIGHTS MODIFIED—ADDITION 1, 162

Paid Completion points for Dianetic Clear Special Intensives, 162

HCO B 6 Feb. 1978RA THE PURIFICATION RUNDOWN REPLACES THE SWEAT PROGRAM, 163

Biochemical factors, 164

Why "Purification"? 164

The Purification Rundown, 166

Warning, 167

Exercise and sauna, 167

Personal schedule, 168

Nutrition, 169

Niacin, 172

Minerals, 174

Cal-Mag, 174

Manifestations that turn up on the Purification Program, 175

Having trips during the program, 176

Administration of the Purification Rundown, 176

End phenomena, 178

Length of program, 179

Summary, 179

HCO B 6 Feb. 1978RA-1 THE PURIFICATION RUNDOWN—ERRATA AND ADDITIONS, 180

When to wear a rubberized or vinyl-type sweat suit, 180 The 5-hour period is NOT 50% exercising and 50% sauna, 180 Getting too warm or feeling faint in the sauna, 180 Steam baths, 181

Eucalyptus oil, 181

Word Clearing Series 59RA

HCO B 23 Mar. 1978RA CLEARING WORDS, 182

How to clear a word, 182

Example of how to clear a word, 183

Context unknown, 183

"Word chains, " 183

Cleared word defined, 183

HCO B 19 Sept. 1978R THE END OF ENDLESS DRUG RDs, 185

Reason for endless Drug Rundowns, 185

Data on the End of Endless Drug Rundowns Repair List, 185

New Era Dianetics Drug Rundown a separate action, 186

HCO B 19 Sept. 1978R THE END OF ENDLESS DRUG RUNDOWNS REPAIR LIST, 187

Interiorization Rundown Series BRA

HCO B 24 Sept. 1978RA THE END OF ENDLESS INT REPAIR RUNDOWN, 189

When to run an End of Endless Int Rundown, 190

Int Rundown Table, 191

The End of Endless Int Rundown procedure, 192

The Int buttons, 193

Cautions and C/S tips, 194

Vital data on Int RD end phenomena, 195

Repairing repair, 196

Interiorization Rundown Series 13

HCO B 24 Sept. 1978 PREASSESSMENT, AESPS AND INT, 199

When handling Int you address only Int, nothing else, 199

You do not run preassessment or AESPs on Int, 199

HCO B 24 Sept. 1978 DIANETIC CLEAR, 200

The state of Clear can be achieved on Dianetics, 200 Definition of the state of Dianetic Clear, 200 Auditing the Dianetic Clear, 200

Interiorization Rundown Series 5 HCO B 25 Sept. 1978 QUAD COMMANDS FOR INT BUTTONS, 201

R3RA Quad Flows commands for each of the Int buttons on the Interiorization Rundown Revised, 201

Recall Quad Flows commands for each of the Int buttons on the End of Endless Int Repair Rundown, 203

Interiorization Rundown Series 14

HCO B 25 Sept. 1978 STARRATE CHECKOUTS FOR INTERIORIZATION RUNDOWN, 206

Int must be run flawlessly, 206 Starrate checkouts for "Okay to Audit Int RD," 207

HCO B 29 Sept. 1978 FESing OF FOLDERS AND FULL FLOW TABLES, 209

The name of the auditor should be clearly noted on the FFT as well as the FES, 209 Full Flow Table format, 209

HCO B 3 Oct. 1978 NED RULE, 210

NED auditor must understand the function and purpose of each of the R3RA commands in a Dianetic session, 210

Interiorization Rundown Series 1 HCO B 4 Oct. 1978 INTERIORIZATION HANDLING SIMPLIFIED, 211

Definition of exteriorization, 211 Two very effective new tools for handling Int, 211 Further data on the subject of Int and flows, 212 More on Recalls, 213

HCO B 16 Oct. 1978 REPAIR CORRECTION LIST, 214

Interiorization Rundown Series 16 C/S Series 102 HCO B 16 Oct. 1978 C/S CHECKLIST OF INT ERRORS, 217

Two major errors that occur most frequently on Int handling, 217 C/S checklist for detecting errors on Int, 217

HCO B 30 Oct. 1978 C/S SERIES 53, USE OF, 220

What the C/S Series 53 Short Form is, 220
What the C/S Series 53 Long Form is, 220
Two ways of using a C/S 53, 220
Clears, OTs and the C/S 53, 221
F/Ning a C/S 53, 221
C/S 53 to F/Ning list, 221
Pcs that have gotten bugged by C/S 53 being done on them, 222

HCO B 30 Oct. 1978 COURSES—THEIR IDEAL SCENE, 223

An in-ethics vs. an out-ethics course, 223 Out-ethics activities in course rooms, 223

HCO B 10 Nov. 1978R PROCLAMATION—POWER TO FORGIVE, 225

The power to forgive sins, 225 The purpose of any Confessional, 225

HCO B 10 Nov. 1978R PROCLAMATION: POWER TO FORGIVE ADDITION, 227

Handling any adverse reaction to the proclamation of forgiveness, 227 Errors that can cause an incomplete confession, 227

HCO B 15 Nov. 1978 DATING AND LOCATING, 228

Definitions of dating and locating, 228

Why you date and locate, 228

Date/Locate not a rote procedure, 229

Definition of blow, 229

Metering during Dating/Locating, 229

You can use any system of time measurement in dating, 230

Implant dates vs. actual dates, 230

Purpose of dating, 230

Locations and distance, 231

Purpose of locating, 231

There are two separate drills for dating and locating, 232

Preliminary step before dating and locating on a pc for the first time, 232

Dating to blow/locating to blow—procedure by steps, 233

Liability, 236

Summary, 236

HCO B 19 Nov. 1978 L & N LISTS—THE ITEM "ME," 237

Rules regarding the item "Me" on an L & N list, 237

Word Clearing Series SERF

HCO B 27 Nov. 1978 WORD CLEARING CORRECTION LIST, 238

HCO B 28 Nov. 1978 AUDITORS WHO MISS WITHHOLDS, PENALTY, 242

Penalty for missing a withhold on a pc, 242

C/S Series 104

HCO B 29 Nov. 1978 DIANETIC CLEAR ATTESTS, 243

Warning to NED and Scn auditors, 243

Note for C/Ses, 243

Clear in last life, 243

Inval/eval and the state of Clear, 244

Comm-evable offense to coach the pc with data about Clear in any way, 244

The power of auditing, 244

HCO B 30 Nov. 1978 CONFESSIONAL PROCEDURE, 245

What withholds add up to, 245

Basic procedure for a Confessional, 246

Auditor attitude and TRs, 250

HCO B 1 Dec. 1978 PROGRAMMING THE DIANETIC CLEAR FOR HIS NEXT STEP, $252\,$

Guidelines for programming a Dianetic Clear, 252 "Super Power" for Dianetic Clears, 252

HCO B 3 Dec. 1978 UNREADING FLOWS, 253

Don't run unreading items or flows, 253

HCO B 4 Dec. 1978 HOW TO READ THROUGH AN F/N, 254

When taking a list to F/Ning assessment an auditor must know how to read through an F/N,

Training an auditor to see a read through an F/N, 255

C/S Series 105

HCO B 5 Dec. 1978 DIANETIC CLEAR ATTESTS—ADDITIONAL DATA, 256

Unacknowledged Dianetic Clears, 256 Ethics, 256 Meter phenomena, 257 Prior Dianetic Clears and Keyed-Out Clears, 257 The person who hasn't made it, 257 Next step for Dianetic Clears, 258 Summary, 258

HCO B 6 Dec. 1978 REVIVIFICATION, 259

Definition of revivification, 259 Revivification is apt to occur on the End of Endless Int Repair, 259

HCO B 7 Dec. 1978 HCOB 1 OCTOBER 1978, HCOB 6 OCTOBER 1978 ON BRIGHT THINK RUNDOWN WITHDRAWN, 260

HCO B 8 Dec. 1978 GREEN FORM AND EXPANDED GREEN FORM 40RD, USE OF. 261

How to use the Green Form, 261 Resistive cases, 261 Handling reads, 261 Clears, OTs, and Dianetic Clears, 262 Unhandled drugs reading on the EXGF 40RD, 262 End phenomena of Green Form and EXGF 40RD, 262

HCO PL 9 Dec. 1978 HCO PL 23 OCT. 76 AND BPL 29 NOV. 1976 CANCELED, 263

HCO B 13 Dec. 1978R PC SET-UPS AND C/S 53, 264

Every major action does not require a C/S 53 to F/Ning list as a set-up, 264 A pc must be set up before a major action, 264

LRH ED 301 INT RON'S JOURNAL 30—1978—THE YEAR OF LIGHTNING FAST NEW TECH, 265

Discoveries and advancements in tech in 1978, 266
Training, 269
Class IV auditing action that can be run, 269
Services that are given at Saint Hill Orgs, 271
Advanced Org services, 272
Flag Ship Org services, 273
Scientology in 1978, 274

HCO B 29 Dec. 1978 THE SUPPRESSED PERSON RUNDOWN, 276

A magical new rundown, 276 When the rundown is done, 277 How the rundown is done, 277 Who the rundown can be done on, 278 Auditor and C/S note, 278

HCO B 30 Dec. 1978 SUPPRESSED PERSON RUNDOWN—PROBLEMS PROCESSES, 279

Definition of problem, 279 Problems Processes, 280 End phenomena of the Suppressed Person Rundown, 280 List of Problems Processes and commands, 280

HCO B 31 Dec. 1978 OUTLINE OF PTS HANDLING, 290

Educating the PTS person, 290 Use of the PTS C/S-1, 290

PTS interview, 290

Handling, 290

The book What Is Scientology? is a very useful tool, 291

Can We Ever Be Friends? cassette, 291

PTS person is given a program to do, 291

Flying ruds and overts Triple or Quad Flow on the antagonistic terminal, 291

When the PTS Rundown is done, 292

Use and EP of the Suppressed Person Rundown, 292

Rest, quiet and a safe environment, 292

HCO B 31 Dec. 1978 EDUCATING THE POTENTIAL TROUBLE SOURCE, THE FIRST STEP TOWARD HANDLING: PTS C/S-1, 293

PTS C/S-1, 294

PTS C/S-1 procedure, 295

Issues to be read by the PTS student or pc, 295

PTS C/S-1 definitions sheet, 296

HCO B 6 Jan. 1979 HCOB 24 JULY 1970 AND HCOB 28 AUGUST 1970RA [CANCELED] CANCELED, 300

Use of the HC Out-Point Plus-Point Lists, 300

LRH ED 301-1 INT CORRECTION TO RON'S JOURNAL 30—REQUIREMENTS FOR SUPER POWER AUDITORS, 301

Requirements for Super Power auditors, 301

HCO B 9 Jan. 1979 BTB CANCELLATION, 302

No auditor may audit in an HGC who has not done a Hard TRs Course, 302 Once an auditor's TRs are "IN" they don't go out, 302

HCO PL 17 Jan. 1979 A NEW TYPE OF CRIME, 303

Technical perversions, 303

New type of crime: to alter and pervert tech or procedure to prevent discovery of withholds, 303

Data Series 47

HCO PL 19 Jan. 1979 CANCELLATION, 304

BTB 2 Sept. 72R Issue II, Why Finding Drill—Two, is canceled, 304

HCO B 28 Jan. 1979 C/S QUALIFICATIONS, 304

C/S must not C/S for a level for which he has not been trained, 304

HCO B 31 Jan. 1979 MOOD DRILLS, 305

Beings can be fixed or stuck in a chronic mood, 305 Why Mood Drills were developed, 305 Patter for Mood Drills, 305 50 Foot Mood Drills, 306

HCO B 3 Feb. 1979 CHANGE THE CIVILIZATION EVAL, 307

Evaluation to handle TRs and tech being out internationally, 307

HCO B 3 Feb. 1979 CONFRONT TECH HAS TO BE PART OF THE TR CHECKSHEET, 311

Inability to confront is basically caused by withholds, 311 The world begins anew by regaining the ability to confront, 311

HCO B 7 Feb. 1979R E-METER DRILL 5RA—CAN SQUEEZE, 312

Procedure for E-Meter Drill 5RA, 312 How a can squeeze can be done incorrectly, 312 What a correct can squeeze is, 313 Setting the sensitivity for a 1/3 of a dial drop of the needle on the can squeeze, 315 Why one has to use a sensitivity setting that gives 1/3 of a dial drop, 315

HCO B 9 Feb. 1979 HOW TO DEFEAT VERBAL TECH, 317

HCO B 15 Feb. 1979 VERBAL TECH PENALTIES, 318

Penalty for verbal tech, 318 What constitutes verbal tech, 318

HCO PL 21 Feb. 1979 E-METER ESSENTIALS ERRATA SHEET, 319

Corrections to be made in E-Meter Essentials 319

HCO PL 22 Feb. 1979 ERRATA—P.A.B. No. 147, 324

Typo in P.A.B. No. 147 in Technical Volume III, 324

Art Series 6

HCO B 4 Mar. 1979R ART IN ITS BASICS, 326

Every separate sector of artistic creations has its own basic rules, 326 The distance between amateured junk and an effective product, 326 Be a professional in whatever you do, 327

HCO B 5 Mar. 1979R DIANETIC CLEAR FALSE DECLARES, 328

Natural Clear, 328 Falsely declaring a person a Dianetic Clear is actionable, 328 Other practices do not produce Dianetic Clears, 328 Any and all false declares are canceled, 328

Esto Series 35RB

Word Clearing Series 60RB Product Debug Series 7R HCO B 25 Mar. 1979RB MISUNDERSTOOD WORDS AND CYCLES OF ACTION, 329

Misunderstood words and no product, 329 Misunderstoods and perception, 329 Misunderstoods and complexity, 329 Misunderstoods and total organize, 330 Misunderstoods and no organize, 330 References for handling Crashing Mis-Us, 330

Art Series 7

HCO B 15 Apr. 1979 FINE ARTS VERSUS ILLUSTRATIONS, 331

The division between fine arts and illustrations, 331

C/S Series 106

HCO B 30 Apr. 1979 AUDITING THE DIANETIC CLEAR, 332

Giving Quad Grades to the Dianetic Clear without making full use of the Expanded Grades, 332

Ensuring that the Dianetic Clear has the opportunity to attain all the benefits of the grades, 332

HCO B 2 May 1979 DIANETIC CLEAR SPECIAL INTENSIVE, 333

Situations the Dianetic Clear Special Intensive is designed to sort out, 333 Purchase of auditing for the Dianetic Clear Special Intensive, 334 Use of the Dianetic Clear Special Intensive, 334 FES and folder study, 334 Alternative choices to handle certain pcs, 334 Procedure, 335 End phenomena, 337 D/L caution, 338

HCO B 2 May 1979 DIANETIC CLEAR SPECIAL INTENSIVE ASSESSMENT, LIST, 339

HCO B 3 May 1979 DIANETIC CLEAR SPECIAL INTENSIVE—C/S AND AUDITOR REQUIREMENTS, 344

List of requirements for every C/S and auditor delivering this intensive, 344

Art Series 8 HCO B 10 June 1979 A PROFESSIONAL, 346

What a professional is, 346 What separates a member of the audience from a professional, 346

Word Clearing Series 61 Product Debug Series 3

HCO B 17 June 1979 CRASHING MIS-Us: THE KEY TO COMPLETED CYCLES OF ACTION AND PRODUCTS, 347

Incomplete cycles and misunderstoods, 347 Application of Crashing Mis-U tech, 347 Theory, 348 Crashing Mis-U finding, 348 Procedure, 348 End phenomena, 350

Running into O/Ws when doing Crashing Mis-U finding, 350

Defense mechanism, 351

The Word Clearer's Mis-Us, 351

Crashing Mis-U finding is an integral part of debug tech, 352

When to stop debugging, 352

Gradient approach, 352

Examples, 352

Case histories to show how Crashing Mis-U finding goes, 353

Cautions, 356

Repair, 356

Effects of Crashing Mis-Us, 356

Summary, 356

Product Debug Series 4 Word Clearing Series 62

HCO B 18 June 1979 THE CRASHING MIS-U REPAIR LIST—LC1, 357

HCO B 7 July 1979 CRASHING MIS-U DEFINITION, 360

Product Debug Series 5
Word Clearing Series 63
HCO B 16 July 1979 THE "ELUSIVE" MIS-U OR CRASHING MIS-U, 361

M9 Word Clearing does not uncover false data, Crashing Mis-Us, overts, withholds or PTSness, 361

Handling the Crashing Mis-U in situations where M9 is really not getting much done, 361

Word Clearing Series 64 HCO B 17 July 1979 THE MISUNDERSTOOD WORD DEFINED, 363

"Mis-understood" and "not-understood," 363

Types of misunderstood words, 363

Product Debug Series 8

Esto Series 36

HCO B 7 Aug. 1979 FALSE DATA STRIPPING, 367

Verbal hatting is the main source of false definitions and false data, 367

Primary reason people cannot be hatted, 368

Sources of false data, 368

Use of False Data Stripping, 368

Socratic thesis-antithesis-synthesis philosophical equation, 369

Anatomy of the "glib student," 369

People prone to accepting false data, 370

Procedure for False Data Stripping, 370

Steps for False Data Stripping, 370

EP of False Data Stripping, 373

Misunderstoods can come up during False Data Stripping, 373

Repeated use of False Data Stripping, 373

Cautions, 374

Summary, 374

HCO B 19 Aug. 1979 HIGH CRIME—ADDITION—HIGH CRIME CHECKOUTS AND WORD CLEARING, 375

Consequences of no Word Clearing, 375

Word Clearing requirements, 375

Former High Crime checkouts, 376

Technical results, 376

HCO B 21 Aug. 1979 TWINNING, 377

This HCOB reinstates twinning firmly and with emphasis, 377

Background, 378

Why twinning? 378

Twinning versus modern permissiveness, 378

Cause and effect, 379

When to twin, 379

Assigning twins, 380

Twinning is done on a "turn-about" basis, 380

The twin's responsibility, 381

The Supervisor's responsibility, 382

Emphasis on no verbal data, 382

Handling bugs on twinning, 383

Handling bogged students and their twins, 384

Word Clearing Series 65

Product Debug Series 6

HCO B 23 Aug. 1979 CRASHING MUS, BLOCKS TO FINDING THEM, 386

What Crashing MUs can be buried by, 386

References for full handling of a Crashing MU, 387

Definition of Crashing MU, 387

Other MUs obscuring the Crashing MU, 387

Overts and withholds blocking Crashing MU finding, 387

Person who justifies having a Crashing MU, 388

Service facsimiles getting in the way of Crashing MU finding, 389

Cautions, 389

Summary, 389

Product Debug Series 10

HCO B 23 Aug. 1979 PRODUCT DEBUG REPAIR LIST, 391

Product Debug Series 1 Esto Series 37 HCO PL 23 Aug. 1979 DEBUG TECH, 400

History, 400 The tech, 401 What to handle, 406 The EP of debug, 407 Evaluation and programming, 407

Esto Series 38
Product Debug Series 2
HCO PL 23 Aug. 1979 DEBUG TECH CHECKLIST, 408

Production is the basis of morale, 408 Use of the Debug Checklist, 408 The EP of debug, 409 The first action in debugging an area is an inspection, 409 The checklist, 409

HCO B 23 Sept. 1979 CANCELLATION OF DESTRUCTIVE BTBs AND BPLs ON TRs, 417

List of issues canceled and reasons for cancellation, 417 Summary, 420

Cramming Series 19 HCO B 24 Sept. 1979 FLYING RUDS IN CRAMMING, 421

How to fly ruds in cramming, 421 Previously mis-done cramming, 421 Cramming Officer qualifications, 422 Worksheets, 422 A C/S is not needed before flying ruds in cramming, 422 Folder check before cramming, 423 FESing, 423 Use the tech, 423 Attachment 1, 424 Attachment 2, 424

Word Clearing Series 66 HCO B 13 Oct. 1979 CONCEPTUAL UNDERSTANDING, 425

People who have no idea of concept get bogged into terms and mechanics, 425 Understanding is conceptual, 425

HCO PL 29 Oct. 1979 SSO RESPONSIBILITY FOR STANDARD STAFF COURSES, 426

Putting staff courses there, 426 Getting staff courses attended, 427 Executive support, 427 People who don't study, 428 SSO authority, 428 Some advice for SSOs, 428

C/S Series 107
Cramming Series 20
Quay Corrective Actions on OTs Series 1
HCO B 21 Dec. 1979 AUDITOR ASSIGNMENT POLICE

HCO B 21 Dec. 1979 AUDITOR ASSIGNMENT POLICIES, CRAMMING ASSIGNMENT POLICIES, 431

Rule that auditor-pc assignments must be by comparable grade and class, 431 Policy not to assign non-OT Cramming Officers to OTs, 431 Actions which are not OK and which are OK to do in Cramming, 432

HCO B 24 Dec. 1979 TRs BASICS RESURRECTED, 433

Omitted checksheet and false data, 434 The communication formula in clay, 435 Use of the ARC triangle, 435 TRs the Hard Way, 436 End phenomenon of TRs, 437 Prerequisite, 437 Summary, 437

HCO B 30 Dec. 1979 HOW TO BUILD A SAUNA, 439

Sauna: definition of, 439 Building a sauna, 439 Sources of heat, 441 Sauna stones, 443 Construction of the sauna, 445

HUBBARD COMMUNICATIONS OFFICE Saint Hill Manor, East Grinstead, Sussex

Remimeo Tech Qual

HCO BULLETIN OF 8 JUNE 1961R REVISED 22 FEBRUARY 1979

(Revisions in this type style)

E-METER WATCHING

ARE YOU WAITING FOR THE METER TO PLAY DIXIE?

I have been a bit surprised by the length of time it is taking people to do assessments on the Prehav, on Security Checks and goals.

A query into this, which may reveal more, has discovered that students wait patiently for the meter to react, which Mary Sue has noticed.

It dawns on me that auditors believe they are doing an *analytical* assessment on the Prehav, etc. *This is wrong*.

The Prehav Scale is not a picture of analytical thought. It is in the order it is in because it is a picture of reactive thought. It is how the reactive mind is stacked up. (See *Dianetics: The Modern Science of Mental Health* for the chapter on the reactive mind.)

Now an E-Meter reacts only on the reactive mind. A Clear doesn't react because he is able to be conscious. An aberree reacts because he can't think without thought exciting the reactivity of the reactive mind. This, being composed of mass, energy, space, time and thought, responds to tiny electrical impulses.

If your auditing was not aimed at reactivity it would not register on a meter. Thus, you run what reacts because it reacts and is therefore part of the reactive mind.

The reactive mind responds instantly on data a billion years ago. How is this? Time in the reactive mind is out of order. So is space. So is matter, so is energy. Pin a sign on the reactive mind: "Out of Order." It connects wrong connections. Hence, the E-Meter.

What is wrong with the pc is not known to the pc. Therefore if a pc knows all about it, it isn't wrong with him.

That's why you never run what the pc says. You run *only* what the meter says. Example: pc *is sure* his current general Prehav Level that should be run now is "Order or Command." "Order" rapidly vanishes. "Command" follows suit. CONQUER stays in. This is an actual example. I just assessed it a few minutes ago on a pc who is in pretty good shape. He didn't like CONQUER. He said Order and Command were long track. Somebody running a Q and A on his assessment would have said, perhaps, the pc knows best, so we'll run Order. Even if it doesn't fall. But when I said it was CONQUER that we were going to run as only *it* now fell, the pc sighed and gave in. Finding the Conquer level questions produced a very responsive meter needle. It was wrong with the pc because he didn't know about it. It was part of his reactive mind. Order and Command were analytical responses prompted by an entirely different thing CONQUER. If Order or Command had been run the pc would have had a lot of auditing time wasted on him.

Now, why are assessments wrong sometimes? Because the auditor is persuaded by the pc, not the meter. If the pc and the meter agree, so what. You can still run it. But only if the meter says so, for only then is it reactive.

Now, what about *slow* assessments? Well, the auditor thinks the pc must consider things before he answers, waits for the pc to answer and waits for the question to sink in so the meter will react.

This is entirely wrong. Based on a misunderstanding of assessment, the meter and the reactive mind.

- 1. The pc does not have to be given a chance to think before the needle responds.
- 2. The pc does not have to answer or say one word to make the needle respond.
- 3. All needle response is reactive.
- 4. There is no time in the reactive mind.
- 5. If the pc knew what was wrong with him it wouldn't be wrong.
- 6. Only the meter knows.
- 7. The auditor has more control over the pc's reactive mind than the pc since the pc is influenced by the reactive mind responses and the auditor is not so influenced.

The meter responds instantly. The reaction you will get on the needle starts to occur on the needle *instantly* after you utter it.

There is no need to sit there afterwards waiting for the needle to respond again, for it won't until you push that button again.

The only wait is caused by letting the needle come back at the end of a fall. This may take one second.

Therefore: TO WAIT MORE THAN *ONE* SECOND BEFORE UTTERING THE NEXT WORD ON THE LIST IS A COMPLETE WASTE OF AUDITING TIME.

All the response you want will begin to occur instantly after you utter a goal, terminal, level or security question. Thus the maximum time between questions on the Prehav Level is at most a three-second interval of silence while you digest the data.

Further, on an assessment for a Prehav run on the General Scale (as in Routine 2, HCOB 5 June 1961), you do not now say, "Do you . . ." or any other dunnage. You just say the level itself, note response, put a pencil point down on the level if it responds, say the next word, etc., etc. Takes about 5 minutes to run the Primary Scale up and down to find its level. You start at the bottom. You just say the word. If it responds you dot the sheet (using different symbols to tell them apart like dots, X's, lines). Then go back down the scale touching only those you marked going up. Add another dot if they still fall or react. Then play off those left one against the other, saying a level only once each time. The remaining level is now the only one that reacts. So you assemble your 5-way bracket and carry on with auditing.

The pc doesn't have to say a word throughout the whole assessment. You can even ask him politely not to, as breath going in and out in speech can vibrate the needle.

When you assess over into the Secondary Scale of the level you found, you do exactly the same as above. You read them all off once, then only those that reacted, eliminate them and you've got it. (And, by the way, if you go over the Secondary Scale, you then don't only run levels on that Secondary forever; in each new assessment you use the Primary Scale again to find a new Secondary Level to assess.)

This is also true of a Joburg. If you're going to get a reaction on the needle, it will come fast. No waiting. If you get a reaction you clear that reaction, not the pc's whole life. The moment the needle is null, you go on to the next question. Of course, in a Joburg, the pc talks. He better!

All auditing actions except the CCHs are now done in Model Session.

And all auditing actions and questions are done effectively, neither frantically rushed nor slowly.

So it boils down to this. Weeks can be added to Joburgs and assessments if you think you have to wait for a needle response.

What are you waiting for? The whole action only requires a second.

Don't wait for the E-Meter to play Dixie. It was made in the Nawth.

L. RON HUBBARD Founder

LRH:imj.rd.jk Copyright © 1961, 1979 by L. Ron Hubbard ALL RIGHTS RESERVED

HUBBARD COMMUNICATIONS OFFICE Saint Hill Manor, East Grinstead, Sussex

HCO BULLETIN OF 16 NOVEMBER 1965R REVISED 22 FEBRUARY 1979

Tech Qual All Auditors E-Meter Checksheets

Remimeo

(Revisions in this type style) (Ellipsis indicates deletion)

E-METER SENSITIVITY SETTING

(Ref: HCOB 4 Dec 77 CHECKLIST FOR SETTING UP SESSIONS AND AN

E-METER

HCOB 24 Jan 77 TECH CORRECTION ROUND-UP

HCOB 7 Feb 79R E-METER DRILL 5RA—CAN SQUEEZE)

When preparing for a session, an auditor sets up his E-Meter as per E-Meter Drill 4.

The sensitivity is set for 1/3 of a dial drop on a correct can squeeze per HCOB 7 Feb 79R E-METER DRILL 5RA CAN SQUEEZE. This is done for each individual pc and at the beginning of each session before starting the session, and with the pc on the cans, per HCOB 4 Dec 77 CHECKLIST FOR SETTING UP SESSIONS AND AN E-METER.

There is no set sensitivity setting for a pc at any grade level. It is determined by the pays can squeeze at each session.

L. RON HUBBARD Founder

LRH:kim Copyright © 1979 by L. Ron Hubbard ALL RIGHTS RESERVED

HUBBARD COMMUNICATIONS OFFICE Saint Hill Manor, East Grinstead, Sussex

HCO POLICY LETTER OF 10 FEBRUARY 1966R ISSUE II REVISED 22 FEBRUARY 1979

Tech Hats Qual Hats Ethics Hats

Remimeo

(Revisions in this type style)

TECH RECOVERY

(Ref: HCOB 7 Feb 79R, E-METER DRILL 5RA—CAN SQUEEZE)

My study of a Nov 1965 plummeting HGC Completion Statistic indicates certain policies are necessary in all HGCs and Qual Divisions.

The following errors were found:

- 1. The HGC ceased to look for former release grades to rehabilitate and ignored opportunities to do so on the basis that "outer orgs have rehabbed them already." This came out in the Comm Ev held on a D of P of that period. Of course, if the HGC failed to rehab earlier grades (or earlier life overruns) it could achieve no later grades or Grade V. This alone would have ended completions promptly on all grades and wiped out the graph.
- 2. Invalidation of the appearance of a free needle and invalidating any auditor who "thought he saw one." This wiped out all Release attainments and made for total overrun of all pcs of all grades. This error existed for 15 years so it is not surprising that it got back in again.
- 3. Whenever an overrun occurred, "rehabilitation of it" was done by running *different* new processes instead of standard rehab routine as in HCOBs, i.e. doing ARC break PPS, rudiments anything but a real rehab of that process that was overrun.
- 4. Abandonment of standard tech in favor of unusual solutions. This is always present when a collapse of tech occurs.
- 5. One SP was found in the middle of all this but after his departure the statistic did not recover so one can assume another SP was in the middle of it still or that the HGC remained PTS and didn't separate from the SP found because he was so convincing, so reasonable and so persuasive as to why a tech statistic must remain down.

It is interesting that (1) above—Ceasing to rehab lower grades—would be absolutely fatal to any upper grades. Therefore this becomes policy:

NO UPPER GRADE OF RELEASE MAY BE BEGUN NEWLY ON A PC UNTIL ALL LOWER GRADES ARE FULLY REHABBED TO FREE NEEDLE. THIS APPLIES TO ALL GRADES 0 TO VII.

Regarding (2)—Invalidation of what a free needle is—and thus running past all free needless let it be noted that this is an Auditor's Code break—continuing a process that has ceased to produce change—and is therefore a crime. This was wrong too long to be allowed to go wrong again. Thus we get the policy:

AN AUDITOR WHO HAS BEEN FOUND TO HAVE OVERRUN A FREE NEEDLE ON A PERCALE MUST BE GIVEN AN ETHICS CHIT; AND IF THE ACTION IS SEVERAL TIMES REPEATED, ETHICS MUST ORDER A FULL REVIEW OF THE AUDITOR'S CASE INCLUDING AN EYESIGHT TEST AND CONDUCT A THOROUGH ETHICS INVESTIGATION AND HEARING.

Note that a meter run with too high a sensitivity setting does not give a marked change when the needle floats. A meter cranked up to 128 sensitivity looks like a floating needle all of the time at a casual glance on most pcs. On the other hand, if the sensitivity is set too low then the free needle may not be seen. Thus the sensitivity must be set for 1/3 of a dial drop on the can squeeze for each session. Then a free needle will be plainly visible.

Also. meters go out of 5,000 ohm calibration and don't read on the M and F "Clear" reads and change of electrodes can change M and F "Clear" reads.

A free needle, if a process is overrun, vanishes with just one extra command so an auditor must be alert.

Please also note that this has been part of the Auditor's Code for ages—running past a flat point of a process has been forbidden since the first formulations of the Auditor's Code.

Regarding (3)—Rehabilitation by using other processes—the HCOBs on rehabs are very explicit. To run *another* process would clobber the pc. Thus we get the policy:

REHABILITATIONS MUST BE DONE BY REHABILITATING THE PC ONLY ON THE PROCESS OVERRUN AND ONLY BY STANDARD HCOBs ON REHAB PROCEDURE.

Re (4)—Unusual solutions—we get the policy:

ANY AUDITOR ACCEPTING AN UNUSUAL SOLUTION WITHOUT FILING A JOB ENDANGERMENT CHIT OR FOUND USING AN UNUSUAL SOLUTION MUST BE CHARGED WITH A CRIME AND GIVEN AN ETHICS HEARING. FAILING TO REPORT AN UNUSUAL SOLUTION ADVISED OR USED IS ALSO SO HANDLED. AN UNUSUAL SOLUTION IS ONE EVOLVED TO REMEDY AN ABUSE OF EXISTING TECHNOLOGY.

On (5)—Statistic failing to recover after an SP is spotted in a department gives us the 2 policies:

WHENEVER AN SP IS DISCOVERED AND DECLARED IN AN ORGANIZATION ALL HIS ASSOCIATES IN THAT PORTION OF THE ORG MUST BE CHECKED OUT FOR OR GIVEN AN S & D.

And

WHEN AN SP IS DISCOVERED IN AN ORGANIZATION, IS DISMISSED OR REMOVED AND THE STATISTIC DOES NOT RECOVER, ANOTHER SP MUST BE LOOKED FOR.

It is noted that the general condition of the Completion Statistic of Dec 65 to Jan 66 could be attributed to the above gross errors.

It is now certain that (l) rehabilitation of earlier grades, (2) free needle and (3) rehabilitation by standard practice are primary targets in our technology for anyone seeking to mess it up and that unwitting tampering with these three things and lack of HCO enforcement on them will reduce HGC statistics and prevent their recovery.

Of course one could also go mad in the opposite direction—(1) rehabilitate earlier grades endlessly on a pc regardless of how many times a free needle had been obtained, (2) call any loosening up of a needle a free needle and (3) refuse to even 2-way comm with a pc under repair for overrun for fear it violates standard procedure for rehab.

The middle course is the correct course in this case. Relax and just be *very* sure the pc has been *properly* rehabbed to free needle on each grade up to the one one is going to start by demanding the awards of Release that were granted and if these

weren't ever awarded, then do the rehabs necessary grade by grade. The only sticky point in this is that if a pc had ever been run on a higher grade without rehab of a lower, one must rehab "from the top down" at times, tackling the highest overrun first, but nevertheless doing all of them that were bypassed eventually.

The way to recognize a free needle is watch for one. When it happens you will see one. Then you will never afterwards wonder. The free needles available on a case can all be swallowed up by a failure to rehab all grades ever bypassed or overrun. If no free needles show up on a case at all then partially rehab any grade available for rehab back and forth until one has one of them go free needle and then get a free needle on the remainder. Life can also be an overrun and a pc never audited will respond to a rehab of "something overdone." This doesn't mean the pc went release before Scientology—it means that purpose overrun then jams—rehab of life situations of overrun consists of hitting the *purpose* that was overrun and when this is hit, the pc goes Release in PT and was not a Release in the past. An example is an overrun located in 20 AD when the person, alert to Christianity, decided to be good, made it and then overran it for 1945 years. When the *purpose* was found (to be good) and dated and the overrun spotted the needle went free. Rough auditing, bad TRs, "letting the pc itsa," etc., can swallow up free needles. Also a totally ARC Broke meter that won't read at all with bad indicators all over the place won't record a read, looks sometimes like a floating needle, the difference being the pc has total bad indicators—sour, mean, sad, etc. A free needle occurs most often after a big cognition and the unskilled auditor looks at the pc who is being bright and interesting and just doesn't see the needle float, asks more questions and overruns. and the free needle vanishes—when a pc is cogniting, look at the meter not the pc. And the instant the TA starts up and the needle goes sticky suspect an overrun and check.

As for doing something else rather than standard procedure for rehab, plain ignorance can cause it. The auditor's desire to help the pc if unaccompanied by solid tech background leads to wild efforts, new processes and anything but cool standard procedure.

When the person checking out pcs is also the Case Supervisor, unusual solutions creep in. The most errors I've seen made by a Case Supervisor were made after he had seen the pc or talked with the auditor. Cases have to be run by report only and auditors have to be supervised and their sessions listened to by somebody else besides the Case Supervisor. Tech is tech. There is such a thing as standard tech. Pc wild tales and hollow eyes and auditor hobbyhorses have to be kept off Case Supervisor lines. So there must be a person who checks out pcs and supervises auditors and their auditing performance but who never opens his or her face to suggest instructions about the pc and only writes down that the auditor is rough or the process is flat or the process is overrun. The Case Supervisor lives in an Ivory Tower. Sounds strange but unless it's done that way, wild departures from standard rehab procedure and from standard tech in general will occur. Hell, all psychiatry went down that drain—the desperate patient, the desperate measures. Squirreling stems from the Case Supervisor being the auditor supervisor and the pc interviewer. Oil, water, being in two divisions, Commies and Fascists, dogs and cats. won't mix. Neither will the personal contacter of auditors and pcs and the Case Supervisor ever successfully stay crossed. The individual practitioner breaks down only because he does both auditing and case supervision. Auditing is an organization action which is why today we have field staff members and HGCs.

Additional notes of things discovered in the investigation of the plummeted statistic on completions were:

- 1. Auditors rabbiting out of uncertainty and so stumbling past end phenomena and floating needles.
- 2. Case Supervisor getting auditors to ask leading questions on Pr Pr 2— "Ask the pc if he is interested in Medical Practices."
- 3. D of P: "Find out what the needle is floating on."

- 4. Case Supervisor: Told auditor that a floating needle was not the end phenomenon of a process in which "the TA had to be run out."
- 5. Lack of knowledge and understanding of the technology and not knowing the difference between such things as anaten, secondaries and engrams by Case Supervisor, D of P. and so confusing auditors.

Of course the one thing one can't technically overcome is an SP keeping an area messed up. His case doesn't improve because of his intentions and overts and fear of people getting better or being bigger than he. When an SP dominates an area, only ethics actions can handle.

The *primary* indicator of the presence of an SP in an org is a plummeting statistic immediately after he starts handling a portion of it.

Indifferent leadership, even inaction, can't drive a statistic down. Only active suppression can.

So watch the statistics and don't get reasonable when they fall. Either outside the org suppression has been brought down on that portion of the org. making it PTS or there is an SP there. The final answer is what happened just before the statistic fell. If a new appointment was made and it fell, unappoint it fast. If nothing cures the down statistic find the SP or handle the PTS situation because one or the other is *there*.

Completions stayed down for 15 years. Then we found auditors never noticed free needles. Now for heaven's sakes, 15 years was enough. Don't repeat the error!

It does work you know.

L. RON HUBBARD Founder

LRH: ml.rd.jh.jk Copyright © 1966, 1979 by L. Ron Hubbard ALL RIGHTS RESERVED

HCO BULLETIN OF 11 FEBRUARY 1966R REVISED 22 FEBRUARY 1979

Remimeo Qual All Auditors

(Revisions in this type style) (Ellipsis indicates deletion)

FREE NEEDLES, HOW TO GET THEM ON A PC

(Ref: HCOB 7 Feb 79R E-METER DRILL 5RA—CAN SQUEEZE

Rev. 15.2.79

HCOB 4 Dec 77 CHECKLIST FOR SETTING UP SESSIONS

AND AN E-METER

HCOB 3 Sep 78 DEFINITION OF A ROCK SLAM)

Free needles can be obscured *only* by overruns and auditor goofs in the rehab session and ARC breaks in past auditing.

When a TA goes up or is up it means an overrun in life or on a process or grade of release.

The only place you can't get an overrun is at Grade VII. All grades below that are subject to overrun.

Life subjects are subject to overrun before Scientology. The mechanism is this: one conceived a purpose. He or she succeeded in it, then kept on and overran it. In auditing one hits the purpose and the overrun of it and gets a free needle on it. That doesn't mean the person was a Release then. It means that the spotting of the purpose and the overrun by auditing produces a free needle *today*.

It may be necessary to find whole track overruns on some pcs in rehabilitation of grades. If a lot of levels have been run past free needle it may be necessary to take apart the mess like a bundle of yarn to get the first free needle. In such a case one rehabs any grade *the pc has been run on* that the pc can remember. One handles this briefly until the pc is happy but not necessarily to free needle. One then finds another overrun, does the same. One goes on and on looking for moments the pc felt good about processing at one or another time. If you keep this up, suddenly you will see a free needle on the pc! Establish what grade it is free on, then quickly get the needle free on the remaining overrun grades (but not grades pc was never run on). It may be necessary to take into account a whole track overrun of a purpose or even the purpose to get Release, Clear or OT.

It is all very quick, deft auditing, very much *on* procedure using standard rehab tech—but no repetitive grind.

If you set the sensitivity too low you won't see the free needle (floating needle) and if you set the sensitivity too high it will obscure every free needle as the needle is too loose already for the auditor to see any change. So you always set the sensitivity for each session for a 1/3 of a dial drop when the pc squeezes the cans and you will be able to easily recognize free needles when they appear.

Pcs are most apt to go free needle after a big cog. So don't be so engrossed in looking at the pc during cognitions. Keep an eye on that needle. And if it goes free, don't ask anything else. Just gently give the pc a "That's it" and without a chop of comm, ease the pc off to "Declare?" in Qual. (Or if a field auditor, start the next grade.)

Gently, gently. smooth TRs get you free needles.

A dirty needle is caused by one of three things: 1. The auditor's TRs are bad. 2. The auditor is breaking the Auditor's Code. 3. The pc has withholds he does not wish known. If a needle goes dirty in a rehab session, do an L1C right now and quickly find why.

Rehabs are not a substitute for processes. If a grade hasn't been *run*. *you* can't rehab it of course.

In rehab, never use a new process to cure an overrun. Rehab the process that was overrun, not new ruds.

And see HCO Pol Ltr 10 Feb 1966 on this subject.

You can get free needles on pcs. It just requires standard TRs, standard tech. standard rehab *and wanting to get one* and letting a pc have one.

L. RON HUBBARD Founder

LRH: ml.rd.jk Copyright © 1966, 1979 by L. Ron Hubbard ALL RIGHTS RESERVED

Org Exec Course

HCO BULLETIN OF 12 FEBRUARY 1967 REISSUED 22 JULY 1979 CORRECTED & REISSUED 4 SEPTEMBER 1979

(HCO PL 12 Feb 67 Admin Know-How THE RESPONSIBILITIES OF LEADERS reissued as an HCOB; as well as existing in HCO PL form.)

ADMIN KNOW-HOW

THE RESPONSIBILITIES OF LEADERS

A few comments on POWER, being or working close to or under a power, which is to say a leader or one who exerts wide primary influence on the affairs of men.

I have written it this way, using two actual people to give an example of magnitude enough to interest and to furnish some pleasant reading. And I used a military sphere so it could be seen clearly without restimulation of admin problems.

The book referenced is a fantastically able book by the way.

THE MISTAKES OF SIMON BOLIVAR AND MANUELA SAENZ

Reference: The book entitled:

The Four Seasons of Manuela by Victor W. von Hagen, a biography.

A Mayflower Dell Paperback. Oct 1966. 6/-

Simon Bolivar was the liberator of South America from the yoke of Spain.

Manuela Saenz was the liberatress and consort.

Their acts and fates are well recorded in this moving biography.

But aside from any purely dramatic value the book lays bare and motivates various actions of great interest to those who lead, who support or are near leaders.

Simon Bolivar was a very strong character. He was one of the richest men in South America. He had real personal ability given to only a handful on the planet. He was a military commander without peer in history. Why he would fail and die an exile to be later deified is thus of great interest. What mistakes did he make?

Manuela Saenz was a brilliant, beautiful and able woman. She was loyal, devoted, quite comparable to Bolivar, far above the cut of average humanoids. Why then did she live a vilified outcast, receive such violent social rejection and die of poverty and remain unknown to history? What mistakes did she make?

BOLIVAR'S ERRORS

The freeing of things is the reverse unstated dramatization (the opposite side of the coin) to the slavery enjoined by the mechanisms of the mind.

Unless there is something to free men *into*, the act of freeing is simply a protest of slavery. And as no humanoid is free while aberrated in the body cycle, it is of course a gesture to free him politically as it frees him only into the anarchy of dramatizing his aberrations with NO control whatever and without something to fight exterior and with no exteriorization of his interest he simply goes mad noisily or quietly.

Once as great a wrong as depraving beings has been done there is of course no freedom short of freeing one from the depravity itself or *at least* from its most obvious influences in the society. In short one would have to de-aberrate a man before his whole social structure could be de-aberrated.

If one lacked the whole ability to free man wholly from his reactive patterns, then one could free man from their restimulators in the society at least. If one had the whole of the data (but lacked the Scientology tech), one would simply use reactive patterns to blow the old society apart and then pick up the pieces neatly in a new pattern. If one had no inkling of how reactive one can get (and Bolivar of course had no knowledge whatever in that field), there yet remained a workable formula used "instinctively" by most successful practical political leaders.

If you free a society from those things you see wrong with it and use force to demand it do what is right, and if you carry forward with decision and thoroughness, and without continual temporizing you can, in the applications of your charm and gifts, bring about a great political reform or improve a failing country.

So Bolivar's first error, most consistent it was, too, was contained in the vital words "you see" in the above paragraph. He didn't look and he didn't even listen to sound intelligence reports. He was so *sure* he could *glow* things right or fight things right or charm things right that he never looked for anything wrong to correct until it was too late. This is the ne-plus-ultra of personal confidence, amounting to supreme vanity. "When he appeared it would all come right" was not only his belief but his basic philosophy. So the first time it didn't work, he collapsed. All his skills and charm were channeled into this one test. Only that could he observe.

Not to compare with Boliver but to show my understanding of this:

I once had a similar one. "I would keep going as long as I could and when I was stopped I would then die." This was a solution mild enough to state and really hard to understand until you had an inkling of what I meant by keeping going. Meteors keep going—very, very fast. And so did I. Then one day ages back I finally was stopped after countless little stoppings by social contacts and family to prepare me culminating in a navy more devoted to braid than dead enemies and literally I quit. For a while I couldn't get a clue of what was wrong with me. Life went completely unlivable until I found a new solution. So I know the frailty of these single solutions. Not to compare myself but just to show it happens to us all, not just Bolivars.

Bolivar had no personal insight at all. He could only "outsight" and even then he did not look or listen. He *glowed* things right. Pitifully it was his undoing that he could. Until he no longer could. When he couldn't glow he roared and when he couldn't roar he fought a battle. Then civic enemies were not military enemies so he had no solution left at all.

It *never* occurred to him to do more than personally *magnetize* things into being right and victorious.

His downfall was that he made far too heavy use of a skill simply because it was easy. He was too good at this one thing. So he never looked to any other skill and he never even dreamed there was any other way.

He had no view of any situation and no idea of the organizational or preparatory steps necessary to political and personal victory. He only knew military organization which is where his organizational insight ceased.

He was taught on the high wine of French revolt, notorious in its organizational inability to form cultures, and that fatally by a childhood teacher who was intensely impractical in his own private life (Simon Rodriguez, an unfrocked priest turned tutor).

Bolivar had no personal financial skill. He started wealthy and wound up a pauper, a statistic descending from one of the, if not the, richest man in South America down to a borrowed nightshirt to be buried in as an exile. And *this* while the property of Royalists was wide open, the greatest land and mine valuables of South America wide open to his hand and that's not believable! But true. He never collected his own debt of loans to governments even when the head of those governments.

So it is no wonder we find two more very real errors leading to his downfall. He did not get his troops or officers *rewarded* and he did not aim for any solvency of the states he controlled. It was all right if there were long years of battle ahead for them to be unpaid as no real riches were yet won, but not to *reward* them when the whole place was at his disposal! Well!

The limit of his ability consisted of demanding a bit of cash for current pay from churches—which were not actively against him at first but which annoyed them no end—and a few household expenses.

He could have (and should have) set aside all Royalist property and estates for division amongst all officers, their men and his supporters. It had no owners now. And this failure cost the economy of the country the tax loss of all those productive estates (the whole wealth of the land). So it is no wonder his government, its taxable estates now inoperative or at best lorded by a profiteer or looted by Indians, was insolvent. Also, by failing to do such an obvious act he delivered property into the hands of more provident enemies and left his officers and men penniless to finance any support for their own stability in the new society and so for his own.

As for state finance the great mines of South America, suddenly ownerless, were overlooked and were then grabbed and worked by foreign adventurers who simply came in and took them without payment.

Spain had run the country on the finance of mine tithes and general taxes. Bolivar not only didn't collect the tithes, he let the land become so worthless as to be untaxable. He should have gotten the estates going by any shifts and should have state operated all Royalist mines once he had them. To not do these things was complete, but typically humanoid, folly.

In doing this property division he should have left it all up to officers' committees operating as courts of claim without staining his own hands in the natural corruption. He was left doubly open as he not only did not attend to it, he also got the name of corruption when anybody did grab something.

He failed as well to recognize the distant widespread nature of his countries despite all his riding and fighting over them and so sought tightly centralized government, not only centralizing states but also centralizing the various nations into a federal state. And this over a huge land mass full of insurmountable ranges, impassable jungles and deserts and without mail, telegraph, relay stages, roads, railroads, river vessels or even foot bridges repaired after a war of attrition.

A step echelon from a pueblo (village) to a state, from a state to a country and a country to a federal state was only possible in such huge spaces of country where candidates could never be known personally over any wide area and whose opinions could not even be circulated more than a few miles of burro trail, where only the pueblo was democratic and the rest all appointive from pueblo on up, himself the ratifier of titles if he even needed that. With his own officers and armies controlling the land as owners of all wrested from Royalists and the crown of Spain, he would have had no revolts. There would have been little civil wars of course but a court to settle their final claims could have existed at federal level and kept them traveling so much over those vast distances it would have crippled their enthusiasm for litigation on the one hand and

on the other, by dog eat dog settlements, would have given him the strongest rulers—if he took neither side.

He did not step out and abdicate a dictatorial position. He mistook military acclaim and ability for the tool of peace. War only brings anarchy, so he had anarchy. Peace is more than a "command for unity," his favorite phrase. A productive peace is getting men busy and giving them something to make something of that they *want* to make something of and telling them to get on with it.

He never began to recognize a suppressive and never considered anyone needed killing except on a battlefield. There it was glorious. But somebody destroying his very name and soul, and the security of every supporter and friend, the SP Santander, his vice-president, who could have been arrested and executed by a corporal's guard on one one-hundredth of available evidence, could suborn the whole treasury and population against him, without Bolivar, continually warned, loaded with evidence, ever even reprimanding him. And this brought about his loss of popularity and his eventual exile .

He also failed in the same way to protect his military family or Manuela Saenz from other enemies. So he weakened his friends and ignored his enemies just by oversight.

His greatest error lay in that while dismissing Spain he did not dismiss that nation's most powerful minion, the Church, and did not even localize it or reward a South American separate branch to loyalty or do anything at all (except extort money from it) to an organization which continually worked for Spain as only it could work—on every person in the land in a direct anti-Bolivar reign of terror behind the scenes. You either suborn such a group or you take them out when they cease to be universal and become or are an enemy's partner.

As the Church held huge properties and as Bolivar's troops and supporters went *unpaid* even of the penny soldiers' pay, if one was going to overlook the Royalist estates, one could at least have seized the Church property and given it to the soldiers. General Vallejo did this in 1835 in California, a nearly contemporary act, with no catastrophe from Rome. Or the penniless countries could have taken them over. You don't leave an enemy financed and solvent while you let your friends starve in a game like South American politics. Oh no.

He wasted his enemies. He exported the "godos" or defeated Royalist soldiers. They mostly had no homes but South America. He issued no amnesties they could count on. They were shipped off or left to die in the "ditch"—the best artisan in the country among them.

When one (General Rodil) would not surrender Calloa fortress after Peru was won, Bolivar after great gestures of amnesty failed to obtain surrender and then fought the fort. Four thousand political refugees and four thousand Royalist troops died over many months in full sight of Lima, fought heavily by Bolivar only because the fort was fighting. But Bolivar had to straighten up Peru urgently not fight a defeated enemy. The right answer to such a foolish commander as Rodil as Bolivar did have the troops to do it, was to cover the roads with cannon enfilade potential to discourage any sortie from the fort, put a large number of his own troops in a distant position of offense but ease and comfort and say, "We're not going to fight. The war's over, silly man. Look at the silly fellows in there, living on rats when they can just walk out and sleep home nights or go to Spain or enlist with me or just go camping," and let anybody walk in and out who pleased, making the fort Commander (Rodil) the prey of every pleading wife and mother without and would-be deserter or mutineer within until he did indeed sheepishly give up the pretense—a man cannot fight alone. But battle was glory to Bolivar. And he became intensely disliked because the incessant cannonade which got nowhere was annoying.

Honors meant a great deal to Bolivar. To be liked was his life. And it probably meant more to him than to see things really right. He never compromised his principles

but he lived on admiration, a rather sickening diet since it demands in turn continuous "theatre." One is what one is, not what one is admired or hated for. To judge oneself by one's successes is simply to observe that one's postulates worked and breeds confidence in one's ability. To have to be *told* it worked only criticizes one's own eyesight and hands a spear to the enemy to make his wound of vanity at his will. Applause is nice. It's great to be thanked and admired. But to work only for that? And his craving for that, his addiction to the most unstable drug in history—fame— killed Bolivar. That self offered spear. He told the world continually how to kill him—reduce its esteem. So as money and land can buy any quantity of cabals, he could be killed by curdling the esteem, the easiest thing you can get a mob to do.

He had all the power. He did not use it for good or evil. One cannot hold power and not use it. It violates the power formula. For it then prevents *others* from doing things if *they* had some of the power so they then see as their only solution the destruction of the holder of the power as he, not using power or delegating it, is the unwitting block to all their plans. So even many of his friends and armies finally agreed he had to go. They were not able men. They were in a mess. But bad or good they had to do *something*. Things were desperate, broken down and starving after 14 years of civil war. Therefore they either had to have *some* of that absolute power or else nothing could be done at all. They were not great minds. He did not need any "great minds," he thought, even though he invited them verbally. He saw their petty, often murderous solutions and he rebuked them. And so held the power and didn't use it.

He could not stand another *personality* threat.

The trouble in Peru came when he bested its real conqueror (from the Argentine), La Mar, in a petty triumph over adding Guayaquil to Columbia. Bolivar wished to look triumphant again and didn't notice it really cost him the support and Peru the support of La Mar—who understandably resigned and went home, leaving Bolivar *Peru to conquer*. Unfortunately, it had already been in his hands. La Mar needed some troops to clean up a small Royalist army that was all. La Mar didn't need Peru's loss of Guayaquil—which never did anybody any real good anyway!

Bolivar would become inactive when faced with two areas' worth of problems—he did not know which way to go. So he did nothing.

Brave beyond any general in history on the battlefield, the Andes or in torrential rivers, he did not really have the bravery needed to trust inferior minds and stand by their often shocking blunders. He feared their blunders. So he did not dare unleash his many willing hounds.

He could lead men, make men feel wonderful, make men fight and lay down their lives after hardships no army elsewhere in the world has ever faced before or since. But he could not *use* men even when they were begging to be used.

It is a frightening level of bravery to use men you know can be cruel, vicious, and incompetent. He had no fear of their turning on him ever. When they finally did only then he was shocked. But he protected "the people" from authority given to questionably competent men. So he really never used but three or four generals of mild disposition and enormously outstanding ability. And to the rest he denied power. Very thoughtful of the nebulous "people" but very bad indeed for the general good. And it really caused his death.

No. Bolivar was theatre. It was all theatre. One cannot make such errors and still pretend that one thinks of life as life, red-blooded and factual. Real men and real life are full of dangerous, violent, live situations and wounds *hurt* and starvation is desperation itself especially when you see it in one you love.

This mighty actor, backed up with fantastic personal potential, made the mistake of thinking the theme of liberty and his own great role upon the stage was enough to interest all the working, suffering hours of men, buy their bread, pay their whores,

shoot their wives' lovers and bind their wounds or even put enough drama into very hard pressed lives to make them want to live it.

No, Bolivar was unfortunately the only actor on the stage and no other man in the world was real to him.

And so he died. They loved him. But they were also on the stage too, where they were dying in his script or Rousseau's script for liberty but no script for living their very real lives.

He was the greatest military general in any history measured against his obstacles, the people and the land across which he fought.

And he was a complete failure to himself and his friends.

While being one of the greatest *men* alive at that. So we see how truly shabby others in leaders' boots amongst men must be.

MANUELA SAENZ

The tragedy of Manuela Saenz as Bolivar's mistress was that she was never *used*, never really had a share and was neither protected nor honored by Bolivar

Here was a clever, spectacular woman of fantastic fidelity and skill, with an enormous "flaire," capable of giving great satisfaction and service. And only her satisfaction ability was taken and that not consistently nor even honestly.

In the first place, Bolivar never married her. He never married anybody. This opened up a fantastic breach in any defense she could ever make against her or his enemies who were legion. So her first mistake was in not in some way contriving a marriage.

That she had an estranged husband she had been more or less sold to was permitted by her to wreck her life obliquely.

She was too selfless to be real in all her very able plotting.

For this marriage problem she could have engineered any number of actions.

She had the solid friendship of all his trusted advisers, even his old tutor. Yet she arranged nothing for herself.

She was utterly devoted, completely brilliant and utterly incapable of really bringing off an action of any final kind.

She violated the power formula in not realizing that she had power.

Manuela was up against a hard man to handle. But she did not know enough to make her own court effective. She organized one. She did not know what to do with it.

Her most fatal mistake was in not bringing down Santander, Bolivar's chief enemy. That cost her everything she had before the end and after Bolivar died. She knew for years Santander had to be killed. She said it or wrote it every few days. Yet never did she promise some young officer a nice night or a handful of gold to do it in a day when *dueling* was in *fashion*. It's like standing around discussing how the plainly visible wolf in the garden that's eating the chickens must be shot, even holding a gun, and never even lifting it while all one's chickens vanish for years.

In a land overridden with priests she never got herself a tame priest to bring about her ends.

She was a fantastic intelligence officer. But she fed her data to a man who could not act to protect himself or friends, who could only fight armies dramatically.

She did not see this and also quietly take on the portfolio of secret police chief. Her mistake was waiting to be asked—to be asked to come to him, to act. She voluntarily was his best political intelligence agent. Therefore she should have also assumed further roles.

She guarded his correspondence, was intimate with his secretaries. And yet she never collected or forged or stole any document to bring down enemies either through representations to Bolivar or a court circle of her own. And in an area with that low an ethic, that's fatal.

She openly pamphleteered and fought violently as in a battle against her rabble.

She had a great deal of money at her disposal. In a land of for-sale Indians she never used a penny to buy a quick knife or even a solid piece of evidence.

When merely opening her lips she could have had any sequestrated Royalist estate she went to litigation for a legitimate legacy never won and another won but never paid.

They lived on the edge of quicksand. She never bought a plank or a rope.

Carried away by the glory of it all, devoted completely, potentially able and a formidable enemy, she did not *act*.

She waited to be told to come to him even when he lay dying and exiled.

His command over her who never obeyed any other was too absolute for his own or her survival.

Her assigned mistakes (pointed out at the time as her caprice and play acting) were not her errors. They only made her interesting. They were far from fatal.

She was not ruthless enough to make up for his lack of ruthlessness and not provident enough to make up for his lack of providence.

The ways open to her for finance, for action, were completely doorless. The avenue stretched out to the horizon.

She fought bravely but she just didn't take action.

She was an actress for the theatre alone.

And she died of it. And she let Bolivar die because of it.

Never once did Manuela look about and say, "See here, things mustn't go this wrong. My lover holds half a continent and even I hold the loyalty of battalions. Yet that woman threw a fish!"

Never did Manuela tell Bolivar's doctor, a rumoured lover, "Tell that man he will not live without my becoming a constant part of his entourage, and tell him until he believes it or we'll have a new physician around here."

The world was open. Where Theodosius, the wife of Emperor Justinian II of Constantinople, a mere circus girl and a whore, ruled harder than her husband but for her husband behind his back—and made him marry her as well, Manuela never had any bushel basket of gold brought in to give Bolivar for his unpaid troops with a "Just found it, dear" to his "Where on Earth . . . ?" after the Royalist captives had been carefully ransomed for gaol escapes by her enterprising own entourage and officer friends. She never handed over any daughter of a family clamoring against her to Negro troops and then said, "Which over-verbal family is next?"

She even held a colonel's rank but only used it because she wore man's clothing afternoons. It was a brutal, violent, ruthless land, not a game of musical chairs.

And so Manuela, penniless, improvident, died badly and in poverty, exiled by enemies and deserted by her friends.

But why not deserted by her friends? They had all been poverty-stricken to a point quite incapable of helping her even though they wanted to—for she once had the power to make them solvent. And didn't use it. They were in poverty before they won but they did eventually control the land. After that why make it a bad habit?

And so we see two pathetic, truly dear, but tinsel figures, both on a stage, both *far* removed from the reality of it all.

And one can say, "But if they had not been such idealists they never would have fought so hard and freed half a continent," or "If she had stooped to such intrigue or he had been known for violent political actions they would never have had the strength and never would have been loved."

All very idealistic itself. They died "in the ditch" unloved, hated and despised, two decent brave people, almost too good for this world.

A true hero, a true heroine. But on a stage and not in life. Impractical and improvident and with no faintest gift either one to use the power they could assemble.

This story of Bolivar and Manuela is a tragedy of the most piteous kind.

They fought a hidden enemy, the Church; they were killed by their friends.

But don't overlook how impractical it is not to give your friends power enough when you have it to give. You can always give some of it to another if the first one collapses through inability. And one can always be brought down like a hare at a hunt who seeks to use the delegated power to kill you—if you have the other friends

Life is not a stage for posturing and "Look at me!" "Look at me." "Look at me." If one is to lead a life of command or a life near to command one must handle it as life. Life bleeds. It suffers. It hungers. And it has to have the right to shoot its enemies until such time as comes a golden age.

Aberrated man is not capable of supporting in his present state, a golden declared age for three minutes, given all the tools and wealth of the world.

If one would live a life of command or one near to a command, one must then accumulate power as fast as possible and delegate it as quickly as feasible and use every humanoid in long reach to the best and beyond his talents if one is to live *at all*.

If one does not choose to live such a life then go on the stage and be a real actor. Don't kill men while pretending it isn't real. Or one can become a recluse or a student or a clerk. Or study butterflies or take up tennis.

For one is committed to certain irrevocable natural laws the moment one starts out upon a conquest, either as the man in charge or a person near to him or on his staff or in his army. And the foremost law, if one's ambition is to win, is of course to win.

But also to keep on providing things to win and enemies to conquer.

Bolivar let his cycle run to "freedom" and end there He never had another plan beyond that point He ran out of territory to free Then he didn't know what to do with it and didn't know enough, either, to find somewhere else to free But of course all limited games come to end. And when they do their players fall over on the field and become rag dolls unless somebody at least tells them the game has ended and they have no more game nor any dressing room or houses but just that field.

And they lie upon the field, not noticing there can be no more game since the other team has fled and after a bit they have to do *something* and if the leader and his consort are sitting over on the grass being rag dolls too, of course there isn't any game. And so the players start fighting amongst themselves just to have a game And if the leader then says, "No, no" and his consort doesn't say, "Honey, you better phone the Baltimore Orioles for Saturday," then of course the poor players, bored stiff, say, "He's out." "She's out." "Now we're going to split the team in half and have a game."

And that's what happened to Bolivar and Manuela. They *had* to be gotten rid of for there was no game and they didn't develop one to play while forbidding the only available game—minor civil wars.

A *whole continent* containing the then major mines of the world, whole populations were left sitting there, "freed." But none owned any of it though the former owners had left. They weren't given it. Nor were they made to manage it. No game.

And if Bolivar had not been smart enough for that he could at least have said, "Well! You monkeys are going to have quite a time getting the wheels going but that's not my job. You decide on your type of government and what it's to be. Soldiers are my line. Now I'm taking over those old estates of mine and the Royalist ones near by and the emerald mines just as souvenirs and me and Manuela we're going home." And he should have said that 5 minutes after the last Royalist army was defeated in Peru.

And his official family with him, and a thousand troops to which he was giving land would have moved right off smartly with him. And the people after a few screams of horror at being deserted would have fallen on each other, sabered a state together here and a town there and gotten busy out of sheer self protection in a vital new game, "Who's going to be Bolivar now?"

Then when home he should have said, "Say those nice woods look awfully Royalist to me, and also those 1,000,000 hectares of grazing land, Manuela. Its owner once threw a Royalist fish, remember? So that's yours."

And the rest of the country would have done the same and gotten on with the new game of "You was a Royalist."

And Bolivar and Manuela would have had statues built to them by the TON at once as soon as agents could get to Paris with orders from an adoring populace.

"Bolivar, come rule us!" should have gotten an "I don't see any unfree South America. When you see a French or Spanish army coming, come back and tell me."

That would have worked. And this poor couple would have died suitably adored in the sanctity of glory and (perhaps more importantly) in their own beds, not "in a ditch."

And if they had *had* to go on ruling they could have declared a new game of "Pay the soldiers and officers with Royalist land." And when that was a gone game, "Oust the Church and give its land to the poor friendly Indians."

You can't stand bowing back of the footlights forever with no show even if you are quite an actor. Somebody else can make better use of any stage than even the handsomest actor who will not use it.

Man is too aberrated to understand at least 7 things about power:

- 1. Life is lived by lots of people. And if you lead you must either let them get on with it or lead them on with it actively.
- 2. When the game or the show is over, there must be a new game or a new show. And if there isn't somebody else is jolly well going to start one and if you won't let *anyone* do it the game will become "getting you."

- 3. If you have power use it or delegate it or you sure won't have it long.
- 4. When you have people use them or they will soon become most unhappy and you won't have them any more.
- 5. When you move off a point of power, pay all your obligations on the nail, empower all your friends completely and move off with your pockets full of artillery, potential blackmail on every erstwhile rival, unlimited funds in your private account and the addresses of experienced assassins and go live in Bulgravia and bribe the police. And even then you may not live long if you have retained one scrap of domination in any camp you do not now control or if you even say, "I favour Politician Jiggs." Abandoning power *utterly is* dangerous indeed.

But we can't all be leaders or figures strutting in the limelight and so there's more to know about this:

- When you're close to power get some delegated to you, enough to do your job and protect yourself and your interests, for you can be shot, fellow, shot, as the position near power is delicious but dangerous, dangerous always, open to the taunts of any enemy of the power who dare not really boot the power but can boot you. So to live at all in the shadow or employ of a power you must yourself gather and USE enough power to hold your own—without just nattering to the power to "kill Pete," in straightforward or more suppressive veiled ways to him as these wreck the power that supports yours. He doesn't have to know all the bad news and if he's a power really he won't ask all the time, "What are all those dead bodies doing at the door?" And if you are clever, you never let it be thought HE killed them—that weakens you and also hurts the power source. "Well, boss, about all those dead bodies, nobody at all will suppose you did it. *She* over there, those pink legs sticking out, didn't like me." "Well," he'll say if he really is a power, "why are you bothering me with it if it's done and you did it. Where's my blue ink?" Or "Skipper, three shore patrolmen will be along soon with your cook, Dober, and they'll want to tell you he beat up Simson." "Who's Simson?" "He's a clerk in the enemy office downtown." "Good, when they've done it, take Dober down to the dispensary for any treatment he needs. Oh yes. Raise his pay." Or "Sir, could I have the power to sign divisional orders?" "Sure."
- 7. And lastly and most important, for we all aren't on the stage with our names in lights, always push power in the direction of anyone on whose power you depend. It may be more money for the power, or more ease, or a snarling defense of the power to a critic, or even the dull thud of one of his enemies in the dark, or the glorious blaze of the whole enemy camp as a birthday surprise.

If you work like that and the power you are near or depend upon is a power that has at least some inkling about how to be one, and if you make others work like that, then the power-factor expands and expands and expands and you too acquire a sphere of power bigger than you would have if you worked alone. Real powers are developed by tight conspiracies of this kind pushing someone up in whose leadership they have faith. And if they are right and also manage their man and keep him from collapsing through overwork, bad temper or bad data, a kind of juggernaut builds up. Don't ever feel weaker because you work for somebody stronger. The only failure lies in taxing or pulling down the strength on which you depend. All failures to remain a power's power are failures to contribute to the strength and longevity of the work, health and power of that power. Devotion requires active contribution outwards from the power as well as in.

If Bolivar and Manuela had known these things they would have lived an epic, not a tragedy. They would not have "died in the ditch," he bereft of really earned praise for his real accomplishments even to this day. And Manuela would not be unknown even in the archives of her country as the heroine she was.

Brave, brave figures. But if this can happen to such stellar personalities gifted with ability tenfold over the greatest of other mortals, to people who could take a rabble in a vast impossible land and defeat one of Earth's then foremost powers, with no money or arms, on personality alone, what then must be the ignorance and confusion of human leaders in general, much less little men stumbling through their lives of boredom and suffering?

Let us wise them up, huh? You can't live in a world where even the great leaders can't lead.

L. RON HUBBARD Founder

LRH:jp.rd.gal Copyright © 1967, 1979 by L. Ron Hubbard ALL RIGHTS RESERVED

Remimeo New Era Dn Checksheet HCO BULLETIN OF 19 MAY 1969RB REVISED 21 JULY 1978 RE-REVISED 5 OCTOBER 1978 RE-REVISED 14 NOVEMBER 1978

(Revisions in this type style)

DRUG AND ALCOHOL CASES PRIOR ASSESSING

Those cases which have been long and habitually on drugs, medicine and alcohol sometimes suffer from a "SOMATIC SHUT-OFF." They appear anaesthetized (unfeeling) and sometimes have "nothing troubling them" whereas they are on drugs, drink or medicine and are in reality in a suppressed physical condition and cannot cease to take drugs or drink or medicine.

One can find, in such a case, a very high TA which doesn't seem to reduce. The TA can be brought down by auditing the drug and alcohol engrams as a chain.

Any such case took up drugs, alcohol or medicine because of unwanted pain or sensation or misemotion. You can use that as a stable datum which resolves the situation.

All it requires is a special assessment called a PRIOR ASSESSMENT. For the person looked on drugs, alcohol or medicine as a cure for unwanted feelings. One has to assess what was wrong *before* or prior to the cure.

(NOTE: Prior assessment is done after narrative running and preassessment with R3RA running of the drug, medicine or alcohol.)

Using the drug list obtained on the Original Assessment, take up the largest reading this lifetime drug, medicine or alcohol and ask the pc the following preassessment question:

"Prior to taking (the drug, medicine or alcohol) were there (preassessment item)?"

Take the largest reading item from the preassessment and ask the pc:

"What (item) did you have prior to taking (the drug, medicine or alcohol)?"

Continue with a full handling of the preassessment per HCOB 18 Jun 78R, New Era Dianetics Series 4R, ASSESSMENT AND HOW TO GET THE ITEM and HCOB 15 Jul 71RB, New Era Dianetics Series 9RA, DRUG HANDLING.

In doing this assessment, you must grab the read and mark it plainly as it occurs. If you just list and then go over the list the person may be back in present time and, as these are now cut off by the masses of drug or alcohol engrams on top of them, they won't read again. So you must catch the read as the person first mentions it.

You choose the longest read and find and run the chain by R3RA as in any other New Era Dianetics auditing.

The only difference is the assessment time period. You are listing for a time before they went on drugs, alcohol, or medicine.

The above prior assessment steps are done on each drug, medicine or alcohol that has read. They are handled in order of largest read. (Ref: HCOB 15 Jun 78R, NED Series 9RA, DRUG HANDLING.)

The running out of the chain of unwanted feelings they had before going on drugs or alcohol or medicine removes the reason they started taking drugs, or medicine, smoking marijuana or drinking. The compulsion to still use drugs or drink is lessened and they can come off it.

This can also be used as a working rule to get earlier than any "curative" activity. Almost anything which comes later is a cure for something earlier. It could be said that the present time being is a compound of past cures. To handle, the action would be the same as for drugs, alcohol, or medicine. Preassess the unwanted pains or feelings before the cure and run the longest reads by R3RA.

As there will be more than one chain involved, you of course take your next longest read and run that next, just as in any assessment.

The general term for this type of assessment is PRIOR assessing, not because it is done before auditing but to determine what the pc was suffering from before he used a harmful "cure."

L. RON HUBBARD Founder

LRH:an.rd.lfg.mdf.dr Copyright © 1969, 1978 by L. Ron Hubbard ALL RIGHTS RESERVED

HCO BULLETIN OF 16 AUGUST 1969R REVISED 25 SEPTEMBER 1978

Class VIII
Class VIIIs
Class VIII
C/S Book
Class IV Grad
Checksheet

(Revisions in this type style) (Ellipses indicate deletions)

HANDLING ILLNESS IN SCIENTOLOGY

Sickness is of course the result of engram chains in restimulation.

One has to ask, however, what causes restimulation to occur?

The answer is out-ruds plus a suppressive environment or situation.

Therefore, obviously, if one wanted to really handle handle handle sickness and do some miracles, one would use the lot of one's weapons.

Don't mistake that Dianetics (HCOB 24 July 1969R *SERIOUSLY* ILL *PCS*) can all by itself practically bring the dead to life to all intents and purposes and it can be used all by itself.

However, when that doesn't work completely, then the Class VIII Case Supervisor and well-trained Scientology auditors can step in.

Let us examine the basic full dress parade routine of what Scientology and Dianetics could be used.

- 1. Put in life ruds (as given below).
- 2. 3 S & Ds.
- 3. Narrative handling and full preassessment on the sick area, run Triple or Quad, plus other Dianetic Assist actions and any needed medical treatment. (See HCOB 2 April 69RA, Rev. 28.7.78, DIANETIC ASSISTS, which cautions against overwhelming a sick pc with too much restim.)
- 4. NED for OTs (on OT III and above).

Obviously this illness hasn't a chance at all. It disappears in 1. Or in 2. Or in 3. Or in 4...

The system is obvious. You take away the current out-ruds and the illness can destimulate. You take away the suppressions and destimulation is more positive.

You erase all the engrams and the source is gone.

You do the second, . . . third, and zero flows and the overts and sympathies are also vanished.

On ruds alone you can of course get a recurrence.

You also risk a recurrence on the S & Ds.

The motivators go on the engram chains.

The overts and sympathy for like illness goes on the second, . . . third *and zero*

LIFE RUDS

As the person with out-ruds makes no real gain it is wise to put ruds in "In life."

This is done with

"In life have you had an ARC break?"

"In life have you had a problem?"

"In life have you had a withhold?"

If the person has had much auditing you ask after each of the "In life" questions "Was that present in an auditing session?"

S & Ds

The full parade for three S & Ds (as given in HCOB 19 January 1968 in the Class VIII pack) is as follows:

3 item S & D Fly a rud.

Assess

Withdraw from

Stop

Unmock

Suppress

Invalidate

Make nothing of

Suggest

Been careful of

Fail to reveal

Take the 3 that read best (null to 3 items). Use the one that read most first.

Test one of these items in these two questions to see which question then reads best.

"Who or	what l	has	attempted	to	you?'	,

"Who or what have you tried to ?"

List the best reading question by the laws of listing and nulling. BE EXACT IN FOLLOWING THOSE LAWS or you'll make the person even sicker!

Use each of the 3 this way.

Prepcheck any item that does not F/N until it F/Ns or proves not to be the correct one in which event correct the list. If the list item does not F/N on being found and indicated, you prepcheck it to F/N.

DIANETICS

The New Era Dianetics HCOBs fully cover assists and Dianetic handling of body problems and illnesses.

This rundown is what could be known as beating an illness to death.

Handling it medically and spiritually should bring home a winner every time.

This full approach is recommended only when one has encountered a resistive situation.

Very often a Dianetic Assist precedes all this.

Usually the Dianetic handling is done without the ruds or S & Ds.

But when you have somebody whose "lumbosis" has not surrendered to Dianetics, you have this full approach to fall back on.

It's nice to have a full arsenal.

L. RON HUBBARD Founder

LRH:ldm.ei.rd.rk Copyright © 1969, 1978 by L. Ron Hubbard ALL RIGHTS RESERVED

HCO POLICY LETTER OF 7 APRIL 1970RB REVISED 8 DECEMBER 1978

Remimeo Class IV Grad Checksheet

(Revisions not printed in a different type style)

Class VI Checksheet Class IV Grad Auditors

GREEN FORM

C/Ses

The Green Form is used to detect the peculiarities and elements of a pc's life which are causing case trouble or preventing gains. (It is not used to cure high or low TA.)

You can assess it Method 3 and handle, not going beyond the first F/N, but its real use is Method 5 and send to the C/S for programming.

It can also be used in combination with the Expanded Green Form 40RD to precisely locate and solve any resistiveness of a pc's case.

Directions for use of the Green Form and the Expanded Green Form 40RD are given in HCOB 8 December 78 11, GREEN FORM AND EXPANDED GREEN FORM 40RD, USE OF. It is vital, before using these lists, that any auditor or C/S first checks out on the above issue.

PC N	NAME:	DATE:
AUE	DITOR:	
1A.	HAVE YOU NOT HAD SUFFICIENT SLEEP?	
1B.	ARE YOU PHYSICALLY TIRED?	
1C.	HAVE YOU NOT HAD ENOUGH FOOD?	
1D.	ARE YOU HUNGRY?	
1E.	HAVE YOU DRUNK ALCOHOL?	
IF.	HAVE YOU TAKEN ASPIRIN?	
1G.	HAVE YOU TAKEN TRANQUILIZERS?	
1H.	HAVE YOU TAKEN DRUGS?	
	Do not audit a pc who has not had sufficient food or has taken aspirin or drugs. If one of the above quest assess no further; take the question up with the pc. If send him home to rest, if he is hungry, send him to g and if he has taken drugs, he will have to dry out for specified in HCOB 17 Oct 69RA, DRUGS, ASPITRANQUILIZERS.	ions reads, he is tired, et <i>well</i> fed, or the time
2A.	HAVE YOU GONE EXTERIOR IN AUDITING? If the pc is Clear, Dianetic Clear or OT and has not had do the End of Endless Int Repair RD per Int Series 4R. any Dianetics. Otherwise, if the pc has never had an Inhim a standard Int RD per Int Series 2.	Do not run

2B.	HAS YOUR INT RD BEEN MESSED UP?	
	Do an Int RD Correction List Revised (HCOB 29 Oct 71RA). If Int Correction has already been done on the pc get an FES of the Int RD <i>and</i> its corrections. When all errors are corrected the C/S may order the End of Endless Int Repair RD per Int Series 4R.	
3.	HAS THERE BEEN A LIST ERROR? Find out which and handle with an L4BRA.	
4A.	DO YOU HAVE AN ARC BREAK? Handle with ARCU CDEINR E/S to F/N.	
4B.	DO YOU HAVE AN ARC BREAK WITH THE ENVIRONMENT? ARCU CDEINR E/S to F/N or Remedy B if ordered by the C/S. (Ref: BTB 14 Aug 68R, REMEDY B—ENVIRONMENT AND "NEW STYLE.")	
4C.	DO YOU HAVE A PRESENT TIME PROBLEM? Itsa E/S itsa to F/N.	
4D.	HAS A WITHHOLD BEEN MISSED? Get what, who nearly found out, what they did to miss it, E/S M/W/H to F/N.	
4E.	WAS THERE A WITHHOLD THAT KEPT COMING UP? Who wouldn't accept it, who said it still read. Indicate it was a false read. 2WC the concern.	
4F.	HAVE YOU COMMITTED AN OVERT? Pull it, E/S to F/N.	
5.	ARE YOU EXPERIMENTING? Get time, place, form and event E/S to F/N.	
6.	ARE YOU ALTERING TECH? Get time, place, form and event E/S to F/N.	
7.	ARE YOU DOING SOMETHING ELSE WITH TECH? Get time, place, form and event E/S to F/N.	
8.	HAVE YOU TYPED, HANDWRITTEN OR TAPED COPIES OF ANY CONFIDENTIAL MATERIALS? Get time, place, form and event E/S to F/N.	
9.	ARE YOU HERE TO GET DATA FOR SOMEONE ELSE? Get what, when, all, who E/S to F/N.	
10.	DO YOU HAVE A CRIMINAL RECORD OR CRIMES FOR WHICH YOU COULD BE ARRESTED? Note all crimes, with what, when, all and who and handle with E/S to F/N.	
11.	ARE YOU HERE TO BE CURED OF SOMETHING NOT MENTIONED? Itsa E/S itsa to F/N.	
12.	DO YOU HAVE UNPAID DEBTS TO ORGS? Get time, place, form and event E/S to F/N.	
13.	DO YOU HAVE KNOWLEDGE OF A CRIME AGAINST SCIENTOLOGY? Get time, place, form and event E/S to F/N.	

14.	ARE THERE IGNORED ORIGINATIONS?	
	Itsa E/S itsa to F/N.	
15.	HAVE YOU BEEN SELF-AUDITING! Itsa E/S itsa to F/N or L1C on the prior upset. If prior upset was in auditing, use the appropriate correction list.	
16A	HAVE YOU BEEN AUDITED BY A NONSTANDARD AUDITOR? Itsa E/S itsa to F/N.	
16B.	. HAS THERE BEEN A NONSTANDARD PROCESS?	
16C.	. HAS THERE BEEN A BAD AUDITING COMM CYCLE? Itsa E/S itsa to F/N. L1C if necessary.	
16D	HAVE THERE BEEN CODE BREAKS? Itsa E/S itsa to F/N.	
17A	IS THERE AN ENGRAM IN RESTIMULATION? L3RF and handle. (On a Clear, OT or Dianetic Clear, indicate the read. You may do an L3RF if needed, however. do no handling beyond indicating the read. See HCOB 30 Oct 78 C/S Series 53, USE OF for further data on handling reading Dianetic items on Clears, OTs and Dianetic Clears.)	
17B.	. IS A PICTURE NOT ERASED? Handle as in 17A above.	
18.	IS THERE AN ENGRAM EXACTLY MATCHING PT DANGERS? Run it out Triple or Quad. (On Clears, OTs and Dianetic Clears, handle as in 17A above.)	
19.	ARE YOU CONNECTED TO A SUPPRESSIVE PERSON? 2WC to F/N. Return to C/S for instructions on further handling if needed.	
20.	ARE YOU CONNECTED TO A SUPPRESSIVE GROUP? 2WC to F/N. Return to C/S for instructions on further handling if needed.	
21.	IS THERE AN ENVIRONMENTAL MENACE? 2WC to F/N. Return to C/S.	
22.	ARE YOU HERE BECAUSE SOMEONE ELSE DEMANDED IT? 2WC to F/N. Return to C/S.	
23A.	. DO YOU HAVE A HIDDEN STANDARD? L&N "What hasn't been handled?" L&N "Who or what would have (item above)?" Run O/W on the item.	
23B.	. WHAT WOULD HAVE TO HAPPEN FOR YOU TO KNOW SCIENTOLOGY WORKS? Handle as in 23A above.	
24.	WHAT WOULD HAPPEN IF SCIENTOLOGY WORKED? Itsa E/S itsa to F/N.	

25.	CAN'T YOU STUDY? Assess and handle a Study Green Form.	
. .	·	
26.	HAS ANYTHING BEEN SUPPRESSED? Itsa E/S itsa to F/N.	
27.	HAS ANYTHING BEEN INVALIDATED? Itsa E/S itsa to F/N.	
28.	HAS ANYTHING BEEN EVALUATED? Itsa E/S itsa to F/N.	
29.	HAS ANYTHING BEEN RUSHED? Itsa E/S itsa to F/N.	
30.	HAS ANYTHING BEEN MISSED? Itsa E/S itsa to F/N.	
31.	HAS A PROCESS BEEN LEFT UNFLAT? 2WC for data to F/N. Return to C/S.	
32.	HAS A PROCESS BEEN OVERRUN? Rehab.	
33.	HAS A RELEASE BEEN BYPASSED? Rehab.	
34.	HAVE YOU BEEN OVERREPAIRED? Repair Correction List.	
35.	HAVE YOU GONE DIANETIC CLEAR? Date/Locate.	
36.	IS THERE ANYTHING UPSETTING ABOUT THIS REVIEW?	
	Itsa E/S itsa to F/N.	
37.	IS THIS LIST UNNECESSARY? Indicate. If no F/N rehab or Date/Locate.	
38.	IS THERE SOMETHING THAT HASN'T BEEN HANDLED? Find out what and handle or return to the C/S.	
39.	IS THERE SOMETHING ELSE WRONG?	
٥,٠	Find out what and handle or return to C/S.	

RESISTIVE CASES ASSESSMENT

Assess Method 5 the following resistive cases. If any item reads, go to its corresponding section on the Expanded Green Form 40RD and assess Method 5 all the items in that section. Assess the section on the Expanded Green Form 40RD that corresponds to *each* reading item.

When all sections corresponding to the reading resistive cases items are assessed you will have a full picture of the pc's resistiveness.

Then, if you have C/S okay, take up each reading section on the EXGF 40RD in the order in which they are listed below and handle reads per the instructions given.

Otherwise, return to the C/S for programming.

A-1.	WENT DIANETIC CLEAR AND NEVER ATTESTED	
A-2.	HAD ENGRAMS RUN AFTER BEING DIANETIC CLEAR	
B.	DOESN'T WANT AUDITING	
C.	AUDITED WITH RUDIMENTS OUT	
D.	OVERWHELMED	
E.	CONTINUOUSLY COMMITTING OVERTS ON SCIENTOLOGY	
F-1.	SUPPRESSED	
F-2.	CONNECTED TO AN ANTAGONISTIC PERSON	
G.	SERIOUSLY PHYSICALLY ILL	
H.	HAS NOT HAD AUDITING	
I-1.	SEEKING THE SAME THRILL ATTAINED FROM DRUGS	
I-2.	HAS TAKEN DRUGS	
J.	FORMER THERAPY BEFORE SCIENTOLOGY	
K.	HAS BEEN PART OF EARLIER PRACTICES	
L-1.	OUT OF VALENCE	
L-2.	ARE YOU BEING SOMEONE ELSE	
M.	PRETENDING TRAINING OR GRADES NOT ATTAINED	
N.	AUDITED WITH PRIOR GRADES OUT	
O.	MISUNDERSTOODS IN AUDITING	

L. RON HUBBARD Founder

LRH:nc Copyright (c) 1970, 1974, 1978 by L. Ron Hubbard ALL RIGHTS RESERVED

HCO BULLETIN OF 11 APRIL 1970R REVISED 23 SEPTEMBER 1978

Remimeo Class IV Grad C/Ses Tech Secs

Oual Secs

(Revisions in this type style)

(Ellipsis indicates deletion)

Interiorization Rundown Series 6

AUDITING PAST EXTERIOR

(Ref: HCOB 4 Jan 71R Int RD Series 2, EXTERIOR

IZATION AND HIGH TA, THE INTERIORIZATION RUNDOWN

REVISED

HCOB 24 Sep 78 I Int RD Series 4, URGENT

IMPORTANT, THE END OF END LESS INT REPAIR RUNDOWN

HCOB 26 Jun 78RA New Era Dianetics Series

Issue II 6RA, URGENT IMPORTANT,

ROUTINE 3RA ENGRAM RUNNING

BY CHAINS

HCOB 7 Mar 75 EXT AND ENDING SESSION.)

On Flag where we do a lot of auditing on pcs when I took over C/Sing after 8 months off C/S lines, I found a very high percentage of cases had been audited past exterior. It was a very high percentage.

Many of these pcs (most of them VAs or on OT levels) had various symptoms:

Headaches Body aches and pains Effort Pressures from environment.

The common denominator was "audited over exterior."

The main symptom of this was high TA at session start or TA up at Examiner after F/Ns, cog, VGIs at session end. Not all however suffered from high TA but all who had high TA after lots of auditing had been audited past exterior.

The first (1970) version of the above-referenced HCOB (now HCOB 4 Jan 71R) re exteriorization and interiorization was tested and written as the breakthrough which permits auditing after exteriorization and going on up the grades.

The check even after this showed such a high percent of cases had been audited past exterior on Dianetics, Scn, Power, Clearing or OT grades that I wish to bring the point home emphatically to C/Ses that it is of major importance to handle this situation by checking for it and running interiorization.

NOTE: Per HCOB 12 Sep 78, URGENT IMPORTANT, DIANETICS FORBIDDEN ON CLEARS AND OTS, Clears and OTs and Dianetic Clears would not now be audited on the routine Interiorization RD (Int RD Series 2), as they are not to be run on Dianetics. Dianetic Clears, Clears and above may be audited on the End of Endless Int Repair RD, which runs Int by Recall. (Ref: HCOB 24 Sep 78, Issue I, Int RD Series 4, URGENT IMPORTANT, THE END OF ENDLESS INT REPAIR RD.) A C/ear or OT who then has any further unresolving Int problems should, as soon as possible, be handled at an AO.

The standard C/S for any other pc who has exteriorized in auditing, has high TA, headaches, body aches, heavy pressures or discomfort (any of these), is to order a check on interiorization, exactly per the steps given on HCOB 4 Jan 71R,

EXTERIORIZATION AND HIGH TA, THE INTERIORIZATION RUNDOWN REVISED. Then, if Int is found to be charged, the person is given the Int Rundown.

When the Int Rundown steps are completed, in a separate session some time within the next few days, this C/S must be done:

1. Two-way comm on interiorization and exteriorization.

This pushes the cognition further. The pc may not have added it all up yet. Don't evaluate. Just question and listen with no Q and A.

Pcs or pre-OTs can go up to higher grades after exteriorization if interiorization is run. This is even true of Dianetic Clears. For Clears, OTs and Dianetic Clears, however, Int can only be run using the End of Endless Int Repair RD as referenced above.

We are far more successful in early auditing (such as Dianetics and lower grades) than we think!

L. RON HUBBARD Founder

LRH:nt.ei.rd.kjm Copyright © 1970, 1978 by L. Ron Hubbard ALL RIGHTS RESERVED

HCO BULLETIN OF 6 MAY 1970R REVISED 24 SEPTEMBER 1978

Remimeo
Class IV Grad
Checksheets
Tech/Qual
All Auditors
C/Ses

(Revisions in this type style)

(Ellipsis indicates deletion)

Interiorization Rundown Series 7

BLOWS AUDITING PAST EXTERIOR

(Ref: HCOB 4 Jan 71R Int RD Series 2, EXTERIOR

IZATION AND HIGH TA, THE

INTERIORIZATION RUNDOWN REVISED

HCOB 24 Sep 78 I Int RD Series 4, URGENT

IMPORTANT, END OF ENDLESS

INT REPAIR RD

HCOB 7 Mar 75 EXT AND ENDING SESSION)

I have found a major cause of blows from classes, orgs and Scientology.

Overts are of course a primary cause but many have overts and *don't* blow, so why do such people blow?

A case audited past exterior, particularly if it is not acked, tends to get stuck on exteriorizing. This can (but doesn't always by any means) cause the person to take himself away!

Three recent "blows" all fell in this category. One who was trying to blow, when audited on interiorization, changed his mind.

An amazing number of pcs go exterior on modern auditing. Modern processes, Dianetics and Scientology are very fast.

Some haven't even realized it, didn't know what it was.

When they go exterior and you keep on auditing them without running interiorization as per *HCOB 4 Jan 71R*, *Int RD Series 2*, *EXTERIORIZATION AND HIGH TA*, *THE INTERIORIZATION RUNDOWN REVISED*, they become stronger as thetans while being reinteriorized and they get odd somatics, particularly in the head.

Uncomfortable they want OUT. Trying and failing to get out (since interiorization has not been run) in desperation they *leave* an org or class, body and all, without being exterior as a thetan.

If you rehab exterior and run an Interiorization *Rundown* the dramatization ceases.

The excuses such "blows" give you would fill a large book. Yet it is only that they are seeking to exteriorize, can't, so they "exteriorize" by leaving, body and all.

The Interiorization Rundown is given in HCOB 4 Jan 71R.

For Clears, OTs and Dianetic Clears, the handling is the End of Endless Int Repair Rundown. (HCOB 24 Sep 78, Issue I.)

A person couldn't be audited past exterior, you know.

But if given an Interiorization Rundown he or she can be.

When they have been audited past exterior without an Interiorization *Rundown* you will have trouble with the case, the TA and with blows. So use the interiorization tech.

L. RON HUBBARD Founder

LRH:nt.ei.rd.kjm Copyright © 1970, 1978 by L. Ron Hubbard ALL RIGHTS RESERVED

HCO BULLETIN OF 27 MAY 1970R REVISED 3 DECEMBER 1978

Remimeo

(Revisions in this type sty/e)

UNREADING QUESTIONS AND ITEMS

Reference: HCOB 3 Dec 78 UNREADING FLOWS

Never list a listing question that doesn't read.

Never prepcheck an item that doesn't read.

These rules hold good for all lists, all items, all flows, including Dianetics.

A "tick" or a "stop" is not a read. Reads are small falls or falls or long falls or long fall blowdown (of TA).

A preclear's case can be gotten into serious trouble by listing a list that doesn't read or prepchecking *an item that doesn't read* or running an item or flow that doesn't read.

On a list, this is the sort of thing that happens:

The list is "Who or what would fly kites?" The C/S has said to "List this to a BD F/N item." So the auditor *does* list it without checking the read at all. The list can go on 99 pages with the pc protesting, getting upset. This is called a "Dead horse list" because it gave no item. The reason it didn't was that the list question itself didn't read. One does an *L4BRA* on the pc to correct the situation and gets "unnecessary action."

On a list that is getting no item you don't *extend*. You correctly use L4BRA or any subsequent issue of it. If you extend a "dead horse list" you just make things worse. Use an L4BRA and it will set it right.

This weird thing can also happen. C/S says to list "Who or what would kill buffaloes?" The auditor does, gets a BD F/N item "A hunter." The C/S *also* says to list as a second action "Who or what would feel tough?" The auditor fails to test the question for read and lists it. Had he tested it, the list would not have read. But the list comes up with an item, "A mean hunter." It has stirred up charge from the first question and the item "A mean hunter" is a wrong item as it is a misworded variation of the first list's item! Now we have an unnecessary action *and* a wrong item. We do an *L4BRA* and the pc is still upset as maybe only one or the other of the *two* errors read.

In a Dianetic "list" one is not doing a listing action. One is only trying to find a somatic or sensation, etc. that will run. The item must read well. Or it won't produce a chain to run. In actual fact the Dn list Q does usually read but one doesn't bother to test it.

But an item or flow that doesn't read will produce no chain, no basic and the pc will jump around the track trying but just jamming up his bank.

The moral of this story is:

ALWAYS TEST A LISTING QUESTION BEFORE LETTING THE PC LIST.

ALWAYS MARK THE READ IT GAVE (SF, F. LF, LFBD) ON THE WORKSHEET.

ALWAYS TEST AN ITEM FOR READ BEFORE PREPCHECKING A ND ALWAYS CHECK AN ITEM AND FLOW BEFORE RUNNING RECALLS OR ENGRAMS.

ALWAYS MARK THE READ AN ITEM GAVE (SF, F. LF, LFBD) ON THE WORKSHEET.

CHARGE

The whole subject of "charge" is based on this. "Charge" is the electrical impulse on the case that activates the meter.

"Charge" shows not only that an area has something in it. It also shows that the pc has possible *reality* on it.

A pc can have a broken leg, yet it might not read on a meter. It would be *charged* but below the pc's reality. So it won't read.

THINGS THAT DON'T READ WON'T RUN.

The Case Supervisor always counts on the AUDITOR to test questions and items *and flows* for read before running them.

The auditor, when a question or item or flow doesn't read, can and should always put in "Suppress" and "Invalidate." "On this (question) (item) (flow), has anything been suppressed?" "On this (question) (item) (flow), has anything been invalidated?" If either one read, the question or item or flow will also read. The Case Supervisor also counts on the AUDITOR to use Suppress and Invalidate on a question or item or flow. If after this there is still no read on the question or item or flow, that's it. Don't use it, don't list it. Go to the next action on the C/S or end off.

L. RON HUBBARD Founder

LRH:dz.ka.rd.jk Copyright © 1970, 1978 by L. Ron Hubbard ALL RIGHTS RESERVED

HCO BULLETIN OF 30 MAY 1970R REVISED 23 SEPTEMBER 1978

Remimeo
C/Ses
Tech/Qual
Auditors
C/ass IV Grad
Checksheet

(Revisions in this type style)

(Ellipsis indicates deletion)

Interiorization Rundown Series 3

INTERIORIZATION INTENSIVE 2-WAY COMM

The Interiorization Rundown Revised (HCOB of 4 Jan 71R, EXTERIORIZATION AND HIGH TAS THE INTERIORIZATION RUNDOWN REVISED) is ALWAYS followed by a final session with "2-way comm on interiorization-exteriorization."

If the interiorization auditing has to be repaired, that is done first of course.

BUT AN INTERIORIZATION RUNDOWN IS NEVER COMPLETE UNTIL AN ADDITIONAL LATER SESSION IS GIVEN ON 2-WAY COMM ON INTERIOR EXTERIOR.

A C/S in repairing cases should always look to see if a pc:

- 1. Has exteriorized at some time during auditing.
- 2. If the pc has exteriorized and has not had an Int RD, Int must be checked, per HCOB 4 Jan 71R, and if charged the only C/S that can now be done is the Interiorization Rundown (except on C/ears or above, who get the Recall version).
- 3. If an Int Rundown has been given, then the C/S must check to see if a later session was given on "2-way comm Int-Ext."
- 4. If this 2-way comm was omitted, or not in a separate session, then "2-way comm on Int-Ext" must be ordered even if there have been several intervening sessions.

THE PROCESS

As an auditor you would give the pc an R-Factor that you are going to go over the subject of interiorization and exteriorization with him.

Get him to tell you how he feels about these, based on the Int button(s) that was assessed and run, and on the subject of Int in general.

The two-way comm session is always taken to F/N.

COG

It is *usually* the case that the pc did not fully cognite when he had the Int Rundown. His TA may stay high after an Int session. O/R is of little use to get it down. What's missing is the 2-way comm session. In it the pc usually cognites and things then go right.

The current C/S and auditor error is trying to do everything briefly and all at once. Ordering an Int Rundown and 2-way comm on it in the same session would be part of such an erroneous trend.

The 2-way comm must be *another* session preferably on another later day.

It is a flagrant C/S error to omit "2-way comm Int-Ext" after an Interiorization Rundown session.

The signal to order *a check on interiorization per HCOB 4 Jan 71R is* pc went exterior in auditing or has been found to have gone exterior. Auditing will not run well when the pc is audited past or after exteriorizing.

If charged, an Int Rundown must now be ordered.

If unsuccessful it must be repaired.

Successful or repaired, an Int Rundown must be followed by the 2-way comm session.

Two-way comm must be done with exact TRs. The auditor must not Q and A. He must not evaluate (tell the pc what it's all about).

Two-way comm is a precision process. The pc is kept talking, not by giving him commands. He is kept on the subject of Int-Ext (or the 2-way comm subject), not encouraged to leap about by Q and A.

You cannot consider an Interiorization Rundown complete unless followed by 2-way comm.

If the case hasn't had it following his Int Rundown he must be ordered to it.

L. RON HUBBARD Founder

LRH:dz.ka.rd.kjm Copyright © 1970, 1978 by L. Ron Hubbard ALL RIGHTS RESERVED

HCO BULLETIN OF 20 AUGUST 1970R REVISED 23 SEPTEMBER 1978

Remimeo Chksht C/S Chkshts CIV Grad Chkshts Tech/Qual

(Title has been changed from Exteriorization RD Musts to Interiorization Rundown Musts)

(Revisions in this type style)

(Ellipses indicate deletions)

Interiorization Rundown Series 8

INTERORIZATION RUNDOWN MUSTS

(Reference: *HCOB 4 Jan R, Int RD Series 2 EXT AND HIGH TA, THE INT RD REVISED*)

An Interiorization Rundown must be:

- 1. COMPLETED IN AS FEW SESSIONS AS POSSIBLE, WITH EACH SUCCEEDING SESSION GIVEN ON THE NEXT CONSECUTIVE DAY.
- 2. RUN SO AS TO COMPLETE ANY FLOW ON ANY READING BUTTON IN ONE SESSION. (This means you do not leave a chain half run.)
- 3. RUN WITHOUT FLUBS.
- 4. FOLLOWED BY A FINAL SESSION OF 2-WAY COMM RUN TO F/N, COG, VGIs.

COMPLETING THE RUNDOWN ON AN INTENSIVE BASIS

Originally, when only "went in" and "go in" were assessed on the Int Rundown, the rule was that the entire rundown was to be given in one session.

The reason for this was that there is a frequent chance of ruds going out between sessions and of course they cannot be put in until the Int Rundown is complete as it's "auditing a pc past exterior."

This is still true.

However, with the full array of Int buttons now to be assessed and any reading button run on Quad or Triple Flows, and with re-assessment of the Int buttons, the one session rule may not be workable without "quickie-ing" the rundown, which must not be done.

Thus, allowance must be made for sufficient time to get the rundown done fully while still completing it as rapidly as possible, to safeguard against out-ruds situations cropping up before it is complete.

The safest way to accomplish this is to ensure that the Int Rundown:

- 1. Is completed in as few sessions as possible.
- 2. After the first session each succeeding session is given on the next consecutive day.
- 3. Plenty of time (2 to 5 hours) must be allowed for each daily session.
- 4. The auditor must make sure the pc DOES have the necessary time for this before starting the rundown.
- 5. Any one flow on any reading Int button MUST be completed in one session. (You do not end a session with a chain only half or partially run.)
- 6. There are no session breaks taken. (Unless pc has a physical PTP, in which case he can be given a MINIMAL break to handle it and return right back to session.)

FLUBLESS

Auditors who have occasional flubs—Dn failures to flatten chains or run them to chopped EP instead of a correct F/N *postulate off and* VGIs at basic HAVE NO BUSINESS RUNNING *INT* RUNDOWNS.

Flubs in any event are just corny.

They are particularly messy when they occur in the *INT* RUNDOWN.

The *Int* Rundown is auditing by the book!

(Ref: HCOB 4 Jan 71R Int RD Series 2 EXTERIORIZATION & HIGH TA, THE INT RD REVISED HCOB 26 Jun 78RA NED Series 6RA URGENT IMPORTANT ROUTINE 3RA, ENGRAM RUNNING BY CHAINS HCOB 16 Sep 78 POSTULATE OFF EQUALS ERASURE)

Flubs mar any auditing result. They make a real mess on an *Int* Rundown as review auditing over an *exteriorization* if the rundown is not complete, is difficult and results in high TA.

Yet one franchise invalidated the pc's cog, made the pc do it all in clay, left chains incomplete and took a week over it! And then wondered why the pc was unhappy!

NO FLUBS!

FOLLOW WITH 2-WAY COMM

A day or two or a week after the *Int* Rundown (not less than a day nor more than a week), an *Int* Rundown MUST BE FOLLOWED BY A TWO-WAY COMM SESSION.

The reason for this is that there is a cognition delay on almost all cases. The 2way comm blows off locks, etc. and the pc usually gets a big cog and never afterwards worries about exteriorization.

If the *Int* Rundown is *not* done in *DAILY* sessions, flubbed, not followed by 2-way comm in a later session, the pc can get hung up on the subject.

The auditor doing 2-way comm must have experience and know-how on 2-way comm. (See HCOB 21 April 70, "2-WAY COMM C/Ses," HCOB 3 July '70, "C/Sing 2-WAY COMM," *BTB* 10 July '70, "2-WAY COMM—A CLASS III ACTION.")

All 2-way comm sessions go to end phenomena of an F/N.

It *is often* found the subject of interiorization-exteriorization *is still* charged. But it should be checked for read as in all items and subjects used in auditing. The rule is you don't audit things that don't read. Suppress and Inval buttons can be put in to get a read. If you audit things that don't read, the TA is liable to go up.

A nicely done 2-way comm on interiorization and exteriorization blows the pc to present time and cleans him up nicely.

The Interiorization Rundown is to be done when it is found the pc has been audited past exterior, providing of course one of the Int buttons reads on checking. If reading, the RD HAS to be done before review auditing, ruds or anything else. So it's dicey—a delicate proposition.

An . . . Interiorization . . . Rundown is about the hottest thing that's come along for some time. It solves, for instance, the total goal of Buddhism. It is the key to immortality. It's pure theta gold.

So respect it by running by the book, exactly, perfectly and to a total win.

L. RON HUBBARD Founder

LRH:rr.rd.dr Copyright © 1970, 1978 by L. Ron Hubbard ALL RIGHTS RESERVED

HCO BULLETIN OF 4 JANUARY 1971R REVISED 24 SEPTEMBER 1978

Remimeo HGC Auditors Scn Chkshts Cl VIII Chkshts Cl IV Grad Chksht

(Revises and replaces HCOB 22 Mar 70 of same title by changing clearing of commands and wording of commands in Exteriorization Intensive .)

(Revisions in this type style) (Ellipsis indicates deletion)

Interiorization Rundown Series 2

EXTERIORIZATION AND HIGH TA THE INTERIORIZATION RUNDOWN REVISED

(This bulletin has been revised 24 Sep 78 to give the new, simplified Int Rundown Revised, which deletes the Recall and Secondary steps, includes the full array of Int buttons and the New Era Dianetics Int command. It corrects and replaces all previous issues on the original Int Rundown and all previously issued Int Rundown commands. It includes notes on the new "End of Endless Int Repair" Rundown.)

Ref: HCOB 25 Sep 78 I Int RD Series 5

QUAD COMMANDS FOR INT BUTTONS

HCOB 24 Sep 78/ Int RD Series 4

URGENT IMPORTANT, THE END OF

ENDLESS INT REPAIR RUNDOWN

HCOB 4 Oct 78 Int RD Series 1

INTERIORIZATION HANDLING SIMPLIFIED

HCOB 12 Sep 78 URGENT IMPORTANT, DIANETICS

FORBIDDEN ON CLEARS AND OTS

Cancels:

BTB 30 Dec 71 IMPORTANT, INTERIORIZATION RD

COMMANDS

BTB 10 Jul 69R II EXTERIORIZATION REMEDY BTB 15 Feb 72 I AN OPTIONAL INT RD STEP

BTB 13 Mar 73R HANDLING INT/EXT

NOTE: Clears, OTs and Dianetic Clears are NOT audited on this Int Rundown as they are not to be audited on Dianetics. The reference for handling repair of out-Int on these pcs and pre-OTs is HCOB 24 Sep 781, Int RD Series 4 URGENT IMPORTANT, THE END OF ENDLESS INT REPAIR RUNDOWN.

For a long while we have known that if you audit a person after he or she has exteriorized, you often get a high tone arm, somatics and an upset case.

The answer has been to cease to audit a person after exteriorization has occurred.

This is so much a fact that five out of five "in trouble" cases I recently examined had every one of them been audited for some time after they exteriorized. The TA had or had not gone high but the cases were bogged. They revived at once when the fact of exteriorization was located. F/N, VGIs and when rehabbed (by counting number of times) somatics ceased.

The rule has been—don't audit after a pc has exteriorized.

This is one of those very fundamental things that seems to defy research and yet if not solved will keep things messed up. Persons who exteriorize on lower grades need their upper grades and yet if audited further may mess up. This places a limit on auditing and yet the person may still have aberrations and somatics. But the fact of having exteriorized bars the road.

So I got to work and made a breakthrough on it. Hurrah!

It has now been fully vindicated by long tests and is now released for general use.

EXTERIORIZATION

Exteriorization is defined as the act of moving out of the body with or without full perception.

It is the fact of this act which proves that the individual is not a body but an individual. This discovery in 1952 proved beyond any question the existence of a thetan, that the individual *was* a thetan, not a body, and disproved that Man was an animal and that he was a spiritual being timeless and deathless.

Techniques have existed since 1952 that exteriorize a person. These are not now used because (a) the person, still being aberrated and not Clear, soon returns to his body and (b) when audited thereafter has trouble.

This is a major problem a thetan sometimes has at death. How to exteriorize? He makes it eventually of course but he should be able to do so at once.

But, in my research, I found it unreasonable that a person would be hard to audit just because he had exteriorized and had re-interiorized. For he has obviously done just that at every death and birth and must have done so hundreds of billions of times. So why should a recent exteriorization then make him hard to audit? Yet it did.

My asking of that question was the first breakthrough. The rest soon followed.

ENGRAM BEHAVIOR

We know in Dianetics that if you continue to run the last part of an engram which has in fact an earlier beginning which isn't being run and is ignored the TA will go up.

The reason for this is that the first of a chain or the first part of an experience or a first experience (basic on a chain of incidents) has to be run for the chain or incident to erase.

If you only ran the end of incidents you would get a high TA and no erasure.

If you only ran incidents late on the chain you would get a high TA.

Pcs are uncomfortable, feel under pressure, when their TA is high (above 3.5 or up).

If you don't erase incidents or chains of incidents when auditing (or key them out as in release) you get a perpetually high TA.

High TA cases have been "overrun" on something. That however is a very oversimplified explanation. The truth is that they have been run on something that didn't erase. The something has an earlier beginning than was detected or an earlier incident. In life one, having engrams about it, adds new incidents in living until something is "overrun" or done too often. The TA is therefore high.

A TA records MASS. Mental mass has a higher electrical resistance and so measures more "ohms" of resistance, an electrical term for the trouble electricity has in

passing through something. The more resistance the more units of resistance are recorded on the meter. The TA actually measures resistance.

Thus, the end of an incident can be restimulated. If the beginning of it is never touched then one will just accumulate more and more mass.

THE MISSED BEGINNING

What has happened here, as regards exteriorization is that we have concentrated on EXTERIORIZATION.

If one is IN something, he must have gotten into it.

Therefore the beginning of an exteriorization is the INTERIORIZATION.

The being went *into* something before he went out of it.

Exteriorization occurs at death. That's an engram. Interiorization occurs at birth, that's an engram.

So when somebody goes exterior he is actually liable to key-in having gone interior in the first place.

Get it?

So when you exteriorize somebody or he exteriorizes during auditing he gets keyed-in a bit and without having audited earlier INTERIORIZATIONS, he has been put in the last part (exteriorization) of an incident which began with interiorization.

Not only are you touching on something (exteriorization) late on a chain (which has hundreds of billions of like incidents ahead of it), you are also touching something which is late in the incident (which began with interiorization).

On both counts then, the TA may go high.

THE REMEDY

The remedy is to audit out *interiorizations* (i.e., times the person *went in*) *using the correctly assessed Int button.*

If this is done, then the pc can be audited all you want after exteriorization.

Auditing the interiorizations with R3RA, Quad or Triple Flows, restores the possibility of auditing a pc after an exteriorization has occurred in auditing.

INT RUNDOWN REVISED BY STEPS

Based on recent researches, the original Int Rundown has been newly revised and simplified.

A full array of Int buttons has been added.

The Recall and Secondary steps have been deleted, so the pc gets to the basic of any Int trouble on a faster route.

Int chains are run using a simpler R3RA command for Int, and each chain taken to full New Era Dianetics EP.

The revised rundown follows.

THE PROCESS

THE INTERIORIZATION RUNDOWN REVISED

The case supervision directions for an Interiorization RD are to be done by a Scientology auditor *who is also a Hubbard New Era Dianetics Auditor*.

He must have an excellent command of metering, TRs, R3RA, the theory of Int and the Int RD commands, and he must know and be able to recognize an F/N, a postulate and full Dianetic EP when these occur.

- 1. Omit ruds of any kind and do NOT attempt a rapid L1C. The TA will just go up out the roof on any type of ruds or list. Simply start the session and go right onto the following steps.
- 2. With the pc on the meter, have him read pages 1-3 of this bulletin (HCOB 4 Jan FIR), through the section entitled "The Remedy." C/ear up any confusion. Handle any misunderstood words. Help the pc do a simple demo of the theory that: "In" is the earlier beginning or the earlier similar incident of "Out."
 - (This is *not* to be a clay demo nor complex. Keep it simple, just ensure the pc gets it.)
- 3. Clear EXTERIORIZATION with the pc as THE ACT OF MOVING OUT OF THE BODY WITH OR WITHOUT FULL PERCEPTION. Make certain he's got it. Demo it, if necessary.
- 4. Check for having been audited after exteriorization. (TA should come down and F/N, cog, VGIs.)
- 5. Rehab (rehabilitate) this condition by getting or counting the number of times exteriorized. You should get F/N, cog, VGIs.
- 6. Assess the following list of Int buttons. (Do NOT clear the buttons first.)

INT BUTTONS

GO IN
WENT IN
PUT IN
INTERIORIZED INTO SOMETHING
WANT TO GO IN
CAN'T GET IN
KICKED OUT OF SPACES
CAN'T GO IN
BEING TRAPPED
FORCED IN
PULLED IN.

If none of the Int buttons read on this assessment, get in Suppress, Invalidate and Misunderstood on the Int button list. (Do not omit this basic rule of assessment. Ref: HCOB 15 Oct 73RA, C/S Series 87RA, NULLING AND F/NING PREPARED LISTS.)

7. Then clear and demo ONLY the button that reads.

If the pc seems disinterested or unhappy with the button that reads, check False.

CAUTION: The pc may have an MU which caused a particular button to read. Thus ensure the button is not reading on an MU, and if a button has read on an MU then clear it and reassess it. Don't give the pc a wrong item or even monkey around with a wrong item. The above actions help you ensure getting the CORRECT Int button.

It is important, in clearing the reading buttons, that the pc understands you will be auditing times he WENT IN or WAS BEING TRAPPED, etc. and NOT "was in" or "was already trapped" or "was stuck in," etc. You will be auditing the actual times the action of moving in occurred.

THE ABOVE CLEARING STEPS ARE VITAL, AS THE PC WILL NOT BE ABLE TO DO THE INT RD OVER MISUNDERSTOODS OR ON A MISASSESSED INT BUTTON. TO AUDIT HIM OVER MUS CONSTITUTES A BREACH OF THE AUDITOR'S CODE. ON THE OTHER HAND, DO NOT OVERDO THESE CLEARING ACTIONS, AS YOU ALREADY HAVE A PC ON YOUR HANDS WHO IS IN TROUBLE.

NOTE: If none of the Int buttons read even when Suppress, Invalidate and Misunderstood are applied, do NOT clear them and do NOT continue the Int Rundown steps.

8. When the largest reading button has been cleared per Step 7, take that button and run it R3RA Quad. (TRIPLE IF PC IS ONLY TRIPLE.) Each flow is taken to full Dianetic EP, using the command:

"Locate a time when you (Int button)."

EXAMPLE:

Int button with largest read: FORCED IN

Run:

Fl 1: Locate a time when you were forced in. (To full Dn EP)

Fl 2: Locate a time when you forced another in. (To full Dn EP)

Fl 3: Locate a time when others forced others in. (To full Dn EP)

Fl 0: Locate a time when you forced yourself in. (To full Dn EP)

(NOTE: The Quad command wordings for each of the Int buttons are listed on: HCOB 25 Sep 781, Int RD Series 5, QUAD COMMANDS FOR INT BUTTONS.)

DO NOT EVER RUN A PC ON FLOW ZERO FOR THE FIRST TIME ON INT. A TRIPLE PC CAN BE QUADED UP <u>AFTER</u> INT HANDLING IS COMPLETE, BUT IT IS NEVER DONE ON INT HANDLING OR INT REPAIR.

9. When all four flows on the reading button have each been run to full EP, reassess the Int button list per Step 6. If another button now reads, repeat Steps 7 and 8.

Should you have a persistent F/N after the four flows on the first button have been run, reassess the next day per Step 6 and if any button then reads, repeat Steps 7 and 8. If, on the other hand, you now have an F/Ning Int button list, it is safe to end off the Int Rundown.

10. Otherwise, you continue to assess the Int button list per Step 6 and to run any reading item R3RA Quad (or Triple) per Steps 7 and 8, until the entire Int button list is F/Ning on assessment.

DO NOT OVERRUN THE INT RUNDOWN. See section below on "Vital Data on Int RD End Phenomena."

CAUTION: ANY FLOW ON ANY READING BUTTON MUST BE RUN TO EP IN ONE SESSION, AND THE INT RUNDOWN MUST BE COMPLETED IN AS FEW SESSIONS AS POSSIBLE.

11. The final step, which is done after the final session, preferably on another later day, is a 2-way comm session on Int/Ext. (Ref: HCOB 30 May 70R, Int RD Series 3, INTERIORIZATION INTENSIVE 2-WAY COMM.)

RUNNING INT WITH R3RA

The R3RA steps and procedure are standard except that they address the subject of "interiorization" (expressed as any one of the buttons on the Int button list).

Note that New Era Dianetics preassessment is not included in the revised Int Rundown, nor is the running of AESPs. (See HCOB 24 Sep 78 II, Int RD Series 13, PREASSESSMENT, AESPs AND INT.)

In running the Int chain (or chains) it is important to run the actual "going in" action which would be near or at the beginning of the incident. Thus, if the pc is running an incident where he is "already in," ensure you check for an earlier beginning to the incident to pick up the "going in" type of action.

The questions to find an earlier beginning when running R3RA are:

"Is there an earlier beginning to this incident?" or

"Does the one we're running start earlier?" or

"Does there seem to be an earlier starting point to this incident?"

The earlier similar command when running R3RA is:

"Is there an earlier incident when you (Int button)?"

Each flow must be taken to basic and the full Dianetic EP of: F/N, postulate (postulate off = erasure), and VGIs.

The auditor must have an excellent command of New Era Dianetics tech.

(Reference for New Era Dianetics R3RA commands and procedure is: HCOB 26 Jun 78RA 11, NED Series 6RA, URGENT IMPORTANT, ROUTINE 3RA, ENGRAM RUNNING B Y CHA INS.)

VITAL DATA ON INT RD END PHENOMENA

Exteriorization is not the EP of the Int Rundown. If it happens that the pc goes exterior during the RD, you end off gently as in any other auditing. But that is not the EP, and you may have to pick him up again later and complete the Int RD or handle it with the End of Endless Int Repair Rundown.

THE EP OF THE INT RUNDOWN IS NO MORE CONCERN OR TROUBLE WITH EXTERIORIZATION OR INTERIORIZATION.

This is generally accomplished by auditing the pc to an F/Ning Int button list.

But there is another phenomenon that can occur while running Int. IT IS VITAL THAT AN AUDITOR DOES NOT MISS THIS SHOULD IT HAPPEN.

It goes like this: You're auditing along and suddenly some mass discharges, down comes the TA, you suddenly have a floating TA, and that's it. The pc has hit the EP.

If you proceed past that point you're in trouble. You DON'T then reassess the Int button list and you DON'T continue running Quad Flows, even if all the flows have not yet been run on one reading button.

You do nothing but take your paws off the meter and gently end the session. If you do otherwise you can mess up a case.

It isn't exteriorization. Exteriorization could occur at the same time; however we could not care less because exteriorization is not the EP of the process.

But at ANY point at which the above phenomenon occurs on the Int RD—mass moves off, the TA comes crashing down and you can't keep the needle on the dial because the TA itself is floating—you end off the rundown because you have the EP.

What has happened here is that you've blown the stuck flow of "going in."

Int sends the TA up because the person has plowed deeper into more and more mass and come out of less and less mass. You have been auditing the pc on what has been, for eons, a stuck flow of obsessively going in. At any point in the auditing that stuck flow can suddenly give way. It heaves in the opposite direction, and the stuck flow of "going in" vanishes.

When that happens it's the end of the process, as that is all you want to accomplish with the Int Rundown.

If you were then to check the Int button list (which you DO NOT DO AT THIS POINT) you would find the Int buttons all F/Ning.

FUTURE AUDITING

When the pc has attained the EP of Int, either on the above phenomenon or by reassessing the Int buttons and running them on the flows to an F/Ning Int button list, one should now be able to audit the pc even after exteriorization.

However, HCOB 7 Mar 75, EXT AND ENDING SESSION would still be applied.

WARNING

The Int Rundown is a major case action and should only be run when the pc is rested and in good physical shape.

THE END OF ENDLESS INT REPAIR

The End of Endless Int Repair Rundown (HCOB 24 Sep 781, Int RD Series 4, URGENT IMPORTANT, THE END OF ENDLESS INT REPAIR RUNDOWN) is the superbly workable new process just developed to handle any needed Int repair.

It resolves any Int troubles that might persist even after a pc has had an Int Rundown done totally standardly.

It does not replace the Int Rundown; rather, it complements it, when necessary, as it runs Int by Recalls. We audit out the Int engrams on the Int Rundown. Then if repair is needed, the End of Endless Int Repair RD can be used to clean it up smoothly with Recalls. It is the answer to overrepair of Int on any pc.

Additionally, it can be used for handling Int repair on Clears, OTs and Dianetic Clears.

The above HCOB, 24 Sep 78 I, fully covers the purpose and use of this valuable new repair rundown.

SUMMARY

If a pc goes exterior on Dianetics or any Scientology auditing you must, as his next session, check the Int buttons for read, and if any read, clear them and do the new, vastly simplified and revised Int Rundown using the above C/S. With this done the pc... can go on being audited. And if repair is needed, the End of Endless Int Repair Rundown is the answer.

These new developments and refinements give us a simpler, more thorough tech for resolving Int than we have ever had before.

The way is open to more powerful OTs.

All fundamental discoveries are essentially simple ones.

L. RON HUBBARD Founder

LRH:dr Copyright © 1971, 1978 by L. Ron Hubbard ALL RIGHTS RESERVED

HCO BULLETIN OF 13 JANUARY 1971R REVISED 24 SEPTEMBER 1978

Remimeo Class IV Grad Checksheet

(Revisions and Additions in this type style)

(Ellipses indicate deletions)

(Revised 24 Sep 78 to give current data on references covering exteriorization and its handling.)

Interiorization Rundown Series 9

EXTERIORIZATION

On reviews of field-given exteriorization intensives during the past year, I found many cases had been flubbed.

On researching this I found the following:

- 1. The remedy was being used as an effort to exteriorize people. People exteriorize in any normal auditing. What was needed was a *remedy* to be able to audit them thereafter without driving their TAs up.
- 2. Auditors evidently skimped their HDC Courses and did not know WHY one went to an earlier beginning or earlier incident. Thus they didn't know why you had to run interiorization.
- 3. HCOB 22 Mar 70 EXTERIORIZATION AND HIGH TA, (now HCOB 4 Jan 71R, EXTERIORIZATION AND HIGH TA, THE INTERIORIZATION RUNDOWN REVISED) must have been studied only for the rote commands. The theory of it was not studied.
- 4. Common Dianetic goofs got in the road of the rundown, the auditor failing to repeat the chain in asking for an earlier incident.... (*Ref: HCOB 26 Jun 78RA*, *Issue II, New Era Dianetics Series 6RA*.)
- 5. The exteriorization intensive was being stretched over several sessions. As only it can be audited, between sessions PPS, etc., would intervene.... (Current ref: HCOB 20 Aug 70R, Int RD Series 8, INT RD MUSTS.)
- 6. Clearing the command was flubby and the pc often thought interiorization meant "being in and trying to get out" and so the wrong end of the incident (the end) was being run.
- 7. People who hadn't been exterior at all and whose TAs were normal—not high—were being run on it.
- 8. It was being sold as a special rundown to exteriorize people, not just to enable them to go on being audited.

The number of Exteriorization Rundown flubs is excessive.

Therefore new HCOBs and a new pack have been issued. These include:

HCOB 4 Jan 71, EXTERIORIZATION AND HIGH TA, REVISED, (now HCOB 4 Jan 71R EXTERIORIZATION AND HIGH TA, THE INTERIORIZATION RUNDOWN REVISED) which contains the theory and NEW COMMANDS nobody can goof.

HCOB 6 Jan 71, STARRATE CHECKOUTS FOR EXTERIORIZATION INTENSIVE. (This data is now in HCOB 25 Sep 78, Issue II, Int RD Series 14 STARRATE CHECKOUTS FOR INTERIORIZATION RUNDOWN.)

HCOB 5 Jan 71, GOING EARLIER IN R3R AND EXTERIORIZATION INTENSIVES. (This issue has been canceled by BTB 10 Dec 74, Issue VIII.)

Commands and procedure for running New Era Dianetics in an Interiorization RD are now contained in:

HCOB 4 Jan 71R, Int RD Series 2, EXTERIORIZATION AND HIGH TA, THE INTERIORIZATION RUNDOWN REVISED.

HCOB 26 Jun 78RA, Issue II, New Era Dianetics Series 6RA, URGENT IMPORTANT, ROUTINE 3RA, ENGRAM RUNNING BY CHAINS.

The glaring outness is Dianetic . . . skill.. A *Dianetic auditor* who can't run a flubless Dianetic session and get all . . . flows down to F/N studied in doubt, audits in doubt and ought to be in a condition of doubt until he retreads and actually reads the text and does the drills. Dianetics . . . is just too easy to be flubbed.

After patching up many of these done in the field I became very alert to the state of training. A new Course Supervisor course has been done and is being issued.

Obviously, auditors are no longer required to be starrated on new materials before they audit them. This omission must be remedied at once. NO AUDITOR MAY AUDIT MATERIALS OR APPLY HCOBs ON WHICH HE HAS NOT BEEN STARRATED.

No HGC or C/S may order an auditor to run a process if that auditor has not been starrated on its theory and practical first.

As for Dianetics, an auditor who cannot routinely carry a chain to an F/N VGI cog and erasure . . . may not retain his certificate unless retreaded and his *certificate* is suspended until he is retreaded. (full New Era Dianetics EP is covered in HCOB 16 Sep 78, POSTULATE OFF EQUALS ERASURE.)

For people to goof up using these clean positive tools is inexcusable.

The results are there to be obtained. WE OBTAIN SPECTACULAR POSITIVE RESULTS WITH THESE SAME MATERIALS DAILY WHEREVER THEY ARE ACTUALLY STUDIED AND APPLIED.

Please correct flubby auditing wherever you find it. Auditors must be checked out and drilled on new materials. Courses must be precisely taught. People who flub must be crammed until they don't. And those who still flub must be retreaded.

The materials when applied produce great results. When they are not applied they don't.

SO APPLY THEM!

CORRECTLY.

L. RON HUBBARD Founder

LRH:nt.rd.kim Copyright © 1971, 1978 by L. Ron Hubbard ALL RIGHTS RESERVED

HCO BULLETIN OF 7 MARCH 1971-1RA ADDITION OF 13 JANUARY 1975 REVISED 12 DECEMBER 1978

Remimeo
NED Grad
Checksheet
C/Ses

(Revisions in this type style) (Ellipses indicate deletions)

C/S Series 28RA-1RA

USE OF QUADRUPLE DIANETICS

With the introduction of QUADRUPLE DIANETICS the problems of how to C/S it arise.

This rule is followed:

... THE FOURTH FLOW—0—MUST BE RUN ON ALL ITEMS FORWARD FROM THE FIRST DIANETIC ITEM EVER RUN ON THE CASE IF THE PC IS QUAD AND THE FLOW 0 READS.

Where a case has already had Flows 2 and 3 run on Singles, one goes back and runs Flow 0 on those items if it reads.

Where a case has only been run on Single Flow Dianetics (Flow 1) one goes back to the first Dianetic item ever run of which record can be found and does F2, F3, F0 in that order checking the command for read before running it, and then verifying the F1.

If you fail to "quad up" a pc and start with the first item never run on that flow and if you suddenly begin to run Quad on a pc who is Single or Triple without picking up and running the original items which were Single or Triple into Quad form, you will stir up and bypass all the charge that was on that flow originally. To suddenly begin Quad without catching the pc up is to invite catastrophe as the charge bypassed will kick the pc in the teeth, and hard.

Example: Joe was run on Single Flow for six months. His auditor finds a new item and suddenly decides to run it Quad. Six months worth of Flow 2, Flow 3 and Flow 0 will now restim because it is bypassing that charge. The auditor's proper correction action is to indicate to the pc what has happened and catch up the missing flows on all the earlier items run THAT NOW READ.

To C/S a case for Quad Dianetics it is best to first lay out a Scientology repair, making sure the case is flying, then list out the items already run on Single and Triple. Then get them run so that all four flows are complete on each item in sequence from first to last.

This includes any LX items, former practice, drugs or any other engram running. These, like Dianetic items, are listed in their correct sequence of former running.

Then the missing flows are run if they read.

A rehab step of the flows already run is not necessary. This rehab of a flow already run to EP is usually used only when there is question about its having gone to postulate off, F/N and VGIs (erasure).

In C/Sing for Quadruple one COMPLETES any flow of an item found that did not erase. This is indicated on the item list.

DOING THE LIST

The item list is done by the auditor in his admin time for well done time credits.

All former Dianetic items ever run are listed and what flows have been run on them and to what end phenomena.

Example:

Engram List

3 Sept 69	Sadness (exact wording that was used)	F1
4 Sept 69	A Bored Feeling	F1 Bogged
6 Sept 69	An Apathetic Outlook	F1 Bogged
6 Nov 69	LX Agonized	Fl F2 F3
7 Nov 69	Former Therapy	Fl F2 F3
	10	F2 Bogged
9 Nov 69	Earlier Practices	F1 Bogged
10 Nov 69	A Horrible Sadness	F1 Bogged
5 July 70	Int RD	F1 F2 F3
•		F3 Bogged
6 July 71	An Awful Pressure	F1 Bogged

Such a list is then handled from the earliest forward by:

- (a) Completing the bogged flow and
- (b) Completing the missing flow, if it reads.

INT RUNDOWN

If the TA on the pc is currently high or the pc is having Int troubles, Int is handled before any other action is done. The fourth flow is never suddenly introduced on Int if the pc has been run on Triples.

The fourth flow on Int is then audited in its proper sequence when one gets to it in Quading, IF IT READS.

Note that a drug chain also makes a high TA if in existence or unflat.

AUDITOR CHECKOUT

BEFORE RUNNING *NEW ERA* DIANETICS QUADRUPLE EVERY AUDITOR HDC, . . ., IV, VI, VII, VIII AND C/Ses MUST BE *A GRADUATE OF* THE HUBBARD NEW ERA DIANETICS ... COURSE....

FLUBS

If any auditor has a poor record of getting Dianetics results, of bogged flows, etc., he needs a New Era Dianetics retread. His drills and TRs are out or he is committing gross auditing errors.

Dianetics gives remarkable results only when flawlessly done.

The commands must be precisely given and *all* commands are used. It is NEVER shorted "because the pc did it."

THUS ANY NEW ERA DIANETICS AUDITOR TO. . . QUAD A PC 'S UN-RUN FLOWS MUST:

- (A) HAVE A RECORD OF GOOD FLUBLESS *NEW ERA* DIANETIC AUDITING or
- (B) MUST HAVE A RETREAD UNDER A COMPETENT SUPERVISOR and
- (C) MUST HAVE COMPLETED THE HUBBARD NEW ERA DIANETICS GRADUATE (CASE SUPERVISOR) COURSE *OR HAVE CHECKED OUT FULLY ON THE QUAD ISSUES*.

C/Sing

Quad Dianetics, with the above, otherwise C/Ses the same as NEW ERA DIANETICS.

It should be realized Dianetics is its own field of C/Sing. This remains the same in Quad Dianetics.

PROMOTION

Quad Dianetics should be promoted only when you have Dianetic auditors, the auditors checked out and okayed to audit as above and when you CAN DELIVER.

IVs or VIs should be available to do the Progress Pgms and steps.

UPPER LEVELS

When the IVs, VIs, VIIs, VIIIs or IXs are checked out as above, they should use Quad Dianetics to handle any and all engram steps called for in general auditing.

That they are upper level auditors does not make it less necessary to do the above.

RESULTS

Quad Dianetics, including the rerun actions, produces some very startling new gains.

Well done Dianetics always has produced fine results.

Quad Dianetics almost doubles the gain.

REMEDIES

Any and all Dianetic Remedies and general technology remain in full use. They are not changed at all. Only the Zero Flow is added in each case.

Good luck.

L. RON HUBBARD Founder

LRH:nt.jh.rb/lfg.jk Copyright © 1971, 1975, 1978 by L. Ron Hubbard ALL RIGHTS RESERVED

HCO POLICY LETTER OF 15 MARCH 1971R Issue II REVISED 6 JANUARY 1979

Remimeo Admin Students

(Revisions in this type style) (Ellipses indicate deletions)

Data Series 21R

DATA SERIES AUDITING

HCOB 24 July 1970, DATA SERIES, and HCOB 28 August 1970RA, HC OUTPOINT PLUS-POINT LISTS RA are CANCELED.

Whenever a student cannot grasp or retain the data of the DATA SERIES policy letters, he must be *programmed for Method One Word Clearing, the PRD, any of the various student repairs, New Era Dianetics, etc. He can also be given Super Power.*

L. RON HUBBARD Founder

LRH:clb Copyright © 1971, 1974, 1979 by L. Ron Hubbard ALL RIGHTS RESERVED

Remimeo NED Grad Checksheet HCO BULLETIN OF 4 APRIL 1971-1RC ADDITION OF 13 JANUARY 1975 REVISED 25 JULY 1978 REVISED 2 OCTOBER 1978 REVISED 12 DECEMBER 1978

(Revisions in this type style)

C/S Series 32RA-1RC

USE OF QUAD DIANETICS

With the introduction of Quadruple Dianetics it is mandatory important urgent that one does not audit four flow items until one has brought *all* earlier Dianetic items into four flows, *checking each flow for a read, of course, before running it.*

TRIPLE

This also applies to Triple Dianetics. On a case where only Flow One (Single) has been run, you don't suddenly run a Triple (F1, F2, F3) such as on the LX Class VIII Lists until one has run the earliest Dn item ever run (or that can be found) on Dn Triple and then on forward on Triple up to the LX.

QUAD

However, one would now not bother to run only Triples forward. He would locate the earliest Single or Triple (if no Single Flow) item and run it Quadruple by now running the missing flows if *reading*.

INT RD

In doing an INTERIORIZATION RUNDOWN one mustn't suddenly introduce the 4th flow (F Zero).

If the case has only had Triples in Dianetics one mustn't suddenly introduce a Flow Zero on INT. The case should be done on Triple Flow INT.

THEN all earlier Dn items in sequence run are:

- (a) Listed from W/S or Folder Summaries.
- (b) Brought up to current by running in all the missing flows of Quad if reading.
- (c) The INT RD fourth flow is audited in when one gets to it IF IT READS.

The moral of the story is: RUN ONLY FLOWS THAT INSTANT READ WHEN CALLED.

REASON

Auditing additional flows while earlier items remain Single or Triple restimulates the missing flows and stacks them up as mass. They can make a pc uncomfortable until run.

All the missing flows (that were not run) are still potential mass.

This mass restimulates like something too late on the chain when a flow not run on earlier items is run on later items.

Auditing itself is a sort of time track. The earliest session blows the later sessions.

FULL FLOW TABLE

Before running Quad Dianetics one makes a table of earlier items run. Like this:

FULL FLOW TABLE

		Flow	
Date	Item	Previously Run	Must Run
2.3.62	Guf Shoulder	F1	F2, 3, 0
3.3.67	Gow in Foot	F1	F2, 3, 0
30.4.67	Chow in Chump	F1	F2, 3, 0
29.9.68	LX Anger	F1, 2, 3	F0
	LX Peeved	F1, 2, 3	F0
4.10.69	Feeling Numb	F1, 2, 3	F0
5.9.70	Int RD	F1, 2, 3	F0
9.10.70	Feeling of Goof	F1, 2, 3	F0
10.10.71	Dn Assist on Head	F1	F2, 3, 0

FLOWS

F1 is FLOW ONE, something happening to self.

F2 is FLOW TWO, doing something to another.

F3 is FLOW THREE, others doing things to others.

F0 is FLOW ZERO, self doing something to self.

R3RA COMMANDS

Standard R3RA commands are used on Quad Dianetics.

They are the subject of another HCOB.

MULTIPLE SOMATIC ITEMS

The question will come up, do we Triple or Quad multiple somatic items.

The test is, did the flows already run go to EP when they were originally run. If they did, include them. If they didn't run exclude them.

This does not mean you omit everything that didn't run.

REPAIR

While auditing this FULL FLOW DIANETICS you will find various chains that did not go to EP when originally run.

These are included and should be concluded to EP. This means one has to find out if they bypassed the F/N, went too early, jumped the chain, etc. Usually an L3RF assessed on that faulty action will give the answer. It is easy to take these old flubbed chains to EP unless you work at it too hard. Usually the reason they didn't is visible on the old worksheet. The auditor forgot to ask for earlier beginning or jumped the chain or tried to run it twice forgetting he'd run it before. Corny errors.

RESULT

The result of doing a FULL FLOW DIANETIC ACTION on a case is quite spectacular. The shadowy remains of somatics blow, mass blows and the pc comes up shining.

OFFERING FFD

Offering the public Full Flow Dianetics must include the cost of FESing, FF Table making, and C/S work since it is sometimes lengthy. The auditing can be remarkably brief. The greatest amount of time is usually spent on the C/Sing and the table making.

FFD is offered to the public in intensives as per HCOB 31 May 1971R, C/S Series 39R, STANDARD 12/2 HOUR INTENSIVE PROGRAMS. Admin time spent on C/Sing, FESing and FF Table making should be deducted from the intensive hours purchased by the pc. This must be made known to the public when purchasing the service.

When offering FFD it should be called Quadruple Dianetics—4 times more powerful than previous auditing.

A C/S must liaise with the Dissem Sec and Treasury Sec on selling it or he'll find the org is losing money doing the C/Sing and tables.

WARNING

When doing Quadruple Dianetics on some cases it may be found that many chains are now missing or are just copies of the original. Don't be disturbed. Pc says they're gone now they're gone. Just F/N the fact and carry on with the next flow or item.

L. RON HUBBARD Founder

LRH:nt.rd.lfg.kjm.jk Copyright © 1971, 1975, 1978 by L. Ron Hubbard ALL RIGHTS RESERVED

HCO BULLETIN OF 30 JUNE 1971RB REVISED 1 DECEMBER 1974

REVISED 4 DECEMBER 1978

Remimeo CANCELS HCOB 3 DEC 71 HANDLING SHEET REVISED 15 FEBRUARY 1977

sheet Class VI

Grad Check-

Checksheet (Revisions not printed in a different type style)

Class IV Grad and above Auditors C/Ses

EXPANDED GREEN FORM 40RD EXGF 40RD

The Expanded Green Form 40RD is used with the Resistive Cases Assessment on a resistive case to precisely locate and solve its resistiveness.

The assessment of the resistive cases will direct the auditor to the type of the pc's resistiveness. Further assessment is then done in the section of the Expanded Green Form 40RD appropriate to what has read on the Resistive Cases Assessment and handlings are given for what has been found.

This list provides a fast and direct method for solving resistive cases.

Before using this list on any pc the auditor must have first checked out on HCOB 8 Dec 78 Iss II GREEN FORM AND EXPANDED GREEN FORM 40RD, USE OF.

RESISTIVE CASES ASSESSMENT

(If this assessment has just been done on the Green Form No. 40 question, it is not repeated. Go right into the Expanded Green Form 40RD assessments.)

Assess Method 5 the following resistive cases. If any item reads, go to its corresponding section on the Expanded Green Form 40RD and assess Method 5 all the items in that section. Assess the section on the Expanded Green Form 40RD that corresponds to *each* reading item.

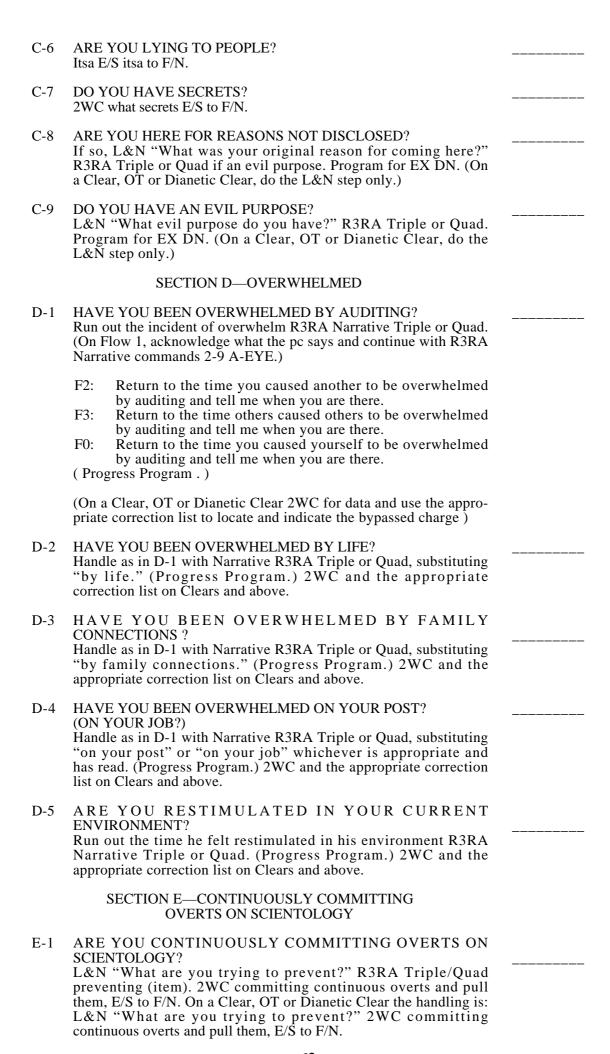
When all sections corresponding to the reading resistive cases items are assessed you will have a full picture of the pc's resistiveness.

Then, if you have C/S okay, take up each reading section on the EXGF 40RD in the order in which they are listed below and handle reads per the instructions given.

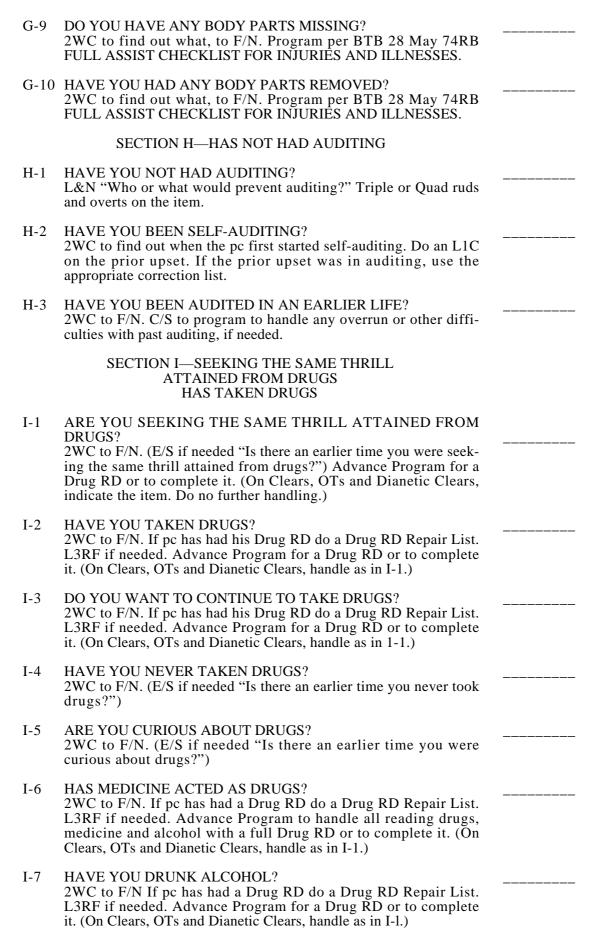
Otherwise, return to the C/S for programming.

A-1	WENT DIANETIC CLEAR AND NEVER ATTESTED	
A-2	HAD ENGRAMS RUN AFTER BEING DIANETIC CLEAR	
В	DOESN'T WANT AUDITING	
C	AUDITED WITH RUDIMENTS OUT	
D	OVERWHELMED	
E	CONTINUOUSLY COMMITTING OVERTS ON SCIENTOLOGY	
F-1	SUPPRESSED	
F-2	CONNECTED TO AN ANTAGONISTIC PERSON	
G	SERIOUSI Y PHYSICALI Y II I	

H	HAS NOT HAD AUDITING	
I-1	SEEKING THE SAME THRILL ATTAINED FROM DRUGS	
I-2	HAS TAKEN DRUGS	
J	FORMER THERAPY BEFORE SCIENTOLOGY	
K	HAS BEEN PART OF EARLIER PRACTICES	
L-1	OUT OF VALENCE	
L-2	ARE YOU BEING SOMEONE ELSE	
M	PRETENDING TRAINING OR GRADES NOT ATTAINED	
N	AUDITED WITH PRIOR GRADES OUT	
O	MISUNDERSTOODS IN AUDITING	
	SECTION A—WENT DIANETIC CLEAR AND NEVER ATTESTED	
	If item A-1 reads, Date/Locate. If item A-2 reads, 2WC to F/N and retu	rn to the C/S.
	SECTION B—DOESN'T WANT AUDITING	
B-1	DO YOU NOT WANT AUDITING? 2WC to find out why not. It will be an out-rud or an out-list. Handle appropriately.	
B-2	ARE YOU REFUSING AUDITING? 2WC to find out why. It will be an out-rud or an out-list. Handle appropriately.	
B-3	ARE YOU PROTESTING AUDITING? Itsa E/S itsa to F/N.	
B-4	DO YOU DISLIKE TALKING TO AN AUDITOR? If so, run "Look at me. Who am I?" to F/N. Then "What could you say?" to F/N.	
B-5	HAS NO ONE ASKED WHAT YOU REALLY WANT? Itsa E/S itsa to F/N.	
B-6	HAS THERE BEEN ANYTHING WRONG WITH F/NS? Find the fault and handle with false TA HCOBs. Rehab any overruns due to false TA.	
	SECTION C—AUDITED WITH RUDIMENTS OUT	
C-1	HAVE YOU BEEN AUDITED WITH RUDIMENTS OUT? Find out which and handle to F/N.	
C-2	HAVE YOU BEEN AUDITED OVER AN ARC BREAK? ARCU CDEINR E/S to F/N.	
C-3	HAVE YOU BEEN AUDITED OVER A PROBLEM? Itsa E/S itsa to F/N.	
C-4	HAVE YOU BEEN AUDITED OVER A WITHHOLD? What was the withhold? Who missed it? E/S to F/N.	
C-5	HAVE YOU BEEN AUDITED OVER AN OVERT? What was the overt? E/S overt to E/N	



E-2	DO YOU KEEP ON GOOFING?	
	Handle as in E-l.	
E-3	ARE YOU COMMITTING CONTINUOUS OVERTS IN LIFE? Handle as in E-l.	
	SECTION F—SUPPRESSED CONNECTED TO AN ANTAGONISTIC PERSON	
F-1	ARE YOU CONNECTED TO SOMEONE HOSTILE OR ANTAGONISTIC TO SCIENTOLOGY? PTS interview. C/S to program as needed for further PTS handling.	
F-2	ARE OTHERS ANTAGONISTIC TO WHAT YOU ARE DOING? PTS interview. C/S to program as needed for further PTS handling.	
F-3	HAVE YOU BEEN SUPPRESSED BY ANOTHER? 2WC to F/N. C/S to program as needed for further PTS handling.	
F-4	DO YOU MAKE GAINS AND THEN LOSE THEM? PTS interview. C/S to program as needed for further PTS handling.	
F-5	DO YOU RECEIVE GAINS OR BENEFITS FROM BEING ILL OR DISABLED? 2WC to F/N. Return to C/S.	
	SECTION G—SERIOUSLY PHYSICALLY ILL	
G-1	ARE YOU SERIOUSLY PHYSICALLY ILL? 2WC to find out what the illness or symptoms are. Return the folder to the C/S. Program per HCOB 24 Jul 69R SERIOUSLY ILL PCs and BTB 28 May 74RB FULL ASSIST CHECKLIST FOR INJURIES AND ILLNESSES.	
G-2	IS YOUR BODY ILL? 2WC "What seems to be wrong with your body?" to F/N. Program per BTB 28 May 74RB FULL ASSIST CHECKLIST FOR INJURIES AND ILLNESSES.	
G-3	ARE YOU MENTALLY ILL? Handle as a withhold. E/S "Is there an earlier time you were mentally ill?" to F/N. R3RA Narrative Triple/Quad. Then do a full preassessment on it.	
G-4	DO YOU HAVE ANY BROKEN BONES? 2WC to F/N. Medical treatment followed by a program per BTB 28 May 74RB FULL ASSIST CHECKLIST FOR INJURIES AND ILLNESSES.	
G-5	DO YOU HAVE ANY INFECTIOUS DISEASE? 2WC to get the data on what it is to F/N. Medical treatment followed by a program per BTB 28 May 74RB FULL ASSIST CHECKLIST FOR INJURIES AND ILLNESSES.	
G-6	DO YOU HAVE ANY HIDDEN ILLNESSES? 2WC to F/N. Program per BTB 28 May 74RB FULL ASSIST CHECKLIST FOR INJURIES AND ILLNESSES.	
G-7	DO YOU HAVE ANY TOOTH DECAY? 2WC to F/N. Dental treatment followed by a program per BTB 28 May 74RB FULL ASSIST CHECKLIST FOR INJURIES AND ILLNESSES.	
G-8	DO YOU HAVE ANY PHYSICALLY DAMAGED PARTS? 2WC to find out what, to F/N. Program per BTB 28 May 74RB FULL ASSIST CHECKLIST FOR INJURIES AND ILLNESSES.	



SECTION J—FORMER THERAPY BEFORE SCIENTOLOGY

(If any item in this section reads on a Clear, OT or Dianetic Clear, indicate the reading item, let the person tell you about it if he wishes, and indicate the F/N. Do no further handling.)

J - 1	I HAVE YOU HAD A FORMER THE SCIENTOLOGY? Narrative R3RA Triple or Quad on having a formula property of the second	
	when you are there.	••
	F2: Return to the time you gave a former the tell me when you are there.	• •
	F3: Return to the time others gave a form and tell me when you are there.	ner therapy to others
	F0: Return to the time you gave a former and tell me when you are there.	r therapy to yourself
J-2	HAVE YOU HAD MEDICAL THERAPY? Narrative R3RA Triple or Quad, as in J-1, s therapy."	substituting "medical
J-3	HAVE YOU HAD PSYCHIATRIC THERAPY Narrative R3RA Triple or Quad, as in J-1, subtherapy."	
J-4	HAVE YOU HAD PSYCHOLOGY THERAPY Narrative R3RA Triple or Quad, as in J-1, sub therapy."	
J-5	HAVE YOU HAD DENTAL THERAPY? Narrative R3RA Triple or Quad, as in J-1, therapy."	substituting "dental
J-6	HAVE YOU HAD ELECTRIC SHOCK? 2WC to F/N. Return to C/S for okay to run of Narrative R3RA Triple or Quad, as in J-1, follower of the electric shock.	
	SECTION K—HAS BEEN PART OF EARLIE	R PRACTICES
item	any item in this section reads on a Clear, OT or m, let the person tell you about it if he wishes, adling.)	
K-1	ARE YOU CURRENTLY DOING ANY BODY Narrative R3RA Triple or Quad on body pract	
	F1: Return to the time you took part in bome when you are there.	ody practices and tell
	F2: Return to the time you caused another practices and tell me when you are ther	
	F3: Return to the time others caused other	rs to take part in body
	F0: Practices and tell me when you are ther practices and tell me when you are ther	If to take part in body
K-2	ARE YOU CURRENTLY DOING ANY EXER Narrative R3RA Triple or Quad, as in "exercises."	
K-3	ARE YOU CURRENTLY PRACTICING ANY Narrative R3RA Triple or Quad, as in K-1, su	
K-4	ARE YOU CURRENTLY PRACTICING YOU Narrative R3RA Triple or Quad, as in K-1, su	
K-5	DO YOU HOLD ANY EASTERN BELIEFS? Narrative R3RA Triple or Quad, as in K-1, beliefs."	substituting "eastern
K-6	ARE YOU DOING ANY MENTAL EXERCIS	SES?

	Narrative R3RA Triple or Quad, as in K-1, substituting "mental exercises . "	
K-7	DO YOU CURRENTLY PRACTICE MEDITATION? Narrative R3RA Triple or Quad, as in K-1, substituting "meditation."	
K-8	HAVE YOU TAKEN PART IN EARLIER PRACTICES BEFORE SCIENTOLOGY? Narrative R3RA Triple or Quad, as in K-1, substituting "earlier practices before Scientology."	
K-9	HAVE YOU TAKEN PART IN EARLIER RELIGIONS? Narrative R3RA Triple or Quad, as in K-1, substituting "earlier religions."	
K-10	HAVE YOU TAKEN PART IN EARLIER RITES? Narrative R3RA Triple or Quad, as in K-1, substituting "earlier rites."	
K-11	HAVE YOU TAKEN PART IN EARLIER EXERCISES? Narrative R3RA Triple or Quad, as in K-1, substituting "earlier exercises."	
K-12	HAVE YOU TAKEN PART IN HYPNOTISM? Narrative R3RA Triple or Quad, as in K-1, substituting "hypnotism."	
K-13	HAVE YOU HELD EASTERN BELIEFS? Narrative R3RA Triple or Quad, as in K-1, substituting "eastern beliefs ."	
K-14	HAVE YOU TAKEN PART IN EARLIER INDOCTRINATIONS? Narrative R3RA Triple or Quad, as in K-1, substituting "earlier indoctrinations ."	
K-15	HAVE YOU TAKEN PART IN EARLIER SCIENTIFIC PRACTICES? Narrative R3RA Triple or Quad, as in K-1, substituting "earlier scientific practices."	
K-16	HAVE YOU TAKEN PART IN EARLIER ELECTRONIC PRACTICES? Narrative R3RA Triple or Quad, as in K-1, substituting "earlier electronic practices."	
K-17	HAVE YOU TAKEN PART IN EARLIER THOUGHT PRACTICES? Narrative R3RA Triple or Quad, as in K-1, substituting "earlier thought practices."	
K-18	HAVE YOU TAKEN PART IN EARLIER SPIRITUAL PRACTICES? Narrative R3RA Triple or Quad, as in K-1, substituting "earlier spiritual practices."	
K-19	HAVE YOU TAKEN PART IN EARLIER EASTERN RITES? Narrative R3RA Triple or Quad, as in K-1, substituting "earlier eastern rites."	
K-20	HAVE YOU TAKEN PART IN EARLIER EASTERN PRACTICES? Narrative R3RA Triple or Quad, as in K-1, substituting "earlier eastern practices."	
K-21	HAVE YOU TAKEN PART IN EARLIER IMPLANTING TECHNIQUES?	

	Narrative R3RA Triple or Quad, as in K-1, substituting "earlier implanting techniques."
K-22	HAVE YOU PRACTICED WITCHCRAFT? Narrative R3RA Triple or Quad on practicing witchcraft.
	 F1: Return to the time you had witchcraft practiced on you and tell me when you are there. F2: Return to the time you practiced witchcraft on another and tell me when you are there. F3: Return to the time others practiced witchcraft on others and tell me when you are there. F0: Return to the time you practiced witchcraft on yourself and
K-23	tell me when you are there. HAVE YOU CAST SPELLS? Narrative R3RA Triple or Quad on using spells.
	 F1: Return to the time a spell was used on you and tell me when you are there. F2: Return to the time you used a spell on another and tell me when you are there. F3: Return to the time others used spells on others and tell me when you are there. F0: Return to the time you used a spell on yourself and tell me when you are there.
K-24	ARE YOU DOING SOME EXERCISE BETWEEN SESSIONS? Narrative R3RA Triple or Quad, as in K-1, substituting "exercises."
	SECTION L—OUT OF VALENCE ARE YOU BEING SOMEONE ELSE
	If items L-1 or L-2 read, the handling is LX3, LX2, LX1 and 220H if necessary.
Ref:	HCOB 2 Aug 69R "LX" LISTS HCOB 5 Nov 69R V LX3 (ATTITUDES) HCOB 3 Aug 69R LX2 (EMOTIONAL ASSESSMENT LIST) HCOB 9 Aug 69R LX1 (CONDITIONS) HCOB 20 Sep 78 II LX LIST HANDLING
	e of these items read on a Clear, OT or Dianetic Clear, indicate the item, let the tell you about it if he wishes, and indicate the F/N. Do no further handling.)
	SECTION M—PRETENDING TRAINING OR GRADES NOT ATTAINED
	y item in this section reads on a Clear, OT or Dianetic Clear, indicate the reading let the person tell you about it if he wishes, and indicate the F/N .)
M-1	ARE YOU PRETENDING? Narrative R3RA Triple or Quad on pretending.
	 F1: Return to the time another pretended to you and tell me when you are there. F2: Return to the time you pretended to another and tell me when you are there. F3: Return to the time others pretended to others and tell me when you are there. F0: Return to the time you pretended to yourself and tell me when you are there.
M-2	ARE YOU PRETENDING TRAINING NOT ATTAINED? Narrative R3RA Triple or Quad on pretending as in M-1.
M-3	ARE YOU PRETENDING ATTAINMENTS IN LIFE NOT REALLY ATTAINED?

	Narrative R3RA Triple or Quad on pretending as in M-1.	
M-4	ARE YOU PRETENDING GRADES NOT ATTAINED? Narrative R3RA Triple or Quad on pretending as in M-1.	
	SECTION N—AUDITED WITH PRIOR GRADES OUT	
N-1	HAVE YOU BEEN AUDITED WITH PRIOR GRADES OUT? 2WC to find out what grades the pc feels are out. Indicate it. If no F/N, "Is there an earlier time you were audited over that/those outgrade(s)?" Note for C/S.	
N-2	IS YOUR DIANETICS INCOMPLETE? 2WC to F/N. Note for C/S.	
N-3	DO ENGRAMS FAIL TO ERASE? L3RF Rundown. (R-Factor: "We are looking for engrams contacted in your early auditing and not fully handled." Assess L3RF Method 5 with the preface "In your early Dianetics?" Handle with R3RA over and over until the entire list F/Ns)	
	(On a Clear, OT or Dianetic Clear, indicate the read If no F/N you may do an L3RF if needed, however do no handling beyond indicating the reading questions, to F/N.)	
N-4	IS YOUR COMMUNICATION GRADE OUT? 2WC to F/N. Program for Expanded or Quad Grade 0	
N-5	IS YOUR PROBLEMS GRADE OUT? 2WC to F/N Program for Expanded or Quad Grade I.	
N-6	IS YOUR OVERT/WITHHOLD GRADE OUT? 2WC to F/N. Program for Expanded or Quad Grade II.	
N-7	DO YOU HAVE PERSISTING ARC BREAKS? 2WC to F/N. Program for Expanded or Quad Grade III.	
N-8	ARE YOU ANXIOUS ABOUT CHANGE? 2WC to F/N. Program for Expanded or Quad Grade III.	
N-9	DO YOU HAVE SERVICE FACSIMILES? 2WC to F/N. Program for Expanded or Quad Grade IV.	
N-10	DO YOU HAVE FIXED IDEAS? 2WC to F/N. Program for Expanded or Quad Grade IV.	
N-11	ARE YOU CONCERNED ABOUT BEING RIGHT OR WRONG? 2WC to F/N. Program for Expanded or Quad Grade IV.	
N-12	HAVE YOU FAILED TO ATTAIN OTHER GRADES? 2WC to F/N. Note for C/S.	
N-13	HAVE WINS ON GRADES BEEN BYPASSED? Rehab each to F/N.	
	SECTION O—MISUNDERSTOODS IN AUDITING	
O-1	HAVE YOU HAD MISUNDERSTOODS IN AUDITING? Find and clear the misunderstoods or do a WCCL prefaced with "In auditing." Dianetic C/S-1 and/or Scientology C/S-1 if needed.	
O-2	HAVE YOU HAD TROUBLE UNDERSTANDING WHAT WAS GOING ON IN A SESSION? Clear this up with Word Clearing on the action that wasn't understood. Dianetic C/S-1 and/or Scientology C/S-1 if needed.	

O-3 HAVE YOU HAD TROUBLE UNDERSTANDING AN AUDITOR? 2WC to F/N. Handle any MUs with Word Clearing on the area the pc didn't understand. Dianetic C/S-1 and/or Scientology C/S-1 if needed. O-4 HAVE YOU HAD TROUBLE IN AUDITING BECAUSE OF MISUNDERSTOODS? Find the misunderstoods and clear them up.

Note what actions were done over misunderstood words and handle with the proper repair list if needed. Dianetic C/S-1 and/or Scientology C/S-1 if needed.

L. RON HUBBARD Founder

LRH: jk Copyright © 1971, 1974, 1977, 1978 by L. Ron Hubbard ALL RIGHTS RESERVED

HCO BULLETIN OF 3 JULY 1971R REVISED 22 FEBRUARY 1979

Remimeo Franchise Level III Checksheets *Tech* Qua/

C/Ses

(Revisions in this type style)
(Ellipsis indicates deletion)
Replaces HCOBs 22 May 65 and 23 April 64, and cancels HCOB 27 July 65 all on the same subject.

SCIENTOLOGY III

AUDITING BY LISTS

(Note: We now F/N everything. We do NOT tell the pc what the meter is doing. This changes "Auditing By Lists" in both respects. We do not say to the pc. "That's clean" or "that reads.")

Ref: HCOB 14 Mar 71 F/N EVERYTHING

HCOB 4 Dec 77 CHECKLIST FOR

SETTING UP SESSIONS

AND AN E-METER

HCOB 24 Jan 77 TECH CORRECTION

ROUND-UP

HCOB 7 Feb 79R E-METER DRILL 5RA CAN SQUEEZE

HCOB 8 Dec 78II GREEN FORM AND EXPANDED GREEN FORM

40RD, USE OF

Use any authorized published LIST. (Green Form for general review, L1C for ARC Brks, L4BRA for *list errors.*)

METHOD 3

Set the sensitivity for 1/3 of a dial drop on a correct can squeeze per E-Meter Drill 5RA (Reference: HCOB 7 Feb 79R E-METER DRILL 5RA CAN SQUEEZE).

Have your meter in a position (line of sight) so you can see the list and the needle or you can see the needle and the pc. The meter position is important.

Hold the mimeoed list close beside the meter. Have your worksheet more to the right. Keep record on your worksheet. Mark the pc's name and date on it. Mark what list it is on the W/S with time. It remains in the folder stapled to the W/S.

Read the question on the list, note if it reads. Do NOT read it while looking at the pc, do NOT read it to yourself and then say it while looking at the pc. These are the L10 actions and are called Method 6, not Method 3. It is more important to see the pc's cans than his face as can fiddle can fake or upset reads.

TR 1 must be good so the pc clearly hears it.

You are looking for an INSTANT READ that occurs at the end of the exact last syllable of the question.

If it does not read, mark the list X. If the list is being done through an F/N and the F/N just continues, mark the question F/N.

If the question reads, do *not* say "That reads." Mark the read at once (tick, SF, F. LF, LFBD, R/S), transfer the number of the Q to the W/S and look expectantly at the pc. You can repeat the Q by just saying it again if pc doesn't begin to talk. He has probably already begun to answer as the Q was live in his bank as noted by the meter.

Take down the pc's remarks in shortened form on the W/S. Note any TA changes on the W/S.

If the pc's answer results in an F/N (cog VGIs sometimes follow, GIs always accompany a real F/N), mark it rapidly on the W/S and say, "Thank you. I would like to indicate your needle is floating."

Do NOT wait endlessly for the pc to say more. If you do he will go into doubt and find more, also do NOT chop what he is saying. Both are TR errors that are very bad.

If there is no F/N, at the first pause that looks like the pc thinks he has said it, ask for an earlier similar whatever the question concerned. Do NOT change the Q. Do NOT fail to repeat what the question is. "Was there an earlier similar restimulation of 'rejected affinity'?" This is the "E/S" part of it. You do *not* leave such a question merely "clean."

It does not matter now if you look at the pc when you say it or not. But you can look at the pc when you say it.

The pc will answer. If he comes to a "looks like he thinks he said it" and no F/N, you ask the same Q as above.

You ask this Q "Was there an earlier similar " until you finally get an F/N and GIs. You indicate the F/N.

That is the last of that particular question.

You mark "F/N" on the list and call the next question on the list. You call this and other questions without looking at the pc.

Those that do not read, you X as out.

The next question that reads, you mark it on the list, transfer the question number to the W/S.

Take the pc's answer.

Follow the above E/S procedure as needed until you get an F/N and GIs for the question. Ack. Indicate and return to the mimeoed list.

You keep this up until you have done the whole list in this fashion.

If you got no read on the list question but the pc volunteers some answer to an unreading question, do NOT take it up. Just ack and carry on with your mimeoed list.

BELIEVE YOUR METER. Do not take up things that don't read. Don't get "hunches." Don't let the pc run his own case by answering nonreading items and then the auditor taking them up. Also don't let a pc "fiddle the cans" to get a false read or to obscure a real one. (Very rare but these two actions have happened.)

BIG WIN

If halfway down a prepared list (the last part not yet done) the pc on some question gets a wide F/N, big cog, VGIs, the auditor is justified in calling the list complete and going to the next C/S action or ending the session, except in the case

where an F/Ning list is C/Sed for, e.g. C/S 53RL. The auditor does not violate C/S Series 20 PERSISTENT F/N. If he is intending to F/N the list, and the pc is on a big win, the auditor would end off, let the pc have his win, and then in another later session, continue with the list.

There are two reasons for this—one, the F/N will usually just persist and can't be read through and further action will tend to invalidate the win.

The auditor can also carry on to the end of the prepared list if he thinks there may be something else on it, if *it does not violate C/S Series 20 PERSISTENT F/N*.

GF AND METHOD 3

When a GF is taken up Method 3 (item by item, one at a time) one ends it at the first F/N (Reference: HCOB 8 Dec 78 II GREEN FORM AND EXPANDED GREEN FORM 40RD, USE OF). If the auditor were to continue, it can occur that the TA will go suddenly high. The pc feels he is being repaired, that the clearing up of the first item on the GF handled it and protests. It is the protest that sends the TA up.

Thus a GF is best done by Method 5 (once through for reads, then the reads handled).

L1C, L3RF, L7 and other such lists are best done Method 3.

The above steps and actions are exactly how you do Auditing by List today. Any earlier data contrary to this is canceled. Only 2 points change—we F/N everything that reads by E/S or a process to handle (*L3RF* requires processes, not E/S to get an F/N) or *else check for false read if the pc shows manifestations of this*, and we never tell the pc that it read or didn't read, thus putting his attention on the meter.

We still indicate F/Ns to the pc as a form of completion.

L1C and Method 3 are NOT used on high or very low TAs to get them down or up.

The purpose of these lists is to clean up bypassed charge.

An auditor also indicates when he has finished with the list.

An auditor should dummy drill this action both on a doll and bullbait.

The action is very successful when precisely done.

L. RON HUBBARD Founder

LRH:nt.rd.jk Copyright © 1971, 1979 by L. Ron Hubbard ALL RIGHTS RESERVED

HCO BULLETIN OF 15 JULY 1971RC Issue III RE-REVISED 31 JANUARY 1979

Dianetics Checksheet

Remimeo

All Dn (Revisions in this type style) Auditors (Ellipsis indicates deletion)

(This bulletin has been revised only to delete THE END OF ENDLESS DRUG RUNDOWNS from its title. The New Era Dianetic Drug RD given in this bulletin is its own rundown and a completely separate action from The End of Endless Drug Rundowns Repair List, which is a repair rundown for pcs who were run endlessly on old style drug handling. Ref: HCOB 19 Sep 78R, Iss I, Rev. 31.1. 79, THE END OF ENDLESS DRUG RDs, and HCOB 19 Sep 78R, Iss II, Rev. 31.1.79, THE END OF ENDLESS DRUG RUNDOWNS REPAIR LIST.)

IMPORTANT

URGENT

C/S Series 48RD

New Era Dianetics Series 9RB

DRUG HANDLING

See: HCOB 28 Aug 68 II DRUGS

HCOB 29 Aug 68 DRUG DATA

HCOB 23 Sep 68 DRUGS & TRIPPERS

Refer: HCOB 19 May 69RB DRUG AND ALCOHOL CASES

PRIOR ASSESSING

BTB 12 Aug 69R (HCOB 10 Dec 68 Updated).

CONFIDENTIAL—CASE SUPERVISOR ACTIONS (Page 24 Resistive Case 220D)

HCOB 2 Nov 57RA AN OBJECTIVE RUNDOWN

Rev. 10.5.74, Rev. 22.2.75

HCOB 3 Jul 59 GENERAL INFORMATION

HCOB 11 Jun 57 TRAINING AND CCH PROCESSES

Reiss 12 May 72 HCO Training Bulletin of 6 Feb 57, Pg 5, Tech Vol III

HCOB 19 Sep 78R THE END OF ENDLESS DRUG

Issue I RUNDOWNS

Rev. 31.1.79

A person who has been on drugs is one of the "seven types of resistive cases." (These types are found on the Scientology Green Form No. 40.)

A person who has been on drugs, alcohol or medicines seldom runs on any other type of engram, seldom goes backtrack well, and is subject to somatic, emotional and perceptic shut-offs making any other type of Dianetic running a vain activity.

Drugs since 1962 have been in very widespread use. Before then they were rare. A worldwide spread of drugs occurred. A large percentage of people became and are drug takers.

By drugs (to mention a few) are meant—tranquilizers, opium, cocaine, marijuana, peyote, amphetamine and the psychiatrist's gifts to Man, LSD and Angel Dust, which are the worst. Any medical drugs are included. Drugs are drugs. There are thousands of trade names and slang terms for these drugs.

ALCOHOL is included as a drug and receives the same treatment in auditing.

By alcohol (to mention a few) is meant whiskey beer, wine, vodka, rum, gin, etc.
—in other words any fermented or distilled liquor or drink of any kind or fumes of such with some percentage of alcohol content.

Drugs are supposed to do wonderful things but all they really do is ruin the person.

Even someone off drugs for years still has "blank periods." The abilities to concentrate or to balance are injured.

The moral part of it has nothing to do with auditing. The facts are that:

- (a) People who have been on drugs can be a liability until the condition is handled in auditing.
- (b) A former drug user is a resistive case that does not make stable gains until the condition is handled.
- (c) Auditing is the only successful means ever developed for handling drug damage.

DRUG ENGRAMS

People who have been on drugs are sometimes afraid of running engrams.

In fact, it is almost a way to detect a "druggie."

The drugs, particularly LSD and even sometimes antibiotics or other medicines to which the person has an allergy, can turn on whole track pictures violently.

These tend to overwhelm the person and make him feel crazy. Some of these people are afraid to confront the bank again.

If a person "doesn't like Dianetics" and doesn't want to be run on engrams, it is necessary to put him through the Hard TRs Course and Objectives. If Dianetics *has* been run but poorly, it should of course be repaired fully with an L3RF (list used to correct Dianetic errors). But if the person still flinches. the Hard TRs Course and Objectives successfully completed will handle.

THOSE ON DRUGS

Objective Processes are numerous. It may be necessary to run these on a person still on drugs and even put the person through a Hard TRs Course to get the person off drugs. Doing this usually avoids the painful "withdrawal symptoms," particularly present in coming off heroin or psychiatric "treatment" drugs. (Note, some persons have been put on some therapeutic drug by an M.D.—such as insulin and possibly should remain on it until well advanced into auditing. But these are not the usual drug. It is up to the pc, the auditor and the doctor what should be done in such cases. Tranquilizers are not acceptable, however.)

DONE FIRST

Drugs are done *first*.

Why? Because drugs make a resistive case! Other Dianetic actions and Scientology as well will get loses if drugs are not handled first.

Any current Dianetic case failures are from flubby Dianetic auditing or the person has been on drugs or alcohol which were not handled by Dianetics.

It hasn't harmed anyone to omit drug handling. But it made it hard or impossible to get stable case gain.

THUS ANY DIANETIC PC WHO HAS HAD DRUG HANDLING OMITTED MUST BE RUN ON DRUGS AS SOON AS POSSIBLE BEFORE MORE AUDITING IS GIVEN.

I repeat, drugs or alcohol in most instances make a resistive case so the point must be handled before the case will attain and hold case gain.

ANY PC WHO IS NOT MAKING IT IN AUDITING SHOULD BE CHECKED FOR A DRUG OR ALCOHOL HISTORY.

DISCOVERY

In investigating a series of cases who were not making it. I found in each one that the person had been on drugs or alcohol and that drugs or the alcohol had not been run out.

Drug data was not covered fully enough in the Dianetics pack. Only Prior Assessment to Drugs was given.

Thus I have found several Dianetic pcs were only run on the Prior Assessment to Drugs. This is not good enough as it is only a partial handling.

FULL DRUG RUNDOWN

Here is the full New Era Dianetics Drug Rundown.

0. The Original Assessment Sheet. Ask the pc each question on the Original Assessment Sheet. Mark all reads. Make sure you get specific and complete answers to your questions.

NOTE: On Item E, do not ask the pc for whole track drugs. You want only drugs medicine or alcohol he has taken this lifetime.

1. Objective ARC.

(Ref: HCOB 19 Jun 78 New Era Dianetics Series 3, OBJECTIVE ARC.)

2. Sweat Out Program if LSD or Angel Dust has been taken. This step can be done concurrently with other drug handling.

(Ref: HCOB 30 Apr 78 SWEAT PROGRAM FURTHER DATA HCOB 6 Feb 78R LSD AND THE SWEAT PROGRAM HCOB 6 Feb 78R-1 LSD AND THE SWEAT PROGRAM ADDITION)

3. A battery of Objective Processes. This includes CCHs 1-10, SCS on an Object and SCS.

(SOP 8C and Op Pro by Dup are included in later steps of the Drug Rundown.)

4. Hard TRs Course for ex-drug users or alcoholics. A Hard TRs Course consists of TRs 0-9.

Ref: HCOB 16 Aug 71R TRAINING DRILLS REMODERNIZED

HCOB 7 May 68 UPPER INDOC TRs

BPL 18 Sep 78 NEW ERA DIANETICS HARD TRs COURSE)

5. Full Dianetic C/S-1 to educate the pc so he fully understands Dianetic procedure and is able and willing to be audited successfully.

(Ref: HCOB 9 Jul 78 DIANETIC C/S-1)

6. Narrative Handling on Drugs—First.

All drugs, medicine and alcohol which the pc has taken in this lifetime have been listed on the Original Assessment Sheet.

At this point, choose the best reading drug, alcohol or medicine from the Original Assessment Sheet and run it out R3RA Quad Narrative. (For example: "Return to the time you took whiskey and tell me when you are there.")

YOU DO NOT CHECK INTEREST ON DRUG ITEMS.

RUN OUT EACH READING DRUG, ALCOHOL OR MEDICINE ON THE DRUG LIST (IN ORDER OF READ) BY R3RA QUAD NARRATIVE *FIRST*. Otherwise, you can end up spinning the pc way down the track.

In running narrative on this lifetime drug, medicine or alcohol individual items you will find that it is easier to do if you run earlier beginning and earlier incident rather than attempt to limit him to the first this lifetime incident he comes up with, as there will usually be more than one incident when he took whiskey, for example. So you always ask earlier beginning but if it is necessary you ask earlier incident with the question, "Is there an earlier incident when you took whiskey?"

Pcs commonly tend to wind up way back down the whole track at this stage of their auditing and that is not what you're aiming for here either. What you're interested in is this lifetime, this body. But this doesn't mean you don't run track on the Drug Rundown; just don't push it. And never insist the pc run any type of chain when he says there's nothing there.

When all reading drugs, medicines, alcohols on the list have been run to EP by R3RA Narrative Quad, go on to the next step.

- 7. Preassessment on Each Reading Drug, Medicine or Alcohol Taken in This Lifetime.
 - A) Choose the best reading drug, alcohol or medicine from the Original Assessment Sheet and do a *preassessment* on it.
 - "Are (<u>preassessment item</u>) connected with taking (<u>the drug, medicine or</u> alcohol)? "

is the preassessment question.

- B) Take the best reading preassessment item off the preassessment and ask the pc:
 - "What (<u>best reading preassessment item</u>) are connected with taking (<u>the drug, medicine, or alcohol)?"</u>

This is the running item list question for that particular drug. You write this question at the top of the page and write down exactly what the pc said, noting any read that occurred when he said it.

C) Take up the best reading running item (make sure you noted reads as the pc gave you the items) and run it R3RA Quad.

DO NOT CHECK INTEREST ON DRUG ITEMS.

- D) Handle all reading running items found in Step B in order of read with R3RA Quad.
- E) Using that same original drug item repeat Step A.
- F) Repeat Steps B to E.
- Fa) Using the first original item continue Steps A. B. C, D, E until the Preassessment List simply F/Ns.
- Fb) Take the next individual drug, medicine, or alcohol item that read on the original list and repeat Steps A to Fa on it until you have handled every item that read on the Original Assessment Sheet.
- G) When there are no more items unhandled on the original list that read and no further items reading, but there are some unrun original items on the list, null with Suppress and Invalidate buttons.
- H) Run any now reading items with Steps A to Fb.
- I) Use up the whole list of drugs in this way, doing the preassessment and Steps B to H on all reading drugs. Reassess the drug list. Handle per above instructions any drug which now reads. This is done until the entire drug list F/Ns when called. (Note: If, during the rundown the pc thinks of other drugs he has taken in this lifetime, add them to the original list with their reads noted, and handle them in turn according to size of read, ensuring you run them R3RA Quad Narrative *first*.)

8. The Prior Assessment.

- A) Using the drug list obtained on the Original Assessment, take up the largest reading drug, medicine or alcohol, ask the pc the following preassessment question:
 - "Prior to taking (the best reading drug, medicine or alcohol), were there (preassessment item)?"
- B) Take the best reading preassessment item and ask:
 - "What (preassessment <u>item</u>) did you have prior to taking (<u>the drug</u>, medicine or alcohol)?"
- C) Use full preassessment steps and run out all reading running items R3RA Quad.
- D) Reassess any remaining unrun items found in Step B to see if they now read. If they do, run them. Also check for any more items the pc has to add to the list, and mark down their reads as the pc gives them.
- E) Repeat above steps on any items that now read.
- F) When there are no more items to add and no more items reading, but there are some unrun items on the list, null with Suppress and Invalidate buttons.
- G) Run any now reading items R3RA Quad.

- H) Reassess the Preassessment List, using the drug, medicine or alcohol in Step A. Follow remaining steps until all reading items are taken to EP and there are no further reads on reassessment of the Preassessment List.
- I) Take up the next best reading drug, medicine or alcohol from Step A. Repeat Steps B to I.

The above prior assessment steps are done on each drug, medicine or alcohol that has read. They are handled in order of largest read.

9. More Objectives.

The final step of the Drug Rundown, when all above steps are fully complete. is to run another set of Objectives on the pc.

These are:

- A) SOP 8C
- B) OP PRO BY DUP

run in that order, each to its complete EP.

This is done to bring the pc fully into present time. and it will be a present time which he is now far better able to confront.

This completes the Drug Rundown.

The Sweat Out Program, if not yet complete by this time, is carried through to completion .

L. RON HUBBARD Founder

LRH:lfg.dr.jk Copyright © 1971, 1978,1979 by L. Ron Hubbard ALL RIGHTS RESERVED

HCO BULLETIN OF 24 SEPTEMBER 1971R REVISED 24 SEPTEMBER 1978

Remimeo Interiorization Pack Class IV Grad Checksheet

(Revisions in this type style)

Interiorization Rundown Series 11

URGENT

INTERIORIZATION RUNDOWN— CORRECTION DRILL: DATE TO BLOW/LOCATE TO BLOW

It *usually* happens that an Interiorization Rundown (also known as Int-Ext RD for Interiorization-Exteriorization Rundown) is—

- 1. Done when not necessary.
- 2. Is flubbed in R3RA.
- 3. Is overrun.

UNNECESSARY

The Int buttons must be assessed FIRST, then any reading button or buttons cleared. If a button has read on an MU it must be cleared, then reassessed. If an Int button is validly reading, one does the Int Rundown, per HCOB 4 Jan 71R, Int RD Series 2, EXTERIORIZATION AND HIGH TA, THE INT RD REVISED.

(Clears, OTs and Dianetic Clears would be run instead on The End of Endless Int Repair RD as they cannot be run on Dianetics. This rundown is also well suited as a preliminary action for weak or ill pcs who may be unable to run engrams or secondaries. Ref: HCOB 24 Sept 78, Issue I, Int RD Series 4, URGENT IMPORTANT, THE END OF ENDLESS INT REPAIR RD.)

If there aren't any reads on the Int buttons even after Suppress, Inval, Misunderstood and False have been applied to the Int button list, one does NOT do an Int Rundown on the pc as it is unnecessary and classifies as "running an unreading item."

When this test is omitted you get an unnecessary Int RD being done on a pc.

This will eventually have to be repaired.

FLUBBED R3RA

When the auditor does not do flubless auditing, errors occur in the auditing itself. These will hang up an Int RD.

OVERRUN

It usually happens that an Int RD is overrun. The EP is reached on Flow 2, let us say. The auditor keeps on going past the win.

This will hang up the rundown.

One of the ways an overrun occurs is the pc goes exterior during it. Yet the auditor keeps on.

Another way is pc has a big cog, big win. Auditor keeps going on with the RD.

REASON FOR ERRORS

The Int RD is a simple and precise REMEDY which stabilizes a pc after exteriorizing and permits him to be further audited.

When a pc exteriorizes in session it is the end phenomena for that process or action. One gently ends off in any case. If the pc has not had an Interiorization Rundown, it is vital, in his next session, to check Int (as above) as the first action. All manner of physical and emotional upsets can result, including a high TA, if this step is omitted.

INT MUST BE CHECKED AS THE NEXT ACTION AFTER THE FACT OF THE PC'S FIRST EXTERIORIZATION.

No other auditing is to be done before Int is handled fully or proves to be uncharged upon checking.

One reason unnecessary Int RDs get done is that the Registrar sells one. That makes the Reg a C/S. So the C/S and auditor run it.

Maybe it wasn't needed.

So if it wasn't needed it will eventually have to be repaired.

HEADACHES

Headaches are a symptom (not *every* headache is) of a needed or an incorrect Int RD.

CORRECTION DRILL

The following is *the* Correction Drill for an Int RD.

Ninety percent of the pcs run on Int need it.

REQUIREMENTS

An auditor before being allowed to go near a pc Int RD correction must have:

- 1. Word cleared the Int RD pack.
- 2. Must have good TRs.
- 3. Must be good with a meter.
- 4. Must know and use the Auditor's Code.
- 5. *Must have completed the starrate checkouts per Int RD Series 14.*
- 6. MUST DO THIS DRILL ON A DOLL UNTIL HE IS FLAWLESS.

Then he can be trusted to do an Int RD correction.

This is the drill (written by a Class XII auditor for use on Flag):

FAILED INT/EXT RD REPAIR DATE TO BLOW—LOCATE TO BLOW

- 1. By C/S or prepared list read, Int appears overrun.
- 2. Auditor: "We're going to take a look at the subject of going into things and your Int RD."
- 3. Auditor: "What was the first time in your auditing that you were willing to go into things?"
- 4. Auditor establishes by pc answer to above and any further 2WC if (a) a flat point exists in or as a result of auditing (or training), (b) the pc feels the Int RD is unflat (c) the pc has misunderstoods on the RD, or (d) the pc never had any trouble with going in and out of things or being audited after exterior. The pc and auditor are satisfied with what they establish above.
- 5. If (a) flat point, auditor establishes what the point was. If (b) unflat, the auditor does an Int RD Correction List or L3RF, if needed. If it does turn out that the Int RD was overrun or unnecessary the auditor proceeds per this drill. If (c) misunderstoods, the auditor clears them up with the pc and then finds out if it was overrun, unflat or unnecessary and handles per this drill. If (d) unnecessary, the auditor indicates it was an unnecessary action and gets an F/N.
- 6. The Int RD was overrun and the flat point has been established per Step 5. The auditor tells the pc, "We're going to date that point in years, months, etc., ago until something blows off—some mass or energy, etc. I want you to tell me as soon as that happens. Alright?"
- 7. If the pc is confused about "blow" the auditor can do a demo by putting his hand on the pc's arm and taking it away suddenly.
- 8. When the pc understands what's expected of him, the auditor establishes the order of magnitude by asking the pc, "Was it years or months ago?"
- 9. The auditor gets the years, months, days, hours, minutes, seconds and fractions of seconds ago to a point when something blows and F/Ns. If *the pc gives up* on this only then does the auditor meter date the flat point to a blow-F/N.
- 10. If a big BD occurs and the auditor suspects a blow but the pc will *not* originate it, the auditor can ask the pc if it blew.
- 11. If no blow occurs the auditor verifies *each* part of the date and corrects where necessary to a blow-F/N. If still no blow-F/N the auditor then checks for an earlier flat point. If there is one, the auditor dates that point to a blow-F/N. If still no blow-F/N the auditor does an *L3RF* "On your Int RD" and handles fully.
- 12. When the date has gone to a blow-F/N and the F/N has been indicated the auditor tells the pc, "Now we're going to spot the exact location where that flat point occurred, until something blows off. I want you to tell me when that happens. Alright?" *The auditor is getting the PAST physical universe location*.
- 13. The auditor clears the words stars, planet, galaxy, location, point, if this is the first time Date/Locate is being done on the pc.
- 14. When the pc understands what's expected of him the auditor begins the Locate steps.

steps to a blow-F/N. Distance? Exact? What galaxy? What star? What planet? What country? What city? What street? What house? Position on street? What room? Distance from front of house? Where in the room? How far from each wall? How far off the floor? How far from the ceiling? (NOTE: This step is not rote. Use the questions that apply. For example, if it occurred "next door" you wouldn't ask "What galaxy?", etc.) If, while locating, the pc starts running the incident or gives too much "scene" the auditor has the pc point again then continues from where he left off on the locate steps. 17. If at some point on these steps the location turns out to be in the middle of the ocean or in a field, etc., the auditor uses available landmarks or reference points to get the location (i.e. distance from nearest point of land? or distance from the big rock?) down to a blow-F/N. 18. If no blow-F/N, the auditor verifies each *part* of the Locate step and corrects any necessary to a blow-F/N. If the auditor suspects a blow but the pc doesn't originate it, the auditor asks, 19. "Did something blow?" If the auditor suspects he's gone past a blow he can check "Did it blow previously?" If so and no F/N the auditor rehabs by asking the pc

The auditor says, "Point to that location." The pc points with his finger until he is satisfied he has the exact direction. Then the auditor goes down the rest of the

NOTE: A blow is a *definite* manifestation and the pc must say "something blew" or "it disappeared" or "it's gone" or "it vanished," not "I feel lighter."

If no blow after verifying the location, or after checking for an earlier location blow, the auditor then has to do an *L3RF* "On your Int RD" and handle fully.

how long ago that happened and gets the F/N.

20.

IMPORTANT

The Date/Locate steps must NOT be done robotically. One has to understand the mechanics of how it's done and why.

If the pc says "two years ago" on dating, one doesn't then ask "What galaxy?" on the Locate step, as of course it's this one. Or what star, etc., either. If you start asking "What galaxy?" on an incident on Earth the pc is thrown back track.

If it happened outside a town in the open you wouldn't ask what city, house, or street or room, either.

On dating, it's AGO or it is an actual date. When the pc has it, the auditor doesn't then alter-is it in sequence. Found by years—months—days—hours— minutes—seconds and fractions, one doesn't then call it by day, year, month, as it tangles the pc. It's called back in the same order.

AND in dating one calls the date found back to the pc if there was no instant blow while it was being found. It usually blows on the call of it after it's known.

AND in locating the same thing occurs. If no blow and it seems correct then the location is called back to the pc.

The essence of the drill is to bring a pc to PT by erasing the date by spotting and the location by spotting, as the pc is out of PT fixed by both date and location.

If the theory is not understood nobody could do it rotely.

This is a highly precise action to be done smoothly with good TRs. Its results are phenomenal.

L. RON HUBBARD Founder

LRH:nt. jh.k jm Copyright © 1971, 1978 by L. Ron Hubbard ALL RIGHTS RESERVED

HUBBARD COMMUNICATIONS OFFICE Saint Hill Manor, East Grinstead, Sussex

HCO BULLETIN OF 29 OCTOBER 1971RA REVISED 14 MAY 1974 RE-REVISED 24 SEPTEMBER 1978

Remimeo Auditors Cl IV and above C/Ses Int RD Chksht Cl IV Grad Chkshts

(Revisions NOT printed in a different type style)

Interiorization Rundown Series 12

INT RUNDOWN CORRECTION LIST REVISED

PC:]	DATE:	
PC GRADE:		AUDITOR:	

The purpose of this list is to correct an unflat, overrun or otherwise messed up Int RD.

This list is used when:

- A) The subject of Int/Ext reads on a repair list and the Int RD has already been
- B) A bog occurs on the Int RD itself. An L3RF would first be used to detect any Dianetic errors.
- C) The pc is upset after the Int RD or the End of Endless Int Repair RD, has head somatics, high or low TA, or is not VGIs on the subject of going into things.

NOTE 1: Per HCOB 12 Sep 78, URGENT. IMPORTANT, DIANETICS FOR-BIDDEN ON CLEARS AND OTs, Dianetic Clears, Clears and OTs are not to be audited on the Int RD as it uses Dianetics. They may be given the End of Endless Int Repair RD as it is a Recall Process.

The following list may be assessed on Dianetic Clears, Clears and OTs, however, as: 1) it also applies to the End of Endless Int Repair RD and 2) the pc may have been run on the Int RD before the above HCOB was issued.

If a Dianetic Clear, Clear or OT reads on any question which calls for a Dianetic handling (Ex: Questions 2. 3, 4, 7, 9, 29) the Dianetic handling is not done. Do NOT engage in. any activity that brings about further engram running.

The correct action, if you get a read on one of the above questions, is to *indicate* it and let the pc tell you about it if he wishes, to bring it to an F/N.

Where the handling calls for an L3RF, an L3RF could be assessed, but you must not do more than *indicate* the reading questions. You must *not* engage in engram running.

Otherwise, the handlings given on the Int RD Correction List may be done on Clears and OTs. A Clear or OT who then has any further unresolving Int trouble would be referred to an AO for handling.

NOTE 2: If the pc has had only the End of Endless Int Repair RD do not assess those questions marked with an asterisk (*) (Questions 2, 3, 4, 29) or do any repair action that calls for Dianetics.

Assess this list Method 3.

Take up each item that reads and get the reading item fully repaired to F/N. Suppress and False can be used as needed to take a question to F/N. Handle each read to F/N. Do not go on to another question leaving one that has not F/Ned.

If at any time while doing the list the pc has a big win with F/N, VGIs, acknowledge, indicate the F/N and end off. Do not take the list beyond a major win for the pc.

R-FACTOR: We are going to do an assessment concerning the subject of interiorization. (If pc does not understand this R-Factor clear up what the Int RD or the End of Endless Int Repair RD was as he may not have recognized it.)

1.	ON YOUR INT HANDLING IS A RECALL FLOW UNFLAT?	
	Assess the following, using the Int button the pc has been run on.	
	Is recall a time when you (Int button) unflat?	
	Is recall a time when you caused another (Int button) unflat?	
	Is recall a time when others caused others (Int button) unflat?	
	Is recall a time when you caused yourself (Int button) unflat?(Assess on Quad pcs only.)	
	For Int RD: Flatten the unflat flow(s) to F/N, cog, VGIs.	
	For End of Endless Int Repair RD: Pick up the unflat flow and handle to four F/Ning flows on that Int button. Then reassess the Int buttons, as the entire RD may not have been flattened and will now need to be.	
*2.	ON YOUR INT RD WAS A CHAIN OR INCIDENT LEFT UNFLAT?	
	Find out which one(s). Handle with an L3RF.	
*3.	(NOTE: ASSESS No. 3 ONLY ON PCs WHO'VE HAD THE ORIGINAL INT RD, NOT THE REVISED INT RD.)	
	IS A SECONDARY FLOW UNFLAT?	
	L3RF and handle.	
*4.	IS AN ENGRAM FLOW UNFLAT? L3RF and handle.	
5.	WAS SOME PART OF YOUR INT HANDLING MISRUN? Find out what.	
	For Int RD: handle with an L3RF any messed up chains.	
	For End of Endless Int Repair RD: straighten out any messed up recall flows and handle per No. 1 above.	
6.	DID YOU RUN THE CONCEPT OF "BEING IN" OR "BEING STUCK IN" INSTEAD OF THE CONCEPT OF "GOING IN"	

established that he didn't run the concept of "going in" on whatever the running button was, check the button for read. If it reads, run the Int RD or End of Endless Int Repair RD properly. Do not run the RD if the button doesn't read. WERE YOU RUNNING AN ITEM THAT WAS DIFFERENT 7. THAN THE ONE ASSESSED? Indicate it. Get the item the pc was actually running and take it to full EP if not yet flat. Then recheck the item that was assessed, put in Suppress and Inval as necessary, and if charged run the item that was assessed (on whichever RD the pc had). DID THE INT BUTTON ASSESSED HAVE NO CHARGE ON 8. Indicate the button was uncharged and should not have been run and all actions connected with it should not have been run. D/L if necessary. 9. WAS THERE ANOTHER INT BUTTON THAT SHOULD HAVE READ? Get what it was and note its read as the pc gives it. Find out if the Int button that was taken up instead is charged. If so, complete any handling on it to F/N. If not, handle as in No. 8 above. Then handle the new item, if charged, on Int RD or End of Endless Int Repair RD, whichever applies. ON YOUR INT HANDLING WERE YOU RUN ON A RECALL 10. FLOW THAT HAD NO CHARGE ON IT? Find out which one and indicate that that flow should not have been run. 11. CAN'T YOU GET IN? If so, L&N to BD F/N item "Who or what was afraid to go into things?" Then run alternate repetitively "What did (item found) do?" "What did (item found) withhold?" to an F/N and a blow. 12. DO YOU HAVE AN OUT-LIST? Handle with L4BRA. 13. WAS THE RUNDOWN DONE OVER AN ARC BREAK? PROBLEM? WITHHOLD? OVERT? Indicate and handle to F/N. 14. WAS THE RUNDOWN DONE OVER SOME OTHER **BYPASSED CHARGE?** Find out what and handle. 15. WAS THE WORDING OF THE RUNDOWN BADLY CLEARED?

Sort it out. Find out what was run. Handle any confusions. If it is

Fully clear all MUs to F/N.

16.	MISUNDERSTOOD WORD?	
	Fully clear all MUs to F/N.	
17.	WERE YOU CONFUSED ABOUT SOMETHING?	
	Clear it up with the correct references. Itsa E/S itsa to F/N.	
18.	DIDN'T YOU UNDERSTAND WHAT THE RD WAS FOR?	
	Clear this up with correct references. Itsa E/S itsa to F/N.	
19.	WERE YOU THINKING OF LEAVING DURING INT?	
	Itsa E/S itsa to F/N.	
20.	WERE YOU LEAVING A POST?	
	Itsa E/S itsa to F/N.	
21.	WERE YOU TRYING TO GET A POST?	
	Itsa E/S itsa to F/N.	
22.	ANYTHING TO DO WITH JAILS?	
	Itsa E/S itsa to F/N.	
23.	ARE YOU WANTED ANYWHERE?	
	Itsa E/S itsa to F/N.	
24.	ARE YOU AFRAID THAT IF YOU GET OUT YOU WILL CAUSE DAMAGE?	
	Itsa E/S itsa to F/N.	
25.	WOULD LETTING YOU OUT BE AN OVERT?	
	Itsa E/S itsa to F/N.	
26.	HAVE YOU FAILED TO GET OUT IN AN EARLIER RELIGION OR PRACTICE?	
	Itsa E/S itsa to F/N. Note for C/S to handle earlier practices on program.	
27.	DO YOU JUST MOVE BACK INTO THE BODY AND PUSH AGAINST IT?	
	Itsa E/S itsa to F/N.	
28.	WERE THERE AUDITOR ERRORS?	
	Indicate. Sort it out and clean up BPC. If R3RA errors, use an L3RF (except for Clears, etc.), L1C if necessary.	
*29.	WERE THERE ERRORS ON ENGRAMS?	
	Find out what and handle with an L3RF.	

30.	YOU AUDITED ON DIANETICS AFTER GOING DIANETIC CLEAR OR SCN CLEAR?	
	Indicate that he should not have been run on Dianetics after Clear. If no F/N, D/L when he went Clear.	
31.	HAS INT BEEN NEGLECTED FOR A LONG TIME?	
	Indicate. Itsa E/S itsa to F/N.	
32.	ARE YOU WORRIED BECAUSE INTERIORIZATION CONTINUES TO READ?	
	Indicate. Itsa E/S itsa to F/N.	
33.	ARE YOU CONCERNED BECAUSE YOU HAVE TO BE REVIEWED?	
	Indicate. Itsa E/S itsa to F/N.	
34.	WAS THE INT RD (END OF ENDLESS INT REPAIR RD) ALREADY FLAT?	
	Indicate. Date/Locate the flat point.	
35.	WAS YOUR INT HANDLING OVERRUN?	
	Indicate. Date/Locate the flat point.	
36.	WAS INT HANDLING UNNECESSARY IN THE FIRST PLACE?	
	Indicate. If no F/N, Date/Locate the point he felt good about going into things.	
37.	DID YOU FEEL FINE ABOUT GOING INTO THINGS TO BEGIN WITH?	
	Indicate it. If no F/Ns Date/Locate that point.	
38.	IS YOUR INT HANDLING PERFECTLY OKAY?	
	Indicate. If no F/N, Date/Locate the point he felt good about going into things.	
39.	HAS YOUR INT HANDLING BEEN OVERREPAIRED?	
	Indicate. Date/Locate the flat point.	
40.	HAS INT BEEN RUN SEVERAL TIMES OVER?	
	Indicate. Date/Locate the flat point.	
41.	HAS THE INT RD CORRECTION LIST BEEN OVERDONE?	
	Indicate. If no F/N Date/Locate the point he felt his Int RD was repaired.	
42.	ON YOUR INT HANDLING DID YOU GO PAST A WIN?	

Indica	ate. Rehab the win to F/N VGIs. If no F/N, Date/Locate that p	oint.	
43.	DURING YOUR INT HANDLING DID YOU GO EXTER	IOR?	
	Indicate. Rehab to F/N VGIs. If no F/N, Date/Locate that pe	oint.	
44.	IS THIS ACTION UNNECESSARY?		
	Indicate. If no F/N itsa E/S itsa to F/N.		
45.	IS THERE SOMETHING ELSE WRONG?		
	Find out what and handle.		
	L. RO	N HUBBAR	D

Founder

LRH:dr Copyright © 1971, 1974, 1978 by L. Ron Hubbard ALL RIGHTS RESERVED

HUBBARD COMMUNICATIONS OFFICE Saint Hill Manor, East Grinstead, Sussex

HCO BULLETIN OF 9 DECEMBER 1971RC REVISED 29 JULY 1976 RE-REVISED 8 DECEMBER 1978

Class IV Grad Checksheet

Remimeo

Checksheet
Class IV Grad
and above
auditors
C/Ses

Ethics Officers

(Revisions in this type style) (Ellipses indicate deletions)

PTS RUNDOWN, AUDITED

References:

BPL 5 Apr 72RC I	PTS TYPE A HANDLING
BPL 31 May 71RG	PTS/SP CHECKSHEET
HCOB 20 Jan 72R	PTS RD ADDITION
HCOB 16 Apr 72	PTS RD CORRECTION LIST
HCOB 17 Apr 72	C/S Series 76
	C/SING A PTS RD
HCOB 3 Jun 72RA	PTS RD, FINAL STEP
HCOB 24 Apr 72 l	C/S Series 79
	PTS INTERVIEWS
HCOB 10 Aug 73	PTS HANDLING
HCOB 9 Nov 67	REVIEW AUDITORS BOOK OF CASE REMEDIES,
	REVISION OF REMEDY A, REMEDY B AND S AND Ds
HCOB 19 Jan 68	S&Ds BY BUTTON
HCOB 16 Aug 69R	HANDLING ILLNESS IN SCIENTOLOGY

CASES

One remaining problem in cases was "PTS phenomena."

PTS means potential trouble source. When someone is suppressed he becomes a potential trouble source.

There are numerous HCOBs and PLs on this subject. All of them are true observations and predictions.

The cause of ROLLER-COASTER is PTS. Roller-coaster means a slump after a gain. Pcs who do not hold their gains are PTS.

S and Ds (for Search and Discovery) was the earlier approach. These are still valid and "3 S&Ds" as a rundown is used in the PTS Rundown without change.

Now with the PTS Rundown, this common and all too frequent case condition can be handled.

WHO DOES IT

There are actually three PTS handlings:

1. This is essentially an ethics action done by the Ethics Officer. Its substance is contained in BOARD POLICY LETTER 5 Apr 72RC Issue I, PTS TYPE A HANDLING. It is usually the first step at any sign of trouble. It is not an audited action, it is an interview. The PTS person is given a program in order to handle the scene.

- 2. This is the PTS RUNDOWN, AUDITED as covered in this HCOB, in HCOB 20 Jan 72R, PTS RD ADDITION and in HCOB 3 Jun 72RA. It is done by an auditor in regular session as described in these HCOBs.
- . . . It can be done by Class IV *Grads* who are also *HNEDAs*, HGC Okay to Audits.

For an auditor who is not *HNEDA*, Class IV *Grad* Okay to Audit HGC by competent interneship to attempt a PTS Rundown would be very risky for the pc as it needs exact listing, exact TRs, exact metering, exact Code keeping and very honest auditing and competent C/Sing.

3. The third handling is THE SUPPRESSED PERSON RUNDOWN, HCOB 29 Dec 78, and HCOB 30 Dec 78R—the SUPPRESSED PERSON RD PROBLEMS PROCESSES. It is done by a qualified auditor in regular session. Essentially, it handles the OTHER person connected to the pc.

Therefore, what you have here is THREE stages of handling PTSness. The first above, the interview, cools off the scene and in many cases that is that. But when the pc is further affected by the connection and roller-coasters, he is given the audited rundown as in 2 above. This usually handles the case of PTSness as a case. But there sometimes remains another person, the SP person or group and its relationship in the real universe to the pc. And this is handled with 3 above.

CLEARS, OTS AND DIANETIC CLEARS

The Dianetic steps of the PTS Rundown, Audited are not run on Clears, OTs or Dianetic Clears. (Ref: HCOB 12 Sep 78, DIANETICS FORBIDDEN ON CLEARS AND OTs.)

Clears, OTs and Dianetic Clears can of course be given the interview step (1 above) and can be given the Suppressed Person Rundown as in 3 above as neither contains any handling of engrams.

DEVELOPMENT

Early discovery and development of the PTS theory is extensively covered.

The recent wrap-up came about through my OT research in November 1971.

The principle breakthrough was realizing one should NOT invalidate having known certain people before.

This is similar to the past life discovery in 1950. Some people thinking this was "unpopular" frowned on it. Some others were only famous characters so flagrantly that past lives were easily invalidated. But people who don't go past track in Dianetics don't recover. Even running them as "imaginary" as in *Science of Survival* advices suddenly breaks through for a stalled Dianetic case.

In this same way with young men and girls using "I knew you when you were " for 2D advantage tended to invalidate having known certain individuals before this life.

But now it turns out that the ONLY PTS situation that is serious and lasting and can cause a roller-coaster comes from having known the person *before* this life.

Possibly in the last life or earlier lives one knew persons before *that* life too. This however shows up in the 3 S&Ds.

BREAKDOWN

There are only four points of breakdown of the PTS Rundown.

- 1. Improperly audited. Auditor not able to always do a correct list. TRs out, metering out, poor R3RA, just plain untrained or not totally familiar with this rundown.
- 2. Pc not completely set up. Like: Has TA trouble but no C/S 53 done, is a no change case but no EXGF 40RD done, old auditing not repaired by . . . proper programing or . . . pc too tired or too ill for the R3RA.
- 3. The rundown not fully and completely done, but chopped or left incomplete (pc will still roller-coaster).
- 4. People who "can't run engrams"—which means a druggie who hasn't had a full Drug Rundown.

There is nothing especially tricky about the auditing of the PTS Rundown except that all auditing should be of flubless quality and when the PTS RD is flubbed by bad lists or poor R3RA or out-TRs or poor metering it really IS a mess. The RD is so powerful that errors in C/Sing and auditing it are especially rough.

Currently sick pcs should not be run on the PTS Rundown as a standard practice. It IS what they need BUT you can easily overwhelm a sick pc with engram running.

The time to run a PTS RD is when the pc is set up and when it is noted the pc roller-coasters, not when he collapses with a temperature.

Roller-coaster can also be caused by a bad Interiorization RD or Int repair, out-lists, bypassed charge of other descriptions. These should be gotten rid of before a PTS RD is attempted.

The prerequisites for a PTS RD are covered in 2 and 4 above. It is not restricted to Ex Dn but is a separate RD developed before Ex Dn.

BEHAVIOR OF RD

Valence shifts occur rapidly and frequently in PTS RDs and should be noted on the worksheet.

The R3RA can sometimes be a bit of a long haul on a basic incident. Be sure with an L3RF. But get *the postulate off the* basic no matter how hard you have to work at it. In the PTS RD incidents can "develop." Missing pieces can appear. A whole new slant can occur on the subject when one goes to F2 after finishing F1.

Chronic somatics are likely to appear and be handled on this rundown. And case conditions not previously remedied by other means can be remedied by this rundown.

END PHENOMENA

There is a point where the pc is absolutely sure he knew the person before this life. This is NOT the EP.

A pc can exteriorize on this RD. That is NOT the EP (but *can require* an Int RD if none has been done before . . .).

THE EP IS A PC WHO IS GETTING AND KEEPING CASE GAINS AND NEVER AGAIN ROLLER-COASTERS.

FLOWS

You cannot use Flow 1 as any old direction to or from pc. To do this fouls it up. *Flow 1 is to the pc*.

Flow 2 is pc to the person (or place).

Flow 3 is the person (or place) to others.

Flow 0 is the pc to himself because of the person (or place).

If you did F1 R3RA as "Locate a time you knew" you might get to the pc, pc to the person or the person to others. You would not get a clean motivator F1. This would leave the PTS chain partially run.

This is also true of the ruds.

RE-DOS

If the pc does *not* recover, then reasons for failure 1 to 4 above should be checked into.

Then the lists and R3RA should be handled with L4BRA and L3RF.

Then an overlooked item or person or place should be scouted for and handled. There is no question of the validity of the rundown. It might have missed. "True love" might have been passed over as unlikely but such obsessive attraction is always based on having known (and probably done in) the other person.

Then the true EP will be attained where it only appeared to be before.

SUMMARY OF REFERENCES

Here are the issues that directly cover the rundown:

BPL	5 Apr 72RC	PTS TYPE A HANDLING
HCOB	9 Dec 71RC	PTS RUNDOWN, AUDITED
HCOB	20 Jan 72R	PTS RD ADDITION
HCOB	16 Apr 72	PTS RD CORRECTION LIST
HCOB	17 Apr 72	C/S Series 76
	_	C/Sing A PTS RD
HCOB	3 Jun 72RA	PTS RD, FINAL STEP
HCOB	19 Jan 68	S&Ds BY BUTTON
HCOB	16 Aug 69R	HANDLING ILLNESS IN SCIENTOLOGY
HCOB	20 Apr 72 II	C/S Series 78
HCOB	15 Dec 68RA	L4BRA
HCOB	24 Apr 72 I	C/S Series 79
	_	PTS INTERVIEWS
HCOB	10 Aug 73	PTS HANDLING

THE RUNDOWN

A. PAST S&Ds:

1. Collect up past S&D items (which should have already been verified on set-ups) or get the pc to tell you them if no folder.

2.		he earliest one ask if known before. If it so reads handle teps 3-6. If not, pick next item and repeat this check for lity.
3.	R3R	A Triple/Quad the item using these commands:
	F1.	Locate a time whendid something to you. R3RA.
	F2.	Locate a time when you did something to R3RA.
	F3.	Locate a time whendid something to others. R3RA.
	F0.	Locate a time when you did something to yourself because of R3RA.
4.		le/Quad ruds and overts on the item using these mands:
	(a)	DidARC break you? ARCU CDEINR. E/S to F/N.
	(b)	Did you ARC break? ARCU CDEINR. E/S to F/N.
	(c)	DidARC break others? ARCU CDEINR.
	(d)	Did you ARC break with yourself because of? ARCU CDEINR.
		ALWAYS DO A FRESH ARCU CDEINR ON EACH E/S.
	(e)	Didgive you a problem? E/S to F/N.
	(f)	Did you give a problem? E/S to F/N.
	(g)	Didgive others problems? E/S to F/N.
	(h)	Did you give yourself problems because of? E/S to F/N.
	(i)	Did you withhold anything from? E/S to F/N.
	(j)	Didwithhold anything from you? E/S to F/N.
	(k)	Didwithhold anything from others? E/S to F/N.
	(I)	Did you withhold anything from yourself because of? E/S to F/N
	(m)	Didcommit an overt (harmful act) on you? E/S to F/N.
	(n)	Did you commit an overt (harmful act) on? E/S to F/N.
	(o)	Didcommit an overt on others? E/S to F/N.
	(p)	Did you commit an overt on yourself because of? E/S to F/N

- 5. Run "Can't Hav/Enforced Hav" with these steps:
 - Clear "can't have," "couldn't have" as DENIAL OF SOMETHING TO SOMEONE ELSE. Clear "enforced have" as MAKING SOMEONE ACCEPT WHAT THEY DIDN'T WANT. Have pc get the idea of these with an example or two.
 - Run on the SP items "can't have/enforced have" as motivator repetitive, then overt repetitive, the Flow 3 terminal to others, others to terminal (four flows of two commands each, or five if pc Quad).
 - After EACH item is handled with the four flows, Objective Havingness should be run.

THE

B.

	THE COM	MANDS:	
	F1.	Didrun a can't have on you? Tell me about it.	
		Didforce something on you you didn't want? Tell me about it. (Alternate/repetitive to EP.)	
	F2.	Did you run a can't have on? Tell me about it.	
		Did you try to force something onthat he (she, it) didn't want? Tell me about it. (Alternate/repetitive to EP.)	
	F3.	Didrun a can't have on others? Tell me about it.	
		Didforce something on others they didn't want? Tell me about it. (Alternate/repetitive to EP.)	
	F3A.	Did others run a can't have on? Tell me about it.	
		Did others force something onthat he (she, it) didn't want? Tell me about it. (Alternate/repetitive to EP.)	
	F0.	Did you run a can't have on yourself because of? Tell me about it.	
		Did you try to force something on yourself that you didn't want because of? Tell me about it. (Alternate/repetitive to EP.)	
		—OBJECTIVE HAVINGNESS—	
6.	Handle all	past S&D items per above steps.	
PAS	T PTS INTI	ERVIEWS:	
7.		all past PTS interview items (which should have en verified with C/S Series 78 on set-ups).	

	8.	Check known before on earliest one. If it so reads handle as below.	
	9.	R3RA Triple/Quad the item.	
	10.	Triple/Quad ruds and overts on the item.	
	11.	Can't Hav/Enforced Hav on the item followed by Objective Hav.	
	12.	Repeat steps 8-11 on all valid past PTS interview items.	
C.	NEV	W S&Ds (3 S&Ds):	
	13.	Do 3 S&Ds per HCOB 16 Aug 69R, HANDLING ILLNESS IN SCIENTOLOGY, ASSESSMENT AND L&Ns.	
	14.	Check the first item for known before, handle if it so reads.	
	15.	R3RA Triple/Quad the item.	
	16.	Triple/Quad ruds and overts on the item.	
	17.	Can't Hav/Enforced Hav on the item, followed by Objective Hav.	
	18.	Repeat steps 14-17 on the other items if valid.	
D.	TRC	OUBLED/WORRIED:	
	19.	L&N Who have you known this lifetime who has troubled or worried you? to BD F/N item. (Usually includes father, mother, wife or wives, husband, brothers, sisters, aunts, uncles, grandparents, lovers.)	
	20.	Check item for known before, if it so reads:	
	21.	R3RA Triple/Quad.	
	22.	Triple/Quad ruds and overts.	
	23.	Can't Hav/Enforced Hav followed by Objective Hav.	
E.	BEE	EN AFTER:	
	24.	L&N Who have you been after this life? to BD F/N item.	
	25.	Check known before and if it reads:	
	26.	R3RA Triple/Quad.	
	27.	Triple/Quad ruds & overts.	
	28.	Can't Hav/Enforced Hav plus Objective Hav.	
F.	PLA	ANETS:	
	29.	L&N What planets have you known before this lifetime? to BD F/N item.	
	30.	R3RA Triple/Quad.	

31.	Triple/Quad ruds and overts.	
32.	Can't Hav/Enforced Hav plus Objective Hav.	
33.	D of P interview the person AFTER the RD is "complete" to be sure the person is now all right (not PTS).	

READING FLOWS

Each flow of each process on the rundown is checked for a read before it is run. This includes Dianetics, ruds, Can't Hav/Enforced Hav. You do not run unreading flows.

REPAIR

Auditor errors during the RD are handled with L4BRA, L3RF, \dots and \dots C/S 53 if necessary.

A really big snarl up on the RD that won't clear up is handled with HCOB 16 Apr 72 PTS RD CORRECTION LIST.

If pc gets ill or roller-coasters after the RD is complete the PTS RD CORRECTION LIST HCOB 16 Apr 72 is done and whatever was missed is cleared up.

SUMMARY

The PTS RD as revised is very direct and powerful. The L&N blows each aspect apart. Don't miss on it with auditor flubs. Get it drilled thoroughly before it is delivered.

L. RON HUBBARD Founder

LRH:nt.dr Copyright © 1971, 1974. 1976, 1978 by L. Ron Hubbard ALL RIGHTS RESERVED

HUBBARD COMMUNICATIONS OFFICE Saint Hill Manor, East Grinstead, Sussex

HCO BULLETIN OF 16 DECEMBER 1971 RB
Remimeo REVISED 19 SEPTEMBER 1974
Int RD RE-REVISED 24 SEPTEMBER 1978
Checksheet

Int RD Checksheet HGC Auditors Cl IV Grad Checksheet

(Revisions in this type style) (Ellipses indicate deletions)

C/S Series 35RB

Interiorization RD Series 10

INTERIORIZATION ERRORS

REFERENCES:

HCOB 11 Apr 71 RC
HCOB 16 Sep 78
HCOB 4 Jan 71R
INTRODUCTION INTRODUCT

Almost all the errors in an Interiorization Rundown are Dianetic errors. Most are very ordinary, even corny.

IT IS VITAL TO CORRECT AN INT RD ERROR AS A FIRST ACTION.

There is one Int RD error that is not a purely Dianetic error and that is the error of doing anything else at all before an Int RD is done properly or an Int RD error is fully corrected.

The Int RD error may be . . . that *the Int button run* did not read on the meter, *or read only because of an MU on the word*, yet . . . was run. (*HCOB 4 Jan 71R*.) This classifies as "running an unreading item."

A common Int error is that the pc is not cleared on the concept of interiorization and the words and commands, so he is being audited over misunderstoods.

Or the Int RD could have been overrun. *The EP is reached on* . . . F2, let us say. The auditor keeps on going past the win. This will hang up the rundown. One of the ways an overrun occurs is the pc goes exterior during it. Yet the auditor keeps on. Another way is pc has a big cog, big win. Auditor keeps going on with the RD.

When a pc is exteriorized by auditing and is then audited further without being given an Interiorization Rundown, his TA will go high or low and he may be very upset. Heavy masses may come in and he may also get ill.

Int RD errors also may go back to earlier Dianetic errors. A number of unflat incidents invite the overrun of these if they also occur on a Dianetic chain.

To clean up a balled-up Int RD chain or incident one may have to find and clean up the Dianetic error it is sitting on *during* the clean-up of the Int RD error.

Int RD errors, goofs, etc., are handled by using an Int RD Correction List Revised, HCOB 29 Oct 71RA.

This must be excellently metered so that the original error is not further compounded by misassessment of the correction list and a falsely reading item taken up.

Auditors who can't run ordinary R3RA with great success should not be let near an Interiorization RD as their lack of smoothness in handling Dianetics will wreck the Int RD.

Auditors who cannot read a meter flublessly should not be let near an Int RD or an Int RD Correction List, or The End of Endless Int Repair RD.

CLASS IV GRAD, HNED AUDITORS

An excellent Class IV *Grad, HNED* auditor can easily repair a messed-up Interiorization Rundown after a folder study and by use of an Int RD Correction List Revised, HCOB 29 Oct 71RA *and, as indicated, The End of Endless Int Repair RD, HCOB 24 Sep 781, Int RD Series 4.*

A Class IV *Grad*, *HNED* auditor with an excellent Dianetic record of wins can be given an Int RD to do or to correct IF HE IS STARRATED ON THE INT PACK AND THE TWO-WAY COMM PACK.

REPAIR

Wherever you see a TA high and a pc in trouble your first suspicions should be:

- 1. Audited past Ext in auditing without an Int RD being done.
- 2. Int RD botched by being unnecessary (none of the Int buttons read or read only on MUs), or overrun or auditor goofs in the session.
- 3. A previously messed-up Dianetic action has gotten fouled up with the Int *RD*.
- 4. The Int command was improperly cleared (such as "means go in and out again" "means trapped" "meant leaving," etc.).
- 5. Firefights and worries over the high or low TA have ensued after an Int ball-up has occurred.
- 6. Some major action like grades or items of Power have been run twice.
- 7. A C/S has hopefully kept on getting the pc audited without detecting the real reason as a flubbed Int *RD*, and without getting the Int *RD* and any repair fully *FESed*.

PERCENTAGES

The percent of misrun Int RDs is high, many being unnecessary or overrun.

The liability of leaving them unrepaired is high.

Reasons for high TA are averaging out close to 100% as an unrun or a flubbed and unrepaired Int RD.

EXT IN SESSION

When a pc exteriorizes in session it is the end phenomena for that process or action. One gently ends off in any case. If the pc has not had an Interiorization Rundown, it is vital, in his next session, to check Int (per HCOB 24 Sep 71R INTE-RIORIZATION RUNDOWN CORRECTION DRILL—DATE TO BLOW/LOCATE TO BLOW) as the first action. All manner of physical and emotion upsets can result, including a high TA, if this step is omitted.

INT MUST BE CHECKED AS THE NEXT ACTION AFTER THE FACT OF THE PC'S FIRST EXTERIORIZATION.

No other auditing is to be done before Int is handled fully or proves to be uncharged upon checking.

If even years after an Int *RD* the pc has a high *TA* or a low TA then Int trouble is at once suspected and the original Int *RD* and any repair of it is suspect and must *be handled*.

The Int RD Correction List Revised (HCOB 29 Oct 71RA) has been designed to straighten out Int RD errors. L3RF handles the Dianetic errors. Where Int Correction Lists have been done and the pc still has headaches or other Int troubles a thorough FES must be done FIRST on any Int repairs and the Int RD itself BEFORE another correction list or other action is ordered.

Isolate any errors and get them cleaned up by an auditor who can read a meter and run and repair Dianetics standardly.

If Int troubles persist and the C/S is certain that any and all errors have been fully repaired & cleaned off the line, he orders The End of Endless Int Repair RD (HCOB 24 Sep 781, Int RD Series 4). This should totally handle Int.

Or if the C/S is in doubt about how to handle and gets into a mess trying to repair chains, he can cut directly onto the End of Endless Int Repair Rundown and he will get someplace.

There is no real trick to either running a correct Int *RD* or repairing a flubbed one.

The whole clue is whether or not the auditor can audit plain ordinary garden variety R3RA, and is able to read a meter.

So when ANY auditor audits a pc past exterior and the pc's TA goes high he should be checked out fully on the Int RD Checksheet so he won't continue to commit the error.

And when ANYONE is going to run an Int RD he must:

- A. Be an expert *New Era Dianetics* auditor and Class IV *Graduate*.
- B. Be starrated on all the Int *RD Series*.
- *C. Be able to read a meter flublessly.*

And when any C/S is confronted with high *TAs* or low *TAs* and doesn't handle at once by getting an Int *RD* properly run or properly repaired he must be rechecked on the *New Era* Dianetics pack and the Int *RD* pack.

DN C/S 1

A very careful Dianetic C/S 1 must be done on a previously unindoctrinated pc before he is run on an Int *RD*.

Otherwise it's all too new.

A C/S 1 isn't auditing.

The pc who can't do what the auditor says or can't correct an erroneous action is lost.

A fully safe pc would be one who when he goes Ext in auditing is made to do *the Hubbard New Era Dianetics Course* at once before he even gets any ruds put in and not audited again until he *is a Hubbard New Era Dianetics Auditor*. He'd be a pc who was relatively safe.

A pc who does what an inexpert auditor says without question can really get fouled up! Uneducated pcs require really flawless topnotch auditors. The auditor who can audit an uneducated pc is a jewel. He really has to know his business. Because the pc does whatever he says. And if he says wrongly, then there goes the session. Ever notice pc corrections in a worksheet? "I think you bypassed an F/N." "This feels overrun." "I had Grade 1 last year." Such auditors are not fully enough trained to handle wholly green pcs!

SIMPLICITY

Honest fellows, it's as easy to run an Int RD as it is to run "an ear pain."

It isn't even mysterious or tough.

IT IS ONLY VERY IMPORTANT TO DETECT WHEN IT NEEDS TO BE DONE OR REPAIRED.

There are no mysteries.

Some auditors have got me feeling like I'm trying to teach them to chew soft bread!

L. RON HUBBARD Founder

LRH:nt.rd.dr Copyright © 1971, 1974, 1978 by L. Ron Hubbard ALL RIGHTS RESERVED

HUBBARD COMMUNICATIONS OFFICE Saint Hill Manor, East Grinstead, Sussex

	HCO BULLETIN OF 17 DECEMBER 1971RB
Remimeo	(HCOB 2 December 1970 Revised)
Int RD	REVISED 30 MARCH 1974
Chksht	RE-REVISED 24 SEPTEMBER 1978
Chkshts	(Revisions in this type style)

(Ellipses indicate deletions)

Interiorization Rundown Series 15 C/S Series 23RB

INTERIORIZATION SUMMARY

Int Rundowns can be hugely successful, but also INTERIORIZATION CAN BE BADLY MISRUN.

The following *references* cover *the subject of* interiorization/exteriorization:

Interiorization Handling Simplified Int RD Series 2 Exteriorization and High TA, The Interiorization Rundown Revised Int RD Series 3 Interiorization Intensive; 2-Way Comm Int RD Series 4 Urgent Important The End of Endless Int Repair Rundown Int RD Series 5 Quad Commands for Int Buttons Int RD Series 6 Auditing Past Exterior Int RD Series 7 Blows—Auditing Past Exterior Int RD Series 8 Interiorization Rundown Musts Int RD Series 9 Exteriorization HCOB 13 Jan 71R Int RD Series 9 Exteriorization HCOB 16 Dec 71RB Int RD Series 10, C/S Series 35RB Interiorization Errors HCOB 24 Sep 71R Int RD Series 11 Interiorization Rundown Correction Drill: Date to Blow/Locate to Blow Int RD Series 12 Int Rundown Correction List Revised HCOB 24 Sep 78 11 Int RD Series 13 Preassessment, AESPs and Int HCOB 25 Sep 78 11 Int RD Series 14 Starrate Checkouts for Interiorization Rundown Int RD Series 23RB Interiorization Summary Int RD Series 16, C/S Series 23RB Interiorization Summary Int RD Series 16, C/S Series 102 C/S Checklist of Int Errors	HCOB 4 Oct 78	Int RD Series 1
HCOB 4 Jan 71R Int RD Series 2 Exteriorization and High TA, The Interiorization Rundown Revised Int RD Series 3 Interiorization Intensive; 2-Way Comm Int RD Series 4 Urgent Important The End of Endless Int Repair Rundown Int RD Series 5 Quad Commands for Int Buttons Int RD Series 6 Auditing Past Exterior Int RD Series 7 Blows—Auditing Past Exterior Int RD Series 8 Interiorization Rundown Musts Int RD Series 9 Exteriorization HCOB 13 Jan 71R Int RD Series 10, C/S Series 35RB Interiorization Errors Int RD Series 11 Interiorization Rundown Correction Drill: Date to Blow/Locate to Blow HCOB 24 Sep 78 11 Int RD Series 12 Int RD Series 13 Preassessment, AESPs and Int HCOB 17 Dec 71RB Int RD Series 15, C/S Series 23RB Interiorization Summary HCOB 16 Oct 78 11 Int RD Series 16, C/S Series 102		Interiorization Handling Simplified
The Interiorization Rundown Revised Int RD Series 3 Interiorization Intensive; 2-Way Comm Int RD Series 4 Urgent Important The End of Endless Int Repair Rundown Int RD Series 5 Quad Commands for Int Buttons Int RD Series 6 Auditing Past Exterior Int RD Series 7 Blows—Auditing Past Exterior Int RD Series 8 Interiorization Rundown Musts Int RD Series 9 Exteriorization Int RD Series 9 Exteriorization Int RD Series 10, C/S Series 35RB Interiorization Errors Int RD Series 11 Interiorization Rundown Correction Drill: Date to Blow/Locate to Blow Int RD Series 12 Int RD Series 13 Preassessment, AESPs and Int Int RD Series 23RB Interiorization Rundown HCOB 17 Dec 71RB Int RD Series 15, C/S Series 23RB Interiorization Summary Int RD Series 10, C/S Series 23RB Interiorization Rundown Correction Drill: Date to Blow/Locate to Blow Int RD Series 13 Int RD Series 13 Int RD Series 13 Int RD Series 14 Starrate Checkouts for Interiorization Rundown Int RD Series 15, C/S Series 23RB Interiorization Summary Int RD Series 16, C/S Series 102	HCOB 4 Jan 71R	Int RD Series 2
HCOB 30 May 70R Int RD Series 3 Interiorization Intensive; 2-Way Comm HCOB 24 Sep 78 1 Int RD Series 4 Urgent Important The End of Endless Int Repair Rundown HCOB 25 Sep 78 1 Int RD Series 5 Quad Commands for Int Buttons HCOB 11 Apr 70R Int RD Series 6 Auditing Past Exterior HCOB 6 May 70R Int RD Series 7 Blows—Auditing Past Exterior HCOB 20 Aug 70R Int RD Series 8 Interiorization Rundown Musts HCOB 13 Jan 71R Int RD Series 9 Exteriorization HCOB 16 Dec 71RB Int RD Series 10, C/S Series 35RB Interiorization Errors HCOB 24 Sep 71R Int RD Series 11 Interiorization Rundown Correction Drill: Date to Blow/Locate to Blow HCOB 29 Oct 71RA Int RD Series 12 Int RUND Series 13 Preassessment, AESPs and Int HCOB 25 Sep 78 11 Int RD Series 14 Starrate Checkouts for Interiorization Rundown HCOB 17 Dec 71RB Int RD Series 15, C/S Series 23RB Interiorization Summary HCOB 16 Oct 78 11 Int RD Series 16, C/S Series 102		Exteriorization and High TA,
Interiorization Intensive; 2-Way Comm HCOB 24 Sep 78 1 Int RD Series 4 Urgent Important The End of Endless Int Repair Rundown HCOB 25 Sep 78 1 Int RD Series 5 Quad Commands for Int Buttons HCOB 11 Apr 70R Int RD Series 6 Auditing Past Exterior HCOB 6 May 70R Int RD Series 7 Blows—Auditing Past Exterior HCOB 20 Aug 70R Int RD Series 8 Interiorization Rundown Musts HCOB 13 Jan 71R Int RD Series 9 Exteriorization HCOB 16 Dec 71RB Int RD Series 10, C/S Series 35RB Interiorization Errors HCOB 24 Sep 71R Int RD Series 11 Interiorization Rundown Correction Drill: Date to Blow/Locate to Blow HCOB 29 Oct 71RA Int RD Series 12 Int RD Series 12 Int Rundown Correction List Revised HCOB 24 Sep 78 11 Int RD Series 13 Preassessment, AESPs and Int HCOB 25 Sep 78 11 Int RD Series 14 Starrate Checkouts for Interiorization Rundown HCOB 17 Dec 71RB Int RD Series 15, C/S Series 23RB Interiorization Summary HCOB 16 Oct 78 11 Int RD Series 16, C/S Series 102		The Interiorization Rundown Revised
HCOB 24 Sep 78 1 Int RD Series 4 Urgent Important The End of Endless Int Repair Rundown Int RD Series 5 Quad Commands for Int Buttons Int RD Series 6 Auditing Past Exterior HCOB 6 May 70R Int RD Series 7 Blows—Auditing Past Exterior HCOB 20 Aug 70R Int RD Series 8 Interiorization Rundown Musts HCOB 13 Jan 71R Int RD Series 9 Exteriorization HCOB 16 Dec 71RB Int RD Series 10, C/S Series 35RB Interiorization Errors HCOB 24 Sep 71R Int RD Series 11 Interiorization Rundown Correction Drill: Date to Blow/Locate to Blow HCOB 29 Oct 71RA Int RD Series 12 Int Rundown Correction List Revised HCOB 24 Sep 78 11 Int RD Series 13 Preassessment, AESPs and Int HCOB 25 Sep 78 11 Int RD Series 14 Starrate Checkouts for Interiorization Rundown HCOB 17 Dec 71RB Int RD Series 15, C/S Series 23RB Interiorization Summary HCOB 16 Oct 78 11 Int RD Series 16, C/S Series 102	HCOB 30 May 70R	Int RD Series 3
HCOB 24 Sep 78 1 Int RD Series 4 Urgent Important The End of Endless Int Repair Rundown Int RD Series 5 Quad Commands for Int Buttons Int RD Series 6 Auditing Past Exterior HCOB 6 May 70R Int RD Series 7 Blows—Auditing Past Exterior HCOB 20 Aug 70R Int RD Series 8 Interiorization Rundown Musts HCOB 13 Jan 71R Int RD Series 9 Exteriorization HCOB 16 Dec 71RB Int RD Series 10, C/S Series 35RB Interiorization Errors HCOB 24 Sep 71R Int RD Series 11 Interiorization Rundown Correction Drill: Date to Blow/Locate to Blow HCOB 29 Oct 71RA Int RD Series 12 Int Rundown Correction List Revised HCOB 24 Sep 78 11 Int RD Series 13 Preassessment, AESPs and Int HCOB 25 Sep 78 11 Int RD Series 14 Starrate Checkouts for Interiorization Rundown HCOB 17 Dec 71RB Int RD Series 15, C/S Series 23RB Interiorization Summary HCOB 16 Oct 78 11 Int RD Series 16, C/S Series 102	•	Interiorization Intensive; 2-Way Comm
The End of Endless Int Repair Rundown HCOB 25 Sep 78 1 Int RD Series 5 Quad Commands for Int Buttons Int RD Series 6 Auditing Past Exterior HCOB 6 May 70R Int RD Series 7 Blows—Auditing Past Exterior HCOB 20 Aug 70R Int RD Series 8 Interiorization Rundown Musts HCOB 13 Jan 71R Int RD Series 9 Exteriorization HCOB 16 Dec 71RB Int RD Series 10, C/S Series 35RB Interiorization Errors HCOB 24 Sep 71R Int RD Series 11 Interiorization Rundown Correction Drill: Date to Blow/Locate to Blow HCOB 29 Oct 71RA Int RD Series 12 Int Rundown Correction List Revised HCOB 24 Sep 78 11 Int RD Series 13 Preassessment, AESPs and Int HCOB 25 Sep 78 11 Int RD Series 14 Starrate Checkouts for Interiorization Rundown HCOB 17 Dec 71RB Int RD Series 15, C/S Series 23RB Interiorization Summary HCOB 16 Oct 78 11 Int RD Series 16, C/S Series 102	HCOB 24 Sep 78 1	
HCOB 25 Sep 78 1 Int RD Series 5 Quad Commands for Int Buttons Int RD Series 6 Auditing Past Exterior Int RD Series 7 Blows—Auditing Past Exterior Int RD Series 8 Interiorization Rundown Musts Int RD Series 9 Exteriorization Int RD Series 10, C/S Series 35RB Interiorization Errors Int RD Series 11 Interiorization Rundown Correction Drill: Date to Blow/Locate to Blow HCOB 24 Sep 78 11 Int RD Series 13 Preassessment, AESPs and Int Int RD Series 14 Starrate Checkouts for Interiorization Rundown HCOB 17 Dec 71RB Int RD Series 15, C/S Series 23RB Interiorization Summary HCOB 16 Oct 78 11 Int RD Series 16, C/S Series 102	1	
Quad Commands for Int Buttons Int RD Series 6 Auditing Past Exterior Int RD Series 7 Blows—Auditing Past Exterior Int RD Series 8 Interiorization Rundown Musts Int RD Series 9 Exteriorization Int RD Series 10, C/S Series 35RB Interiorization Errors Int RD Series 11 Interiorization Rundown Correction Drill: Date to Blow/Locate to Blow Int RD Series 12 Int RD Series 13 Preassessment, AESPs and Int Int RD Series 14 Starrate Checkouts for Interiorization Rundown Int RD Series 15, C/S Series 23RB Interiorization Summary Int RD Series 16, C/S Series 102	HCOB 25 Sep 78 1	<u>-</u>
HCOB 11 Apr 70R Int RD Series 6 Auditing Past Exterior Int RD Series 7 Blows—Auditing Past Exterior HCOB 20 Aug 70R Int RD Series 8 Interiorization Rundown Musts HCOB 13 Jan 71R Int RD Series 9 Exteriorization HCOB 16 Dec 71RB Int RD Series 10, C/S Series 35RB Interiorization Errors HCOB 24 Sep 71R Int RD Series 11 Interiorization Rundown Correction Drill: Date to Blow/Locate to Blow HCOB 29 Oct 71RA Int RD Series 12 Int RUNdown Correction List Revised HCOB 24 Sep 78 11 Int RD Series 13 Preassessment, AESPs and Int HCOB 25 Sep 78 11 Int RD Series 14 Starrate Checkouts for Interiorization Rundown HCOB 17 Dec 71RB Int RD Series 15, C/S Series 23RB Interiorization Summary HCOB 16 Oct 78 11 Int RD Series 16, C/S Series 102	1	Ouad Commands for Int Buttons
Auditing Past Exterior Int RD Series 7 Blows—Auditing Past Exterior HCOB 20 Aug 70R Int RD Series 8 Interiorization Rundown Musts HCOB 13 Jan 71R Int RD Series 9 Exteriorization HCOB 16 Dec 71RB Int RD Series 10, C/S Series 35RB Interiorization Errors HCOB 24 Sep 71R Int RD Series 11 Interiorization Rundown Correction Drill: Date to Blow/Locate to Blow HCOB 29 Oct 71RA Int RD Series 12 Int Rundown Correction List Revised HCOB 24 Sep 78 11 Int RD Series 13 Preassessment, AESPs and Int HCOB 25 Sep 78 11 Int RD Series 14 Starrate Checkouts for Interiorization Rundown HCOB 17 Dec 71RB Int RD Series 15, C/S Series 23RB Interiorization Summary HCOB 16 Oct 78 11 Int RD Series 16, C/S Series 102	HCOB 11 Apr 70R	•
HCOB 6 May 70R Int RD Series 7 Blows—Auditing Past Exterior Int RD Series 8 Interiorization Rundown Musts HCOB 13 Jan 71R Int RD Series 9 Exteriorization HCOB 16 Dec 71RB Int RD Series 10, C/S Series 35RB Interiorization Errors HCOB 24 Sep 71R Int RD Series 11 Interiorization Rundown Correction Drill: Date to Blow/Locate to Blow HCOB 29 Oct 71RA Int RD Series 12 Int RD Series 12 Int Rundown Correction List Revised HCOB 24 Sep 78 11 Int RD Series 13 Preassessment, AESPs and Int HCOB 25 Sep 78 11 Int RD Series 14 Starrate Checkouts for Interiorization Rundown HCOB 17 Dec 71RB Int RD Series 15, C/S Series 23RB Interiorization Summary HCOB 16 Oct 78 11 Int RD Series 16, C/S Series 102	•	Auditing Past Exterior
HCOB 20 Aug 70R Int RD Series 8 Interiorization Rundown Musts HCOB 13 Jan 71R Int RD Series 9 Exteriorization HCOB 16 Dec 71RB Int RD Series 10, C/S Series 35RB Interiorization Errors HCOB 24 Sep 71R Int RD Series 11 Interiorization Rundown Correction Drill: Date to Blow/Locate to Blow HCOB 29 Oct 71RA Int RD Series 12 Int Rundown Correction List Revised HCOB 24 Sep 78 11 Int RD Series 13 Preassessment, AESPs and Int HCOB 25 Sep 78 11 Int RD Series 14 Starrate Checkouts for Interiorization Rundown HCOB 17 Dec 71RB Int RD Series 15, C/S Series 23RB Interiorization Summary HCOB 16 Oct 78 11 Int RD Series 16, C/S Series 102	HCOB 6 May 70R	
Interiorization Rundown Musts HCOB 13 Jan 71R Int RD Series 9 Exteriorization HCOB 16 Dec 71RB Int RD Series 10, C/S Series 35RB Interiorization Errors HCOB 24 Sep 71R Int RD Series 11 Interiorization Rundown Correction Drill: Date to Blow/Locate to Blow HCOB 29 Oct 71RA Int RD Series 12 Int Rundown Correction List Revised HCOB 24 Sep 78 11 Int RD Series 13 Preassessment, AESPs and Int HCOB 25 Sep 78 11 Int RD Series 14 Starrate Checkouts for Interiorization Rundown HCOB 17 Dec 71RB Int RD Series 15, C/S Series 23RB Interiorization Summary HCOB 16 Oct 78 11 Int RD Series 16, C/S Series 102	Ž	Blows—Auditing Past Exterior
HCOB 13 Jan 71R Int RD Series 9 Exteriorization HCOB 16 Dec 71RB Int RD Series 10, C/S Series 35RB Interiorization Errors HCOB 24 Sep 71R Int RD Series 11 Interiorization Rundown Correction Drill: Date to Blow/Locate to Blow HCOB 29 Oct 71RA Int RD Series 12 Int Rundown Correction List Revised HCOB 24 Sep 78 11 Int RD Series 13 Preassessment, AESPs and Int HCOB 25 Sep 78 11 Int RD Series 14 Starrate Checkouts for Interiorization Rundown HCOB 17 Dec 71RB Int RD Series 15, C/S Series 23RB Interiorization Summary HCOB 16 Oct 78 11 Int RD Series 16, C/S Series 102	HCOB 20 Aug 70R	Int RD Series 8
Exteriorization HCOB 16 Dec 71RB Int RD Series 10, C/S Series 35RB Interiorization Errors HCOB 24 Sep 71R Int RD Series 11 Interiorization Rundown Correction Drill: Date to Blow/Locate to Blow HCOB 29 Oct 71RA Int RD Series 12 Int Rundown Correction List Revised HCOB 24 Sep 78 11 Int RD Series 13 Preassessment, AESPs and Int HCOB 25 Sep 78 11 Int RD Series 14 Starrate Checkouts for Interiorization Rundown HCOB 17 Dec 71RB Int RD Series 15, C/S Series 23RB Interiorization Summary HCOB 16 Oct 78 11 Int RD Series 16, C/S Series 102		Interiorization Rundown Musts
HCOB 16 Dec 71RB Int RD Series 10, C/S Series 35RB Interiorization Errors HCOB 24 Sep 71R Int RD Series 11 Interiorization Rundown Correction Drill: Date to Blow/Locate to Blow HCOB 29 Oct 71RA Int RD Series 12 Int Rundown Correction List Revised HCOB 24 Sep 78 11 Int RD Series 13 Preassessment, AESPs and Int HCOB 25 Sep 78 11 Int RD Series 14 Starrate Checkouts for Interiorization Rundown HCOB 17 Dec 71RB Int RD Series 15, C/S Series 23RB Interiorization Summary HCOB 16 Oct 78 11 Int RD Series 16, C/S Series 102	HCOB 13 Jan 71R	Int RD Series 9
HCOB 24 Sep 71R Interiorization Errors Int RD Series 11 Interiorization Rundown Correction Drill: Date to Blow/Locate to Blow HCOB 29 Oct 71RA Int RD Series 12 Int Rundown Correction List Revised HCOB 24 Sep 78 11 Int RD Series 13 Preassessment, AESPs and Int HCOB 25 Sep 78 11 Int RD Series 14 Starrate Checkouts for Interiorization Rundown HCOB 17 Dec 71RB Int RD Series 15, C/S Series 23RB Interiorization Summary HCOB 16 Oct 78 11 Int RD Series 16, C/S Series 102		Exteriorization
HCOB 24 Sep 71R Int RD Series 11 Interiorization Rundown Correction Drill: Date to Blow/Locate to Blow HCOB 29 Oct 71RA Int RD Series 12 Int Rundown Correction List Revised HCOB 24 Sep 78 11 Int RD Series 13 Preassessment, AESPs and Int HCOB 25 Sep 78 11 Int RD Series 14 Starrate Checkouts for Interiorization Rundown HCOB 17 Dec 71RB Int RD Series 15, C/S Series 23RB Interiorization Summary HCOB 16 Oct 78 11 Int RD Series 16, C/S Series 102	HCOB 16 Dec 71RB	Int RD Series 10, C/S Series 35RB
Interiorization Rundown Correction Drill: Date to Blow/Locate to Blow HCOB 29 Oct 71RA Int RD Series 12 Int Rundown Correction List Revised HCOB 24 Sep 78 11 Int RD Series 13 Preassessment, AESPs and Int HCOB 25 Sep 78 11 Int RD Series 14 Starrate Checkouts for Interiorization Rundown HCOB 17 Dec 71RB Int RD Series 15, C/S Series 23RB Interiorization Summary HCOB 16 Oct 78 11 Int RD Series 16, C/S Series 102		Interiorization Errors
HCOB 29 Oct 71RA Int RD Series 12 Int Rundown Correction List Revised HCOB 24 Sep 78 11 Int RD Series 13 Preassessment, AESPs and Int HCOB 25 Sep 78 11 Int RD Series 14 Starrate Checkouts for Interiorization Rundown HCOB 17 Dec 71RB Int RD Series 15, C/S Series 23RB Interiorization Summary HCOB 16 Oct 78 11 Int RD Series 16, C/S Series 102	HCOB 24 Sep 71R	Int RD Series 11
HCOB 29 Oct 71RA Int RD Series 12 Int Rundown Correction List Revised HCOB 24 Sep 78 11 Int RD Series 13 Preassessment, AESPs and Int HCOB 25 Sep 78 11 Int RD Series 14 Starrate Checkouts for Interiorization Rundown HCOB 17 Dec 71RB Int RD Series 15, C/S Series 23RB Interiorization Summary HCOB 16 Oct 78 11 Int RD Series 16, C/S Series 102		Interiorization Rundown Correction
HCOB 24 Sep 78 11 Int Rundown Correction List Revised Int RD Series 13 Preassessment, AESPs and Int HCOB 25 Sep 78 11 Int RD Series 14 Starrate Checkouts for Interiorization Rundown HCOB 17 Dec 71RB Int RD Series 15, C/S Series 23RB Interiorization Summary HCOB 16 Oct 78 11 Int RD Series 16, C/S Series 102		Drill: Date to Blow/Locate to Blow
HCOB 24 Sep 78 11 Int RD Series 13 Preassessment, AESPs and Int HCOB 25 Sep 78 11 Int RD Series 14 Starrate Checkouts for Interiorization Rundown HCOB 17 Dec 71RB Int RD Series 15, C/S Series 23RB Interiorization Summary HCOB 16 Oct 78 11 Int RD Series 16, C/S Series 102	HCOB 29 Oct 71RA	Int RD Series 12
Preassessment, AESPs and Int HCOB 25 Sep 78 11 Int RD Series 14 Starrate Checkouts for Interiorization Rundown HCOB 17 Dec 71RB Int RD Series 15, C/S Series 23RB Interiorization Summary HCOB 16 Oct 78 11 Int RD Series 16, C/S Series 102		Int Rundown Correction List Revised
HCOB 25 Sep 78 11 Int RD Series 14 Starrate Checkouts for Interiorization Rundown HCOB 17 Dec 71RB Int RD Series 15, C/S Series 23RB Interiorization Summary HCOB 16 Oct 78 11 Int RD Series 16, C/S Series 102	HCOB 24 Sep 78 11	Int RD Series 13
Starrate Checkouts for Interiorization Rundown HCOB 17 Dec 71RB Int RD Series 15, C/S Series 23RB Interiorization Summary HCOB 16 Oct 78 11 Int RD Series 16, C/S Series 102		Preassessment, AESPs and Int
HCOB 17 Dec 71RB Int RD Series 15, C/S Series 23RB Interiorization Summary HCOB 16 Oct 78 11 Int RD Series 16, C/S Series 102	HCOB 25 Sep 78 11	Int RD Series 14
Interiorization Summary HCOB 16 Oct 78 11 Int RD Series 16, C/S Series 102		
HCOB 16 Oct 78 11 Int RD Series 16, C/S Series 102	HCOB 17 Dec 71RB	
C/S Checklist of Int Errors	HCOB 16 Oct 78 11	
		C/S Checklist of Int Errors

HCOB 26 Jun 78RA New Era Dianetics Series 6RA

Issue II Urgent, Important, Routine 3RA, Engram Running

By Chains

BTB 12 Jan 75 Quads Reinstated HCOB 4 Apr 71-1RB C/S Series 32RA-1RB

Use of Quad Dianetics

HCOB 21 Apr 70 2-Way Comm C/Ses

HCOB 3 Jul 70 C/S Series 14

Two-Way Comm

HCOB 17 Mar 74 TWC Checksheets, TWC, Using Wrong Questions

The examination of Interiorization Rundowns done in the field discloses that some auditors engaged in running it have not been fully checked out on it. HCO PL 26 Aug 1965 gives the correct way to do a starrate checkout. Clay demos must also be correctly done. These are covered in HCOB 11 Oct 1967 and HCOB 10 Dec 1970/.

These HCOBs on starrates and clay demos, the Int RD Series, the above-listed issues on R3RA, Engram Running by Chains (New Era Dianetics Series 6RA), 2-Way Comm Sessions, and Quads, make the necessary pack for checking out an auditor before letting him near an Int Rundown. And all interiorization materials as above MUST BE CHECKED OUT STARRATE AND IN CLAY before a C/S permits one of his auditors to run it on a pc.

UNNECESSARY

The Int buttons MUST be assessed before clearing, and then any reading button cleared before it is run. The auditor must ensure that if a button read on an MU it is first cleared, then reassessed for read. If one or more of the buttons is validly reading, one does an Int Rundown per HCOB 4 Jan 71R, Int RD Series 2, Exteriorization and High TA, The Int Rundown Revised.

If there aren't any reads, even after Suppress, Invalidate, Misunderstood, and False have been applied to the Int button list, one does NOT do an Int Rundown on the pc as it is unnecessary and classifies as "running an unreading item."

When this test is omitted you get an unnecessary Int RD being done on a pc.

This would eventually have to be repaired.

FLUBBED R3RA

When the auditor does not do flubless auditing, errors occur in the auditing itself. These will hang up an $Int\ RD$.

QUADS OR TRIPLES

DO NOT RUN A PC ON FLOW ZERO FOR THE FIRST TIME ON INT. A TRIPLE PC CAN BE QUADED <u>AFTER</u> INT HANDLING IS COMPLETE, BUT IT IS NEVER DONE ON INT HANDLING OR INT REPAIR. (Ref: HCOB 4 Jan 71R.)

OVERRUN

It *usually* happens that an Int *RD* is overrun. The EP is reached on F2, let us say. The auditor keeps on going past the win.

This will hang up the rundown.

One of the ways an overrun occurs is the pc goes exterior during it. Yet the auditor keeps on.

Another way is pc has a big cog, big win. Auditor keeps going on with the RD. (HCOB 24 Sep 71R, Rev. 24.9.7B, Int RD Series 11, Urgent, Interiorization Rundown—Correction Drill: Date to Blow/Locate to Blow.)

Also see HCOB 24 Sep 781, Urgent Important, The End of Endless Int Repair RD.

REPAIR OF INT

If even years after an Int RD the pc has a high TA or a low TA, then Int trouble is at once suspected and the original Int RD and any repair of it is suspect and must be handled. (HCOB 16 Dec FORD, C/S Series 35RB, Int RD Series 10, Interiorization Errors.)

The Int RD Correction List Revised (HCOB 29 Oct BRA) has been designed to straighten out Int RDs. L3RF handles the Dianetic errors. Where Int Correction Lists have been done and the pc still has headaches or other Int troubles a thorough FES must be done FIRST on any Int repairs and the Int RD itself BEFORE another correction list or other action is ordered.

Isolate any errors and get them cleaned up by an auditor who can read a meter and run and repair Dianetics standards

With any errors cleaned off the line, if Int troubles persist the C/S orders The End of Endless Int Repair RD (HCOB 24 Sep 781, Int RD Series 4). (HCOB 16 Dec ORB, C/S Series 35RB, Int RD Series 10, Interiorization Errors.)

TWO-WAY COMM

There is a two-way comm step that follows a day or so after an Interiorization Rundown.

An auditor doing this step, preferably the same auditor, MUST BE CHECKED OUT ON TWO-WAY COMM.

No C/S should permit any auditor to do any 2-way comm until the auditor has been checked out on:

HCOB 21 Apr 70, 2-Way Comm C/Ses HCOB 3 July 70, C/S Series 14, C/Sing Two-Way Comm HCOB 17 Mar 74, TWC Checksheets, TWC, Using Wrong Questions

and has been drilled on two-way comm until he can do it correctly and comfortably.

PREASSESSMENTS. AESPs NOT USED ON INT

The Int Rundown and its repair do NOT include the use of New Era Dianetics preassessment (nor any form of AESPs).

The rule is: WHEN HANDLING INT YOU ADDRESS ONLY INT, NOTHING ELSE. DO NOT RUN PREASSESSMENT OR AESPs ON INT. (HCOB 24 Sep 7811, Int RD Series 13, Preassessment, AESPs and Int.)

C/SING INT

The correcting of an Interiorization Rundown is far harder than making sure that auditors can do the usual in the first place.

Nearly all a C/S's hard work comes from auditors not well trained on courses (indifferent courses) and failing to check auditors out well on the materials *before* permitting them to deliver a new rundown.

The correction of Int is hard since until it is complete, other auditing is inadvisable. One however, gets the Int Rundown done.

The End of Endless Int Repair Rundown has vastly simplified the handling of Int repair. (Ref: HCOB 24 Sep 78 I, Int RD Series 4, Urgent Important The End of Endless Int Repair Rundown.)

INT IS A REMEDY

The Int RD is a simple and precise REMEDY which stabilizes a pc after exteriorizing and permits him to be further audited.

When a pc exteriorizes in session it is the end phenomena for that process or action. One gently ends off in any case. If the pc has not had an Interiorization Rundown, it is vital, in his next session, to check Int (per HCOB 24 Sep OR, Rev. 24 Sep 78, Int RD Series 11, Urgent, Interiorization Rundown Correction Drill: Date to Blow/Locate to Blow) as the first action. All manner of physical and emotional upsets can result, including a high TA, if this step is omitted.

INT MUST BE CHECKED AS THE NEXT ACTION AFTER THE FACT OF THE PC'S FIRST EXTERIORIZATION.

No other auditing is to be done before Int is handled fully or proves to be uncharged upon checking.

One reason unnecessary Int RDs get done is that the Registrar sells one. That makes the Reg a C/S. So the C/S and auditor run it.

Maybe it wasn't needed.

So if it wasn't needed it will eventually have to be repaired. (HCOB 24 Sep 71R, Rev. 24 Sep 78, Int RD Series 11, Urgent, Interiorization Rundown Correction Drill: Date to Blow/Locate to Blow). (Repair with an Int RD Correction List Revised HCOB 29 Oct 1971RA and/or an End of Endless Int Repair RD, HCOB 24 Sep 78 I, Int RD Series 4.

The Interiorization Rundown is a REMEDY designed to permit the pc to be further audited after he has gone exterior.

In the case of Dianetic Clears or Son Clears and OTs, as they are not to be audited on Dianetics, the REMEDY would be the End of Endless Int Repair RD.

The Int Rundown is NOT to be sold or passed off as a method of exteriorizing a pc. *Nor is the End of Endless Int Repair Rundown*. This is very important.

It is general auditing on usual Dianetics and Scientology actions that brings about Exteriorization .

When the pc goes or is found to be exterior and Int proves to be charged on checking one then orders the Interiorization Rundown. Otherwise the TA will misbehave.

The rundown is a REMEDY USED AFTER EXTERIORIZATION HAS OCCURRED BY REASON OF GENERAL AUDITING.

Anxiety *to get* exterior will prompt a pc to buy and a Registrar to sell an Interiorization Rundown. It is in effect just more auditing as far as the Registrar is concerned. When a pc has gone exterior the Registrar can insist on his buying enough hours for the remedy.

The Int Rundown stabilizes the exteriorization and makes it possible to audit the pc further.

DISABILITY

If an auditor can't smoothly audit a rundown as simple as an Int Rundown, then he is exposed as being unable to run standard Dianetics and should be cleared of his misunderstoods and overts and retrained.

The only real trouble one gets into on an Int Rundown stems from the inability of the auditor to run a smooth, good TRed R3RA session. Pcs are not hard to run on it.

C/S WINS

A C/S cannot win at all if he is continually having to make up for flubby auditing by the auditor.

Therefore the C/S must be very sure his auditors are fully checked out on things they are to run before running them.

If there is no Qual Staff Training Officer or no cramming, a C/S can fully afford to do the training and cramming himself. Otherwise he will lose far more than that time in C/Sing for auditors not checked out.

By the skill of his auditors you know the C/S. Not by his unusual solutions after flubs.

The Int Rundown is too easy to do to have any trouble—the trouble comes when the auditors are not checked out beforehand, starrate and in clay on new things they are to run.

L. RON HUBBARD Founder

(Updated with recent LRH data by order of L. Ron Hubbard by Training & Services Bureau)

Re-revised by L. RON HUBBARD Founder

LRH:MH:ntm.jk Copyright © 1970, 1971, 1974, 1978 by L. Ron Hubbard ALL RIGHTS RESERVED

HUBBARD COMMUNICATIONS OFFICE Saint Hill Manor, East Grinstead, Sussex

Remimeo

HCO BULLETIN OF 1 JANUARY 1972RB REVISED & REISSUED AS HCOB 20 NOVEMBER 1974 REVISED 10 FEBRUARY 1977 (Revisions in this type style)

> CANCELS BTB OF 1 JANUARY 1972R SAME TITLE

LIX HI-LO TA LIST REVISED

(Cancels earlier list HCOB 17 Feb 71 and 22 Feb 71 and 25 Feb 71 and 3 March 71 and 13 March 71 and 1 Jan 72.)

This assessment has been developed to detect all the reasons for high and low TA. There is nothing unusual about the processes necessary to handle these points. This is the full list and is used when a C/S Series 53RK has been done and the high or low TA persists.

Interiorization or a flubbed Interiorization R/D that must be run with WENT IN is the usual reason. Listing errors and out-rudiments are another reason.

The list is assessed Method 5. Handle the reads in the order given on HCOB 10 June 71, C/S Series 44R. Any reading questions must be carried to F/N by major action or 2-Way Comm. Can be taken to full F/Ning list.

Must be done by an auditor who can make a list read with cramming on TR1 and cramming on HCOBs 28 Feb 71 C/S Series 24, 9 June 71 C/S Series 41, 20 Dec 71 C/S Series 72, 15 June 72 C/S Series 80, 15 Oct 73 C/S Series 87, 20 Nov 73 C/S Series 89, 6 Dec 73 C/S Series 90 and *BTB* 16 June 71R Issue II (formerly HCOB 16 June 71R Issue II).

HI-LO TA ASSESSMENT

1A.	IS YOUR INT R/D UNFLAT? If the pc has had an Int R/D, do an Int R/D Correction List and handle the reads. (HCOB 29 Oct 71, Revised 14 May 74.) If the pc has never had an Int R/D, then give him a standard Int R/D providing you have checked out on the Int-Ext pack and have drilled the pro cedure.	
2A.	WAS YOUR INT R/D MESSED UP? Int R/D Correction List.	
3A.	IS YOUR INT R/D OVERRUN? Int R/D Correction List.	
4A.	HAVE YOU BEEN AUDITED OVER EXTERIOR? Int R/D Correction List or Int R/D.	
5A.	ARE YOU TRAPPED? Int R/D Correction List or Int R/D.	
6A.	YOU WENT IN. Int R/D Correction List or Int R/D.	

7A.	GO IN.	
	Int R/D Correction List or Int R/D.	
8A.	ARE YOU OUT AND CAN'T GET IN? Int R/D Correction List or Int R/D.	
9A.	ARE YOU IN AND CAN'T GET OUT? Int R/D Correction List or Int R/D.	
10A.	ARE YOU URGENTLY TRYING TO LEAVE? Int R/D Correction List or Int R/D.	
11A.	DO YOU WANT TO GET OUT? Int R/D Correction List or Int R/D.	
12A.	WERE YOU KICKED OUT OF SPACES? Int R/D Correction List or Int R/D.	
13A.	YOU CAN'T GO. Int R/D Correction List or Int R/D.	
14A.	HAVE YOU EVER INTERIORIZED INTO SOMETHING? Int R/D Correction List or Int R/D.	
15A.	HAVE YOU EVER GONE INTO SOMETHING? Int R/D Correction List or Int R/D.	
16A.	DO YOU WANT TO GO INTO SOMETHING? Int R/D Correction List or Int R/D.	
1B.	IS THERE A LIST ERROR? Do an L4BR on the earliest lists you can find that have not been corrected. Lacking these, do an L4BR in general. You can go over an L4BR several times handling each read to F/N until the whole L4BR gives nothing but F/Ns.	
2B.	HAS A LIST BEEN OVERLISTED? Find out which and handle with an L4BR.	
3B.	WERE YOU GIVEN A WRONG ITEM? L4BR and handle.	
4B.	ARE YOU UPSET WITH GIVING ITEMS TO THE AUDITOR? L4BR and handle.	
5B.	WERE YOU GIVEN A WRONG INDICATION? L4BR and handle.	
6B.	WERE YOU GIVEN A WRONG WHY? L4BR on the Why Finding. Get the correct Why.	
7B.	HAVE YOU BEEN GIVEN A WRONG PTS ITEM? L4BR on that PTS interview. Watch for earlier out PTS interviews and if they exist, L4BR the earliest one. Watch for earlier S&Ds and if out, correct the earliest of each kind with an L4BR.	
8B.	ARE YOU NOT SATISFIED WITH AN ITEM FOUND ON THE LIST? L4BR. Correct the list.	

9B.	HAVE READING ITEMS BEEN LEFT CHARGED UP?	
	L4BR and handle if L&N lists otherwise spot them and clean them by taking to F/N.	
10B.	HAVE YOU EVER BEEN GIVEN A WRONG DATE? Correct the date. L4BR if pc upset.	
11B.	HAVE YOU EVER BEEN GIVEN A WRONG LOCATION? Correct the location. L4BR if pc upset.	
12B.	HAVE YOU EVER FELT BAD AFTER A LISTING AND NULLING ACTION IN SESSION? Find what list and L4BR. Handle each session by finding the	
13B.	list and do an L4BR on that list. HAVE YOU EVER FELT BAD AFTER A WHY FINDING WAS DONE? L4BR on Why Finding.	
14B.	HAVE YOU EVER FELT BAD AFTER A PTS INTERVIEW? L4BR on the interview.	
15B.	HAVE YOU EVER FELT BAD AFTER A CRAMMING ACTION? L4BR on the cramming action.	
16B.	HAVE YOU LISTED TO YOURSELF OUT OF SESSION? L4BR on listing out of session.	
17B.	DID YOU EVER FEEL YOU WERE NOT GIVEN A CORRECT WHY? L4BR on the Why Finding.	
18B.	HAVE YOU EVER BEEN ASSIGNED A WRONG CONDITION? L4BR on being assigned wrong conditions.	
19B.	HAS ANYTHING IN LIFE ACTED LIKE AN OUT-LIST? L4BR what turns up.	
20B.	HAVE TWO-WAY COMM QUESTIONS EVER ACTED LIKE A LIST ACTION? L4BR.	
21B.	HAVE YOU EVER BEEN LABELLED A WHO INCORRECTLY? L4BR.	
22B.	HAVE YOU EXPERIENCED SOME OTHER TYPE OF BPC ON LISTING AND NULLING ACTIONS? L4BR.	
		
1C.	DO YOU HAVE AN ARC BREAK? ARCU CDEINR.	
2C.	HAVE YOU ARC BROKEN ANOTHER? ARCU CDEINR.	
3C.	HAVE OTHERS ARC BROKEN SOMEONE ELSE? ARCU CDEINR.	
4C.	HAVE YOU ARC BROKEN YOURSELF?	

ARCU CDEINR. 5C. DO YOU HAVE A PROBLEM? Itsa E/S to F/N. 6C. HAVE YOU GIVEN A PROBLEM TO ANOTHER? Itsa E/S to F/N. HAVE OTHERS GIVEN A PROBLEM TO SOMEONE ELSE? 7C. Itsa E/S to F/N. 8C. HAVE YOU GIVEN YOURSELF A PROBLEM? Itsa E/S to F/N. 9C. ARE YOU WITHHOLDING SOMETHING? Get what. 2WC E/S to F/N. 10C. IS ANOTHER WITHHOLDING SOMETHING FROM YOU? Get what. 2WC to F/N. ARE OTHERS WITHHOLDING SOMETHING FROM 11C. SOMEONE ELSE? Get what. 2WC to F/N. 12C. ARE YOU WITHHOLDING SOMETHING FROM YOURSELF? Get what. 2WC to F/N. 13C. HAVE YOU BEEN AUDITED OVER AN ARC BREAK? PROBLEM? WITHHOLD? Indicate it and handle E/S to F/N. HAVE YOU EVER HAD A SESSION ARC BREAK? ARCU CDEINR. 15C. HAVE YOU EVER ARC BROKEN ANOTHER IN SESSION? ARCU CDEINR. HAVE OTHERS EVER ARC BROKEN SOMEONE ELSE IN 16C. **SESSION?** ARCU CDEINR. 17C. HAVE YOU CAUSED YOURSELF TO HAVE A SESSION ARC BREAK? ADCH CDEIND

	ARCO CDERIK.	
18C.	HAVE YOU EVER HAD A PROBLEM WITH A SESSION? Itsa E/S to F/N.	
19C.	HAVE YOU CAUSED SOMEONE TO HAVE A PROBLEM WITH A SESSION? Itsa E/S to F/N.	
20C.	HAVE YOU CAUSED YOURSELF TO HAVE A PROBLEM WITH A SESSION? Itsa E/S to F/N.	
21C.	HAVE YOU WITHHELD ANYTHING IN A SESSION? Get what. 2WC E/S to F/N.	
	110	

22 <i>C</i> .	HAS ANOTHER WITHHELD FROM YOU IN A SESSION? Get what. 2WC E/S to F/N.	
23C.	HAVE OTHERS WITHHELD FROM SOMEONE ELSE IN A SESSION? Get What. 2WC E/S to F/N.	
24C.	HAVE YOU WITHHELD SOMETHING FROM YOURSELF IN SESSION? Get what. 2WC E/S to F/N.	
25C.	IN LIFE HAVE YOU HAD AN ARC BREAK? ARCU CDEINR.	
26C.	IN LIFE HAVE YOU ARC BROKEN ANOTHER? ARCU CDEINR.	
27C.	IN LIFE HAVE OTHERS ARC BROKEN SOMEONE ELSE? ARCU CDEINR.	
28C.	IN LIFE HAVE YOU ARC BROKEN YOURSELF? ARCU CDEINR.	
29C.	IN LIFE HAVE YOU HAD A PROBLEM? Itsa E/S to F/N.	
30C.	IN LIFE HAVE YOU GIVEN A PROBLEM TO SOMEONE ELSE? Itsa E/S to F/N.	
31C.	IN LIFE HAVE OTHERS GIVEN A PROBLEM TO SOMEONE ELSE? Itsa E/S to F/N.	
32C.	IN LIFE HAVE YOU GIVEN A PROBLEM TO YOURSELF? Itsa E/S to F/N.	
33C.	IN LIFE HAVE YOU HAD A WITHHOLD? Get what. 2WC to F/N.	
34C.	IN LIFE HAS ANOTHER WITHHELD SOMETHING FROM YOU? Get what. 2WC to F/N.	
35C.	IN LIFE HAVE OTHERS WITHHELD SOMETHING FROM SOMEONE ELSE? Get what. 2WC to F/N.	
36C.	IN LIFE HAVE YOU WITHHELD SOMETHING FROM YOURSELF? Get what. 2WC to F/N.	
37C.	DO YOU HAVE AN ARC BREAK OF LONG DURATION? ARCU CDEINR.	
38C.	HAS ANOTHER HAD AN ARC BREAK OF LONG DURATION WITH YOU? ARCU CDEINR.	
39C.	HAVE OTHERS HAD AN ARC BREAK OF LONG DURATION WITH SOMEONE ELSE? ARCU CDEINR.	

40C.	WITH YOURSELF? ARCU CDEINR.	
41C.	DO YOU HAVE A PROBLEM OF LONG DURATION? Itsa E/S to F/N.	
42C.	HAVE YOU GIVEN ANOTHER A PROBLEM OF LONG DURATION? Itsa E/S to F/N.	
43C.	HAVE OTHERS GIVEN SOMEONE ELSE A PROBLEM OF LONG DURATION? Itsa E/S to F/N.	
44C.	HAVE YOU GIVEN YOURSELF A PROBLEM OF LONG DURATION? Itsa E/S to F/N.	
45C.	DO YOU HAVE A WITHHOLD OF LONG DURATION? Get what. 2WC to F/N.	
46C.	HAS ANOTHER HAD A WITHHOLD FROM YOU OF LONG DURATION? Get what. 2WC to F/N.	
47C.	HAVE OTHERS HAD A WITHHOLD OF LONG DURATION FROM SOMEONE ELSE? Get what. 2WC to F/N.	
48C.	HAVE YOU HAD A WITHHOLD FROM YOURSELF OF LONG DURATION? Get what. 2WC to F/N.	
49C.	HAVE YOU EVER EXPERIENCED SOME OTHER SORT OF ARC BREAK? ARCU CDEINR.	
50C.	HAVE YOU EXPERIENCED SOME OTHER SORT OF PROBLEM? Itsa E/S to F/N.	
51C.	IS THERE ANYTHING ELSE YOU MAY HAVE WITHHELD? Get what. 2WC to F/N.	
52C.	HAVE YOU EVER NOT-ISED AN OUT-RUD? Get what and handle per above.	
53C.	HAVE YOU EVER SUPPRESSED AN OUT-RUD? Get what and handle per above.	
54C.	HAVE OUT-RUDS EVER BEEN INVALIDATED? Get what and handle.	
55C.	ARE THERE ANY UNDISCLOSED OUT-RUDS? Get what and handle.	
56C.	HAVE YOU EVER STUDIED OVER OUT-RUDS? Get what and handle.	
57C.	IS THERE SOME OTHER SORT OF WITHHOLD?	

	Get what and handle per above.	
58C.	Is THERE ANYTHING THAT YOU ARE NOT SAYING? Get what. 2WC to F/N.	
59C.	Is THERE ANYTHING YOU DON'T WANT TO SAY? Get what. 2Wc to F/N.	
60C.	Is THERE SOMETHING YOU DON'T LIKE? Get what. 2WC to F/N.	
61C.	ARE YOU PROTESTING ANYTHING? Itsa E/S to F/N.	
62C.	DO YOU FEEL SAD? Itsa E/S to F/N.	
63C.	DO YOU FEEL RUSHED? Itsa E/S to F/N.	
64C.	DO YOU FEEL TIRED? Itsa E/S to F/N.	
65C.	DO YOU FEEL UPSET? Itsa E/S to F/N.	
66C.	DO YOU FEEL LIKE YOU CAN'T GET IT? Get what. 2WC to F/N.	
67C.	HAS ANOTHER COMMITTED OVERTS ON YOU? Get what. 2Wc to F/N.	
68C.	HAVE YOU COMMITTED ANY OVERTS? Get what. 2Wc to F/N.	
69C.	HAVE OTHERS COMMITTED OVERTS ON OTHERS? Get what. 2WC to F/N.	
70C.		
71C.	ARE YOU NOT-ISING ANY OVERTS? Get what. 2WC to F/N.	
72C.		
73C.		
74C.	IS THERE SOMETHING YOU DON'T DARE SAY? Get what. 2WC to F/N.	
75C.	IS THERE A LIE? Get what. 2Wc to F/N.	
76C.		
77C.	DO YOU HAVE CONSIDERATIONS YOU DON'T DARE SAY? Get what. 2Wc to F/N.	

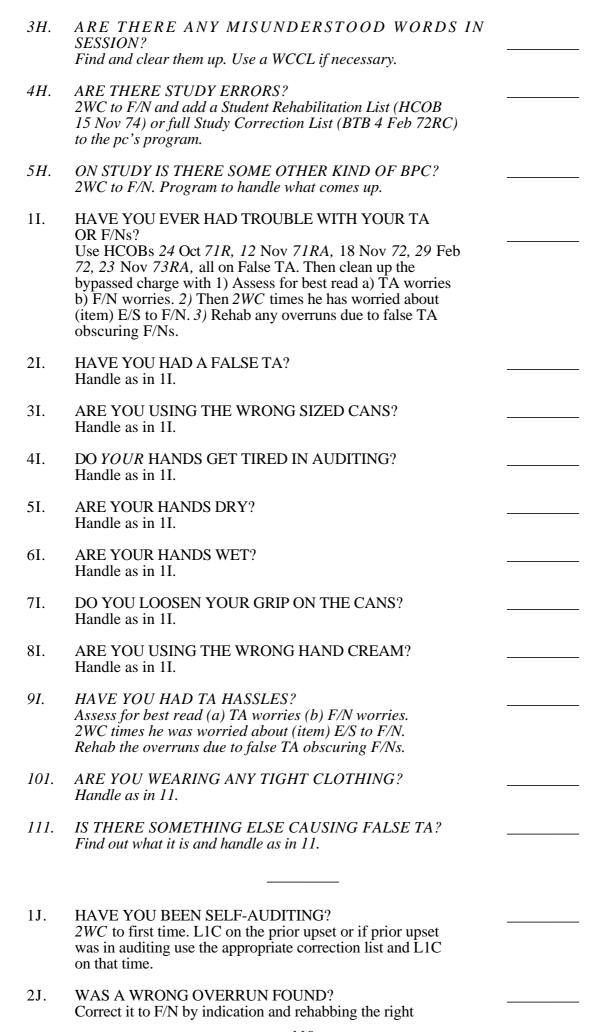
78C.	DO YOU HAVE OPINIONS YOU DON'T DARE SAY? Get what. 2Wc to F/N.	
79C.	ARE YOU HERE FOR UNDISCLOSED REASONS? Get what. 2Wc to F/N.	
80C.	DO YOU HAVE UNDISCLOSED PROBLEMS? Itsa E/S to F/N.	
81C.	IS THERE SOMETHING YOU'RE NOT TELLING YOUR AUDITOR? Get what. 2Wc to F/N.	
82C.	Is YOUR ATTENTION NOT ON YOUR CASE IN SESSION? 2Wc to F/N.	
83C.	DO YOU FEEL AFRAID TO BE AUDITED? 2Wc to F/N.	
84C.	ARE YOU AFRAID SOMETHING WILL BE FOUND OUT ABOUT YOU? 2Wc to F/N.	
85C.	ARE YOU WITHHOLDING YOUR ACTUAL CASE STATE? 2Wc to F/N.	
86C.	ARE YOU NOT TELLING YOUR AUDITOR YOUR COGNITIONS? 2Wc to F/N.	
87C.	ARE YOU UNWILLING TO TALK TO THE AUDITOR? 2Wc to F/N.	
88C.	DO YOU HAVE DISAGREEMENTS? 2Wc to F/N.	
89C.	ARE YOU A WARE OF SOME OTHER SORT OF OUT-RUD? Get what and handle.	
90C.	HAS ANYONE EVER TOLD YOU YOU HAD AN ARC BREAK WHEN YOU DIDN'T? Itsa E/S to F/N.	
91C.	HAS ANYONE EVER SAID YOU HAD A PROBLEM WHEN YOU DIDN'T? Itsa E/S to F/N.	
92C.	HAS ANYONE EVER SAID YOU HAD A WITHHOLD WHEN YOU DIDN'T? Itsa E/S to F/N.	
93C.	HAVE YOU EVER BEEN WRONGLY ACCUSED OF HAVING OVERTS? 2Wc to F/N.	
94C.	DO YOU FEEL YOU'RE REALLY DOING FINE? 2Wc to F/N.	
1D.	ARE YOU TAKING OR SMOKING DRUGS? 2WC to F/N. Rehab releases on each "drug" taken to F/N.	

	If pc has had a Drug R/D, do L3RD on it and handle. Program the pc for a Drug R/D or verification of it if it is incomplete or there are "no interest" items.	
2D.	DID YOU ONCE TAKE DRUGS? 2WC to F/N. Rehab releases on each drug to F/N. L3RD on Drug R/D if he had one. Program for Drug R/D or verification if incomplete.	
3D.	HAVE YOU TAKEN LSD? 2WC to F/N. Drug rehabs. L3RD on Drug R/D if he had one. Program for full Drug R/D or verification if unflat.	
4D.	HAVE YOU DRUNK ALCOHOL? 2WC to F/N. Drug/alcohol rehabs. L3RD on Drug R/D if he had one. Program for full Drug R/D or verification if unflat.	
5D.	HAVE YOU SMOKED POT? 2WC to F/N. Drug rehabs. L3RD on Drug R/D if he had one. Program for full Drug R/D or verification if unflat.	
6D.	ARE YOU TAKING MEDICINE? 2WC to F/N. Drug/medicine rehabs. L3RD on Drug R/D if he had one. Program for full Drug R/D or verification if unflat.	
7D.	DID YOU ONCE TAKE MEDICINE? 2WC to F/N. Drug/medicine rehabs. L3RD on Drug R/D if he had one. Program for full Drug R/D or verification if unflat.	
8D.	DO YOU WANT TO CONTINUE TO TAKE DRUGS? 2WC to F/N. Rehab releases on each "drug" taken to F/N. If pc has had a Drug R/D, do L3RD on it and handle. Program the pc for a Drug R/D or verification of it if it is incomplete or there are "no interest" items.	
9D.	DO YOU WANT TO CONTINUE TO SMOKE POT? Handle per above.	
10D.	DO YOU WANT TO CONTINUE TO DRINK ALCOHOL? Handle per above.	
11 D.	HAVE YOU TA KEN SOME DRUG NOT COVERED? 2WC to F/N. Rehab releases. If pc already had a Drug R/D, do L3RD on it and handle. Program the pc for a Drug R/D or verification of it if it is incomplete and run the new drug just found.	
12D.	IS YOUR DRUG R/D UNFLAT? 2WC to F/N. L3RD on Drug R/D. Program to flatten Drug R/D.	
13D.	WAS YOUR DRUG RUNDOWN OVERRUN? Date-Locate the flat point.	
14D.	WERE THERE ITEMS NOT RUN BECAUSE YOU WEREN'T INTERESTED? 2WC to F/N. L3RD on "your Drug R/D." Program to run the no interest items.	

15D.	IS THERE A DRUG THAT HAS BEEN MISSED? 2WC to F/N. Rehab releases. L3RD on "Drug R/D." Program to complete the Drug R/D.	
16D.	IS THERE SOME ALCOHOL THAT HAS BEEN MISSED? Handle per above.	
17D.	HAS A MEDICINE BEEN MISSED? Handle per above.	
18D.	IS THERE SOMETHING THAT ACTS LIKE A DRUG? Handle per above.	
19D.	PROCESS ON RECALLS?	
	2WC to F/N. Program to flatten the Recalls and L3RD on the Drug R/D.	
20D.	ON YOUR DRUG R/D IS THERE AN UNFLAT SECONDARY CHAIN? L3RD on the secondary chain. Then L3RD on your Drug R/D.	
21D.	ENGRAMS?	
	L3RD on unflat engrams on your Drug R/D.	
22D.	TRACK DRUG, MEDICINE OR ALCOHOL?	
	2WC to F/N. L3RD on Drug R/D. Program to finish the Drug R/D and run the missed drug, medicine or alcohol.	
23D.	ARE YOUR OBJECTIVES UNFLAT? 2WC to F/N. Program to flatten.	
24D.	WERE YOUR OBJECTIVES OVERRUN? Rehab the releases.	
25D.	DO YOU STILL FEEL THE SAME ABOUT DRUGS, MEDICINE OR ALCOHOL?	
	2WC to F/N. If pc has had a Drug R/D do an L3RD. Program to complete Drug Rundown or do one if never had.	
26D.	IS THERE NOTHING WRONG WITH YOUR DRUG R/D? 2WC to F/N.	
27D.	DO YOU FEEL LIKE YOUR DRUG RUNDOWN HAS BEEN OVERREPAIRED?	
1E.	Date-Locate flat point of repair of Drug R/D. IS THERE AN ENGRAM IN RESTIMULATION?	
IE.	Find out which and do L3RD and handle per its instructions.	
2E.	ARE THERE UNFLAT CHAINS? Find out what chains and L3RD on each.	
3E.	DO YOU HAVE A STUCK PICTURE? Indicate it. Do an L3RD on it. You can also unstick it by having him recall a time before it and recall a time after it. D/L if necessary. C/S can order Picture and Masses Remedy Dn done after this list is handled—if necessary.	
4E.	DO YOU HAVE PICTURES IN RESTIMULATION?	

L3RD	and handle. Pictures and Masses Remedy Dn.	
5E.	DO YOU HAVE MASSES IN RESTIMULATION? L3RD and handle. Pictures and Masses Remedy Dn.	
6E.	HAS THE SAME ENGRAM BEEN RUN TWICE? L3RD and handle.	
7E.	YOU CAN'T SEE ENGRAMS TOO WELL? Do L3RD Method 5 and handle. Program for L3RD Rundown if necessary.	
8E.	IS IT INVISIBLE? Spot the invisible field or picture. L3RD on it and handle.	
9E.	IS IT ALL BLACK? Spot the black field or picture. L3RD on it and handle.	
10E.	HAS THERE BEEN A LOSS? Do L3RD on it and handle. Run it out R3R Triple if not run out and still not handled.	
11E.	HAVE YOU LOST ANYTHING? Do L3RD on it and handle. If not yet run out and still unhandled run R3R Triple.	
12E.	DO YOU HAVE MISUNDERSTOODS ON R3R PROCEDURE? 2WC to F/N. Program for an Auditing C/S-1.	
13E.	DO YOU HAVE MISUNDERSTOODS ON AUDITING? 2WC to F/N. Program for an Auditing C/S-1.	
14E.	DO YOU HAVE TROUBLE GOING WHOLE TRACK? 2WC to F/N. Program to handle with whole track remedies.	
15E.	HAVE YOUR DIANETIC ITEMS NOT BEEN TRIPLED? 2WC to F/N. Program to Triple Dianetics.	
16E.	HAVE YOUR DIANETIC ITEMS NOT BEEN QUADED UP? 2WC to F/N. Program to Quad Dianetics.	
17E.	HAVE YOU RUN ANYTHING QUAD WHEN YOU WERE A TRIPLE PC?	
10-	2WC to F/N. Program to handle with FFD.	
18E.	ARE THERE ANY UNRUN FLOWS? 2WC to F/N. Program to put in unrun flows.	
19E.	A RE THERE A N Y MISSED FLOWS? 2WC to F/N. Program to handle missed flows.	
20E.	DO YOU BLOW INCIDENTS BY INSPECTION? 2WC to F/N. If 2WC shows Dianetic auditing is charged do L3RD on your Dianetic auditing.	
21 E.	DO YOU HAVE ANY PERSISTENT MASSES? 2WC to F/N. L3RD on persistent masses.	
22E.	IS SOMETHING ELSE WRONG WITH INCIDENTS? 2WC to F/N. Program to handle what comes up.	

23E.	WERE COMMANDS WRONG? 2WC to F/N. Program to handle what comes up.	
24E.	DO INCIDENTS FAIL TO ERASE? 2WC to F/N. Program to handle what comes up.	
25E.	IS IT ALL OK? 2WC to F/N.	
IF.	HAS THE SAME THING BEEN RUN TWICE? Clean up any protest and inval and rehab to F/N.	
2F.	HAS THE SAME ACTION BEEN DONE BY ANOTHER AUDITOR? Clean up any protest and inval and rehab to F/N.	
1G.	ARE YOU DOING SOMETHING WITH THE MIND BETWEEN SESSIONS? Find out what it is. If yoga or mystic exercises or some such, 2WC E/S to first time done, find out what upset had occurred before that and if TA now down, do L1C on <i>that</i> period of pc's life.	
2G.	ARE YOU INVOLVED IN SOME OTHER PRACTICE? Find out what it is. If yoga or mystic exercises or some such, 2WC E/S to first time done, L1C on the prior upset or period of pc's life just before that.	
3G.	HAVE YOU BEEN AUDITED PAST EPs? 2WC to F/N. Rehab the EPs that were audited past.	
4G.	HAVE YOU BEEN AUDITED PAST A BLOW? 2WC to F/N. Date to blow. Locate to blow.	
5G.	HAVE YOU EVER PROTESTED AN ACTION? Itsa E/S to F/N.	
6G.	ARE YOU INVOLVED IN SOME OUT-ETHICS? Get what. 2WC to F/N.	
7G.	DO YOU FEEL YOU HAVE TO HANDLE YOUR OWN CASE AFTER SESSION? 2WC to F/N.	
8G.	DO YOU FEEL LIKE YOU DON'T HAVE AN AUDITOR? 2WC to F/N.	
9G.	IS IT NO AUDITING?	
	2WC to F/N.	
1H.	ARE THERE WORD CLEARING ERRORS? Do a Word Clearing Correction List, handle all reads.	
2H.	ARE THERE ANY MISUNDERSTOOD WORDS? Find and clear them up. Use a WCCL, handle all reads.	



overrun.

3J.	HAS THERE BEEN AN OVERRUN IN LIFE?	
	Locate, indicate, rehab to F/N.	
4J.	HAS THERE BEEN AN OVERRUN IN AUDITING? Locate, indicate, rehab to F/N.	
5J.	HAS THERE BEEN SOMETHING WRONG WITH F/Ns? Indicate. 2WC E/S to F/N. Rehab if necessary.	
6J.	HAVE F/Ns BEEN OVERRUN? Indicate. 2WC E/S to F/N. Rehab if necessary.	
7J.	HAVE F/Ns NOT BEEN INDICATED? Indicate. 2WC E/S to F/N. Rehab if necessary.	
8J.	HAVE F/Ns BEEN MISSED? Indicate. 2WC E/S to F/N. Rehab if necessary.	
9J.	HAVE AUDITING QUESTIONS NOT BEEN UNDERSTOOD?	
	2WC, get them properly understood with Word Clearing, E/S if needed to F/N.	
10J.	COULDN'T HEAR THE AUDITOR? 2WC E/S to F/N.	
11J.	COULDN'T UNDERSTAND WHAT WAS BEING SAID? 2WC E/S to F/N.	
12J.	COULDN'T UNDERSTAND WHAT WAS BEING DONE? 2WC E/S to F/N.	
13J.	HAVE ITEMS NOT REALLY READ? 2WC E/S to F/N.	
14J.	DID YOU SAY SOMETHING MUST HAVE READ? 2WC E/S to F/N.	
15J.	IT WAS HANDLED?	
	Find and handle to F/N.	
16J.	HAVE YOU HAD BAD AUDITING? 2WC E/S to F/N.	
17J.	ARE THERE INCOMPLETE ACTIONS? 2WC E/S to F/N.	
18J.	HAS THERE BEEN ANY INVALIDATION? 2WC E/S to F/N.	
19J.	HAS THERE BEEN ANY EVALUATION? 2WC E/S to F/N.	
20J.	COULDN'T YOU GET AUDITING? 2WC E/S to F/N.	
21J.	HAVE THERE BEEN INTERRUPTIONS?	

22J.	DOES YOUR AUDITOR OVERWHELM YOU?	
	2WC E/S to F/N.	
23J.	DO YOU FEEL ATTACKED? 2WC E/S to F/N.	
24J.	ARE YOU SCARED OF WHAT MIGHT HAPPEN IN AUDITING? 2WC E/S to F/N.	
25J.	ARE YOU TALKING TO OTHERS ABOUT YOUR CASE? 2WC E/S to F/N.	
26J.	ARE YOU LISTENING TO OTHERS TALK ABOUT THEIR CASES? 2WC E/S to F/N.	
27J.	HAVE YOU BEEN LOOKING AT OR LISTENING TO TECH MATERIALS YOU SHOULDN'T? 2WC E/S to F/N.	
28J.	ARE YOU WAITING FOR SOMETHING TO HAPPEN? 2WC E/S to F/N.	
29J.	HAVE YOU BEEN GIVEN FALSE READS? 2WC E/S to F/N.	
30J.	WERE YOU RUN ON A WRONG C/S? 2WC E/S to F/N.	
31J.	DID YOU HAVE A PERSONALITY CLASH WITH AN AUDITOR? 2WC E/S to F/N.	
1K.	IS SOMEONE OR SOMETHING HOSTILE TO YOU? Check for SP with a PTS interview or get a full PTS R/D programmed.	
2K.	ARE YOU PTS ? PTS interview or get a full PTS R/D programmed.	
3K.	ARE YOU CONNECTED TO SOMEONE HOSTILE TO DIANETICS OR SCIENTOLOGY? PTS interview or get a full PTS R/D programmed.	
4K.	DO YOU FEEL SUPPRESSED? PTS interview or get a full PTS R/D programmed.	
5K.	DO YOU HAVE SOME OTHER SORT OF PTS CONNECTION? PTS interview or get a full PTS R/D programmed.	
6K.	YOU'RE NOT PTS? 2WC to F/N.	
1L.	SOME SORT OF CAN'T HAVE? Find correct Havingness Process and remedy.	
2L.	IS YOUR HAVINGNESS LOW? Find correct Havingness Process and remedy.	

3L.	HAVE YOU BEEN RUN ON THE WRONG HAVINGNESS PROCESS? Find correct Havingness Process and remedy.	
4L.	HAVE YOU BEEN RUN ON HAVINGNESS WITHOUT CONFRONT? Find correct Havingness and Confront Process and remedy.	
5L.	YOU DIDN'T NEED ANY HAVINGNESS? 2WC to F/N.	
6L.	YOUR HAVINGNESS IS FINE? 2WC to F/N.	
1M.	HAS SOMETHING GONE ON TOO LONG? Find out what. Clean up any protest. Rehab to F/N on each (or date to blow, locate to blow if qualified).	
2M.	YOU WENT ON BY A RELEASE POINT? Find out what. Clean up any protest. Rehab to F/N or D/L.	
3M.	HAS SOMETHING BEEN OVERRUN? Find out what. Clean up any protest. Rehab to F/N or D/L.	
4M.	THE AUDITOR KEPT ON GOING? Find out what. Clean up any protest. Rehab to F/N or D/L.	
5M.	HAS THERE BEEN ANY OVERREPAIR? Find out what. Clean up any protest. Rehab to F/N or D/L.	
6M.	ARE YOU PUZZLED ABOUT WHY THE AUDITOR KEEPS ON? Find out what. Clean up any protest. Rehab to F/N or D/L.	
7M.	ARE THERE STOPS? Find out what. Clean up any protest. Rehab to F/N or D/L.	
8M.	IS THERE SOMETHING ELSE WE SHOULD COVER? 2WC to F/N.	
1N.	HAVE YOU SEPARATED OUT? 2WC E/S to F/N. Then Triple Expanded Grade Two or L10 on Advance Program.	
2N.	ARE YOU SOMEBODY ELSE? 2WC E/S to F/N. Program for LX Lists.	
3N.	DO YOU THINK SOMETHING ELSE IS WRONG? 2WC to find what. Note BD item. If BD item is covered by one of the other questions on the list, handle per instructions. Otherwise, GF M5 and handle.	
4N.	ARE YOU PHYSICALLY ILL? 2WC to find what. Note BD item. 2WC to F/N and get further C/S instructions for handling if necessary.	
5N.	DID YOU THINK OF SOMETHING ELSE THAT SHOULD HAVE BEEN ON THIS ASSESSMENT? 2WC to F/N.	

10.	HAVE WE BEEN REPAIRING A TA THAT ISN''. 2WC to F/N.	T HIGH?	
20.	HAVE WE BEEN REPAIRING A TA THAT ISN''. 2WC to F/N.	T LOW?	
30.	IS THE METER FAULTY? Get pc to tell you about it briefly. If correct, then income to F/N. Go E/S and indicate it if no F/N on first.	licate	
4O.	IS THERE NOTHING WRONG? Get pc to tell you about it briefly. If correct, then income to F/N. Go E/S and indicate it if no F/N on first.	licate	
1P.	WAS THERE A FALSE EXAM REPORT? Indicate and 2WC to F/N.		
2P.	HAVE YOU HAD TO WAIT AT THE EXAMINER Indicate and 2WC to F/N.	R ?	
3P.	HAVE YOU BEEN UPSET BY THE EXAMINER Indicate and 2WC to F/N.	?	
		L. RON HUBI	BARD

Founder

Revised by Paulette Ausley By order of

L. RON HUBBARD Founder

LRH:PA:nt. If/nt Copyright © 1972, 1974. 1977 by L. Ron Hubbard ALL RIGHTS RESERVED

HUBBARD COMMUNICATIONS OFFICE Saint Hill Manor, East Grinstead, Sussex

HCO BULLETIN OF 20 JANUARY 1972R REVISED 8 DECEMBER 1978

Remimeo
Class IV Grad
Checksheet
Checksheet
C/Ses
Class IV Grad
and above
Auditors
Ethics Officers

(Revisions in this type style) (Ellipsis indicates deletion)

PTS RD ADDITION

(Refers to: HCOB 9 Dec 71R PTS RUNDOWN, Rev. 8 Dec 78 AUDITED)

The only reasons a PTS RD does not work are:

C/S error: 1. Not doing one at all.

C/S error: 2. Doing one in the middle of another RD.

C/S error: 3. Doing one without set-up, *including a complete PTS C/S-1*.

C/S error: 4. The person was not PTS—which is to say was not chronically ill or roller-coaster and the items or *flows* didn't read.

Auditor error: 5. The RD was badly run auditor-wise. R3R was bad, metering poor, ruds not correctly or fully done.

Auditor & C/S error: 6. The RD was quickie, only doing step (a) and brushing it off.

C/S error: 7. Even though the whole RD was done fully, there remained on the case an undetected additional person or thing to which the pc was PTS.

The rules of PTS are

A PERSON WHO ROLLER-COASTERS IS ALWAYS PTS.

A PERSON WHO IS CHRONICALLY ILL ALWAYS IS PTS.

A PTS RUNDOWN THAT DOES NOT WORK HAS NOT BEEN DONE AS PER 1 TO 7 ABOVE.

The remedies to the above are

- 1. Do it.
- 2. Pgm it in correct sequence.
- 3. Set the case up properly so it is running well and past errors handled.
- 4. Establish how well the person holds his gains before pgming one. If any Q at all, do the RD.

- 5. Cram the auditor on TRs, metering, R3RA drills and ruds. Do L4BRA, . . . L3RF on the pc *and handle* accordingly.
- 6. Complete the *rundown*.
- 7. 2WC "What is your attention on?" to F/N. On PTS Rundown fly all ruds single; L&N "On the PTS Rundown what being or thing was missed?"; R3RA Triple or *Quad* on it; fly all ruds and overts on it Triple or *Quad*; run "Can't Have/Enforce Have" Triple or Quad. If all not very okay now L&N "What other subject or people might have been overlooked on the PTS Rundown?" and handle the item on each step of the rundown per HCOB 9 Dec 71RC, Rev. 8 Dec 78 PTS RUNDOWN.

A PTS RD *always* works. If it works with a relapse there is an error in it as in the numbered paras above.

THIS IS VITAL TECH TO THE PC. IT MAKES THE MOST DIFFICULT CASES FLY *IF IT IS DONE RIGHT*.

L. RON HUBBARD Founder

LRH:mes.bh. jk Copyright © 1972, 1978 by L. Ron Hubbard ALL RIGHTS RESERVED

HUBBARD COMMUNICATIONS OFFICE Saint Hill Manor, East Grinstead, Sussex

HCO BULLETIN OF 3 JUNE 1972RA REVISED 15 OCTOBER 1974 RE-REVISED 8 DECEMBER 1978

Remimeo and above Class IV Grad Checksheet Ethics Officers

(Cancels BTB 24 March 1973R, "PTS RD ERRORS.")

(Revisions in this type style)

PTS RUNDOWN, FINAL STEP

The following is an additional step to the PTS Rundown developed by me and tested at Flag. This step is run after *each* terminal is run, to prevent bypassing charge.

THE STEPS ARE:

- 1. Select the terminal already run in R3RA and ruds.
- 2. Clear "can't have," "couldn't have" as DENIAL OF SOMETHING TO SOMEONE ELSE. Clear "enforced have" as MAKING SOMEONE ACCEPT WHAT THEY DIDN'T WANT. Have pc get the idea of these with an example or two.
- 3. Run on the SP item "can't have/enforced have" as motivator repetitive, then overt repetitive, the Flow Three terminal to others, others to terminal *and the Flow Zero* of the pc to himself because of the terminal (four flows of two commands each or five if the pc is Quad). Check the flows for a read before running them. Do not run unreading flows.
- 4. After *the terminal is* handled with the four (or *five*) flows of "*can't have/enforced have*" Objective Havingness should be run. Then the next PTS Rundown item is taken up *and run on all steps, as above.*

THE COMMANDS:

F1.	Didrun a can't have on you? Tell me about i	t.
	Didforce something on you you didn't want Tell me about it.	? (Alternate/repetitive to EP.)
F2.	Did you run a can't have on? Tell me about it.	
	Did you try to force something onthat he (sh didn't want? Tell me about it.	e, it) (Alternate/repetitive to EP.)
F3.	Didrun a can't have on others? Tell me about it.	
	Didforce something on others they didn't we Tell me about it.	unt? (Alternate/repetitive to EP.)
F3A.	Did others run a can't have on? Tell me about it.	
	Did others force something onthat he (she, it Tell me about it.) didn't want? (Alternate/repetitive to EP.)

F0.	Did you run a can't have on yourself because of	?
	Tell me about it.	

Did you try to force something on yourself that you didn't want because of _____?

Tell me about it. (Alternate/repetitive to EP.)

—OBJECTIVE HAVINGNESS—

THEORY

The theory is that SPs are SPs because they deny Hav and enforce unwanted Hav. They also deny do and enforce unwanted do. They also deny be and enforce unwanted be. This is why we have never before been able to run Subjective Hav. It collided with SPs, overts, and withholds on them.

A very full rundown then would be to start with *don t be, must be;* go on to *don't do must do:* end up with *can't have, enforced have.* (Not to be run at this time.) Hav alone should handle without resorting to be or do.

END OFF AT ONCE AND BEGIN OBJECTIVE HAVINGNESS IF THE TA SOARS OR THE PC CAVES IN. If this does not handle, then do a C/S 53RL at once and handle.

PTS RD NOTES

With the issue of HCOB 17 Mar 74, TWC, USING WRONG QUESTIONS, it becomes necessary to convert the PTS RD 2WCs for items into L&N questions. Example: Who have you known this lifetime who has troubled or worried you? L&N to BD F/N item.

Avoid listing the same question twice. The L&N for places and planets should be restricted to planets only on VA pcs and an L4BRA used at the first sign of trouble.

Additional PTS RD items can be obtained from past PTS interviews. Done by L&N the RD is very powerful and direct. The pc must be well set up for it.

L. RON HUBBARD Founder

LRH:nt. jh.dr Copyright © 1972, 1974. 1978 by L. Ron Hubbard ALL RIGHTS RESERVED

HUBBARD COMMUNICATIONS OFFICE Saint Hill Manor, East Grinstead, Sussex

HCOB BULLETIN OF 30 JANUARY 1973RC REVISED 19 DECEMBER 1979

Remimeo All Super All Word Clearers

(Revisions in this type style) (Ellipsis indicates deletion)

Word Clearing Series 46RC

METHOD 9 WORD CLEARING THE RIGHT WAY

(Cancels BTB 30 January 1973RA Word Clearing Series 46RA METHOD 9)

(Ref: M9 PICTURE BOOK—which will be issued in due time as part of a special course. HCOB 23 March 78RA Revised 14 Nov 79, Word Clearing Series 59RA, CLEARING WORDS.)

Word Clearing Series 46RB was the first HCOB which gave the full and correct use and handling of M9. It has been revised here to include developments on how one goes about clearing a word. This revision is on page 133, section 7 "CLEAR THE WORD." There are five other changes, all minor. Earlier write-ups on this subject, not by myself, stated that the person's Mis-U was that word on which he stumbled. This is not the case. It is only occasionally the word on which he stumbles that is misunderstood. Usually, as was covered long since in study tech, it is the earlier word or symbol which has caused the stumble or twitch or blink or omit or mispronunciation or what have you.

HISTORICAL

Method 9 Word Clearing was first developed in a pilot project which sought to teach people to read who were not reading in their native tongue. The first versions of M9 were not correctly written up but the technology nevertheless began to spread in use. It was found that not only non-English students didn't know what they were reading but as the educational standards of the culture deteriorated, it was found that people reading in their native tongue could benefit with the use of M9. It was then found that college students could not get through M9. And the latest survey has demonstrated that 31 school teachers taken at random throughout the school systems flunked M9 on their common reading materials. What has apparently happened here is that we have drifted down in literacy to a point where the culture can't read or hear. In a technical culture such as this, one should not ask further why it is failing.

Because there are not enough Supervisors to personally M9 all the people on the planet, much less a medium size class, it has to be done on a turnabout basis by the students themselves. This caused a difficulty with M9 because one was asking students who couldn't read to understand how to do the Method 9 which would find the things which prevented them from reading. Here again we have the chicken and egg problem. Therefore, the procedure has been demonstrated in a picture book which will be issued in due time as a part of a special course. This picture book shows the student how to M9 another student and he can, after being drilled by the Supervisor on the picture book. So this has also been solved.

M9 is probably the top key method of Word Clearing today. You would be utterly amazed to find somebody who habitually reads Western stories cannot pass an M9 on them. He sees, "He mounted his roan (a type of horse)" and he understands from this,

"He roamed around the mountains." He has become so accustomed to not-ising his inability to understand what he is reading that he thinks it is ordinary. Isn't that the way everybody reads?

M9 brings it home forcefully to him that he really doesn't understand what he is reading. This is not why one uses it. One uses it to produce somebody who can read. But, like one of the English teachers who was M9ed on his own text, although he may begin with hostile protest that of course he knows what he is reading, he soon gets into the real reality of it and sees where he is at. His willingness to continue then has already been secured.

It will be found that the simple things are the main things on which he stumbles. Thus M9ing is usually preceded by M8 as covered in the new basic comprehensive reading course. This shows him by picture book how to use a dictionary and gets him to define the simple words of the language. Commas, semicolons, even capital letters will be found to be commonly misunderstood.

The usefulness of M9 has gone then from a way of spotting the points where a foreign language student is falling down to detecting and handling the professors and the rest of the culture. It is an extremely important method of Word Clearing and should be learned very well.

HOW TO LEARN METHOD 9

Method 9 Word Clearing is a way of finding the words a person doesn't understand in a book or other written material by having him read it aloud to the Word Clearer.

It is very simple and precise and it can be done by students on one another with great success as well as by a professional Word Clearer. Method 9 does not require expertise and it does not require a meter as many other methods of Word Clearing do. Method 2 Word Clearing is very similar to Method 9 but it requires the use of a meter to pick up the misunderstoods. The virtue of Method 9 is that, while it is very thorough and effective, it is not restricted in use to those who can operate a meter and who have other expertise needed for Method 2. It can therefore be learned very easily and used very broadly. To teach M9 the Supervisor gets the student through the picture book version of M9, which will be issued in due time as part of a special course and drills him so that he can do Method 9 Word Clearing and he can M9 other students. One can also learn how to do it all by himself by going through this picture book and this HCOB.

MISUNDERSTOOD WORDS

A student, when reading by himself, often does not know he has gone past misunderstood words. But whenever he does go by misunderstood words, he will have trouble with what he is reading.

A misunderstood word keeps a person from duplicating what the written materials actually say. It causes the communication formula to go out.

A word can be misunderstood in many different ways and it is important that these different types of misunderstoods are known to the person doing Method 9. A word can be misunderstood because of a *false* (totally wrong) definition, an *incorrect* definition, an *incomplete* definition, an *unsuitable* definition, a *homonymic* (one word which has two or more distinctly separate meanings) definition, a *substitute* (synonym—a word which has a similar but not the same meaning) definition, a *no* (omitted) definition, a *rejected* (by the person himself, usually due to a false datum) definition or an *invented* (by the person himself, usually due to a false datum) definition. This is covered more fully on HCOB 17 Jut 79 Issue I, THE MISUNDERSTOOD WORD DEFINED.

If a person has habitually gone past many, many misunderstood words in his reading or his education (which most everybody in this present culture has), not only will his ability to read be lowered but also his intelligence. What he himself writes and says won't be understood, what he reads and hears he won't understand, and he will be out of communication. The probability is that he will have sunk back to the first dynamic, the world will look like a very peculiar place to him, he will feel that he is "not understood" (how true!) and life will look a bit miserable to him. He can even appear to others to be criminal. At best he will become a sort of robot or zombie. So you see, it is very important to clear misunderstood words. Lack of the ability to communicate probably underlies the causes for the current drug culture.

You will be amazed that somebody who appears to be a criminal idiot all of a sudden begins to look comparatively like a genius after he has been M9ed.

WHY METHOD 9 WORKS

A student who understands all the words on the page he is reading will be able to read the page aloud perfectly. He will feel bright and alert and will fully understand what he reads. But when a student passes a word or symbol he doesn't understand, the misunderstood causes an interruption of his voice or physical beingness. His voice may change, or he may stumble on a word or make a face or squint his eyes or react in some other way.

This is easy to understand if you remember that a person can go blank after he passes a word or symbol he doesn't understand. He may make a mistake in his reading right there at the point of the misunderstood, or he may continue reading past the misunderstood and make a mistake on a later word or symbol. He will feel duller and he will try to make up for the dull feeling by reading with more effort. This will always be expressed by a nonoptimum action of some kind which must be noted and handled at once by the Word Clearer.

A nonoptimum reaction is anything the student does besides read the page *easily naturally*. and *perfectly*. Examples of some of the nonoptimum reactions that may show up are:

- 1. Student adding a word or leaving out a word or changing a word in the sentence he is reading.
- 2. Student stumbling on a word or saying it incorrectly.
- 3. Student pausing or reading more slowly.
- 4. Student frowning or looking uncertain.
- 5. Student going stiff or tensing a body part, such as squinting his eyes or tightening the grip of his hands, or biting his lip or some other physical reaction.
- 6. Student reading with effort.
- 7. Student reading with a glib, robotic attitude (which is how he gets after he has been forced to read "correctly" by someone who doesn't know anything about Mis-Us).

Other manifestations can occur.

Note that the above is not a complete list of reactions but is intended to give an idea of what to look for. In all fairness, one can stumble when reading if he is trying to read in a dim light or he is having eye trouble or the print or handwriting or pencilled corrections in the text are very hard to make out. Thus it is necessary to do M9 Word Clearing only in bright light and if the fellow is supposed to be wearing glasses, he should be wearing glasses, and the material being M9ed must not contain smudges and

deletions itself. All possible reasons why he cannot *see* the text and unclear text must be removed. Otherwise, the student will simply say he couldn't see it or the light was bad or some other wrong Why.

Anytime the person makes an error in his reading or reacts in some nonoptimum way, a misunderstood will ALWAYS be found just *before* that point or sometimes at that point itself.

Example: The student is reading the page aloud. He reads, "Raymond walked home slowly and thoughtfully," then he frowns. The other student, who is M9ing him says: "That's it. Is there some word or symbol there that you didn't understand?" (*If* the student wonders why he was stopped, the Word Clearer tells him what reaction he noticed.)

The student looks over what he has read. He feels uncertain about the word "slowly." He tells this to the Word Clearer and the word "slowly" is looked up in the dictionary and used in sentences until the student fully understands it.

When the word that was misunderstood is located and cleared, the student will brighten up and will begin reading clearly and correctly once again.

THE GLIB STUDENT

Glibness is often trained into students by the current educational methods used in schools. The student is drilled to suppress or go by misunderstood words and to robotically answer back with what the book says. If he can do this, he is said to be a "good student" and a "good reader."

With this method, a student's understanding of what he has read is actually considered to be separate from the act of reading. If the educators bother with comprehension at all, it is only to measure memorization, not understanding.

In today's schools, students are actually instructed to go right on past words they don't understand; to figure out how to say them and to continue reading whether they understand the text or not. One textbook even advises, "If you find a hard word, read it as best you can and continue to read." Students are expressly drilled to suppress reactions such as mispronouncing words, substituting one word for another, inserting extra words, repeating words, and omitting words. These reactions indicate misunderstoods have been bypassed, but under heavy drilling a student can learn to become robotic enough to suppress even these reactions, and read on, leaving misunderstoods piled up behind him. In all fairness, his teachers were not just trying to victimize him. The discovery of the effects of a misunderstood word and the reasons for such stumbles had not been discovered. Teachers did not know about them. Thus they invented various drills to force the student not to make these "comprehension errors." They did not have the tech or even know what caused these manifestations. You have the reasons for them in Method 9 and in study tech.

You can spot a glib student on Method 9 because he sounds and looks robotic when he reads. One step to take on such a glib student is to ask him if he has ever been taught to suppress reactions on words which, when he read them, he did not understand. One is asking him to take the "suppress" off. He will tell you immediately that he has been when this is true, and some emotional reaction can occur. One simply lets him talk about it until the charge seems to be off of it and then gets him to start his M9ing again. Some of it may be left, of course, but he will gradually get into it and become more honest and more there. He thinks, of course, when you're M9ing him that you simply want him to utter certain sounds. This is what he has been trained to expect. If he is supposed to read aloud, he is supposed to utter certain sounds. These sounds, of course, are meaningless to him but that doesn't matter. Previously, his whole purpose and training pattern in reading aloud was narrowed into getting passed. So it may be necessary for the Supervisor to take up why he is being M9ed. But even though he is reading like a robot and suppressing everything, you will be able to see the

suppression deepen when he hits the really big Mis-Us. He reads them even more robotically than he does the other parts of the text, so these too can be detected. As soon as he has found a few of these things out and found out what you are trying to do, he will begin to respond much more readily with M9. Method 9 on common reading materials will show up a student's lack of reading comprehension and show up his misunderstoods so that he can really see it for himself. It may be an entirely new idea to him that written pages and sound waves communicate something.

Another method, an extreme one, of handling the extensively mistrained glib student is to get him to read a paragraph and then, employing a method known as "clay table," get him to demonstrate it. He won't be able to do so. Furthermore, he will realize he isn't able to do so. It was just sounds.

METHOD 9 ON COMMON READING MATERIALS

To do Method 9 on common reading materials, the student chooses a paperback book or something that he reads for his own pleasure and he reads it aloud to the Word Clearer.

If he cannot read it perfectly, it is because he has gone by misunderstood words. At first it may not be real to the student that he has misunderstood words. But after he has found and cleared a number of them using Method 9, the student will realize that he *does* have misunderstood words and that his misunderstoods are getting in the way of his ability to read.

When the student reaches the point of realizing that he does actually have misunderstood words on the materials he commonly reads for his own pleasure, he becomes very willing to find his own misunderstood words and he can usually do so easily. Method 9 of common reading materials can be ended at this point. The student is now much more aware of and *able to find and handle his own misunderstoods* and he is on his way toward reading naturally, correctly and *with understanding*.

HOW TO DO METHOD 9

1. STUDENT AND WORD CLEARER SIT ACROSS FROM EACH OTHER.

The student and the Word Clearer sit across from each other at a table or desk. Each person has his own copy of the text to be word cleared. The Word Clearer must be able to see the student *and* the page in front of him at the same time.

2. DICTIONARIES ARE AVAILABLE.

A good, simple English language dictionary, and any other dictionaries the student may need are available. (Above all things, do not use what is called a "dinky dictionary." This is different than a simple well-expressed dictionary. A dinky dictionary is what you commonly get off the paperback racks in drug stores. It quite often defines word A as word B and then defines word B as word A. It also omits all the *alternative* definitions and all the technical definitions. Always have to hand, at least in the classroom, the most extensive and voluminous set of dictionaries anybody ever heard of on all the subjects ever heard of under the sun, plus any encyclopedias that you can round up.)

3. STUDENT RECOGNITION OF MISUNDERSTOODS.

Before the student starts reading, he should be told that if he sees a word he doesn't know the meaning of, he should stop and look the word up and clear it instead of going on past it. And the student should be encouraged to find and clear misunderstood words himself. M9 brings about the ability to do this, so that the student will find and clear his own misunderstoods in future. The Word Clearer on M9 would never prevent the student from clearing a word that the student recognizes as misunderstood.

Correctly done M9 will bring about the ability of the student to find and clear his own misunderstoods.... (If you don't want to spend ten years M9ing one page, it is best to get him through Method 8 on simple English words. This will be part of a special course which will greatly improve someone's level of literacy.)

4. STUDENT READS THE TEXT ALOUD TO THE WORD CLEARER.

The student reads the text aloud to the Word Clearer. He is not on the meter. While the student reads, the Word Clearer follows his own copy of the same text, watches the student and listens to him.

The Word Clearer must be very alert and see or hear any nonoptimum reactions of the student while he is reading.

5. NONOPTIMUM REACTION EQUALS MISUNDERSTOOD WORD.

A nonoptimum reaction by the student to what he is reading is the clue to the Word Clearer that the student has encountered a misunderstood word. The Word Clearer and student must now locate the exact misunderstood word or symbol. It will be found just before or sometimes at the point the nonoptimum reaction occurred.

6. FIND THE MISUNDERSTOOD.

If it is not obvious to the student that he has reacted and he just continues reading, the Word Clearer says, "That's it. Is there some word or symbol there that you didn't understand?" It is the duty of the Word Clearer to steer the student to the misunderstood. It is either at the point of the nonoptimum reaction or before it. The point is that the student must be steered onto it. And it then is looked up.

The student may be able to spot his misunderstood word right away and tell the Word Clearer what it is. Or he may have difficulty finding it and the Word Clearer will have to help him find it.

The Word Clearer helps the student by getting him to look earlier and earlier in the text from the point where he reacted until the misunderstood word is found. The Word Clearer can also spot-check the student. Spot-checking means choosing words from the text the student has already read and checking with him to see if he knows the definitions of those words.

If the student is uncertain about any word or gives a wrong definition, then that word is taken up and cleared in the dictionary.

7. CLEAR THE WORD.

Once the misunderstood is found it must be fully cleared in the dictionary. The person will be hung up on the definition of the word as it is used in the context of what is being word cleared, which will not necessarily be the first definition given in the dictionary. To try and clear any other definition before clearing the one he is stuck in would cause him to try and clear a word over misunderstood Therefore he would rapidly go over the definitions to find the one that fits the context and clear that first. Then the remaining definitions would be cleared.

This is how a word is cleared:

The first step is to look rapidly over the definitions to find the one which applies to the context in which the word was misunderstood. One reads the definition and uses it in sentences until one has a clear concept of that meaning of the word. This could require ten or more sentences.

Then one clears each of the other definitions of that word, using each in sentences until one has a conceptual understanding of each definition.

The next thing to do is to clear the derivation—which is the explanation of where the word came from originally. This will help gain a basic understanding of the word.

Don't clear the technical or specialized definitions (math, biology, etc.) or obsolete (no longer used) or archaic (ancient and no longer in general use) definitions unless the word is being used that way in the context where it was misunderstood.

Most dictionaries give the idioms of a word. An idiom is a phrase or expression whose meaning cannot be understood from the ordinary meanings of the words. For example "give in" is an English idiom meaning "yield." Quite a few words in English have idiomatic uses and these are usually given in a dictionary after the definitions of the word itself. These idioms have to be cleared.

One must also clear any other information given about the word, such as notes on its usage, synonyms, etc. so as to have a full understanding of the word.

If one encounters a misunderstood word or symbol in the definition of a word being cleared, one must clear it right away using this same procedure and then return to the definition one was clearing. (Dictionary symbols and abbreviations are usually given in the front of the dictionary.)

8. READ THE SENTENCE AGAIN.

The Word Clearer then asks the student to read once again the sentence in the text in which the misunderstood word or symbol was found. The student does so and if he reads it correctly with understanding, he continues reading the text. Any further nonoptimum reactions are handled by finding the next misunderstood word and clearing it, as above.

9. METHOD 9 IS CONTINUED UNTIL THE TEXT HAS BEEN COMPLETED.

Method 9 is continued until the text to be word cleared is completed.

10. STUDENT GOES TO EXAMINER AT THE END OF METHOD 9 WORD CLEARING.

The student is always sent to the PC Examiner at the end of a Method 9 session.

And that's all there is to doing Method 9!

METHOD 9 CAUTION

When the Word Clearer has misunderstoods of his own on the material being word cleared, he tends to go "wooden" and just sits and does nothing to handle the student. The Word Clearer must always clear his own misunderstood words or else when the student stumbles on a word, the Word Clearer won't even *see* it or *hear* it because of his own misunderstoods. He can miss the student's stumble and never get the student's misunderstood word.

The Word Clearer can also miss a student's reactions when he has so much attention on the page that he becomes unaware of the student or doesn't even look at the student.

When students are M9ing each other on the same study materials, they do NOT first just read the materials as this will only give them misunderstoods. They take the materials being word cleared one paragraph or section at a time and M9 each other on it. This is done by a student first M9ing his twin on one section, and then getting M9ed on what he just word cleared his twin on, plus the next section. It then turns around again. The twin gets M9ed on what he just word cleared the other student on, and on the next section. In this way one person is not constantly leading. Unless the M9ing reversals are done in this fashion, misunderstoods could be missed. The whole text would be covered in this way.

EXAMPLES OF STUDENT REACTIONS AND THEIR CORRECT HANDLING

There are many, many different kinds of reactions that can occur when a student passes a word he doesn't understand. There are also many different ways a student will respond to Method 9. All that is needed for success with Method 9 is for the Word Clearer to understand Method 9 and to apply it exactly according to this bulletin.

Given here are some examples of student reactions and correct handlings by the Word Clearer:

A. THE STUDENT CHANGES A WORD IN THE SENTENCE.

Example:

The page says: "The boy then reached down and patted his dog."

The student says: "The boy than reached down and patted his dog."

The Word Clearer says, "That's it. Is there some word or symbol there that you didn't understand?"

The student looks at the words "then," "boy" and "the." He knows those words. So he looks in the sentence before that one. In that sentence he sees the word "collie." He's not sure what that is.

He tells the Word Clearer and they clear the word "collie."

B. THE STUDENT ADDS AN EXTRA WORD.

Example:

The page says: "the child went to school."

The student says: "The child went to the school."

The Word Clearer says, "That's it. Is there some word or symbol there that you didn't understand?"

The student looks over the sentence. He says he understands all the words, but thinks the sentence should say. "A child went to school" rather than, "The child went to school."

The Word Clearer says, "Okay. let's spot-check some words. What does 'the' mean in this sentence?"

The student looks blank for a moment and doesn't say anything. The Word Clearer says, "All right. We're going to look up the definition of 'the'."

"The" is then looked up and cleared.

C. THE STUDENT LEAVES OUT A WORD.

Example:

The page says: "Robert then visited the city."

The student says: "Robert visited the city."

The Word Clearer says, "That's it. Is there some word or symbol there that you didn't understand?"

The student reads over the sentence. He can't find anything he doesn't understand. The Word Clearer asks him to look over the next earlier sentence for a misunderstood word. The student can't find any there, either. The Word Clearer has the student keep looking earlier and earlier in the text and finally the student spots the misunderstood word in the first sentence of the page.

The word found is then cleared.

D. THE STUDENT LEAVES OFF A PART OF A WORD, SUCH AS AN "S" OR AN "ED" AT THE END.

Example:

The page says: "There was a huge pile of assorted tools in the woodshed."

The student says: "There was a huge pile of assorted tool in the woodshed."

The Word Clearer says, "That's it. You left the 's' off 'tools.' Have a look over that sentence or page and tell me what word or symbol was misunderstood."

The student says, "I don't have any misunderstood words on this page."

The Word Clearer acknowledges him and asks him once again to have a look for the misunderstood word or symbol.

The student looks over the entire page but still says he has no misunderstoods. So the Word Clearer starts spot-checking the student on the definitions of the words on the page.

The Word Clearer asks, "What's the definition of 'tools'?" The student says, "It means 'implements of work'." The Word Clearer says. "That's fine. What's the definition of 'assorted'?" The student gives it to him correctly, so the Word Clearer simply backs up the sentence words one by one, getting the definition of each one until he hits the word "was."

Student says, "It's something you saw with." The Word Clearer says, "Let's have a look at 'was' in the dictionary." Each definition of "was" is *then* cleared and it is suddenly discovered that the person has never understood that it had anything to do with the conjugation of the verb "to be."

E. THE STUDENT STUMBLES ON A WORD OR SAYS IT INCORRECTLY.

Example:

The page says: "I think I'll go shopping."

The student says: "I th-think...."

The student stops after he stumbles. The Word Clearer says, "Is there some word or symbol there that you don't understand?"

The student says, "Well, it just doesn't make sense."

The Word Clearer asks, "What doesn't make sense?"

The student says, "I don't see why it says 'think' here."

The Word Clearer says, "All right. Let's have a look at 'think' in the dictionary."

"Think" is then looked up in the dictionary, but the student can't seem to get it, even though he understands all the words in the definition.

The Word Clearer asks, "Tell me, what part of speech is 'think' in that sentence?"

The student says, "Uh, I don't know."

The Word Clearer says, "Okay. Well, right here in the dictionary, it says 'verb'. What does that mean to you?"

Student: "Mm . . ." (long pause).

The Word Clearer says, "All right." He gets a grammar book and says, "Have a look at this definition of 'verb'."

"Verb" is then cleared but while clearing it, the student says, "Hey, I always thought you could only have one verb in one sentence and that sentence has two verbs in it. Somebody threw me a curve." And as he has cognited and has now got it straight, M9ing continues. He uses it in sentences until he's really got it, then they go on to the next definition of "think" in the dictionary.

F. THE STUDENT HESITATES OR PAUSES WHILE HE IS READING OR BEGINS READING MORE SLOWLY.

Example:

The page says: "The sun was shining on the flowers."

The student says: "The sun—was shining on the flowers."

The Word Clearer says, "That's it. What word or symbol was misunderstood just before that point?"

The student very carefully looks back over the page, but he can't find any words he doesn't understand.

The Word Clearer says, "Okay. I'll spot-check you." He gives the student a thorough spot-check, but no misunderstood words are found.

The Word Clearer then asks, "Show me where you were last doing really well on this text."

The student shows him. It's three paragraphs back.

The Word Clearer says, "Good. We're going to check from this point back for any misunderstood words."

He extensively spot-checks the student in that area, and the student's misunder-stood word is finally found and cleared.

G. THE STUDENT FROWNS, LOOKS UNCERTAIN, GOES STIFF, OR IN SOME WAY SHOWS LACK OF COMPREHENSION.

Example:

The page says: "The family ate dinner together every night."

The student says: "The family ate dinner together every night."

While the student is reading, there is a slight look of uncertainty on his face.

The Word Clearer says, "That's it. Look over this section you've just read and tell me what word or symbol has been misunderstood."

The student says, "But why did you stop me?"

The Word Clearer says, "You were looking uncertain as you read that last sentence."

The student says, "Well actually, I did have some attention back on the sentence before last."

The Word Clearer says, "Okay. Was there any misunderstood word or symbol there?"

The student says, "I have some attention on the word 'for', but I've looked that up before."

The Word Clearer says, "Well, let's have another look at it."

"For" is then cleared and the student realizes that he hadn't fully cleared all of the definitions when he had previously looked it up.

H. THE STUDENT TENSES HIS BODY IN SOME WAY. THIS COULD BE TIGHTENING HIS GRIP, SQUINTING, TENSING HIS JAW, JERKING HIS BODY, STIFFENING ANY BODY PART, ETC.

1-The page says: "The girls were delighted to see one another."

The student says: "The girls (tightens the muscles in his jaw) were delighted to see one another."

The Word Clearer says, "That's it. Look back over this section you have just read. Was there a misunderstood word or symbol there?"

The student looks at the page a long time. The Word Clearer can see he is looking earlier and earlier on the page. Finally the student says, "I can't see any words I don't understand, but this line seems a bit strange to me: 'It was Christmas Eve. Alice was listening to "Silent Night" when Carol came into the room."

The Word Clearer says, "All right. Let's do a spot-check in that area. What does 'Carol' mean?"

The student says, "That's a girl's name."

The Word Clearer says, "Good. What do the quotation marks show in that sentence?"

The student says, "Hm. Well, someone said 'Silent Night' to Alice."

The Word Clearer says, "All right. I want you to read this section in the grammar book on quotation marks."

The student reads the section aloud and says, "Oh, I see. 'Silent Night' is a song and you use quotation marks around the names of songs. I've got it now!"

The Word Clearer says, "Great," and has the student give some examples of the use of quotation marks. They then return to the text.

2-The page says: "The men walked quietly through the dockyard."

The student says: "The men walked quietly through the dockyard." (Student leans forward and looks at the page more intently.)

The Word Clearer says, "That's it. Is there some word or symbol there that you didn't understand?"

The student looks over the sentence. "Well, I've never seen 'dockyard' used like that before. It doesn't make sense."

The Word Clearer acknowledges him and has him look it up. The student reads the definition and starts brightening up. He turns to the Word Clearer and says, "And all this time I thought a dockyard was a place where you built docks, I never could understand why...."

3-The page says: "The car drove off, leaving a trail of dust in the air."

The student says: "The car drove off, leaving a trail (student squints his eyes at the page) of dust in the air."

The Word Clearer says, "Is there some misunderstood word or symbol in that area?"

Student looks bewildered. "No, the sentence just doesn't make sense."

Word Clearer says, "All right. What is the definition of 'trail'?"

"Oh, that's the impression of a horse hoof where a horse has been."

The Word Clearer says, "Okay, look up the word 'trail'." The word is cleared and the student sees that he had a totally wrong definition.

I. THE STUDENT YAWNS, SUPPRESSES A YAWN, GETS WATERY EYES, ETC.

The page says: "A bright red apple was on the table."

The student says: "A bright red apple was (yawn) . . . "

The Word Clearer says, "Okay. Let's find the word or symbol that was misunderstood in this section."

The student says, "I'm not sure I have the right definition for 'bright'. Could we look it up?"

The Word Clearer says, "Sure," and they look up the word "bright."

J. THE STUDENT BEGINS READING WITH MORE EFFORT. THIS INCLUDES READING VERY CAREFULLY OR UNNATURALLY OR ROBOTICALLY OR READING IN SUCH A WAY AS TO SHOW THAT THE WORDS HAVE NO MEANING TO HIM, OR THAT HE DOESN'T UNDERSTAND WHAT HE IS READING.

The page says: "The families were having a picnic on the beach."

The student says: "The families were having a picnic on the beach." X

The student reads the page correctly, but he is being very careful not to make any mistakes.

The Word Clearer says, "That's it. Let's find the misunderstood word or symbol that you didn't understand before this sentence."

The student says, "Yes, I started feeling uncomfortable while I was reading the sentence before last."

The Word Clearer says, "Good. Let's look just before that for the misunderstood word."

The student finds his misunderstood and it is cleared.

The important point for the Word Clearer to remember is *that* WHERE THERE IS A STUDENT REACTION, A MISUNDERSTOOD WORD WILL BE FOUND, USUALLY JUST BEFORE THE POINT HE REACTED.

The misunderstood word can always, always be located with good communication, persistence and a totally standard application of Method 9 tech, as given in this HCOB. If the student can't easily achieve this, he must go to the Supervisor for help.

TRs AND M9

To be a very successful M9 Word Clearer, one's TRs must be in. One has to be able to TR 3 the question and get the actual misunderstood, yet at the same time, one should never go robotic or rote on the Method 9 procedure. For example it may happen that halfway through a sentence, the student stops, smiles, and then continues on. Upon questioning, you find that a bulletin he has read many, many times before is now finally making sense. You wouldn't then ask him for his misunderstood. Just acknowledge his win and carry on with your Word Clearing with your TRs in and your application of this bulletin 100% standard. The wins and gains of those you word clear will by no means be slight.

QUARRELS OR UPSETS

It occasionally happens that the students doing the Word Clearing get into a quarrel or upset. If this happens, you know that one of two things has happened, either:

- 1. "Misunderstoods" that were really understood were forced off on the student, or
- 2. Actual misunderstoods were not detected and were passed by.
- 1. If this happens, you can clean up any falsely looked-up words by asking him if he was made to look up words he understood. If this is the case, the student will brighten up and tell you the word or words he was wrongly made to clear. This done, the M9ing can be resumed.
- 2. If the above doesn't handle it, then one knows that misunderstoods have been missed. Have the twin who is doing the Word Clearing take him back to when he was last doing well and then come forward in the text, M9ing as he goes, picking up the missed misunderstoods. It will usually be found that several misunderstoods have been missed, not just one.

WORKSHEETS

Worksheets are a written record of the Word Clearing session. They contain the student's name, the Word Clearer's name, the date and the name or title of what is being word cleared. The Word Clearer keeps worksheets during the Word Clearing session and writes down which words have been looked up and cleared and any other important information concerning the Word Clearing.

Worksheets are stapled to the student's Exam Form when Word Clearing is complete. They are filed in his pc folder.

TEACHING THE STUDENT TO DO METHOD 9

This is done using this HCOB or the M9 Picture Book (which will be issued in due time as part of a special course). This is a simple picture book which is handed to the student. He goes through the book and then does some M9 drilling as contained in

the back of it. The Supervisor checks him out and corrects him if needed, using *only* the data in *the M9 Picture Book* and this HCOB. No verbal tech or opinions are thrown in.

The end result of a well done Method 9 is a student who is certain he has no misunderstoods on that material so that he can easily study the material and apply it.

Method 9 is a great civilization saver.

It is easy to do. It's fun and it gives tremendous gains.

It is vital that *Method 9 is done* correctly, exactly by the book. Otherwise, *people* will be denied the enormous wins that can be attained with it.

L. RON HUBBARD Founder

LRH:dr.nc Copyright © 1973. 1974. 1979 by L. Ron Hubbard ALL RIGHTS RESERVED

HUBBARD COMMUNICATIONS OFFICE Saint Hill Manor, East Grinstead, Sussex

Remimeo HCO BULLETIN OF 7 APRIL 1973RA TRs Course REVISED 22 FEBRUARY 1979

Checksheet Qual/Tech C/Ses Supervisors TR Course

(This bulletin has been revised to incorporate new discoveries on the subject of coaching TRs.)

Students (Revisions in this type style) Cramming Off (Ellipsis indicates deletion)

GRADIENTS IN TRS

References:

HCOB 16 Aug 71R II TRS MODERNIZED
TAPE: 30 Jun 61 TRAINING ON TRS—
(6106C30) LECTURE ON AUDITING
HCOB 3 Feb 79 I CHANGE THE CIVILI

ZATION EVAL

Time after time you're going to find somebody in an organization trying to teach the TRs this way: Go on to TR 0 and stick there.

Eight months later he'll still be doing the TR 0.

You're going to find that consistently, because the element of ENDURE enters into it. That is improper. TRs are done to improve a person's handling of the cycle of communication. When he sticks somewhere on a TR instead of cycling through them, each one to a win, minor or major, over and over again, you don't accomplish the purpose of TRs.

Here is the way you do the TRs. You'll find it very valuable.

You do OT TR 0 to a win or a cognition or an improved ability to simply BE THERE. You go on to TR 0. The student hasn't gotten a full pass on OT TR 0. He just got accustomed to it and had a win.

You do TR 0 to a win for the student that HE recognizes as a win.

You do TR 0 Bullbait to a win for the student that he recognizes as a win.

You do TR 1 to a win for the student that he recognizes as a win. You don't try to cure or even necessarily mention faults. When you do flunk the student you handle every flunk with an HCOB, but you concentrate on the student acquiring skills rather than eradicating faults. You can't eradicate a fault from something a person knows little about in the first place.

You do TR 2 to a win for the student that he recognizes as a win.

You do TR 3 to a win for the student that he recognizes as a win.

You do TR 4 to a win for the student that he recognizes as a win.

Now you come back to OT TR 0. Get the student better at OT TR 0. Then go through all the TRs again. It's kind of like running CCHs—they get a little bit of a win at it and you go on to the next one.

Each time the student cycles through the TRs he is coached in the direction of increasing the skills he has—never in the direction of a lose or a flunk. It is very

simple. You ensure that the student 1) KNOWS the TRs HCOBs, 2) DUPLICATES the drill, 3) DOES the drill, and then you always, always COACH HIM TO A WIN.

There is no reason or use in making the student wrong, he usually is about as wrong as you can get. Unreasonable as it may seem to some, the job of the coach and Supervisor is to make the student right.

If you do that, you shorten considerably the time it takes to learn the TRs.

In other words, you approach this with a gradient scale.

We did learn about gradient scales many years ago and we should continue to apply that knowledge.

Eventually, when you use this approach to TRs the student will eventually be able to do a faultless 2-hour OT TR 0, a faultless 2-hour TR 0, a perfect TR 1, an incredibly good TR 2, an error-free TR 3 and an easy, satisfying, flawless TR 4 without Q and A or ARC breaking the pc, which just makes the session flow. And once his TRs are "in" they will stay in for life and he will be able to handle a communication cycle so smoothly and so effortlessly that nobody including himself even recognizes that he is doing it.

This is the way to fast, successful TRs Courses, full passes and TR graduates with natural, easy, flubless TRs.

L. RON HUBBARD Founder

LRH:nt. jk Copyright © 1973,1974,1979 by L. Ron Hubbard ALL RIGHTS RESERVED

HUBBARD COMMUNICATIONS OFFICE Saint Hill Manor, East Grinstead, Sussex

HCO BULLETIN OF 15 OCTOBER 1973RB RE-REVISED 4 DECEMBER 1978

Remimeo

(Revisions in this type style)

C/S Series 87RB

NULLING AND F/Ning PREPARED LISTS

(Ref: HCOB 4 December 1978, HOW TO READ THROUGH AN F/N)

A prepared list is one which is issued in an HCOB and is used to correct cases. There are many of these. Notable amongst them is C/S 53 and its corrections.

It is customary for the auditor to be required to F/N such a list. This means on calling it that the whole list item by item is to F/N.

To F/N a list, you do it Method 3. Somebody's got the wrong idea that it is done Method 5—going over and over something.

A recent C/S of *mine* on the subject stated: "The reason you're having trouble F/Ning a list is because you don't do M3, handle each read to the end and then reassess M3 and handle each read to the end. It is obvious from your list markings that you were doing M5 over and over, which of course gets into protest. Usually M3 at some point will begin to F/N and that is the reason you do M3. Also, when you miss on a prepared list the F/N stops. So there were a few minor misses on these lists but mostly because you were doing it M5. Also, it takes an R-Factor that you're going to clean up everything on the list."

You handle a list Method 3 by calling the line and handling the line. A prepared list should be used to get optimum results on a pc. If a prepared list reveals that more needs to be handled, i.e. engram in restimulation, then it would be handled. (Note: In this case the handling would be to assess the L3RF and handle the reads. WARNING: You would NOT run Dianetics on a Clear, Dianetic Clear or OT. For C/ears and OTs you would assess the L3RF and then simply INDICATE the read.)

If a more major action was found to be needed it would be programmed for handling, per list instructions. If something hot leaps into view on a prepared list then handle it.

It is the wrong think that one has to quickie a prepared list and get it to F/N in a hurry rather than to use it to get optimum results on a pc.

All the list must be called a final time.

"NONREADING, NON-F/Ning" LISTS

Now and then you get the extreme oddity of a list selected to exactly remedy the case not reading but not F/Ning.

Of course this might happen if the list did not apply to the case (such as an OT prepared list being used on a Grade IV, heaven forbid). In the case of lists to correct listing and in particular the C/S 53 Series, it is nearly impossible for this situation to occur.

A C/S will very often see that the auditor has assessed the list on the pc, has gotten no reads, and the list did not F/N.

A "reasonable" C/S (heaven forbid) lets this go by.

Yet he has before him first class evidence that the auditor

- 1. Has out-TRs in general,
- 2. Has no impingement whatever with TR 1,
- 3. Is placing his meter in the wrong position in the auditing session so that he cannot see it, the pc and his worksheet,
- 4. That the auditor's eyesight is bad.

One or more of these conditions certainly exist.

To do nothing about it is to ask for catastrophe after catastrophe with pcs and to have one's confidence in one's own C/Sing deteriorate badly.

An amazing number of auditors cannot make a prepared list read for one of the above reasons.

Putting in Suppress, Invalidation or Misunderstood Words on the list will either get a read or the list will F/N. If a list does not F/N then the subject of the list is still charged or there is something wrong with the list.

The moral of this is that prepared lists that do not read F/N. When prepared lists that do not read do not F/N or when the auditor cannot get a prepared list to F/N, serious auditing errors are present which will defeat a C/S.

In the interest of obtaining results and being merciful on pcs, the wise C/S never lets this situation go by without finding what it is all about.

READING THROUGH AN F/N

There is a skill that any auditor who is handling lists should master and that is reading through an F/N.

WHEN TAKING A LIST TO F/Ning ASSESSMENT AN AUDITOR MUST KNOW HOW TO READ THROUGH AN F/N.

When going down a list that is F/Ning you'll sometimes see the F/N "check" briefly and then continue. The swinging weight of the F/Ning needle has momentum and it will tend to obscure a read. But a sharp auditor will see this "check" or slow in an F/N, know he has a hot item and take it up and handle it. An auditor who can't read through an F/N will miss it and go right on by, and the F/N then kills within the next couple of items. Now he's got a suppressed read and he's going to have trouble F/Ning the list.

When this happens, even if you can't read through an F/N, you should go back up the list an item or two and find it. BUT one should be able to read through an F/N. It is the secret of being able to take a list accurately to an honestly F/Ning assessment, with no wasted time or effort. (Ref: HCOB 4 December 78, HOW TO READ THROUGH AN F/N.)

THE "RABBIT BUTTONS"

To "rabbit" means to run away from the bank. (The term derives from the fact that a rabbit is timid and runs away from just about everything.)

Some auditors have been known to "rabbit" from auditing sessions or from certain session actions. This is wholly due to out-TRs or shaky metering and the auditor not knowing how to use his tools. Rabbiting shows up in various ways—not getting the pc through the engram and not taking a Dianetic chain to full EP, or calling an F/N when it's an ARC break needle, or simply ending off when the going gets rough, etc. It's running away from the action rather than completing it.

One of the ways some auditors rabbit from F/Ning a list is by using what have come to be known as the "rabbit buttons." Given a C/S 53 (or other list) to take to F/Ning assessment, the auditor begins assessing and handling the list items but on the slightest provocation (such as a minor protest from the pc), introduces such questions as: "Is the C/S 53 being overrun?", "Is this list unnecessary?", "Do you feel over-repaired?" or something similar.

These questions are valid enough when they occur, as they do, at the end of some prepared lists. But used out of sequence they serve to get the auditor out of taking the C/S 53 or other assigned list to F/Ning assessment. Auditor throws in the "rabbit buttons," pc immediately agrees it's "overrun" or "unnecessary," and the auditor ends off, with the majority of the list items unchecked for charge.

This is by no means true of all auditors but it has happened frequently enough for these questions, used out of sequence, to be dubbed the "rabbit buttons."

And each time an auditor has rabbited in this way from F/Ning a list, something has been found later that should have been handled.

Thus: WHEN THE C/S CALLS FOR F/Ning A LIST IT MUST BE TAKEN TO COMPLETION AND NOT QUIT BEFORE THE ENTIRE LIST IS F/Ning, ITEM BY ITEM, ON ASSESSMENT.

Any pc protest or upset or apprehension over extensive repair actions or a list having to be F/Ned stems mainly from auditor out-TRs and mismetering (missing reads and calling false reads) when doing repair lists.

Any auditor back-off or protest on F/Ning a list stems from these same points plus having to handle pc upset or protest.

The solution is for the auditor to polish his TRs and sharpen up his metering. AND learn to read through an F/N.

Given good TRs and standard metering, the auditor who can then also read through an F/N will have no difficulty taking a list to F/Ning assessment.

L. RON HUBBARD Founder

Revision 22.3.77 assisted by LRH Tech Expeditor

Re-revised 4.12.78 by L. RON HUBBARD Founder

LRH:jk Copyright © 1973, 1977, 1978 by L. Ron Hubbard ALL RIGHTS RESERVED

HUBBARD COMMUNICATIONS OFFICE Saint Hill Manor, East Grinstead, Sussex

HCO BULLETIN OF 24 NOVEMBER 1973RD REVISED 30 OCTOBER 1978

Cl IV Grad Chksht Cl VI Chksht C/Ses Cl IV Grad & above Auditors

(Revisions in this type style)

C/S Series 53RL SF (Short Form)

SHORT HI-LO TA ASSESSMENT C/S

The C/S Series 53 Short Form is the basic prepared list used by auditors to get a TA up or down into normal range or to correct case outnesses. A pc who is relatively new to auditing should be assessed on the C/S Series 53 Long Form, which puts the items into full questions.

Assess this list Method 5 and handle reads in the order they occur on the list.

HCOB 30 Oct 78, C/S SERIES 53, USE OF contains data vital to the proper use of the C/S Series 53 lists.

PC NAME		DATE		
A.	Interiorized into something		Tired	
	Go in		Deadness	
	Went in		Unconsciousness	
	Put in		Can't get it	
	Want to go in		Protest	
	Can't get in		Don't like it	
	Can't go in	 D.	Drugs	
	Want to get out	ν.	LSD	
	Kicked out of spaces		Alcohol	
	Being trapped		Pot	
	Forced in		Medicine	
	Pulled in	 E.	Engram in restimulation	
В.	List errors	 L .	Same engram run twice	
D .	Overlisting		Can't see engrams too well	
	Wrong items		Invisible	
	Upset with giving items to		Black	
	auditor		Loss	
	Wrong date		Lost	
	Wrong location	 F.	Same thing run twice	
	Wrong Why	 1.	Same action done by another	
			auditor	
	Wrong indication Wrong PTS item	 G.		
C.	ARC break	 U.	Doing something with mind between sessions	
C.	Problem			
		 TT	Some other practice	
	Withholding something	 Η.	Word Clearing errors	
	Some sort of withhold		Misunderstood words	
	Not saying		Misunderstoods in session	
	False withhold	 т	Study errors	
	Withholds gotten off more	I.	False TA	
	than once		Wrong sized cans	
	Overts		Tired hands	
	Audited over out-ruds		Dry hands	
	Sad		Wet hands	

	Rushed		Loosens can grip	
	Upset		Wrong hand cream	
J.	Auditor overwhelming	L.	PTS	
	Couldn't hear auditor		Suppressed	
	Couldn't understand what was	M.	Something went on too long	
	being said		Went on by a release point	
	Couldn't understand what was		Went on past Dianetic Clear	
	being done		Overrun	
	Feel attacked		Auditor kept on going	
	Something wrong with F/Ns		Over-repair	
	Overrun F/Ns		Puzzled why auditor keeps on	
	Missed F/N		Stops	
	Items really didn't read	 N.	Something else	
	False reads		Physically ill	
	Bad auditing	 O.	Repairing a TA that isn't high	
	Incomplete actions		Repairing a TA that isn't low	
	Invalidation		Faulty meter	
	Evaluation		Nothing wrong	
	Couldn't get auditing	 Р.	False Exam Report	
	Interruptions		Waited at Exam	
K.	Can't have		Upset by Examiner	
	Low havingness			

A. If A or any of the A Group reads on ANY pc (including Dianetic Clear, Clear or OT) who has had an Int RD, do an Int RD Correction List Revised (HCOB 29 Oct 71RA) and handle the reads. If Int correction has already been done on the pc get an FES on the Int RD AND its corrections. When all errors are corrected, the C/S may order the End of Endless Int Repair RD per Int RD Series 4.

If the pc is C/ear, Dianetic C/ear or OT and has not had an Int RD, do the End of Endless Int Repair RD. Do not run any Dianetics.

Otherwise, if the pc has never had an Int RD, give him a standard Int RD per Int RD Series 2.

WHEN DOING AN INT HANDLING RUN ONLY THE INT BUTTONS GIVEN ON THE INT RD SERIES HCOBs. Note on the assessment which button(s) have just read on the C/S 53. Other items in the A Group are designed to detect out-Int, but don't embrace the earlier beginning, so do NOT run these.

- B. If any of these read, do an L4BRA on the earliest lists you can find that have not been corrected. Lacking these, do an L4BRA in general. You can go over an L4BRA several times handling each read to F/N until the whole L4BRA gives nothing but F/Ns. Handle a Wrong Why or Wrong Indication or Wrong PTS item per C/S Series 78
- C. Any reading item must be F/Ned. Use standard handlings on rudiments questions. On "Out-Ruds" find which rud and handle. "Feel Sad" = ARC break of long duration so handle the ARC break. If "Deadness" or "Unconsciousness" read 2WC to F/N (E/S if necessary) and then program for the Personal Revival Rundown.
- D. 2WC to F/N. Do a Drug RD Repair List if the pc has had his Drug RD. (HCOB 19 Sep 78 II) L3RF if needed. Advance Program to handle all reading drugs as soon as possible per NED Series 9R. (The above handling does not apply to Clears and OTs. On these, indicate the read. See HCOB 30 Oct 78, C/S SERIES 53, USE OF for further data on the handling of Dianetic questions which are reading on Clears and OTs.)
- E. If any of these read, do an L3RF and handle per the instructions. (On Clears and OTs simply indicate the read. Don't run any engrams or seek further to repair. See HCOB 30 Oct 78, C/S SERIES 53, USE OF.)

- F. Clean up any protest and inval and rehab to F/N.
- G. Find out what it is. If yogi or mystic exercises or some such 2WC E/S it to first time done, find out what upset had occurred before that and if TA now down do L1C on *that* period of pc's life.
- H. If Word Clearing, do a Word Clearing Correction List, handle all reads. If study errors, 2WC E/S to F/N, and add a Study Correction List to the pc's program.
- I. False TA is wrong cans or other error. Use HCOBs 12 Nov 71RA, 15 Feb 72R, 18 Feb 72R, 21 Jan 77RA, HCOB 23 Nov 73RB, all on false TA. Then clean up the bypassed charge with (1) Assess for best read (a) TA worries (b) F/N worries. (2) Then 2WC times he was worried about (item) E/S to F/N. (3) Rehab any overruns due to false TA obscuring F/Ns.
- J. These are auditor errors. Low TA is generally caused by overwhelming TRs and incomplete actions. A high TA can be caused by an auditor overrunning F/Ns or failing to call them. Or trying to assess through an F/N and mistaking an F/N right swing for a read. An F/N can be obscured and mistaken for a read if sensitivity too high. These items are all 2WC E/S to F/N. Auditors who made them need cramming badly or retread. Rehab F/Ns that have been missed.
- K. Can't have or Hav. Find correct Havingness Process and remedy.
- *L.* 2WC to F/N. C/S to program as needed for further PTS handling.
- M. Find out what. Clean up any protest. Rehab to F/N or Date/Locate. On "Went on past Dianetic Clear" 2WC to F/N. Return to C/S. A qualified C/S who has fully checked out on the materials must adjudicate whether this state has been attained before the preclear may attest to Dianetic Clear.
- N. 2WC to find what. Note BD item. If BD item covered by one of these categories handle per instructions. If not just 2WC to F/N and get further C/S instructions for handling if necessary.
- O. Get pc to tell you about it briefly. If correct then indicate to F/N. Go E/S and indicate it if no F/N on first. If false TA handle per 1 above.
- P. Indicate and 2WC to F/N.

Per HCOB 30 October 1978, C/S SERIES 53, USE OF, the order in which reads are to be taken up is built into the C/S 53 itself. You simply start at the top of the list and take up and handle to F/N each read as you come to it.

L. RON HUBBARD Founder

LRH:dr Copyright © 1973, 1978 by L. Ron Hubbard ALL RIGHTS RESERVED

HUBBARD COMMUNICATIONS OFFICE Saint Hill Manor, East Grinstead, Sussex

HCO BULLETIN OF 24 NOVEMBER 1973RE REVISED 30 OCTOBER 1978

Cl IV Grad Chksht Cl VI Chksht C/Ses Cl IV Grad and above Auditors

(Revisions in this type style)

C/S SERIES 53RL

(Long Form)

The C/S Series 53 Long Form is used to get a TA up or down into normal range or to correct case outnesses. It is exactly the same as the C/S Series 53 Short Form except that it puts the items into full questions so a pc relatively new to auditing can understand what is being asked.

Assess this list Method 5 and handle reads in the order they occur on the list.

HCOB 30 Oat 78, C/S SERIES 53, USE OF contains data vital to the proper use of the C/S Series 53.

PC NAME		DATE			
A.	Interiorized into something? Go in? Went in?			Are you withholding anything? Is there some sort of withhold?	
	Put in?			Is there something	
	Want to go in?			you're not saying?	
	Can't get in?			Has someone said you had	
	Can't go in?			a withhold when you	
	Want to get out?			didn't?	
	Kicked out of spaces?			Did you have to get the	
	Being trapped a			same withhold off more	
	Forced in?			than once?	
	Pulled in?			Have you committed any	
B.	Have there been list			overts?	
	errors?			Have you been audited	
	Have you had an over-			over out-rudiments?	
	listed list?			Do you feel sad?	
	Have you been given			Do you feel rushed?	
	any wrong items?			Are you upset?	
	Have you felt upset			Are you tired?	
	with giving items to			Deadness?	
	the auditor?			Unconsciousness?	
	Have you been given a			Do you feel like you	
	wrong date?			can't get it?	
	Have you found a wrong			Are you protesting	
	location?			anything?	
	Have you been given a			Is there something you	
	wrong Why?			don't like?	
	Have you been given a		D.	Have you taken drugs?	
	wrong indication?			Have you taken LSD?	
	Have you been given a			Have you drunk alcohol?	
~	wrong PTS item?			Have you smoked pot?	
C.	Do you have an ARC		-	Have you taken medicine?	
	break?		E.	Is there an engram in	
	Do you have a problem?			restimulation?	

	Has the same engram been		Did you feel like items	
	run twice?		didn't really read?	
	Can't you see engrams		Have there been false	
	too well?		reads?	
	When you look for		Have you had bad	
	incidents is it		auditing?	
	invisible?		Are there any incomplete	
	When you look for inc-		actions?	
	dents is it all black?		Has there been any	
	Have you experienced a		invalidation?	
	loss?		Has there been any	
	Have you lost something?		evaluation?	
F.	Has the same thing been		Couldn't you get	
1.	run twice?			
	Has the same action		auditing?	
			Have actions been	
	been done by another	V	interrupted?	
\boldsymbol{C}	auditor?	 K.	Is there something you	
G.	Are you doing something		can't have?	
	with your mind between	т	Is your havingness low?	
	sessions?	 L.	Are you PTS?	
	Are you involved in		Do you feel suppressed?	
	some other practice?	 M.	Has something gone on	
Н.	Have there been Word		too long?	
	Clearing errors?		Have you been audited	
	Is there a misunder-		past a release point?	
	stood word?		Have you gone past	
	Have there been mis-		Dianetic Clear?	
	understoods in session?		Has something been	
	Have there been any		overrun?	
	study errors?		Has the auditor kept on	
I.	Do you have a false TA?		going?	
	Have you used the wrong		Have you been over	
	sized cans?		repaired?	
	Do your hands get tired?		Are you puzzled why the	
	Are your hands dry?		auditor keeps on going?	
	Are your hands wet?		Are there stops?	
	Do you loosen the can	 N.	Is there something else	
	grip?		wrong?	
	Are you using the wrong		Are you physically ill?	
	cream?	O.	Are we repairing a TA	
J.	Is the auditor over-		that isn't high?	
	whelming?		Are we repairing a TA	
	Couldn't you hear the		that isn't low?	
	auditor?		Has the meter been	
	Couldn't you understand		faulty?	
	what was being said?		Is there nothing wrong?	
	Couldn't you understand	 P.	Have there been false	
	what was being done?		Exam Reports?	
	Do you feel attacked?		Did you have to wait at	
	Has there been some-		exams?	
	thing wrong with F/Ns?		Have you been upset by	
	Have F/Ns been overrun?		the Examiner?	
	Have F/Ns been missed?		LAMITHIOI:	
	in. o i /i to occii iiiibbou:			

A. If A or any of the A Group reads on ANY pc (including Dianetic Clears, Clears, OTs) who has had an Int RD, do an Int RD Correction List Revised (HCOB 29 Oct BRA) and handle the reads. If Int correction has already been done on the pc get an FES on the Int RD AND its corrections. When all errors are corrected, the C/S may order the End of Endless Int Repair RD per Int RD Series 4.

If the pc is Clear, Dianetic C/ear or OT and has not had an Int RD, do the End of Endless Int Repair RD. Do not run any Dianetics.

Otherwise, if the pc has never had an Int RD, give him a standard Int RD per Int RD Series 2.

WHEN DOING AN INT HANDLING RUN ONLY THE INT BUTTONS GIVEN ON THE INT RD SERIES HCOBs. Note on the assessment which button(s) have just read on the C/S 53. Other items in the A Group are designed to detect out-Int, but don't embrace the earlier beginning, so do NOT run these.

- B. If any of these read, do an L4BRA on the earliest lists you can find that have not been corrected. Lacking these, do an L4BRA in general. You can go over an L4BRA several times handling each read to F/N until the whole L4BRA gives nothing but F/Ns. Handle a Wrong Why or Wrong Indication or Wrong PTS item per C/S Series 78.
- C. Any reading item must be F/Ned. Use standard handlings on rudiments questions. On "Out-Ruds" find which rud and handle. "Feel Sad" = ARC break of Long Duration so handle the ARC break. If "Deadness" or "Unconsciousness" read 2WC to F/N (E/S if necessary) and then program for the Personal Revival Rundown.
- D. 2WC to F/N. Do a Drug RD Repair List if the pc has had his Drug RD. (HCOB 19 Sep 78 II) L3RF if needed. Advance Program to handle all reading drugs as soon as possible per NED Series 9R. (The above handling does not apply to Clears and OTs. On these, indicate the read. See HCOB 30 Oct 78, C/S SERIES 53, USE OF for further data on the handling of Dianetic questions which are reading on Clears & OTs.)
- E. If any of these read, do a L3RF and handle per the instructions. (On Clears and OTs simply indicate the read. Don't run any engrams or seek further to repair. See HCOB 30 Oct 78, C/S SERIES 53, USE OF.)
- F. Clean up any protest and inval and rehab to F/N.
- G. Find out what it is. If yogi or mystic exercises or some such 2WC E/S it to first time done, find out what upset had occurred before that and if TA now down do L1C on *that* period of pc's life.
- H. If Word Clearing, do a Word Clearing Correction List, handle all reads. If study errors, 2WC E/S to F/N, and add a Study Correction List to the pc's program.
- I. False TA is wrong cans or other error. Use HCOB 12 Nov 71RA, 15 Feb 72R, 18 Feb 72R, 21 Jan 77RA, HCOB 23 Nov 73RB, all on false TA. Then clean up the bypassed charge with (1) Assess for best read (a) TA worries (b) F/N worries. (2) Then 2WC times he was worried about (item) E/S to F/N. (3) Rehab any overruns due to false TA obscuring F/Ns.
- J. These are auditor errors. Low TA is generally caused by overwhelming TRs and incomplete actions. A high TA can be caused by an auditor overrunning F/Ns or failing to call them. Or trying to assess through an F/N and mistaking an F/N right swing for a read. An F/N can be obscured and mistaken for a read if sensitivity too high. These items are all 2WC E/S to F/N. Auditors who made them need cramming badly or retread. Rehab F/Ns that have been missed.
- K. Can't have or Hav. Find correct Havingness Process and remedy.
- L. 2WC to F/N. C/S to program as needed for further PTS handling.
- M. Find out what. Clean up any protest. Rehab to F/N or Date/Locate. On "Have you gone past Dianetic C/ear?" 2WC to F/N. Return to C/S. A qualified C/S who has fully checked out on the materials must adjudicate whether this state has been attained before the preclear may attest to Dianetic C/ear.

- N. 2WC to find what. Note BD item. If BD item covered by one of these categories handle per instructions. If not just 2WC to F/N and get further C/S instructions for handling if necessary.
- O. Get pc to tell you about it briefly. If correct then indicate to F/N. Go E/S and indicate it if no F/N on first. If false TA handle per 1 above.
- P. Indicate and 2WC to F/N.

Per HCOB 30 October 1978, C/S SERIES 53, USE OF, the order in which reads are to be taken up is built into the C/S 53 itself. You simply start at the top of the list and take up and handle to F/N each read as you come to it.

L. RON HUBBARD Founder

LRH: dr Copyright © 1973, 1975, 1977,1978 by L. Ron Hubbard ALL RIGHTS RESERVED

HUBBARD COMMUNICATIONS OFFICE Saint Hill Manor, East Grinstead, Sussex

HCO BULLETIN OF 18 MARCH 1974R REVISED 22 FEBRUARY 1979

Remimeo *Qual* All Auditors

(Revisions in this type style) (Ellipsis indicates deletion)

E-METERS

SENSITIVITY ERRORS

(Ref: HCOB 4 Dec 77 CHECKLIST FOR SETTING UP

SESSIONS AND AN E-METER

HCOB 14 Jan 77 URGENT AND IMPORTANT

TECH CORRECTION ROUND-UP

HCOB 7 Feb 79R E-METER DRILL 5RA CAN

SQUEEZE)

An auditor must set the sensitivity of an E-Meter exactly right for *each* pc *and each session*.

The setting is different for almost every pc *and can change, session to session, even for one pc.*

TOO LOW

Too low a sensitivity on some pcs (like Sens 1) will obscure reads and make them look like ticks. It will obscure an F/N. Whereas a Sens 16-128 will show reads and F/Ns.

A pc can he hindered by the auditor not setting the sensitivity high enough to show reads and F/Ns. Items are missed as well as F/Ns.

On almost any pc, a convulsive or incorrect can squeeze can shoot the needle across the dial and cause the auditor to reduce his sensitivity down and down and down until he finally sets it at a point where long falls become ticks and F/Ns don't exist. E-Meter Drill 5RA tells one how to do a proper can squeeze.

TOO HIGH

When auditing a flying pc or a Clear or OT the auditor who sets the sensitivity too high gets weird impressions of the case.

"Latent reads" on such a case are common. They aren't latent at all. What happens is that the F/N is more than a dial wide at high sensitivity and a started F/N looks like a read as its sweep is stopped by the pin on the right of the dial.

Also, the pc can delicately press the cans improperly with his thumbs and fore-fingers when doing a can squeeze and cause the auditor to push the sensitivity up and up and up. And then with the sensitivity set too high, be unable to keep the needle on the dial and so miss or imagine reads. E-Meter Drill 5RA now teaches how to do this properly.

In this way uncharged items are taken up, the case is slowed, overrun and general upsets requiring repairs occur.

On a one-hand electrode an OT VII sometimes has a 1/3 dial wide F/N at Sens 2!

This would mean a 3/4 dial wide F/N . . . with two cans.

A Clear sometimes has a floating TA at Sens 5 or 10 instead of an F/N. He might have to be run at Sens 1 on two cans to keep him on a dial or detect F/Ns.

This is a very important matter as the auditor will miss F/Ns, think beginning F/Ns are reads and as the pre-OT is off the dial, miss reads.

Thus uncharged areas are run and charged ones are missed.

The result is very chaotic to repair.

Many lower level pcs also have a need for lower sensitivity settings.

SUMMARY

Sometimes an easy pc looks very difficult just because of wrong sensitivity settings *brought about by wrong can squeeze procedure*.

Set the sensitivity for the pc for 1/3 of a dial drop on a correct can squeeze per E-Meter Drill 5RA (Reference: HCOB 7 Feb 79R, E-METER DRILL 5RA CAN SQUEEZE). And do the drills. You will be amazed.

Don't get repairs.

Get wins.

L. RON HUBBARD Founder

LRH:ntm.dr Copyright © 1974 1979 by L. Ron Hubbard ALL RIGHTS RESERVED

HUBBARD COMMUNICATIONS OFFICE Saint Hill Manor, East Grinstead, Sussex

HCO BULLETIN OF 29 MARCH 1975R REVISED 23 OCTOBER 1978

Remimeo Also: FLAG ORDER Ship Captains MO's Hat Qual Hats C/Ses (Revisions in this type sty/e) (Ellipsis indicates deletion)

(This bulletin has been revised to include updated data on NEW oral penicillin.)

ANTIBIOTICS, ADMINISTERING OF

(This cancels FO 2313 "Antibiotics, Further Data" and revises FO 2186.)

(Note: This data is given for information alone and is not intended to prescribe or otherwise treat an individual. All prescriptions and treatments should be done in due accordance with the medical laws of any country in which a person seeks treatment.)

There are several "antibiotics." These are moulds or chemical compounds which cause bacteria, germs, to be unable to reproduce themselves (hits their 2D) while not destroying the cells of the body. At least that is one of the leading theories of why they work. "Antibiotic" means anti = against, biotic = living beings (such as bacteria). So it's against bugs.

Disease is said to be caused by germs or virus. Germs are microscopic cells which breed and have a bad effect on body cells and fluids. Virus is a germ that is too small to be seen in a microscope. Thus there are germ infections and virus infections.

Usually one type of germ equals one disease, i.e. typhoid fever. However, an illness can be a compound of several types of germs but this is not usual.

Virus diseases respond very badly to most antibiotics. In fact, in the presence of penicillin, a virus sort of suspends action without any real temperature change while the penicillin is present and gets busy again when the penicillin is gone.

The effect of most antibiotics on virus is zero. Some claims are made *that anti-biotics work* against virus. Measles is a virus illness.

So antibiotics are mainly effective against germs. Venereal disease, pneumonia, wound infections and a long parade of diseases can be cured by antibiotics.

When illness is accompanied by temperature, antibiotics is usually the first thought.

Antibiotics can however be GROSSLY MISADMINISTERED and in fact usually are even in hospitals.

The trick is to get the temperature subnormal with antibiotics within the blood leveling period. Blood leveling means when the antibiotic has gotten into the blood and is actually holding the infection (stopping the bacteria's "2D" from continuing). More of the same antibiotic is given approx. 2 hours prior to blood leveling time. This then brings the temperature right on down to subnormal; continue the antibiotic so that it keeps the temperature subnormal until it just can't keep it subnormal any more and it comes up to normal. It will be found that the patient is now well and not likely to relapse. If blood leveling time is reached (the time is always stated on the instructions and contraindications write-up) and the temperature continues to rise, you have not used the correct antibiotic and must at this point change to another kind of antibiotic.

Each antibiotic has its own blood leveling time: penicillin is 24 hours, gephaloridine is 8 hours, streptomycin is 6 hours, etc.

Before administering antibiotics you must ensure that you know exactly what toxicity it is (toxic or poisonous quality the antibiotic has to the patient). For example streptomycin can cause pregnant mothers to give birth to children who have impaired hearing. Renal (kidneys; having to do with them) damage can be caused by certain antibiotics if the person has too much of a certain kind of antibiotic. Therefore, prior to administering any kind of antibiotic ensure that you know the patient's full medical history, as well as knowing exactly what the toxicity of the antibiotic is so that you do not damage the patient.

If not enough antibiotic is given or if it is the wrong kind for that disease the temperature will not be heavily affected or at best sinks to normal without going subnormal. This condition can go on and on and the patient relapses.

Also if antibiotics are given too briefly the temperature goes to subnormal, the antibiotic ceases to be given, the patient feels better, then probably relapses—gets ill all over again.

The above important three error situations are:

NOT ENOUGH WRONG KIND STOPPED TOO SOON.

To these can be added:

GIVEN TOO IRREGULARLY.

This last is almost always present when you give the patient the bottle. This is a common medical error. The patients aren't doctors, seldom take the medicine correctly and often not at all. Antibiotics should be handed out and seen taken.

Where there is a large number ill, the times can be standardized for the group. For instance all get it at 3:00 to 3:30, 9:00 to 9:30, etc. Or even 3 hourly can be done this way.

One takes the temperature before giving the pill. (A glass of water or a cigarette before temperature taking gives a false report.) Also in this way one can increase or decrease the dose depending on what the temperature was.

In very sick cases one has to watch the temperature more closely. In this way *every* time the temperature *starts* to rise from the subnormal where you are holding it, you immediately dose the patient.

An antibiotic all by itself cannot depress temperature. It's the reaction of the disease and body that's doing that.

TEMPERATURE

98.6°F or 37°C is normal. A thermometer can be a bit off (.1 or .2 high or low) and temperature can vary a bit for "normal" one person to the next.

Rising temperature (above normal) is a reaction to a disease. Lowered temperature (below normal) is a reaction to a disease being handled by the body or the antibiotic plus the body.

100°F or 37.8°C is well above normal and is a sick temperature. 104°F or 40.5°C is dangerously (possible *death*) high.

97°F or 36.2°C is very satisfactorily subnormal.

Temperature rise is probably a body mechanism to burn up a disease, possibly not. But a slight temperature, a few tenths high, can make a person feel really bad. Then when it gets up higher they feel drifty and with it very high go delirious.

A subnormal temperature doesn't much affect how one feels.

"Chills" come with high temperature.

ADMINISTERING DOSES

The general rule when administering antibiotics is:

1. One gives antibiotics until the temperature comes down past normal to subnormal and comes up to normal again with antibiotics.

After blood leveling time of the first antibiotic the temperature should break (go normal or below), the person going into a sweat. If it doesn't, then it's either not enough antibiotic or the wrong kind.

2. After dosage if the temperature just came down a bit from where it was, that type of antibiotic probably will handle the illness but *enough has not been given*. Increase the amount being given.

If after blood leveling time from the first antibiotic the temperature did not go lower or even rose, it's the wrong *antibiotic*. You change off to another and start all over again.

TAKING EFFECT

The blood leveling period of an antibiotic is always stated on the write-up of the antibiotic (in the box, accompanying the antibiotic). The second administration is usually given 2 hours prior to the blood leveling period. Thus if the blood leveling period is 8 hours the second dose is given 6 hours after the first dose. Take the temperature before the dose and within the next 2 hours take the temperature again and you will know whether the antibiotic is working as the temperature should now be leveling and/or falling.

If the temperature has not leveled or dropped at this period change the antibiotic. When giving antibiotics FO 2187 "Medical Charts" must be followed. If you don't have a medical chart you don't know and can't see how the antibiotic is working.

PAST MALADMINISTRATION

If a person in the past has been treated wrongly with antibiotics, i.e. got taken off as soon as temperature reached normal and was not continued as by rule I or 2, the germ remains dormant and *the area may reinfect at a later date*.

If more antibiotics are then administered the temperature *will* go subnormal and then to normal with the antibiotic. In other words, the cycle will complete. At this point the germ has been killed.

SESSIONS

Before any session, a heavy dose of vitamins should be given, if the person is on antibiotics.

KEY PROCEDURE

When the temperature goes subnormal keep it subnormal until it just won't stay down with the person still taking the antibiotic. The patient will then be well.

The faster you can get the temperature subnormal the better.

SIDE EFFECTS

Antibiotics have side effects, often very bad.

A patient can be allergic to a certain antibiotic meaning he goes red, gets hives, has bad reactions in varying degrees of severity. If so get him on another antibiotic now.

You can test for allergy by scratching the skin and putting a dab of antibiotic on it (not the sugar or protective covering) on a Band-Aid. After a while if the person is allergic to it the area will get red and puffy. This is not usually done unless you are being super cautious.

The chloro and aureo families can affect the sense of balance and early preparations destroyed the sense of balance forever.

All oral antibiotics sooner or later give the patient a stomach ache and indiges-.ion. So they should be taken with milk or after a meal, never with just water.

The *longer you* keep them on an antibiotic the harder it is on the patient's system.

The operating rule is *give enough* of the *right kind* to get a *fast cure*.

If you started on the wrong kind get them on the right kind the moment you detect the error.

DISEASE CYCLES

Diseases have their own cycles of action and time periods if not given antibiotics. Some run for days, some for weeks, some for a lifetime. Gonorrhea for instance lasts a year in man, five years in a woman. Syphilis has its own cure, not an antibiotic, which is "Ehrlich's Magic Bullet," neoarsphenamine *and* Preparation 606, which is a oneshot cure if done right and only kills I out of 10,000. Syphilis untreated is a lifetime cycle and drives one crazy, the condition being known as "paresis." Perhaps modern antibiotics will include it as curative.

Pneumonia runs about 6 weeks on its own if the patient lives.

These disease cycles do not hold true when antibiotics are used. They take as long to cure as it takes to slam the temperature to subnormal and hold it there until it can't be held any longer. 24 to 36 hours is the new cycle for lighter illnesses treated with *properly* dosed *correct* antibiotics.

More serious diseases require longer but mostly because the areas they infect have poorer blood circulation (such as bone infections).

SULFA DRUGS

The oldest antibiotics are the sulfa drugs. These are white tablets usually. Enterovioform for stomach illness is a sulfa drug.

They have a very heavy side effect of dizziness and sometimes delusion (spiders on the wall).

Sulfathiazole is usually now used as a powder to pour in open wounds and it and its brother sulfas are the only ones that can be used "topically" which means as a surface treatment (as different from internal).

They follow when taken internally all the rules of antibiotic administration.

"Gerontal," a trade name for a water-soluble sulfa, is excellent in kidney infections if the rules of antibiotics are followed. It needs large quantities.

You can fall back on sulfa when all else fails.

Sulfas are chemical compounds.

PENICILLIN

Penicillin is the first of the antibiotics made from mould (as in mouldy bread, etc.).

It is the USUAL antibiotic.

It is growing less effective due to diseases getting used to it and medical misadministration of it.

A disease treated with an antibiotic which is not cured, when communicated to another body becomes able in the new body to resist treatment. Thus new antibiotics are continually searched for.

However, penicillin is the basic, usual, antibiotic to use.

A new penicillin (VK) can be taken orally or injected. It would always need to be prescribed by a physician, and the actual dosage would need to be prescribed by a physician, but it could then be taken under the care of an M.O. (Medical Officer).

The oral penicillin VK does work when administered orally (by mouth). Penicillin VK is a potassium salt of penicillin that is stable in stomach acids. It does not have to be shot with a needle.

The type of penicillin that does NOT work when taken by mouth is penicillin G. Stomach acids kill it.

Penicillin G has to be SHOT with a needle. *Procaine* penicillin in 1cc or 2cc amounts, shot into the buttocks with the person lying down on his *stomach* (muscles relaxed), lasts for 24 hours when a 2nd shot is given. Other types of penicillin can also work this way. *Ordinary* penicillin however (*penicillin* G) has to be shot every 3 hours! Read the literature carefully.

If a shot of 24 or 36 hour penicillin hasn't worked in 8 hours to reduce the temperature at least somewhat use some other antibiotic at once.

Penicillin is no good, even when shot, for stomach or bowel complaints like dysentery. It is excellent for other types of bacterial infection. It is usually no good for virus infections.

Oral versus injections of penicillin depends upon the type of and seriousness of the infection. The injectable penicillin cuts the blood leveling time to about half as compared to the oral penicillin. So the injectable penicillin is faster.

If a person is allergic to penicillin some other antibiotic MUST be used.

OTHER ANTIBIOTICS

Chloro _	aureo	_ strepto_	com	pounds are of	fered under a	variety of
trade names. T	he blank fills "ı			'Kemacetin	or some such	spelling is
a company trac	de name for chlo	oro	. Chlorofin	is almost the	same thing.	

Read the literature for the strength of each tablet or shot and what it is good for. You can puzzle this out even in a foreign language.

Follow the literature.

If one doesn't work, another will. Chloro or aureo handles dysentery, stomach and bowel upsets, some viruses and a lot of other things.

VITAMINS

B1 should be given when giving antibiotics or the patient gets depressed as all the B1 gets eaten up by antibiotics, just as alcohol or sleeping pills eat up B1. 100 mg of B1 a day is an absolute minimum for a person taking antibiotics.

B2 is vital to give anyone with stomach and bowel complaints whether he is on antibiotics or not.

Vitamin C is excellent for helping colds and infections. 250 mg is the usual dose a couple times a day. It's much like fruit in that fruit contains a lot of it. If anyone's teeth or gums get sore push in lots of Vitamin C.

So B1 and C are usual along with antibiotics. B1, C and B2 are vital to help clear up stomach and bowel complaints along with antibiotics.

INTESTINAL BACTERIA

Natural intestinal bacteria are vital to digest and handle food. These all get killed off by oral antibiotics and must be replaced.

Yoghurt is the usual remedy and one should eat it for several days, a portion a day after getting well with antibiotics.

The clever French put these exact bacteria in glass vials for daily dosage. This does the same thing even better than yoghurt. It is called "Biolactyl."

NOTE: Under medical supervision, LRH has been handling antibiotics as a ship captain for a long time and has done as well independent biological research. Some of the data (the use of subnormal temperatures) is not known to the medical profession but was discovered by Ron in 1952 when he had to discover it to save an important person's life after two relapses from doctors using older methods. It has since been proven out by many quick successes using antibiotics on ships.

A person treating someone on antibiotics must go over this HCOB very carefully as it is very condensed, very precise and means exactly what it says. When this data is not known some get into long illnesses which are needless.

A person treating another with antibiotics has to know many other things but the above is very vital.

All Div 5 personnel and anyone who will administer antibiotics must starrate, M9, M4 in Qual on this HCOB. Medical charts (see FO 2187 "MEDICAL CHARTS") must be made up so that, in case of any fever, the person will be treated standardly to a speedy recovery.

Compiled from the notes of LRH by Kima Jason Snr MO Flag

for

L. RON HUBBARD Founder Revised by LRH Tech Comps

As assisted by Gene Denk, M.D.

Approved by

L. RON HUBBARD Founder

LRH:GD:LRHTC:LRH:KJ:nt.rd.dr Copyright © 1975, 1978 by L. Ron Hubbard ALL RIGHTS RESERVED

> HUBBARD COMMUNICATIONS OFFICE Saint Hill Manor, East Grinstead. Sussex

HCO BULLETIN OF 14 JUNE 1977-1 HCO BULLETIN OF 16 JUNE I 972 RA- 1 ADDITION OF 12 JUNE 1979

Remimeo

PAID COMPS SIMPLIFIED—ADDITION 1 C/S SERIES 81RA AUDITOR'S RIGHTS MODIFIED—ADDITION 1

HCO PL 1 May 79 DIANETIC CLEAR SPECIAL INTENSIVES introduces a new 5-hour intensive. This is for the purpose of getting a Dianetic Clear check and rehabilitation only.

For the successful completion of this intensive you may count 3 Paid Completion points with a bonus of a further 3 points when the person then re-signs for the next or another service as verified by HCO.

The DTS may count a 5-hour Dianetic Clear Special Intensive as a 1/2 on the intensive part of his statistic (see HCOB 16 Sun 72RA, C/S Series 81 RA).

L. RON HUBBARD Founder

As assisted by CS-5 I/T

LRH:AG:gal Copyright A) 1972, 1975, 1976, 1977, 1979 by L. Ron Hubbard ALL RIGHTS RESERVED

HUBBARD COMMUNICATIONS OFFICE Saint Hill Manor, East Grinstead, Sussex

HCO BULLETIN OF 6 FEBRUARY 1978RA REVISED 16 MARCH 1978 RE-REVISED 4 DECEMBER 1979

Remimeo

(Cancels: HCOB 6 Feb 78R-1 Addition of 16 Mar 78, "LSD and the Sweat Program—Addition"; HCOB 30 Apr 78, "The Sweat Program Further Data." Re-revises and re-titles the original bulletin of this date, "LSD and the Sweat Program.")
(Revisions not printed in a different type style)

THE PURIFICATION RUNDOWN REPLACES THE SWEAT PROGRAM

Refs: HCOB 5 Nov 74 DRUGS, MORE ABOUT

HCOB 31 May 77 LSD

HCOB 25 Oct 71 DRUG DRYING OUT

HCOB 2 Jun 71 Study Series 2 Issue I CONFRONTING

(This issue has been revised to incorporate data from recent research into the progress of cases in view of the current environmental and drug scene, and to give the full steps of the new Purification Rundown.)

(The Purification Rundown does not supplant technology developed and in use especially in Narconon for persons currently on drugs and apt to experience withdrawal symptoms when taken off of them. The rundown would be begun only after such technology was applied.)

(While it is being published now as a holding action until the Purification Rundown is issued as an individual package, this issue does contain the rundown as it has been piloted.)

(We are not concerned with handling bodies with the Purification Rundown. Our concern is freeing the individual up spiritually. The only dosages recommended are those classified as food. There are no medical recommendations or claims for it. The only claim is future spiritual improvement.)

(This data is released as a record of researches and results noted. It cannot be construed as a recommendation of medical treatment or medication and it is undertaken or delivered by anyone on his own responsibility. I receive no percentage of fees for administering this rundown and my development of it is a contribution and gift to my friends.)

Glossary: Any words you find in this HCOB which you do not understand can be found in a normal dictionary or in the Dianetics and Scientology Technical Dictionary or are explained in the following text.

The planet has hit a barrier that prevents widespread clearing—drugs and biochemical substances. These can put beings in a condition that can prevent case gain.

That's the situation today.

What would you give for a rundown that undercut every case on the planet and could be administered by technicians who did not require long periods of training?

Sweeping breakthroughs have been made recently through my 29 year study of the progress of cases against the environmental factors and biochemical aspect of our current society. One immediate result of this is the Purification Rundown.

The Purification Rundown is simply a program to clean out and purify one's system. Based on the original Sweat Out Program, it is a new much more thorough and much faster version of that program, streamlined by the introduction of the sauna bath for sweating, and with a much broader use.

It should be clearly understood at the outset that the Purification Rundown is not a substitute for any kind of processing.

Rather, because of the biochemical problem that besets society today, it is the undercut that has become necessary to prepare the majority of pcs for making optimum case gain from their processing.

In point of fact, the Purification Rundown is for anyone.

BIOCHEMICAL FACTORS

By "biochemical" is meant:

The interaction of life forms and chemical substances.

BIO means life; of living things. From the Greek "BIOS," life or way of life.

CHEMICAL: of or having to do with chemicals.

"Chemicals" are substances, simple or complex, which are the building blocks of matter.

We live in a chemical oriented society.

One would be hard put to find someone in the present-day civilization who is not affected by this fact. The vast majority of the public is subjected every day to the intake of food preservatives and other chemical poisons including atmospheric poisons, pesticides and the like. Added to this are the pain pills, tranquilizers and other medical drugs used and prescribed by doctors. And we have as well the widespread use of marijuana, LSD, Angel Dust and other street drugs which contribute heavily to the scene.

I have even found that there is such a thing as the "drug personality." Drugs can apparently change the attitude of a person from his original personality to one secretly harboring hostilities and hatreds he does not permit to show on the surface. While this possibly is not always the case, it does establish a linkage between drugs and increasing difficulties with crime, production, program execution and the modern breakdown of the social and industrial culture.

These factors are *all* part of the biochemical problem.

WHY "PURIFICATION"?

We have known since 1968 that it is a mistake to try to do mental and spiritual handling on somebody who has been on drugs. People who have been on drugs do not make case gain until the drugs are handled. In the early '70s the Drug Rundown was developed and put into broad use and it included the auditing out of drugs, medicines and alcohol.

In 1977 I issued HCOB 1 May 77 in which I stated that LSD apparently stays in the system, lodging in the tissues and mainly the fatty tissues of the body and is liable to go into action again, giving the person unpredictable "trips."

The "restimulation" experienced by people who had been on LSD appeared to act as if they had just taken more LSD.

As it has been stated that it only takes 1/millionth of an ounce of LSD to produce a drugged condition and because it is basically wheat rust which simply cuts off circulation, my original thinking on this over the years was that LSD sticks around in the body. That basically is the idea underlying the original Sweat Program. The remedy given was to sweat it out.

From the most recent research developments, it now appears that:

Not only LSD but other chemical poisons and toxins, preservatives, pesticides, etc., as well as medical drugs and the long list of heavy street drugs (Angel Dust, heroin, marijuana, etc.) can lodge in the tissues and remain in the body for years.

Even medicinal drugs such as diet pills, codeine. novocaine, and others have gone into "restim" years after they were taken and had supposedly been eliminated from the body.

Thus it seems that any or all of these hostile biochemical substances can get caught up in the tissues and their accumulation probably disarranges the biochemistry and fluid balance of the body. These substances must be eliminated if the person is to get the most possible gains from mental and spiritual processing.

The operating rule is that mental actions and even biophysical processes (Objectives, etc.) do not work in the presence of drugs.

Drug residues can stop any mental help. They also stop a person's life!

THE ONLY REASON WE ARE HANDLING DRUGS AND DRUG DEPOSITS IN THE BODY IS SO THAT THE INDIVIDUAL CAN *THEN* GET CASE GAIN.

APPARENT GAIN OCCURS BY CLEANING UP THE BODY AND CAN BE SEEN AS AN END ALL IN ITSELF. THIS IS NOT THE CASE.

DRUGS AND BIOCHEMICAL SUBSTANCES CAN *PREVENT* CASE GAIN FROM OCCURRING.

Only when we have accomplished the biochemical handling can we then go onto the next step, the biophysical handling (the relationship of the being to the body, the environment or universe) and then onto mental and spiritual processing.

When you try to move these around and put them out of sequence you get losses.

EXAMPLES: Actual tests have demonstrated that a person who has been on heavy drugs requires up to ten times the time to obtain a result which a non-drug person attained in only 6 to 8 hours of processing. Early tests are also showing that the learning rate of a person who has been on drugs is much lower than a non-drug person. The memory of a person who has been on drugs is such as to remove him from fear of consequences. Rate of case gain is enormously retarded by toxic substances such as drugs.

The reason we can make a breakthrough with this is because of the "Theta-MEST theory" covered in the text *Science of Survival*. Older scientific thought believed all life came from matter, a belief which goes back to the ancient Egyptian priests and remains today the dominant belief of chemists, psychologists and psychiatrists.

A life form is a combination of life itself and the physical universe. Certain elements in the physical universe are highly antipathetic to life and when introduced into life forms, inhibit proper functioning and even destroy.

The being (thetan) of course has potential pictures of these toxic substances and states and as long as they are in the body, these actual substances can restimulate a

being. When they are gone from the body, the constant restimulation can cease. So it is actually a spiritual action that is being done.

A Case Supervisor should be aware of the fact that he is wasting his time if he ignores the above.

The removal of these life-hostile chemical substances from the body of any person apparently speeds, and in some cases even makes possible, case gain. It is even worth doing for its own sake.

The Purification Rundown, therefore, is for anyone.

There is probably not a pc today who is outside this requirement.

THE PURIFICATION RUNDOWN

The rundown is a tightly supervised regimen which includes:

Exercise
Sauna sweat out
Nutrition, including vitamins, minerals, etc., as well as oil intake
A properly ordered personal schedule.

An OCA and IQ Test are given the person before starting the rundown and upon its completion.

With each of these points kept in and the introduction of the sauna bath for sweating out, it is a refined and streamlined version of the original Sweat Out and can be completed in a fraction of the time Sweat Outs have taken in the past. Properly scheduled, with exercise and sauna sweat out done 5 hours a day the program can be completed by many in two weeks time. Some pcs may require more than that, some less.

When The Purification Rundown Is Done: The Purification Rundown could be considered mandatory to any person who has been on LSD or heavy drugs or who has a heavy medical drug history. Such a pc is not likely to get very fast case gain without it.

There are many pcs who have had hundreds of hours of auditing, including Drug Rundowns, who have never done a sweat out of any kind. While tremendous gains have been made by such pcs which are not to be invalidated, there is no doubt but what a large majority of them would benefit by the Purification Rundown and benefit even further from future auditing as a result.

Additionally, there are those who have done Sweat Out Programs in the past who have not experienced all the gain from it possible, or who have skimped or are incomplete on Sweat Outs.

In all cases such as those above, it is a matter for C/S adjudication as to whether or not the person would now do the program.

One would not interrupt a case that was running smoothly and making excellent gains progressively. One would not interrupt an on-going auditing action to throw in such a program randomly.

On the other hand, where a pc is consistently not making the expected gains from his processing, or is not continuing up the Bridge on his grades, a C/S might suspect the need for this program and it now becomes a part of the tech of C/Sing to take this into consideration.

In the case of a pc who has started and is continuing up the grades, it would require the correct programming.

As the Purification Rundown is always done under C/S supervision, it becomes a matter for the C/S to decide.

The Purification Rundown and Auditing: Originally, Sweat Outs were used to debar people from processing, so they were then permitted to be done during processing, which was not the most optimum solution.

Today, as the Purification Rundown via sauna can take as little as two weeks, it is not done concurrently with auditing. The program is done by itself, intensively, to completion under the daily supervision of the C/S.

WARNING

This program can be strenuous and should not be undertaken by anyone who has a weak heart or who is anemic. It is therefore absolutely essential that the following rules are strictly adhered to:

- 1. Any person, before being put on the Purification Rundown, must first have written okay from the Medical Officer or a medical doctor. The C/S and the MO must ensure this prerequisite is kept in.
- 2. The MO must ensure that no one who has a weak heart or who is anemic is allowed onto the program. These points must be checked before the person starts the program. Where the Medical Officer is trained in testing blood pressure and anemia, the tests can be done by him or her. Where there is no trained Medical Officer to do these tests, they must be done by a reliable medical doctor. People with known heart conditions or high blood pressure or who are anemic, and even those with certain kidney conditions must do a program which is of a much lower gradient. An exercise program and nutrition must be worked out for them with a medical doctor.
- 3. The Medical Officer tests are continued periodically as the person goes through the program and if any signs of a weak heart or anemia should appear, the person is taken off the rundown and handled medically.

EXERCISE AND SAUNA

In order to flush the poisons and chemical substances out of the body, the following actions are done.

1. OUTSIDE RUNNING. The first action is outside running. The purpose of this is NOT to generate sweat but to get the blood circulating and the system functioning so that impurities held in the system can be released and are pumped out.

Running increases the circulation throughout the whole body, thus: (a) it carries out cell waste more rapidly and (b) causes the circulation to go deeper into the muscles and tissues so those areas which have been stagnant can now get rid of the accumulation of biochemical deposits and, in the case of LSD, the "residual crystals" which have been stored.

Running is done on a daily basis once the person has been assigned to this program. It is done in a rubberized or vinyl-type sweat suit.

The running should be done on a gradient. If you are so breathless that you can't talk to another while you are running, then you are straining too much, so cut the gradient.

2. SWEATING IN THE SAUNA. The second action, following the running, is sweating. A person goes into the sauna to sweat. The impurities can now be dispelled from the body and leave the system through the pores.

A sweat suit is NEVER worn in the sauna as this acts as insulation much the same as when a diver wears a wet suit to insulate against the cold of the sea. Wearing a sweat suit in the sauna would insulate against the heat and so inhibit and curtail sweating.

Thus far, the use of a dry sauna has proved to be the most successful in inducing profuse sweating on most people. It is possible that some people may sweat more in a wet sauna; it may be that it is an individual matter and it has not yet been fully tested. There is no regulation on the rundown that outlaws the use of a wet sauna. Whichever type of sauna is employed, the whole idea is to use the system which permits the person to sweat the most.

Sweating in the sauna is done at temperatures ranging anywhere from 140 degrees to 180 degrees. It is a matter of what temperature the person can take. Usually, but not always, a person beginning the rundown will start at a lower temperature and work up. Then as he progresses he will find he can take increasing degrees of heat.

On the Purification Rundown, five hours a day are spent on a combination of running and sweating. There are no arbitraries set as to exact time limits for each, but the bulk of the period would probably be best spent in the sauna after the person had gotten his circulation up with running. One would not stint on the running, however, as the most benefit is obtained from the sweating when the circulation has been worked up so that the impurities are ready to be flushed out.

Running and sauna sweat out should be done with another person, as restimulation of past drugs, medicines, even anesthetics, etc., can and often does occur, as the toxins get sweated out. This can include the restimulation of a full-blown "trip" from LSD or other drugs one may have taken. It is a safeguard, therefore, to be accompanied by a partner or twin.

Salt and Potassium: Salt (sodium chloride) is not mandatory for every individual on the program. It is only necessary as a treatment if the symptoms of salt depletion (heat exhaustion) occur. These are clammy skin, tiredness, weakness, headache, sometimes cramps, nausea, dizziness, sometimes vomiting or fainting.

As potassium is lost in sweating, some of the above symptoms can be from potassium depletion. So, if salt does not handle the above symptoms, then one would switch to either potassium gluconate tablets or "salt substitute" which is mainly potassium.

Salt and potassium must be available to anyone who is on the Purification Rundown. Ideally, they would be located very near the sauna, clearly labeled.

Liquids: While on this program, it is important that one drink plenty of water which greatly assists in flushing and cleansing the system out. Additionally, with all the sweating done in the sauna it would be dangerous not to replenish body fluids.

PERSONAL SCHEDULE

It is important that a person on the Purification Rundown maintains a properly ordered personal schedule.

This means that once one has started on the program he must stick to it sensibly and not skip days or do it in a random fashion. It also means that one should get enough sleep.

If one proceeds through the program in an orderly fashion it will be faster and more effective.

NUTRITION

When we speak of nutrition we are not talking about food, as such. We are talking about vitamins and minerals as well, as these are vital to proper nutrition and

vital to the effectiveness of this rundown. We are not, however, talking about "diet" in the overused sense of the word.

Diet and Food Fads

There are NO diets required on this rundown.

The person simply eats what he normally eats and he should make sure he gets some vegetables and that the vegetables aren't cooked to death. Vegetables contain a lot of minerals and fiber as well as some vitamins necessary to his recovery.

We are not food faddists. However, there is plenty of food faddism going on in society and you can easily start such a fad, so this must be watched on the Purification Rundown. If we don't watch it on all this we'll have people eating banana fronds split into diamonds and star shapes and blessed by some deity or other. Or a fad of "three lettuce leaves criss-crossed with two slabs of peanut butter an absolute must 18 times a day" as the only food a person can have.

Food is subject to becoming very faddist and frankly people know very little about it.

I wrote an essay on this subject (HCOB 25 Mar 75 DIET, THEORY OF A NATURAL DIET) to the effect that nobody has ever isolated the proper diet for Homo sapiens. It gives the formula of how one would go about finding the exact and proper diet. It tells you that all this diet faddism is based on no data.

So, there is no thought here of putting the person on any kind of special diet at all. There are no restrictions on what one may eat. We are not even trying to preach against toxic foods or campaign against diet abuses or junk foods or anything of that sort.

We are only trying to handle the *accumulation* of impurities built up in the body. If you wanted to defend your body against all future impurities then that is another program and not part of this one.

What is part of this scene is that a person will need certain nutrition in the form of vitamin intake and minerals.

One follows his normal eating habits. There are, however, some *additions* to the normal eating habits which consist of taking a quantity of "All Blend" oil each day, secondly, drinking lots of water to help flush out the system and thirdly, ensuring that the vitamin and mineral intake is adequate.

To put a person on a diet different than that to which he is accustomed is to introduce a sudden change in the midst of these other changes. A change of diet might be just one too many changes and is an additive to this rundown.

Oil

There is an oil called "All Blend" which has the four essential oils in it (soy, walnut, peanut and safflower oil) which is available in the US in health food stores. If this type of oil is not obtainable elsewhere, one could blend it from these four oils in the proper amounts, or find an adequate substitute. "All Blend" oil would be best but any oil used must be cold-pressed and polyunsaturated. The oil must be kept refrigerated so that it does not go rancid.

Toxic substances tend to lock up *mainly*, but not exclusively, in the fat tissue of the body. (There is no such thing as a fat cell.) The theory, then, is that one could replace the fat tissues that hold these accumulations. The body will actually tend to hold onto something it is short of. Thus, if you try to get rid of something it is short of, it won't give it up. So, in the matter of oil, if the person takes some oil the body might possibly exchange the good oil for the bad fat in the body. That is the basic theory.

It is a theory of exchange. It is based on the Have-Waste formulas and processes which were extant in Scientology in the late '50s. That whole body of data applies to this oil's scene.

(Ref: PAB No. 123 THE REALITY SCALE 1 Nov 57 Vol III, page 136

HCOB 29 May 58 Special Bulletin STANDARD CLEAR PROCEDURE AND AN EXPERIMENTAL ROAD: CLEARING BY VALENCES, Vol III,

page 273

SCIENTOLOGY 8-8008, page 117

ASSOCIATE NEWSLETTER NO. 2, 1953, ca. early May, Vol. 1, page 330 ASSOCIATE NEWSLETTER NO. 7, 1953, ca. late July, Vol 1, page 412)

If one wants somebody to clean up the fat tissue in the body, he had better give the body some fat in order to make up for the fat tissues the body is now releasing or changing. The effort is to get the body to take good oil or fat in exchange for the bad fat it is holding onto. In this way we have some chance of getting the body to release fatty tissue which is impregnated with toxic substances.

How Much Oil?

The exact quantity of oil needed by the person on the rundown has not been definitely established, but it is very likely somewhere between two tablespoonsful and a half a cup. One tablespoonful of oil is not going to accomplish much. Too little oil won't let the body substitute the fat tissue. If too much is given it can cause diarrhea. One way to test for the right amount of oil for the person would be to put him on a scale and keep a close check on his weight. This should be done routinely in any event when a person is on the Purification Rundown. If the fat is being replaced in the body despite the intake of oil then the weight will not go up. If the body is simply assimilating the oil, with no exchange in fat tissue, the weight will go up. Change in weight would tend to indicate whether or not the body was exchanging old fat tissue for new fat tissue or simply adding new fat tissue.

All people, be they fat or thin, have some fatty tissue. Some of course have more fat stored in their bodies than others. On this program we simply want to get rid of the fat that contains the toxic substances, we are not even trying to make people lose weight.

(Worth mentioning here is also the fact, particularly in regard to thin people, that while toxic substances lock up *mainly* in fat tissue it does not mean that the person cannot have drug deposits inside cells.)

One could not expect the results that can be achieved on the Purification Rundown without sufficient oil intake.

Nutritional Deficiencies

Having been an early discoverer and instigator of vitamin therapy over the past 29 years, I know whereof I speak on the subject of nutritional deficiencies. My work covering vitamins and deficiencies, stimulants and depressants and the field of biochemistry goes back to the spring of 1950.

Though I have been interested in vitamins primarily only as they might aid, speed or assist auditing, my research along this line has been extensive. This is not to devalue the work and contributions of others in the nutritional fields.

It takes a mere skimming of the surface of this subject, however, to recognize that the Purification Rundown will not be effective in the face of a vitamin or mineral deficiency in the person.

One of the things that toxins and drugs do is create nutritional deficiencies in the body in the form of vitamin and mineral deficiencies. Obviously a C deficiency, a B

Complex deficiency and a niacin deficiency are brought about by drugs. There may be other deficiencies that we are not aware of at this time. But that list is certain.

Also, alcohol, for example, depends for its effects on a person being able to burn up B1. When it burns up all the B1 in the system the person goes into DTs (delirium tremens) and nightmares.

In the case of other toxic substances the probability exists that other vitamins besides B1 are burned up. What we seem to have hit on here is that the LSD and street drugs burn up not only B1 and B Complex (which we assume they do) but also create a deficiency in niacin in the body and that they possibly depend on niacin (one of the B Complex vitamins) for their effect.

It is easily seen that there is a wide range of toxic substances which create nutritional deficiencies.

It is quite vital that any vitamin or mineral deficiency is being handled while the person is on this rundown.

In the piloting and development of the Purification Rundown, the most effective handling for this was found to be starting the person on the following:

Vitamin A—approximately 5000 IU per day.

Vitamin B Complex—approximately 2 caps per day. Ensure the Vitamin B2 and B6 are balanced (approximately the same amount of each).

Vitamin By—special additional amounts of B1 are required, 250-500 mg or greater daily, depending on the amount of niacin given.

Vitamin C—250-1000 mg daily, depending upon the person's tolerance. (As Vitamin C can cause stomach problems or diarrhea, each person's tolerance must be worked out.)

Vitamin C has to be increased in proportion to the niacin given. Records exist wherein Vitamin C has become so deficient in a drug user that he used up tens of thousands of milligrams per day before he began to eliminate any. Vitamin C deficiencies result in scurvy. "Live C" from raw onions or raw potatoes is sometimes necessary in addition to synthetic C and were the traditional remedies for scurvy.

Vitamin D—approximately 400 IU daily.

Vitamin E—approximately 800 IU daily.

Niacin—100 mg daily to begin.

It is then increased gradiently to as high as 5000 mg. Particularly B1 and C have to keep pace with it as it is increased in dosage.

Cal-Mag—one glass daily, at least.

Multi-Minerals—(a balanced combination of minerals).

These would then be increased proportionately according to need and/or niacin increase as the person progressed on the rundown.

A person may have certain vitamin deficiencies which are not handled by the above. When he routes onto the Purification Rundown he should be sent to the Medical Officer or a medical doctor who would determine what, if any, additional vitamin deficiencies he might have. Any such not covered in the above list would then be handled with specific supplements for those deficiencies.

Vitamins would be taken after meals or with yoghurt. If taken on an empty stomach they could cause stomach burn.

NIACIN

Niacin, as one of the B Complex vitamins, is essential to nutrition. It is so vital to the effectiveness of the Purification Rundown that it requires some extensive mention here.

It can produce some startling and in the end very beneficial results when taken properly on the rundown, along with the other necessary vitamins and minerals in sufficient and proportionate quantities and along with proper running and sweat out.

Its effects can be quite dramatic so one should understand what niacin is and does and have a good R-Factor on it when starting the rundown. Taken in sufficient quantities it appears to break up and unleash LSD, marijuana and other drugs and poisons from the tissues and cells. It can rapidly release LSD crystals into the system and send a person who has taken LSD on a trip. (One fellow who had done the earlier sweat out for a period of months and who believed he had no more LSD in his system took 100 mg of niacin and promptly turned on a restimulation of a full blown LSD trip!)

Running and sweating must be done in conjunction with taking niacin to ensure the toxic substances it releases actually do get flushed out of the body.

Niacin: Background History

Niacin's biochemical reaction is my own private, personal discovery. In the middle of the 1950s, I was doing work on radiation and I worked out that it must be niacin that operated on radiation. I was recently told by a doctor that the Dianazene formula of that time is remarkably workable today.

Niacin runs out radiation. It will often cause a very hot flush and prickly, itchy skin which can last up to an hour or longer. It may also bring on chills or make a person feel tired.

The outpoint in medical thinking has been that they thought the niacin itself turned on a flush. So they invented something called niacinamide to keep from turning on this flush. Niacin all by its lonesome does not turn on any flush. What it starts to do is immediately run out sunburn or radiation. So the niacinamide they invented is worthless and it should be mentioned that it is.

In 1973 someone got a Nobel Prize for curing insanity with niacin, but it was fairly marked that he didn't know the facts of what was actually happening because it was then promptly abandoned as people found that prolonged quantities of niacin "gave very bad side effects." The truth of the matter is that if one continues niacin, always along with the other necessary vitamins in proper amounts, the bad effects will vanish. In other words, the work I did on this was picked up and misapplied and then abandoned. This is the background history of niacin.

Now more recently doctors in megavitamin research have been administering niacin to get people through withdrawal symptoms or get them over bad drug kicks and they have been using enormous doses of, for example, 5000 mg.

I have no personal knowledge that such enormous doses are necessary for handling drugs. It is very possible that, given the combination of all the points on the Purification Rundown, many people would be able to handle drugs with lesser amounts of niacin, something under 5000 mgs.

Niacin Theory

In theory, niacin apparently does not do anything by itself. It is simply interacting with niacin deficiencies which already exist in the cellular structure. It doesn't turn on

allergies; it runs out allergies. Evidently anything that niacin does is the result of running out and running through past deficiencies.

CAUTION: The manifestations niacin produces can be quite horrifying. Some of the somatics and manifestations the person may turn on are not just somatics in lots of cases, in my experience. I have seen a full blown case of skin cancer turn on and run out. So, a person can turn on skin cancer with this and if that should happen if niacin is continued the skin cancer has run out completely.

Other things that may turn on are hives, flu symptoms, gastroenteritis (inflammation of the mucous membrane of the stomach and intestine), aching bones, upset stomach or a fearful or terrified condition. There seems to be no limit to the variety of phenomena that may occur with niacin. If it is there to turn on by niacin it apparently will do so with niacin.

The two vital and proven facts here are:

1. When the niacin was carried on until these things discharged they did run out, as they *will* do. (Sometimes people chicken out on it and don't finish the course and it leaves them hung up. This should not be allowed to happen.)

IT IS A MATTER OF RECORD THAT WHAT TURNS IT ON WILL TURN IT OFF WHERE NIACIN IS CONCERNED.

2. When the niacin dosage was increased and the whole lot of the rest of the vitamins being taken was also increased proportionately, the niacin itself, taken in large amounts, did not create a vitamin deficiency.

Increasing Niacin and Other Vitamin Quantities

Most persons who have done the Purification Rundown started niacin at 100 mgs a day (some took lesser amounts, depending upon tolerance) and increased the dosage as they progressed.

The best results were obtained when niacin was taken all at one time, not split up during the day. Taken with water on an empty stomach it can be very upsetting. It is found to be best taken after a meal or with yoghurt or milk.

To increase the dosage, a specific quantity of niacin was administered each day until the effect that dosage produced diminished. One would then, next day, up the dosage on a gradient, say in amounts of 100 mg. In this way you get an overlap of the old dosage becoming useless and the new dosage being needed. This tended to speed up the action considerably when continued each time the effect of the dosage diminished.

The other vitamins would have to be increased proportionately to niacin at the same time the niacin is increased as they are interacting in the deficiencies and more are needed.

It was found essential that C, B1 and other B vitamins need to be given in ratio to the niacin being fed. In other words, as you up the niacin you would up the B1 and the B Complex. And also as the niacin is upped, the Vitamin C would be upped. These things would have to be kept in ratio.

The theory here is that one, by overdosing one vitamin, can create a deficiency artificially of another vitamin. This is a principle I hit upon as early as 1950 and proved it.

You can actually create a deficiency in C by administering B and calcium. All you have to do is pump those things to the guy in very very heavy dosages and he will develop the deficiency characteristics of C. His teeth begin to hurt. Then when you give

him C the manifestations go away. In other words, an overdose of X and Y can apparently create a deficiency in vitamin Z.

The reason for all this is that a vitamin is making certain changes in the body and these changes to occur fully also require the additional vitamin. But that additional vitamin isn't there. So it gives the manifestation of being in deficiency. All of this is my own private theory; it isn't anywhere else and it hasn't been subjected to tremendous and intensive research. But I sure can turn on a Vitamin C deficiency in anybody by overadministering B and calcium.

In other words, vitamin rations would have to be in proportion to one another.

MINERALS

Between 1945 and 1973 I studied the endocrine system. In 1973 it seemed that minerals and trace minerals operating in the blood stream and circulated by other body fluids were a key to glandular interactions. The theory is: Every gland in the body specializes in one or more minerals and actually that is how they make themselves interact one with another. The endocrine system of the body monitors the endocrine system of the body apparently through minerals.

As various drugs upset the whole endocrine system of the body you can see that the moment you start administering vitamins and sweat out and things like that you're going to get a mineral demand in the body. Therefore, there would need to be certain mineral dosages right along with the rest of this package.

The principle here is that by giving one or two vitamins in excess amount you can create a nutritional deficiency of another vitamin which isn't being given or isn't being given in enough quantity.

Thus, what could slow down the Purification Rundown and make it appear unflat would be a nutritional failure—a failure to flank the niacin on either side by sufficient amounts of the other needed vitamins and minerals in proportion and a food intake which includes vegetables and oil.

In such a case one would be looking at *created* nutritional deficiencies—not conditions which were there to begin with to be run out.

Not knowing these things is probably what made the medics earlier believe that niacin had side effects. The side effects were probably somatics and manifestations half run out and deficiencies created by not flanking niacin with the other vitamins and minerals and oils necessary to cause a rebuild.

CAL-MAG

Calcium is a must where any healing or exchange process is involved as it is a basic building block. But more important, it is calcium which affects the nervous system. I do not know the total relationship between calcium and toxic substances (and neither does anyone else) but it actually exists. The rationale back of this is that calcium in deficiency sets a person up for spasms. Nerve spasms occur in the absence of calcium. A person who thinks he is in high tension or something of the sort may simply have a calcium deficiency.

Calcium would be administered in company with magnesium. Magnesium itself has been proven necessary to keep the nerves smoothed out. The proven ratio is one half the quantity of magnesium to the quantity of calcium.

Something else odd about calcium is that it has to have an acidic base to operate in. If the system is too alkaline the calcium will not release the positive ion which makes it possible for the calcium to operate in the cellular structure and go through the vein walls and the intestinal walls and so forth. In other words, in an alkaline system

calcium is ineffective and inactive. So this brings us up to vinegar, which would add the acidic base. With calcium, magnesium and vinegar, in their correct quantities, in water exactly per the recipe, we have Cal-Mag. That is what "Cal-Mag" is and what it does. I developed and worked this out in 1973 against the very best biochemical background and references and tests.

Calcium and magnesium can be taken in order to prevent sore muscles. Cal-Mag has been found to have the added benefit of balancing out the Vitamin B1 taken, as Vitamin B1 taken without calcium can cause serious teeth problems due to causing an imbalance of vitamins and minerals.

The Cal-Mag formula, as given in HCOB 5 Nov 74 DRUGS, MORE ABOUT is repeated here:

- 1. Put one level tablespoon of calcium gluconate in a normal sized glass.
- 2. Add 1/2 level teaspoon of magnesium carbonate.
- 3. Add 1 tablespoon of cider vinegar (at least 5% acidity).
- 4. Stir it well.
- 5. Add 1/2 glass of boiling water and stir until all the powder is dissolved and the liquid is clear. (If this doesn't occur it could be from poor grade or old magnesium carbonate.)
- 6. Fill the remainder of glass with lukewarm or cold water and cover.

It will stay good for 2 days.

NOTE: There is a warning about Cal-Mag. Variations from the above can produce an unsuccessful mess that can taste pretty horrible. It can be made incorrectly so that it doesn't dissolve and become the most unpalatable, ghastly stuff anybody ever fed anybody. Possibly made incorrectly it is even unworkable. Made *correctly* it is a very clear liquid, quite pleasant to take and palatable. So the directions should be followed very explicitly to produce a proper Cal-Mag, pleasant to take and very beneficial.

MANIFESTATIONS

Various manifestations turn up on the Purification Program and these can vary widely from person to person. Anything from insect bites to a full blown restimulation of an LSD trip may turn on and these all simply run themselves out and blow as the program is continued. If there are heavy drugs to be flushed out it is not uncommon for the person to experience a restim of whatever the effects of the drug or medicine were when he first took it. Old injuries or old somatics may turn on, flare up for a brief spell and vanish.

It is important to note that a given manifestation which turns on may turn on and vanish wholly or partly in any given day. Then it may turn on again the following day but less. If one increases the vitamin and mineral dosage at this time, the manifestation will turn on again. But it will be less. These things don't become more and more violent day by day, they become less and less day by day, providing the whole Purification Rundown is continued properly. At length, the vitamins, minerals, etc. no longer turn the manifestation on and it is gone. There is evidence that no amount of vitamins and mineral dosage above a certain final level for the given individual will turn the manifestation on again. The trick is to take a proper gradient with the vitamins and minerals. When you go out gradient they can turn on awfully hard so don't get in a rush. And don't chicken out either.

Emotions that have been shut off may start to reappear. The person can blow through stupidity and become more aware. He may find he can do actions more easily and consequences start to take on a new meaning to him. Memory can return.

At first some individuals may feel other-determinism about doing this program but that will gradually change and he or she will want to do it on his own determinism and for his or her own welfare. Most individuals embrace it with enthusiasm.

As long as the precautions listed earlier are well taken and the procedure followed exactly as given, the solution to any manifestation is to continue the program until the phenomenon blows. The manifestations become less and less frequent until finally they cease altogether.

TRIPS

If a person is having trips during the program, he should take a lot of extra Vitamin B Complex and Vitamin C in correct ratio to other vitamins as these aid the body, especially the liver in getting rid of the drugs in the system. Normally the vitamins and minerals in the program are sufficient for the body to handle the residual drugs which come out.

ADMINISTRATION

The advices on the administration of the Purification Rundown are taken from the practical experience of large pilot projects. They should not be lightly disregarded. One may find that people administering the program tend to enter their own fads and hobbies into it, or needing it themselves, avoid delivering it. The Purification Rundown runs best when purely delivered.

Any org or person administering it should:

- A. Get a signed release or quit claim from the person as is usual.
- B. See that the person understands that the action is being undertaken to help free him as a spirit and is not a medical treatment.
- C. No medication of a medical nature; vitamins, minerals and oils are food.
- D. Brief the person as to what he can expect and why, making no promises.
- E. Getting his promise to follow orders and complete the rundown and not blow it because it's uncomfortable or because he is lazy or has other appointments.

Testing

A battery of tests should be done on the individual and should be done before and after the Purification Rundown. These would include OCA, IQ, any learning rate tests that may exist and any other tests which would give a before and after picture of the person. These of course, include weight, blood pressure, etc.

The Purification Program must be tightly supervised to be successful. The program is done under the close supervision of the Medical Officer, the Purification Program In Charge and the Case Supervisor.

Purification Program In Charge

The In Charge will be the D of P (for org public) or the DPE or other appointed person (for org staff). The Program I/C must closely supervise each person's progress on the program and must ensure the program is done faithfully and with all points of the program in. When supervising a large group, the Program I/C is assisted by one or more deputies and a Purification Program Admin, who maintains the progress board, handles filing in pc folders and transports folders to and from the C/S.

The person's daily schedule must be set up so that he is always running or sweating in the sauna with at least one other person. It is important, especially when a group of people are doing the Purification Program at the same time, that musters and

roll calls are held by the Program I/C or his deputy. Where individuals are not doing the program in a group, they should twin up and each twin assumes responsibility for the other and sees that he does the program fully.

Anyone not keeping to his schedule or the program as written is handled by the Program I/C with warnings, cramming, chits, or ethics, as needed.

THE PROGRAM I/C IS RESPONSIBLE FOR SEEING THAT EVERYONE PARTICIPATING IN THE PROGRAM GETS THROUGH IT CORRECTLY AND COMPLETELY AND ATTESTS TO IT UPON COMPLETION.

Medical Officer

Before beginning the Purification Program, a person must first get written Medical Officer okay. The Medical Officer gives a person okay to go onto the program only after ensuring that the person's blood pressure is normal and that he is not anemic. The M.O. does these checks himself where he is trained to do so. He also checks for any vitamin and mineral deficiencies the person may have and gets him onto a program of vitamin and mineral supplements to correct this. A thorough medical examination by a doctor may, in some cases, be required before a person is given a medical okay to begin the Purification Program.

While on the program, the person daily reports in to the Medical Officer who issues him his vitamins, minerals, niacin and oil and sees how he is doing. Blood pressure and anemia checks are redone as needed. He also writes up any needed medical reports on the person and these are immediately filed in his pc folder for the C/S to inspect.

Case Supervisor

C/S okay to begin the program is required. The C/S then continues to supervise the progress of each person on the program on a daily basis.

It must be noted that this is a fully C/Sed action.

Daily Reports

Each program participant writes a daily report which includes:

- 1. How long he jogged.
- 2. How long he sweated in the sauna.
- 3. Vitamins taken and in what amount.
- 4. Minerals taken and in what amount.
- 5. Niacin taken and in what amount.
- 6. Cal-Mag taken and in what amount.
- 7. Salt taken and in what amount.
- 8. Weight (include any gain or loss).
- 9. Any occurrences, somatics, restimulations.
- 10. Wins.

The daily reports are given to the Program I/C or his deputy or are placed in his basket. They are read by the I/C to ensure the person is doing the program and then filed in his pc folder, which goes in to the C/S.

The C/S verifies each person's daily progress (initialling the daily report and any medical reports to show he has inspected them) and writes orders to correct any out-tech found, such as not taking the right vitamins, etc.

The folder is returned to the Program I/C who checks the written C/S and executes any C/S orders, such as getting the person back onto the correct vitamins, getting the person to attest, and so on. The program is run in this fashion until it is completed.

END PHENOMENA

The purpose of this program is very simply to clean out and purify one's system of all the accumulated impurities such as drugs, insecticides and pesticides, food preservatives, etc., etc. For someone who has taken LSD or Angel Dust this would include getting rid of any residual crystals from the body.

When this has been accomplished the program is complete.

As the person goes through the Purification Program, one should be able to see an improvement in his physical well-being as he rids the system of its accumulated impurities.

Obviously if the person is still feeling the effects of past drugs or chemicals going into restimulation, the program cannot be considered complete and must be continued until all these manifestations have turned off completely.

The product of this program is a purified body, free from the impurities, drugs, etc., that had accumulated in it.

It is up to the C/S to send the person to attest when the above product has been achieved.

A continuation of the vitamins, minerals, oil, vegetables and Cal-Mag, at least at the rate of recommended daily requirements in balanced amounts is wise after the rundown is completed. A sudden cessation of such a heavy vitamin dosage can itself produce a letdown. It is possible the person should come off them on a steep gradient rather than abruptly. Particularly, where drug damage to the brain or nerves has occurred, the body needs these things to rebuild itself. If one doesn't do the above there can be a brief apparency of a letdown.

Remember that the person has probably been leading an unhealthy life without proper nutrition, sleep and exercise so it would be a good idea to recommend moderate daily dietetic and exercise disciplines so he will stay healthy, having nothing to do with therapy.

If such a letdown occurs the C/S should take the above into account, otherwise he may be puzzled. He will find a certain number skimped the rundown are unflat but the majority of such simply went back to an exerciseless, five packs of cigs a day, vitamin and mineral deprived life. Such regimen recommendations are up to people who specialize in them. No fads please. The C/S must remember that the person should now be restored to any interrupted program or C/Sed for his next level or, if he is also PTS. should be de-PTSed. For most the next C/S would be Objective Processing. The person has not finished his processing with the Purification Rundown. He has just cleared the way to get real case gains.

LENGTH OF PROGRAM

One should be able to get through the whole program in two weeks at five hours a day. Some will take more and some will take less.

If the procedure in this HCOB is exactly followed this will not become a long, drawn-out action.

SUMMARY

With the Purification Program we now have the means to get rapid recovery from the effects of the accumulation of the environmental chemical poisons as well as the medical drugs and street drugs which inhibit the progress of cases.

By reducing the time required for sweat out and increasing its efficiency, we are able to make the Purification Program a single, easily completed step.

With the inclusion of vitamins, minerals and oils we are able to work toward restoring the biochemical balance of the body and make it possible for the body to reconstruct itself from the damage done by drugs and other biochemical substances.

We have brought the person up to the level where he is now ready for processing and can truly achieve biophysical and then mental and spiritual gain.

From this step alone one will see some sparkling results.

The Purification Rundown should be ideally followed by auditing. The type of auditing most beneficial for the next step is "Objective Processing." An enormous body of work exists for this next level, none of which is changed by the Purification Rundown. The Purification Rundown only undercuts it. As the world sinks we get below it to prop it up!

Let's give this program a total push and take a major step toward a drug-free society and planet!

L. RON HUBBARD Founder

LRH:gal Copyright © 1978,1979 by L. Ron Hubbard ALL RIGHTS RESERVED

The Purification Rundown has as its sole purpose the handling of the restimulative effects of drugs and toxic residuals on a spiritual being. The Purification Rundown is a spiritual activity based on and administered according to the doctrine and practices of the religion of Scientology as set forth in the writings of L. Ron Hubbard and adopted by the Church. No part of the rundown is intended as the diagnosis, prescription for, or treatment of any bodily or physical condition or ill. The Church is not responsible for the handling of any bodily or physical condition or ill, it being the responsibility of the individual to seek the competent medical advice and treatment of his doctor in such matters.

THE BOARDS OF DIRECTORS of the CHURCHES OF SCIENTOLOGY

HUBBARD COMMUNICATIONS OFFICE Saint Hill Manor, East Grinstead, Sussex

HCO BULLETIN OF 6 FEBRUARY 1978RA- 1 ADDITION OF 20 DECEMBER 1979

Remimeo

THE PURIFICATION RUNDOWN —ERRATA AND ADDITIONS

Amendment to HCOB 6 Feb 78RA, THE PURIFICATION RUNDOWN REPLACES THE SWEAT PROGRAM

ERRATA

In HCOB 6 Feb 78RA, THE PURIFICATION RUNDOWN REPLACES THE SWEAT PROGRAM, under "Exercise and Sauna," page 167, in the twelfth paragraph from the top of the page, a clarification was omitted at the end of the last sentence. This paragraph, with the full clarification added, is amended to read:

"Running is done on a daily basis once the person has been assigned to this program. It is done in a rubberized or vinyl-type sweat suit when persons are not also being given sauna or steam bath treatment. When the Purification Rundown is being delivered with the sauna, the rubberized or vinyl-type sweat suit is omitted in running but the running is still done and is a necessary part of the rundown."

In other words, when the person is doing the Purification Rundown standardly and using the sauna he must also run to work up his circulation prior to going into the sauna, but he does not wear a rubberized or vinyl-type sweat suit when he runs. When a sauna is not available, some but much slower results are obtained by running in a rubberized sweat suit, as in the original Sweat Out Program, which has now been supplemented by my later discoveries.

ADDITIONS

Exercise and Sauna

As stated in HCOB 6 Feb 78RA, the bulk of the 5 hours daily period of running and sauna sweat out is best spent in the sauna after the circulation has been worked up by running.

It should be reemphasized here that the 5-hour period is NOT 50% exercising and 50% sauna. The rundown gives best results and works like a bomb with a much lower percentage of time exercising and a much higher percentage in the sauna.

Sauna

When people get too warm or feeling faint, or when the body temperature gets too high in the sauna, it is permissible for one to go out and take a shower and then go back into the sauna. One could get over-heated to the point of simply keeling over due to the heat, and the handling for this is to take a cold shower. People who are having a hard time spending consecutive hours in the sauna are permitted to do so.

A similar manifestation can be caused by lack of salt or potassium, so one must watch for any symptoms of salt or potassium depletion and handle such manifestations with extra salt intake or potassium gluconate tablets, as covered on page 168 of HCOB 6 Feb 78RA.

It is advisable not to fall asleep in the sauna as overheating or salt or potassium depletion could occur while one was asleep.

Steam Baths

Steam baths, at similar temperatures to the sauna, can be used by themselves when available. They serve much the same purpose as the dry sauna and it has been suggested that a steam bath may even work faster, but this has not been tested or confirmed. The steam bath is not preferable to a sauna but produces a similar effect. Either can be used.

The same tips and precautions apply to the use of a steam bath as to the sauna.

Eucalyptus Oil

A small quantity of eucalyptus oil is sometimes added to the steam in a steam bath or similarly used in some saunas.

In a modern sauna or steam bath, the procedure is to simply put one or two capfuls of eucalyptus oil in a bucket of water in the room. As it then evaporates (the oil will evaporate before the water does), more can be added as needed.

Some people don't like the smell of eucalyptus at all, while others find it pleasant. If the solution is too strong it can cause watering of the eyes or nausea in some cases. Thus, one would survey before using it and, if used, it should be in appropriate small quantities.

Used correctly, eucalyptus has been reported to be beneficial in clearing up the lungs and clearing the sinuses. One person has reported his voice smoothing out as a result of using eucalyptus oil in the sauna.

It is not a mandatory step on the Purification Rundown, but as an optional step the data given here on the use of eucalyptus oil in the sauna or steam bath should be known.

Whether or not eucalyptus is used, it goes without saying that a sauna or steam bath should be kept hygienic and free of odors by scrubbing the room at least once, or oftener, daily.

L. RON HUBBARD Founder

LRH:nc Copyright © 1 978,1979 by L. Ron Hubbard ALL RIGHTS RESERVED

HUBBARD COMMUNICATIONS OFFICE Saint Hill Manor, East Grinstead, Sussex

Remimeo

HCO BULLETIN OF 23 MARCH 1978RA REVISED 14 NOVEMBER 1979

(CANCELS BTB 16 Dec 73, Word Clearing Series 51, WORD CLEARING ERRORS.)

(Revisions not printed in a different type style)

Word Clearing Series 59RA

CLEARING WORDS

(Ref: HCOB 7 Sep 74 Word Clearing Series 54

SUPERLITERACY AND THE

CLEARED WORD

HCOB 17 Jul 79 I Word Clearing Series 64

THE MISUNDERSTOOD WORD,

DEFINED)

In research concerning Word Clearing, study and training done with various groups over the recent past months, it has become all too obvious that a misunderstood word remains misunderstood and will later hang a person up unless he clears the meaning of the word in the context of the materials being read or studied *and also* clears it in all of its various uses in general communication.

When a word has several different definitions, one cannot limit his understanding of the word to one definition only and call the word "understood." One must be able to understand the word when, at a later date, it is used in a different way.

HOW TO CLEAR A WORD

To clear a word one looks it up in a good dictionary. Dictionaries recommended are The Oxford English Dictionary or the Shorter Oxford Dictionary and Funk and Wagnalls Standard English Dictionary.

The first step is to look rapidly over the definitions to find the one which applies to the context in which the word was misunderstood. One reads the definition and uses it in sentences until one has a clear concept of that meaning of the word. This could require ten or more sentences.

Then one clears each of the other definitions of that word, using each in sentences until one has a conceptual understanding of each definition.

The next thing to do is to clear the derivation—which is the explanation of where the word came from originally. This will help gain a basic understanding of the word.

Don't clear the technical or specialized definitions (math, biology, etc.) or obsolete (no longer used) or archaic (ancient and no longer in general use) definitions unless the word is being used that way in the context where it was misunderstood.

Most dictionaries give the idioms of a word. An idiom is a phrase or expression whose meaning cannot be understood from the ordinary meanings of the words. For example, "give in" is an English idiom meaning "yield." Quite a few words in English have idiomatic uses and these are usually given in a dictionary after the definitions of the word itself. These idioms have to be cleared.

One must also clear any other information given about the word, such as notes on its usage, synonyms, etc. so as to have a full understanding of the word.

If one encounters a misunderstood word or symbol in the definition of a word being cleared, one must clear it right away using this same procedure and then return to the definition one was clearing. (Dictionary symbols and abbreviations are usually given in the front of the dictionary.)

EXAMPLE

You are reading the sentence "He used to clean chimneys for a living" and you're not sure what "chimneys" means.

You find it in the dictionary and look through the definitions for the one that applies. It says "A flue for the smoke or gases from a fire."

You're not sure what "flue" means so you look that up: it says "A channel or passage for smoke, air or gasses of combustion." That fits and makes sense so you use it in some sentences until you have a clear concept of it.

"Flue" in this dictionary has other definitions, each of which you would clear and use in sentences.

Look up the derivation of the word "flue."

Now go back to "chimney." The definition "A flue for the smoke or gases from a fire," now makes sense so you use it in sentences until you have a concept of it.

You then clear the other definitions. One dictionary has an obsolete definition and a geological definition. You would skip both of these as they aren't in common usage.

Now clear up the derivation of the word. One finds in the derivation that it originally came from the Greek word "kaminos," which means "furnace."

If the word had any synonym studies, usage notes or idioms, they would all be cleared too.

That would be the end of clearing "chimney."

CONTEXT UNKNOWN

If you don't know the context of the word, as in Word Clearing Methods 1, 5 (when done from a list), 6 or 8, you should start with the first definition and clear *all* definitions, derivation, idioms, etc. as covered above.

"WORD CHAINS"

If you find yourself spending a lot of time clearing words within definitions of words, you should get a simpler dictionary. A good dictionary will enable you to clear a word without having to look up a lot of other ones in the process.

CLEARED WORDS

A CLEARED WORD IS ONE WHICH HAS BEEN CLEARED TO THE POINT OF FULL CONCEPTUAL UNDERSTANDING BY CLEARING EACH OF THE COMMON MEANINGS OF THAT WORD PLUS ANY TECHNICAL OR SPECIALIZED MEANINGS OF THAT WORD THAT PERTAIN TO THE SUBJECT BEING HANDLED.

That's what a cleared word is. It is a word that is understood. In metered Word Clearing this would be accompanied by a floating needle and very good indicators. There can be more than one F/N per word. Clearing a word must end in an F/N and VGIs. Off the meter this would be accompanied by very good indicators.

The above is the way a word should be cleared.

When words are understood, communication can take place and with communication any given subject can be understood.

L. RON HUBBARD Founder

LRH:gal Copyright © 1978,1979 by L. Ron Hubbard ALL RIGHTS RESERVED

HUBBARD COMMUNICATIONS OFFICE Saint Hill Manor, East Grinstead, Sussex

HCO BULLETIN OF 19 SEPTEMBER 1978R Issue I REVISED 31 JANUARY 1979

NED Checksheets All Supervisors All C/Ses

All Auditors

(Revisions not printed in a different type style)

THE END OF ENDLESS DRUG RDs

(Ref: HCOB 19 Sep 78R THE END OF ENDLESS Iss II DRUG RUNDOWNS REPAIR Rev. 31.1.79 LIST)

The possibility of running a Drug RD flat on a pc is totally zilch and the reason for this is that there have been innumerable cultures in the several universes that were far more drug oriented than this one. And even on a person that's not manifesting drugs and hasn't taken any this lifetime, you can collide with these cultures and universes if you keep pushing it.

Over the years some pcs have had Drug Rundowns which stretched interminably into hundreds of hours. And some pcs have had drugs handled once, only to have them rehandled and then rehandled again at some later date in what appear to have been endless Drug Rundowns.

This has been largely due to the listing and running of whole track drugs or, through Dianetic auditing errors, the collision with and restimulation of early drug cultures on the track.

This endless auditing of drugs can have built up charge which is preventing the pc from getting all the gain possible from his next grade, or it can even act to prevent him from wanting further auditing.

There is an end to endless drug handling.

We have it now in a rundown which is called The End of Endless Drug Rundowns Repair List.

THE END OF ENDLESS DRUG RUNDOWNS REPAIR LIST

(Ref: HCOB 19 Sept 78R, Issue II, Rev. 31.1.79, same title.)

A prerequisite for this rundown is the C/S 53RL to F/Ning list. (The C/S 53 is not included as a part of the rundown itself, but is done separately as a set-up action.)

When properly set up, the pc is given THE END OF ENDLESS DRUG RUN-DOWNS REPAIR LIST and any reading items handled as indicated.

This rundown is for those pcs who have previously been run on an old Drug Rundown, done by old style drug handling. (Rarely, if ever, would it apply to a person audited on the NED new Drug Rundown as covered in HCOB 15 July 71RC, NED Series 9RB, DRUG HANDLING.)

THE END OF ENDLESS DRUG RUNDOWNS REPAIR LIST resolves the situation for a pc who has been overaudited on drugs, who has been misrun on drugs, who has had an endless Drug Rundown and/or who has bypassed charge on auditing on drugs.

It simply and terminatedly cleans up any overrun, misrun or unrun drugs and the charge left with the pc as a result of these. In fairly short order it gets the pc truly completed on the subject, in good shape and ready to continue on his next case action.

A lot of cases will now be sorted out and the speed of moving up the Bridge will be greatly increased.

NEW ERA DIANETICS DRUG RUNDOWN A SEPARATE ACTION

The NED Drug Rundown (HCOB 15 July 71 RC, Issue III, IMPORTANT URGENT, C/S Series 48RD, NED Series 9RB, DRUG HANDLING) is an entirely separate action from THE END OF ENDLESS DRUG RUNDOWNS REPAIR LIST.

The NED Drug Rundown is for beginning Dianetic pcs or those who have not previously had a Drug Rundown.

Its steps have been arranged to prevent the endless running and rehandling of drugs.

You can always find more drugs on the track. What you're interested in is this lifetime and this body. This doesn't mean you don't run track on the Drug RD, you just don't push it. Don't ask for whole track drugs. When you list out the drugs, medicine and alcohol a pc has taken, you only want the ones he has taken this lifetime.

Objectives are run first on the pc. Each *reading drug, medicine or alcohol the pc has taken this lifetime is then* run narrative, followed by preassessment then prior assessment and, *as a final step,* more Objectives are given to bring the pc into PT after the engram running. The full and complete steps are listed in HCOB 15 July 71RC, URGENT IMPORTANT, C/S Series 48RD, NED Series 9RB, DRUG HANDLING and HCOB 22 June 78R, NED Series 2R, NEW ERA DIANETICS FULL PC PROGRAM OUTLINE.

These refined and thorough steps allow the Drug Rundown to be taken to a flat point of freedom from the harmful effects of this lifetime drugs, medicine and alcohol and an F/Ning drug list.

Where the old Drug Rundown took hundreds of hours and sometimes had to be repeated, the NED Drug Rundown requires only a few intensives to accomplish the final, finished result.

With the tech of these two separate rundowns—one for the new pc, one for handling the pc who has been run and rerun on drugs old style—we truly have an end to endless drug handling.

THE END OF ENDLESS DRUG RUNDOWNS REPAIR LIST is to be put to full use to rapidly handle those pcs who have been stalled and plagued by endless drug handling.

I expect each org and mission to get it applied and get such pcs advancing!

L. RON HUBBARD Founder

LRH: jk Copyright © 1978,1979 by L. Ron Hubbard ALL RIGHTS RESERVED

HUBBARD COMMUNICATIONS OFFICE Saint Hill Manor, East Grinstead, Sussex

Remimeo All Dn Auditors All C/Ses

HCO BULLETIN OF 19 SEPTEMBER 1978R Issue II REVISED 31 JANUARY 1979

(Revisions in this type style)

THE END OF ENDLESS DRUG RUNDOWNS

REPAIR LIST

(Ref: HCOB 19 Sep 78R, Iss 1, Rev. 31 Jan 79, THE END Of ENDLESS DRUG RDs.)

The End of Endless Drug Rundowns Repair List is the rundown for handling a pc who has been overaudited on drugs, who has had an endless Drug Rundown done by old style drug auditing, and/or who has bypassed charge on auditing on drugs.

A prerequisite for the rundown is that the pc is first set up for the rundown with a C/S 53RL to F/Ning list. (The C/S 53 is not part of the rundown itself but is required as a set-up action which is done separately.)

The End of Endless Drug Rundowns Repair List is then delivered as a rundown in itself.

Assess it Method 5 and handle in order of largest read.

NOTE: This list can be assessed on Dianetic Clears, Clears and OTs, but where a reading item calls for any Dianetic auditing (items 7 and 9) it is NOT done. (Ref: HCOB 12 Sep 78, DIANETICS FORBIDDEN ON CLEARS AND OTs.) On Clears, OTs and Dianetic Clears the handling on such items is to simply indicate the read.

1.	WAS THE DRUG RUNDOWN CONTINUED PAST THE POINT WHEN YOU WERE NO LONGER AFFECTED BY DRUGS?	
	(Indicate. Ask pc if he can find that point.)	
2.	WAS THE DRUG RUNDOWN CONTINUED PAST THE POINT WHEN YOU WERE RELEASED FROM THE EFFECTS OF DRUGS?	
	(Indicate. Ask pc if he can find that point.)	
3.	ON THE DRUG RUNDOWN, WERE YOU RUN ON AN UNCHARGED DRUG?	
	(Find which drug wasn't charged and indicate it shouldn't have been run. May be more than one uncharged drug; handle each <i>by indicating on each.</i>)	
4.	ON THE DRUG RUNDOWN, WERE YOU RUN ON AN UNCHARGED INCIDENT OR ITEM?	
	(Find which and indicate it shouldn't have been run. There may be more than one; handle each <i>by indicating on each</i> .)	
5.	ON THE DRUG RUNDOWN, WERE YOU ASKED TO LIST WHOLE TRACK DRUGS?	
	(Indicate that this may have restimulated drugs he was not affected by in this lifetime.)	

6.	ON THE DRUG RUNDOWN, WERE YOU PREVENTED FROM GETTING GRADES OR OTHER AUDITING? (Indicate.)	
7.	ON THE DRUG RUNDOWN, WAS AN INCIDENT OR CHAIN LEFT UNFLAT? (Indicate. Flatten the incident or chain R3RA.)	
8.	ON THE DRUG RUNDOWN, WAS AN INCIDENT OR CHAIN OVERRUN? (Indicate it. Spot the flat point.)	
9.	ON THE DRUG RUNDOWN, WAS A CHARGED DRUG NOT RUN? (Find which and handle per NED Drug RD steps.)	
10.	WAS THE DRUG RUNDOWN CONTINUED PAST THE POINT WHEN YOU FELT THE DRUG LIST WAS F/NING? (Indicate. Ask pc if he can spot that point.)	
11.	WERE YOU NOT ALLOWED TO DECLARE YOUR DRUG RUNDOWN COMPLETE? (Indicate. Let pc say what he/she wishes on this.)	
12.	WERE YOU TOLD YOU WERE A DRUGGIE WHEN YOU WEREN'T? (Indicate it, and that pc isn't a druggie.)	
13.	WERE YOU AUDITED ON DIANETICS OR NEW ERA DIANETICS AFTER DIANETIC CLEAR? (If so, indicate that Dianetic auditing should not have been continued past Dianetic Clear.)	
14.	ON THE DRUG RUNDOWN, WAS SOMETHING ELSE WRONG? (Indicate. Have pc tell you what he/she thinks this was. If no F/N, turn it in to a Scientology C/S to handle.)	

L. RON HUBBARD Founder

LRH:dr.clb Copyright © 1978,1979 by L. Ron Hubbard ALL RIGHTS RESERVED

HCO BULLETIN OF 24 SEPTEMBER 1978RA Issue I REVISED 21 FEBRUARY 1979

Remimeo Auditors Cl IV Grad Checksheet Tech/Oual

(All changes are in this type style) (Ellipses indicate deletions)

(NOTE: Some auditors have had trouble with this rundown. It has therefore been extensively revised as per this issue. Before running a pc on this rundown, get the auditor M9ed and M4ed and starrated on the RD. Also make sure that he can operate a meter and do TRs if he has trouble with it in the future. These changes in this RD are considerable and are for immediate use and the earlier rendition of it is not to be used. Out-Int as a case condition along with R3RA audited over and beyond Dianetic Clear are primary reasons for case bogs. The percentage of out-Int may be as much as 75% in any given area. Therefore the Int RD run with NED on non-Clears and the End of Endless Int Repair Rundown are the most important single auditing actions an auditor can do and will produce the most surprising results when the condition is present and is expertly audited.)

Interiorization Rundown Series 4RA

URGENT—IMPORTANT

THE END OF ENDLESS INT REPAIR RUNDOWN

We needed a rundown that would handle what, for some pcs, has been an endless trail of repair of repair of Int.

I have now fully researched and developed the process to handle this and can release it for broad use.

THE END OF ENDLESS INT REPAIR RUNDOWN is just that.

It is the answer to Int troubles.

The rundown consists of running Int by Recall by a very precise and simple method.

At first glance it would not seem possible that such a process would handle the more resistive-appearing Int repair problems which keep coming up on some pcs. This appearance is deceptive, however, as the process is very, very effective. It runs lightly and easily on pcs, but with far-reaching results.

Skillfully handled, it quite miraculously smooths out and resolves Int on both new pcs and those pcs on whom Int repeatedly kicks in.

Of course an Int Rundown has to be run, per HCOB 4 Jan 71R, but when it is later found that the Int Rundown must be repaired then this rundown is used.

It does not replace the original Int Rundown, which has been newly revised with several more buttons and New Era Dianetics commands added (HCOB 4 Jan 71R). Rather, it complements it.

The End of Endless Int Repair RD can be run on Dianetic Clears . . . as it addresses Int with Recalls....

(NOTE: It can NOT be run on any pc or pre-OT in the Non-interference Zone (those between R6 Solo and OT 111 attest). As the End of Endless Int Repair RD is a major action, not a repair action, it is forbidden to be run on anyone in the Noninterference Zone.

Where a person in the Non-interference Zone has been run on End of Endless Int he should finish up his current Solo level as feasible and get onto his next Solo level.

Anyone who has been run on End of Endless Int while on OT III should be finished up as feasible on Solo OT III and gotten onto NED for OTs.)

In certain isolated cases this process could be used as a *preliminary* method for handling Int on pcs who are weak or ill and not immediately up to running engrams or secondaries, or it could be used to cool down out-Int on a new pc who exteriorizes on Objectives and has not yet had a Dn C/S-1 or any NED auditing.

But it is not a substitute for the revised Int Rundown and in the above instances you may find the pc may eventually need the revised Int Rundown itself.

The prime purpose and use of the End of Endless Int Repair Rundown is, exactly as its name implies, to handle an endless "repair of repair of repair" of Int. If a regular Int Rundown has been done and Int continues to kick in after fully standard Int correction, the End of Endless Int Repair Rundown is the answer. It effectively resolves persistent Int problems.

WHEN TO RUN AN END OF ENDLESS INT RUNDOWN

When an auditor or C/S encounters out-Int on a case there is a choice of what action to take to handle it. The choice depends on what actions have been taken previously on the case on the subject of Int.

The first thing to determine is whether or not Int is actually out. You cannot audit a person on anything else besides Int, if Int is out. You also cannot run anything which is not charged (reading), as to do so hangs the pc with a wrong/uncharged item. An auditor getting a read on the Int section of the C/S 53 must be careful to verify that this is a valid read, and not a false read or protest read. This is very important as you must not audit a pc on Int if it is not charged, and you must not audit a pc on anything else if Int is out.

You determine whether the pc has already had an Int Rundown, and whether it was correctly done or flubbed. If it was flubbed were Dianetic errors repaired with an L3RF on the Dianetic chains? Has the pc had an Int Rundown Correction List? (These must be determined because the End of Endless Int Rundown is not a substitute for the Int Rundown, and it does not substitute for an Int Rundown Correction List. Dianetic errors must be repaired with an L3RF.) These must be determined by folder study and FES of the Int Rundown and any repairs of Int Rundown.

If the pc has had an Int Rundown and it has been flubbed, you would do an Int Rundown Correction List and handle all of the various actions necessary, providing this is within the normal time span of the rundown. Don't try this months or years later. The End of Endless Int Rundown will not repair flagrant Dianetic errors. If the pc is having or was recently given an Int Rundown which has bogged or failed, then an Int Rundown Correction List including repair of any Dianetic errors is to be done. If the pc still has out-Int despite having had the Int Rundown and it has been repaired and all that is usual and ordinary has been done, then you would do the End of Endless Int Rundown.

You must determine whether the pc is a Dianetic Clear, or whether he has become one somewhere along the line. If the pc has had Dianetic Clear rehabbed since the original Int RD, check the dates to determine whether the pc was run on the Int RD by R3R or R3RA when he was a Dianetic Clear. If so this can be repaired by indicating to

the pc that he was run on the Int RD on R3R or R3RA after Dianetic C/ear. If these Int Dianetic chains are now reading, repair them by assessing an L3RF and indicating. (Do not get into running or continuing any R3R or R3RA on a Dianetic Clear.) If the person is a Dianetic Clear and Int is still out for some peculiar reason best known to Man or beast, the only choice we have is the End of Endless Int Rundown.

The way to determine whether Int is out is normally by assessment of the C/S 53 buttons, and it is on this prepared list that out-Int is most often detected. You don't flatten the button, or try to handle the button that was found on the C/S 53. This is the one exception on the C/S 53 whereby you do not just F/N it on the C/S 53 and go on. We have to examine the condition of the person on the subject of Int as above, to determine which way to go. Therefore you stop right there with a C/S 53, being careful to verify the fact that you actually have a read on Int, and not a false read or protest read. (And remember that some pcs, especially when Int has been run or repaired when it wasn't charged, can get so protesty on the subject that Int will now give a false read whenever it is mentioned due to protest. An auditor's TRs, metering and obnosis of the pc and whether the pc is in session or not have to be bad for this to occur, or for the auditor to now fail to determine whether it is a valid or false read on Int.) Having determined that you do have a valid read on Int, you would not proceed with the C/S 53, but end off the session.

INT RUNDOWN TABLE

The following table tells the auditor and C/S which way to go when handling out-Int. Once filled out this table should be kept with the pc Folder Summary in front inside of the pc folder beneath the pgm. And the table should be updated.

		Yes	No
A.	IS THE READ ON INT A VALID READ?		
	Is there any evidence of the pc having been run on Int due to a false or protest read?		
	Any evidence of the read being caused by a Mis-U word?		
	(If 'yes' on above get 'False read?' and 'Protest?' cleaned up or the Mis-U cleared and recheck the buttons on Section A of C/S 53 to find out if Int is charged.)		
В.	HAS THE PC HAD A FULL INT RUNDOWN?		
	(If 'no' or incomplete, it would have to be repaired and completed. NOTE: The Int RD would NOT be run on a Dianetic Clear, Clear or OT as they are not to be run on Dianetics in any form.)		
C.	HAS THE PC HAD AN INT RUNDOWN CORRECTION LIST?		
	(If not, and there is any evidence of errors or lack of expected result, this should be done before continuing the Int RD or doing End of Endless Int Rundown. And if the pc has had several Int Rundown Correction Lists, realize that either the auditor can't make a list read, or is only getting false reads.)		
D.	HAVE ANY R3R OR R3RA DIANETIC ERRORS ON THE INT RUNDOWN BEEN CORRECTED WITH AN L3RF?		
	(If not get these renaired as continuing the RD or doing End of		

Endless Int Rundown won't solve R3R or R3RA errors.)

E. IS THE PC A DIANETIC CLEAR OR ABOVE?

Was the pc a Dianetic Clear when the Int RD was run on him by R3R or R3RA?

(If 'yes' to either above, you must not run any Dianetics but if Int is still out after repairing any errors the End of Endless Int Rundown can be done on a Dianetic Clear. It can NOT be done between R6 Solo and OT III attest.

If the pc was run on Dianetics on the Int RD after Dn C/ear, the first action is to indicate the error of running Dianetics after Clear, and then repair any reading Dianetic Int chain with an L3RF, taking care to handle the reading lines by indication only, and not get into any running of Dianetics. This action alone will often cure any Int trouble on a Dn Clear, but if Int is still reading you can now handle it with the End of Endless Int Rundown.)

THE END OF ENDLESS INT RUNDOWN PROCEDURE

Having determined that you are going to do the End of Endless Int Rundown from the table above, you proceed as follows:

1. The auditor has the pc demonstrate the various flows. Remember that this must not be arduous because it is actually almost auditing to do this and the person's Int is out. If the pc is a Triple pc, have him demonstrate Flows 1, 2, 3. If the pc is a Quad pc, have him demonstrate Flows 1, 2, 3, 0.

(Do not engage in flying ruds, Word Clearing, Touch Assists, Havingness or any other auditing over out-Int.)

- 2. Assess the End of Endless Int Rundown buttons. Take the largest read.
- 3. You then proceed to run this button with the End of Endless Int Rundown. This is done by assessing the flows. Take the flow that reads the largest and using the Recall Process that applies to that flow, run it until an F/N is achieved.
- 4. Then reassess all flows. You'll find the one you ran will be F/Ning. Another flow will be reading. Run the best reading flow by the Recall Process until it F/Ns. You repeat this procedure until all flows F/N.

If during the period you are running these flows on that button, the pc has a large cog, F/N, GIs, remember that you may have blown all flows. At that moment without interrupting the pc's cognition you realize that you are finished with assessing the flows of this button. For caution's sake, you check the button to see if it now reads. Of course it will F/N.

- 5. You now reassess the whole End of Endless Int Rundown button list. The whole list might F/N at this point. On the other hand it might not. If you get a read on this assessment, you treat it exactly the same as you did priorly, (steps 3, 4, 5). You keep this up until you get an F/Ning assessment of the Int buttons.
- 6. You then wait a week and reassess the Int buttons list again. If you get a read, check for false read, check for protest. Make sure it is a valid read that you have and if it is, you treat that button exactly the same as above and proceed (per steps 3, 4, 5).

When you get an F/Ning assessment of the Int buttons after the one week wait, the End of Endless Int Rundown is complete, and the pc is sent to declare.

THE INT BUTTONS

GO IN
WENT IN
PUT IN
INTERIORIZED INTO SOMETHING
WANT TO GO IN
CAN'T GET IN
KICKED OUT OF SPACES
CAN'T GO IN
BEING TRAPPED
FORCED IN
PULLED IN
PUSHED IN
EXAMPLE:
Int button assessed: PUT IN
Assess the four flows with the wordings for that button but without using the word "Recall":
F1: you were put in something x
F2: you put another in something
F3: others put others in something x
F0: you put yourself in something sf
Flow 2 reads best, so run Flow 2 to F/N, using the entire Recall command (i.e. all a time when you put another in something"). Reassess all four flows, as above, g the same Int button
Examples of the running commands for "PUT IN" would be:
If F1 reads: "Recall a time when you were put in something." (to F/N.)
If F2 reads: "Recall a time when you put another in something." (to F/N.)
If F3 reads: "Recall a time when others put others in something." (to F/N.)
If F0 reads: "Recall a time when you put yourself in something." (to F/N.)

CAUTIONS AND C/S TIPS

The only time you check the button again while assessing flows is when the pc has had a cog, F/N, GIs, at which time you must suspect that the whole button has blown. This by the way happens in Int Rundowns and is the commonest cause of overrun Int.

There is another way of addressing this if the pc isn't getting cognitions to amount to anything. When you get all flows on a button F/Ning, you can end off the session and check the next day to see if the flows are still F/Ning. It some times happens where you have a not very responsive pc, that it takes several days of assessment of the flows which F/Ned yesterday to carry the F/N through a whole day. These flows often read again the next day. This is because you are running Recall Processes, and Recall Processes are simply key-outs. Therefore you are getting something keying in and keying out and keying in and keying out. This is eventually overcome. Where you are doing this day-to-day handling of the same button, it would be vital to check the button for read before you assessed the flows on it the next day.

The one-week wait is a compromise for the 3 to 10 day key-out period; you can't say wait for 3 to 10 days, so it is set at one week. During the rundown there may have been a momentary stir-up of some kind, such as a tiny ripple on an auditor's TRs rendition, or a badly mishandled origin that could cause an ARC break needle, or something like this could happen, so if you wait a week such trouble will key out, before you assess the buttons list again. Or you may have been riding a win, a persistent F/N on one button, when the whole subject of Int is not handled, and you will get environmental restimulation. Remember you are only handling Recalls, and a little more Recalls run will probably blow it for good. So you are waiting a week to see if the environment keys him in again. You reassess a week later and if the buttons are all clean, fine. But if something reads on the week later assessment that must mean an engram or something is pretty close to the surface still. You then handle it again and this time the little point that was missed will turn up and that will be the end of that. You handle the buttons to F/Ning assessment and then that is the end of that. The End of Endless Int Repair. (There is no second wait for another week.)

Now of course if during the one-week wait the pc gets keyed-in again or originates or by reason of BIs or manifestation that Int is still out, you would not robotically wait out the whole week before giving the next session, as you now know he is not on a persistent F/N, and you know there is more to handle.

And on the reassessment of the buttons after the week wait, the auditor must again be sure that it is a valid read on Int and not a false or protest read before he launches off into running anything again. False reads on the assessment, protest reads, or the pc suffering from something else entirely besides out-Int can cause a false read on assessment of the Int buttons. Hence the necessity to be sure you have a valid read before you proceed. And if the pc is caved in or BIs about it there is a little checklist that tells a C/S what to do about that too.

The things that could go wrong are rather simple and are few in number. These are:

- *a)* Int wasn't out in the first place,
- *b)* The pc has been run on false reads,
- *c)* The pc was suffering from something else entirely other than out-Int,
- *d)* The auditor's TRs are bad, or broke the Auditor's Code,
- e) The auditor's metering was bad, giving wrong assessments,
- f) The auditor overran F/Ns, or reran a flow that just F/Ned invalidating the F/N just gotten,

- g) Pc had a Mis-U on the word 'Recall' and was trying to run through engrams on the Recall Process.
- h) The pc had a major cog on the subject of Int, blowing the whole thing and the auditor went on, overrunning the Int Rundown or End of Endless Int Rundown,
- i) Pc was audited on some other action other than Int while Int was out—such as rudiments, Touch Assists, Word Clearing or any other auditing or assist action, including illegal 2-way comms about his case or auditing, coffee shop or eval or inval by his 'friends' or others between sessions,
- j) Errors on the original Int RD weren't repaired before starting the End of Endless Int Rundown.

If a C/S can't tell by folder inspection which of these it is he can have the pc interviewed by a D of P to find out, or even get the above assessed to find out which it is.

VITAL DATA ON INT RD END PHENOMENA

Exteriorization is not the EP of the Int Rundown. If it happens that the pc goes exterior during the RD, you end off gently as in any other auditing. But that is not the EP, and you may have to pick him up again later and complete the Int RD or handle it with the End of Endless Int Repair Rundown.

THE EP OF THE INT RUNDOWN IS NO MORE CONCERN OR TROUBLE WITH EXTERIORIZATION OR INTERIORIZATION.

This is generally accomplished by auditing the pc to an F/Ning Int button list.

But there is another phenomenon that can occur while running Int. IT IS VITAL THAT AN AUDITOR DOES NOT MISS THIS SHOULD IT HAPPEN.

It goes like this: You're auditing along and suddenly some mass discharges, down comes the TA, you suddenly have a floating TA, and that's it. The pc has hit the EP.

If you proceed past that point you're in trouble. You DON'T then reassess the Int button list and you DON'T continue running Quad Flows, even if all the flows have not yet been run on one reading button.

You do nothing but take your paws off the meter and gently end the session. If you do otherwise you can mess up a case.

It isn't exteriorization. Exteriorization could occur at the same time; however we could not care less because exteriorization is not the EP of the process.

But at ANY point at which the above phenomenon occurs on the Int RD—mass moves off, the TA comes crashing down and you can't keep the needle on the dial because the TA itself is floating—you end off the rundown because you have the EP.

What has happened here is that you've blown the stuck flow of "going in."

Int sends the TA up because the person has plowed deeper into more and more mass and come out of less and less mass. You have been auditing the pc on what has been, for eons, a stuck flow of obsessively going in. At any point in the auditing that stuck flow can suddenly give way. It heaves in the opposite direction, and the stuck flow of "going in" vanishes.

When that happens it's the end of the process, as that is all you want to accomplish with the Int Rundown.

If you were then to check the Int button list (which you DO <u>NOT</u> DO AT THIS POINT) you would find the Int buttons all F/Ning.

REPAIRING REPAIR

Over the years Int auditing has tended to be flubby. Int repair has been far too frequent and even repetitive on some pcs. Some auditors and C/Ses have decided Int RDs were "delicate" or "difficult" or very special. Well, Int is special and sometimes delicate, but it's not difficult.

If an auditor is going to audit the Int Rundown successfully he must be skilled at metering, he must be flubless on R3RA and the commands of the process, and understand the theory of Int. He must know what an F/N is and what a Dianetic EP is and be able to recognize these when they occur.

Much of the Int repair needed stems from errors made by auditors (or C/Ses): running Int when it was not needed, running it with the idea it would exteriorize the pc, auditing the RD over misunderstoods, overrunning the RD. These are all violations of the Auditor's Code, many of them then further complicated by Dianetic errors in running or repairing Int.

There is another factor regarding the original Int Rundown which must not be overlooked. Although it comes under the heading of "overrunning the Int Rundown," it is sometimes neither seen nor understood. In doing the original Int Rundown it can occur that it completes before all flows are run.

EXAMPLE: The auditor runs Flow I on engrams on the revised Int RD, then Flow 2, and suddenly gets a wide, persistent F/N and a dramatic resurge of the pc. The TA goes into lower range and the pc is bright and smiling. Then the auditor, if he's an idiot, proceeds to robotically run Flow 3 and Flow 0. The TA goes back up, the pc's chronic headache turns back on and the pc is set up for an endless repair of Int.

I have seen this happen several times. The Int Rundown finished itself and nobody noticed except the pc. This is probably the most flagrant cause of Int repair and is peculiar to this rundown.

The way to handle this is to rehab the point of completion as best you can and then run the recall version as given above and you will find that it usually comes out straight. The best way to handle, of course, is to do it right in the first place.

But if, added to any or all of the above, you get an Int Correction List misassessed so that what's really wrong is missed and a falsely reading item taken up, you wind up with a mess.

There is no excuse for overrunning the rundown, for Auditor's Code breaks, poor metering or flubby Dianetic auditing.

On the other hand, interiorization, like any other condition connected with engrams, may have many chains connected with it. Thus, the process of day-to-day living can restimulate those chains and throw Int out.

A C/S, faced with the possibility of any or all of the above being wrong could find himself staring into a maze. And he could err and order correction list after correction list, ad infinitum.

The rule is:

THE CORRECT ACTION TO TAKE *FIRST*, IF SOMEONE IS HAVING TROUBLE WITH INT, IS TO ALWAYS GET A THOROUGH FES DONE ON THE ORIGINAL INT RD ITSELF AND ANY INT REPAIRS THAT HAVE BEEN DONE—BEFORE ANOTHER CORRECTION LIST IS ORDERED.

Very often the answer to the puzzle then leaps out.

Get the errors corrected *correctly*. Any misassessed lists, misrun Dianetic chains, code breaks—get it all cleaned up by an auditor who can read a meter and run and repair Dianetics flublessly. Don't let any auditor who isn't flubless on these points near an Int pc.

With the errors truly and standardly handled and out of the way, if Int then continues to kick in, it's not another Int RD or another Int Correction List, it's the END OF ENDLESS INT REPAIR RUNDOWN you use.

Run it to its EP and that will be the end of the trail of endless Int repair.

If the C/S is in doubt about all this and gets into a mess trying to repair chains, he can cut directly onto this repair rundown as above with simply the Recall Processes, and he will get someplace.

AFTER AN INT RD OR END OF ENDLESS INT RUNDOWN HAS BEEN COMPLETED ON A CASE AND DECLARED, THE NEXT ACTION MUST BE A C/S 53, ASSESSED AND HANDLED TO F/NING LIST. THIS MUST BE DONE AS THE NEXT ACTION AND MAY NOT BE LEFT NOT DONE. (The reason for this is that there are other things that can be wrong with a case, all of which are covered on the C/S 53, and these too must be handled.)

There is no reason now for any pc (or C/S) to continue to be plagued with Int troubles .

We have here a rundown which is easily and simply done, which can be run on a Dianetic C/ear, or a pre-OT who is NOT on OT III or ANYWHERE between R6 Solo and OT III attest, on fragile pcs or weak or ill pcs, and is a rescue from overrepair.

L. RON HUBBARD Founder

Revision as assisted by LRH Tech Comps

LRH:LRHTC:dr.clb.jk Copyright © 1978, 1979 by L. Ron Hubbard ALL RIGHTS RESERVED

INT RUNDOWN TABLE

		Yes	No
A.	IS THE READ ON INT A VALID READ?		
	Is there any evidence of the pc having been run on Int due to a false or protest read?		
	Any evidence of the read being caused by a Mis-U word?		
	(If 'yes' on above get 'False read?' and 'Protest?' cleaned up or the Mis-U cleared and recheck the buttons on Section A of C/S 53 to find out if Int is charged.)		
В.	HAS THE PC HAD A FULL INT RUNDOWN?		
	(If 'no' or incomplete, it would have to be repaired and completed. NOTE: The Int RD would NOT be run on a Dianetic Clear, Clear or OT as they are not to be run on Dianetics in any form.)		
<i>C</i> .	HAS THE PC HAD AN INT RUNDOWN CORRECTION LIST?		
	(If not, and there is any evidence of errors or lack of expected result, this should be done before continuing the Int RD or doing End of Endless Int Rundown. And if the pc has had several Int Rundown Correction Lists, realize that either the auditor can't make a list read, or is only getting false reads.)		
D.	HAVE ANY R3R OR R3RA DIANETIC ERRORS ON THE INT RUNDOWN BEEN CORRECTED WITH AN L3RF?		
	(If not, get these repaired, as continuing the RD, or doing End of Endless Int Rundown won't solve R3R or R3RA errors.)		
E.	IS THE PC A DIANETIC CLEAR OR ABOVE?		
	Was the pc a Dianetic Clear when the Int RD was run on him by R3R or R3RA?		
	(If 'yes' to either above, you must not run any Dianetics but if Int is still out after repairing any errors the End of Endless Int Rundown can be done on a Dianetic Clear. It can NOT be done between R6 Solo and OT III attest.		

If the pc was run on Dianetics on the Int RD after Dn C/ear, the first action is to indicate the error of running Dianetics after Clear, and then repair any reading Dianetic Int chain with an L3RF, taking care to handle the reading lines by indication only, and not get into any running of Dianetics. This action alone will often cure any Int trouble on a Dn Clear, but if Int is still reading you can now handle it with the End of Endless Int Rundown.)

HCO BULLETIN OF 24 SEPTEMBER 1978 Issue II

C/Ses Tech/Qual Int Auditors Class IV Grad Checksheet

Interiorization Rundown Series 13

PREASSESSMENT, AESPs AND INT

Although the newly revised Int Rundown uses New Era Dianetics R3RA commands, with the assessed Int button as the running item, the rundown and its repair do NOT include the use of New Era Dianetics preassessment (nor any form of AESPs).

In Int you can only address *Int*. A preassessment addresses something else.

Wins are sometimes reported on the use of preassessment on Int but it is a dangerous and dicey procedure. It isn't really directly addressing Int. That actually violates the law that when handling Int you run only Int, nothing else.

Using preassessment, whereas you might have one win you'll have five failures along with it. Sure, somebody got some wins on it but the next five guys will cave right in and go over the cliff.

The apparency of the win is this: Int flattened and this went unnoticed and then they were running an original item having to do with headaches or some other symptom. This was then preassessed and the person was on the line with R3RA which, of course, can be run *after* you've done an Int Rundown.

So the apparency here is that the use of preassessment handled Int, whereas Int probably had actually flattened first and then the person was able to get gains from the preassessment and auditing that was done.

This could go in the opposite direction. For example, with Int still unflat you go into preassessment, and you're not now addressing the subject of Int itself. You are now into chains that are not Int chains, with the Int chains themselves restimulated but not yet run, or not fully run. So it is actually a violation of basic tech and it would very swiftly get into a tangled mess.

The rule is: WHEN HANDLING INT YOU ADDRESS ONLY INT, NOTHING ELSE. AND YOU DO NOT RUN PREASSESSMENT OR AESPS ON INT.

We have a new, simplified Int Rundown with which to handle it and an extremely workable process in the End of Endless Int Repair Rundown which resolves any persistent Int trouble.

R3RA and preassessment can be run in full by the book, exactly per the New Era Dianetics Series, *after* Int handling has been completed.

L. RON HUBBARD Founder

LRH: dr Copyright © 1978 by L. Ron Hubbard ALL RIGHTS RESERVED

HCO BULLETIN OF 24 SEPTEMBER 1978 Issue III

Remimeo AOs

NED Chkshts

DIANETIC CLEAR

Tech/Qual All C/Ses

All Auditors (Ref: HCOB 12 Sep 78 URGENT—IMPORTANT, DIANETICS HCOs FORBIDDEN ON CLEARS AND OTs)
Missions

(This bulletin revises the definition of "Dianetic Clear," page 113, Technical Dictionary, and the definition of "Keyed-Out Clear," page 221, Technical Dictionary.)

The state of Clear can be achieved on Dianetics.

I have now determined there is no such thing as Keyed-Out Clear. There is only a Dianetic Clear and he is a Clear.

The state of Dianetic Clear means the pc has erased his Dianetic case or mental image pictures; he has attained the ability to be at cause over mental matter, energy, space and time on the First Dynamic.

When this happens the person is not run further on Dianetics. He can be given Touch or Contact Assists (as can Scn Clears and OTs), and can be given NED for OTs once he is OT III. He is not to be given any Dianetic Auditing Assist nor any Dianetic auditing. (He can, of course, receive any actions on the Assist Summary bulletin, *excluding* R3RA.)

The Dianetic Clear, on achieving this state, can be audited on Scientology Grades 0-IV. He would not be run on the R3RA section of service facs, however. On completing Grades 0-IV, he is not run on Power, R6EW or the Clearing Course but goes onto OT I, after doing the Solo Auditor Course.

Should a pc being audited on Dianetics originate that he has achieved Dianetic Clear, or if a Dianetic auditor thinks this has occurred with his pc, the folders must be routed to an org C/S who is Clear or above and who can adjudicate.

(NOTE: No auditor or C/S must evaluate for a pc on this nor feed or coax him to any cognition, which is a comm-evable offense. Clears are made through auditing, not by feeding cognitions to pcs. This is important as someone who has not made Clear will *not* make it on the OT levels.)

Field auditors and missions would route the folders of a pc believed to be Dianetic Clear to the nearest org with a C/S who is Clear, for adjudication and declare of the state.

Such submissions must be handled promptly, so there is no delay put on any individual's progress up the Bridge.

Once declared, the pc folders must be clearly marked "DIANETIC CLEAR." The pc may then be C/Sed to receive Scientology auditing, per the above. The pc is not, however, given any further Dianetic auditing.

LRH:dr Copyright © 1978 by L. Ron Hubbard ALL RIGHTS RESERVED

L. RON HUBBARD Founder

HCO BULLETIN OF 25 SEPTEMBER 1978 Issue I

Remimeo HGC Auditors Scn Chkshts Cl VIII Cl IV Grad

Interiorization Rundown Series 5

QUAD COMMANDS FOR INT BUTTONS

(Cancels BTB 30 Dec 71 IMPORTANT INTERIORIZATION RUNDOWN COMMANDS)

Ref: HCOB 4 Jan 71R Int RD Series 2

EXTERIORIZATION AND HIGH TA, THE INTERIORIZATION RUNDOWN

REVISED

HCOB 24 Sep 78 I Int RD Series 4

URGENT IMPORTANT, THE END OF ENDLESS INT REPAIR RUNDOWN

NOTE: IN USING THESE COMMANDS (R3RA AND RECALLS) DO NOT *EVER* RUN A PC ON FLOW ZERO FOR THE FIRST TIME ON INT. HANDLING INT BY ANY METHOD IS NOT THE TIME TO INTRODUCE A FLOW ZERO ON A PC. A TRIPLE PC CAN BE QUADED *UP AFTER* INT HANDLING IS COMPLETE, BUT IT IS NEVER DONE ON INT HANDLING OR INT REPAIR.

INTERIORIZATION RUNDOWN REVISED

The following are the R3RA Quad Flows commands for each of the Int buttons on the Interiorization Rundown Revised.

1. GO IN/WENT IN:

F1: Locate a time when you went in.

F2: Locate a time when you caused another to go in.

F3: Locate a time when others caused others to go in.

F0: Locate a time when you caused yourself to go in.

2. PUT IN:

F1: Locate a time when you were put in something.

F2: Locate a time when you put another in something.

F3: Locate a time when others put others in something.

F0: Locate a time when you put yourself in something.

3. INTERIORIZED INTO SOMETHING:

F1: Locate a time when you interiorized into something.

- F2: Locate a time when you interiorized another into something.
- F3: Locate a time when others interiorized others into something.
- F0: Locate a time when you interiorized yourself into something.

4. WANT TO GO IN:

- F1: Locate a time when you wanted to go into something.
- F2: Locate a time when you caused another to want to go into something
- F3: Locate a time when others caused others to want to go into something
- F0: Locate a time when you caused yourself to want to go into something

5. CAN'T GET IN:

- F1: Locate a time when you couldn't get in.
- F2: Locate a time when you caused another to be unable to get in.
- F3: Locate a time when others caused others to be unable to get in.
- F0: Locate a time when you caused yourself to be unable to get in.

6. KICKED OUT OF SPACES:

- F1: Locate a time when you were kicked out of spaces.
- F2: Locate a time when you kicked another out of spaces.
- F3: Locate a time when others kicked others out of spaces.
- F0: Locate a time when you caused yourself to be kicked out of spaces.

7. CAN'T GO IN:

- F1: Locate a time when you couldn't go in.
- F2: Locate a time when you caused another to be unable to go in.
- F3: Locate a time when others caused others to be unable to go in.
- F0: Locate a time when you caused yourself to be unable to go in.

8. BEING TRAPPED:

- F1: Locate a time when you were being trapped.
- F2: Locate a time when you were trapping another.
- F3: Locate a time when others were trapping others.
- F0: Locate a time when you were trapping yourself.

9. FORCED IN:

- F1: Locate a time when you were forced in.
- F2: Locate a time when you forced another in.

- F3: Locate a time when others forced others in.
- F0: Locate a time when you forced yourself in.

10. PULLED IN:

- F1: Locate a time when you were pulled in.
- F2: Locate a time when you pulled another in.
- F3: Locate a time when others pulled others in.
- F0: Locate a time when you pulled yourself in.

Each flow must be taken to the basic and the full New Era Dianetic EP: F/N, postulate off (postulate off = erasure) and VGIs. (Ref: HCOB 26 Jun 78RA II, New Era Dianetics Series 6RA, ROUTINE 3RA, ENGRAM RUNNING BY CHAINS.)

THE END OF ENDLESS INT REPAIR RUNDOWN

The following are the Recall Quad Flows commands for each of the Int buttons on the End of Endless Int Repair Rundown.

1. GO IN/WENT IN:

- RF 1: Recall a time when you went in.
- RF 2: Recall a time when you caused another to go in.
- RF 3: Recall a time when others caused others to go in.
- RF 0: Recall a time when you caused yourself to go in.

2. PUT IN:

- RF 1: Recall a time when you were put in something.
- RF 2: Recall a time when you put another in something.
- RF 3: Recall a time when others put others in something.
- RF 0: Recall a time when you put yourself in something.

3. INTERIORIZED INTO SOMETHING:

- RF 1: Recall a time when you interiorized into something.
- RF 2: Recall a time when you interiorized another into something.
- RF 3: Recall a time when others interiorized others into something.
- RF 0: Recall a time when you interiorized yourself into something.

4. WANT TO GO IN:

- RF 1: Recall a time when you wanted to go into something.
- RF 2: Recall a time when you caused another to want to go into something.
- RF 3: Recall a time when others caused others to want to go into something

RF 0: Recall a time when you caused yourself to want to go into something.

5. CAN'T GET IN:

- RF 1: Recall a time when you couldn't get in.
- RF 2: Recall a time when you caused another to be unable to get in.
- RF 3: Recall a time when others caused others to be unable to get in.
- RF 0: Recall a time when you caused yourself to be unable to get in.

6. KICKED OUT OF SPACES:

- RF 1: Recall a time when you were kicked out of spaces.
- RF 2: Recall a time when you kicked another out of spaces.
- RF 3: Recall a time when others kicked others out of spaces.
- RF 0: Recall a time when you caused yourself to be kicked out of spaces.

7. CAN'T GO IN:

- RF 1: Recall a time when you couldn't go in.
- RF 2: Recall a time when you caused another to be unable to go in.
- RF 3: Recall a time when others caused others to be unable to go in.
- RF 0: Recall a time when you caused yourself to be unable to go in.

8. BEING TRAPPED:

- RF 1: Recall a time when you were being trapped.
- RF 2: Recall a time when you were trapping another.
- RF 3: Recall a time when others were trapping others.
- RF 0: Recall a time when you were trapping yourself.

9. FORCED IN:

- RF 1: Recall a time when you were forced in.
- RF 2: Recall a time when you forced another in.
- RF 3: Recall a time when others forced others in.
- RF 0: Recall a time when you forced yourself in.

10. PULLED IN:

- RF 1: Recall a time when you were pulled in.
- RF 2: Recall a time when you pulled another in.
- RF 3: Recall a time when others pulled others in.
- RF 0: Recall a time when you pulled yourself in.

Each Recall Flow must be taken to F/N, VGIs.

(Ref: HCOB 24 Sep 78 I, Int RD Series 4, URGENT IMPORTANT, THE END OF ENDLESS INT REPAIR RUNDOWN.)

L. RON HUBBARD Founder

LRH:dr Copyright © 1978 by L. Ron Hubbard ALL RIGHTS RESERVED

HCO BULLETIN OF 25 SEPTEMBER 1978 Issue II

Remimeo HGC Auditors Class VIII Cl IV Grad C/Ses

(Cancels BTB 6 Jan 71R, same title)

Tech Secs
Qual Secs
Supervisors

Interiorization Rundown Series 14

STARRATE CHECKOUTS FOR INTERIORIZATION RUNDOWN

(Ref: HCOB 4 Jan 71R Int RD Series 2, EXTERIORIZATION & HIGH

TA. THE INTERIORIZATION RUNDOWN

REVISED

HCOB 25 Sep 78 I Int RD Series 5, QUAD COMMANDS FOR

INT BUTTONS

HCOB 24 Sep 78 I Int RD Series 4, URGENT IMPORTANT

THE END OF ENDLESS INT REPAIR

RUNDOWN

HCOB 26 Jun 78RA New Era Dianetics Series 6RA, ROUTINE

3RA, ENGRAM RUNNING BY CHAINS

HCOB 10 Sep 78 NED HIGH CRIME)

INT must be run flawlessly.

It is to be done by a Class IV auditor, skilled in the materials of that level, who is also certificate trained on New Era Dianetics and the running of R3RA.

BECAUSE IT IS MANDATORY THAT:

- 1. COMMANDS OF THE INTERIORIZATION RUNDOWN BE CLEARED EXCELLENTLY FOR THE PC'S UNDERSTANDING,
- 2. THE GOING EARLIER COMMAND BE GIVEN FULLY WITH THE ITEM,
- 3. THE AUDITOR UNDERSTAND FULLY THE THEORY AND COMMANDS HE IS RUNNING.

ALL AUDITORS AND THE C/S OF INTERIORIZATION RUNDOWNS MUST STARRATE WITH CLAY DEMOS ON THE THEORY AND COMMANDS OF THE INT RD.

ALL AUDITORS MUST HAVE AN "OKAY TO AUDIT INT RUNDOWN" FROM THE DIR OF VALIDITY OR THE QUAL SEC BEFORE THEY MAY DO SO.

No auditor may audit a pc on the Interiorization Rundown unless he has passed tough starrate checkouts and excellent clay demos on the materials below, and has an "Okay to Audit Int RD" chit from Qual.

When he has done so, he is qualified and will be able to deliver an Interiorization Rundown to his pc with the exceptional results for which this rundown was intended.

STARRATE CHECKOUTS FOR "OKAY TO AUDIT INT RD"

Auc	litor's	Name:		Org:
I att	est:			
	a)	I am a Senior Class IV or Class	IV Gra	aduate Auditor.
	b)	I am certificate trained on the NR3RA.	lew Er	a Dianetics Course and the running of
Auc	litor's	Attest:		Date:
1. Inte		e following checkouts are to be do upervisor.	ne sta	rrate to a pass from the Supervisor or
1.	CLA	AY DEMO:		
	a)	Lock	k)	Interiorization (as went in)
	b)	Secondary	1)	•
	c)	Engram	1)	The picture erasing
	d)	Chain	m)	F/N
	e)	Picture	n)	Cognition
	f)	Solid	o)	Erasure
	g)	Erasing	p)	Postulate
	h)	Caused	q)	Postulate off
	i)	Exteriorization		= erasure
	j)	Interiorization (as being in)		
2.	CL	AY DEMO: (per HCOB 4 Jan 71 F	R)	
	a)	Commands for running Int by R beginning commands.	3RA,	including the going earlier and earlier
3.	CL	AY DEMO: (per HCOB 24 Sep 78	3 I, Int	RD Series 4)
	a)	The End of Endless Int Repair F	Rundov	wn procedure and commands.
Thi	s audi	tor has done excellent clay demos	on all	of the above.
SUI	PERV	ISOR/INTERNE SUPERVISOR:	:	DATE:
4.	STA	ARRATE:		
	a)	HCOB 4 Jan 71R, Int RD Seri REVISED.	es 2, I	EXT AND HIGH TA, THE INT RD
	b)	HCOB 26 Jun 78RA, NED S RUNNING BY CHAINS.	Series	6RA, ROUTINE 3RA, ENGRAM

c)

HCOB 24 Sep 78 I, Int RD Series 4, URGENT IMPORTANT END OF ENDLESS INT REPAIR RD.

This auditor has passed tough Narrate checkouts on the above HCOBs.				
SUP	SUPER/INTERNE SUPER: DATE:			
5.	This auditor knows his R3RA and Int procedure cold a	and can apply it.		
SUP	ER/INTERNE SUPER:	DATE:		
6.	This auditor has excellent TRs.			
SUPER/INTERNE SUPER:DATE:				
II.	I attest this auditor has been issued an "OKAY TO AU	DIT INT RD" chit.		
DIR	DIR VALIDITY/QUAL SEC:DATE:			
(Route this form to Course Admin for student's folder.)				
		L. RON HUBBARD Founder		

LRH:jk/dr Copyright © 1971, 1978 by L. Ron Hubbard ALL RIGHTS RESERVED

HCO BULLETIN OF 29 SEPTEMBER 1978

FESers All Auditors All C/Ses

FESING OF FOLDERS AND FULL FLOW TABLES

An FES should contain the name of the auditor and name of the C/S, per existing issues.

It now becomes imperative that the name of the auditor be clearly noted on the FFT (Full Flow Table) as well as the FES. In making up FFTs on any Dianetic or NED auditing clearly note the auditor's name, as well as the date and item run by that auditor. Existing FFTs do not need to be redone—just print in the name of the auditor, in different coloured ink (to make it very visible) against the items run by that auditor.

On new FFTs add a column on left side of sheet for auditor's name.

FULL PLOW TABLE							
AUDITOR (Name)	DATE	ITEM RUN	F1	F2	F3	F0	

Some cases have had unreading items, wrong items, run on them, sometimes the auditor changed the pc's item, or even just decided what to run on a pc. These are grave and can have serious consequences on a case.

In order to fully handle such a situation it is imperative that all the data above is available to a C/S or auditor.

L. RON HUBBARD Founder

PC's NAME _____

LRH:dm.dr Copyright © 1978 by L. Ron Hubbard ALL RIGHTS RESERVED

HCO BULLETIN OF 3 OCTOBER 1978

Remimeo NED Checksheet

NED RULE

A NEW ERA DIANETICS AUDITOR MUST UNDERSTAND THE FUNCTION AND PURPOSE OF EACH OF THE R3RA COMMANDS IN A DIANETIC SESSION .

A Dianetic session given in the absence of an understanding of the basic laws of the time track and how the R3RA commands handle and control the time track is a chancy proposition.

You will not have confidence in yourself as an auditor of New Era Dianetics nor get uniformly good results with R3RA until you know this. No rote procedure, L3RF, TR4, or any remedy or solution can take the place of such an understanding.

Every New Era Dianetics auditor is to study the references and demo out what each R3RA command does (showing how it affects the pc and the bank) to a full understanding.

The following are your references:

Dianetics: The Modern Science of Mental Health

Dianetics: The Original Thesis

HCOB 15 May 63 The Time Track and Engram Running by Chains

Bulletin I

HCOB 8 Jun 63R The Time Track and Engram Running by Chains

Bulletin II

HCOB 26 Jun 78RA New Era Dianetics Series 6RA

Routine 3RA Engram Running by Chains

HCOB 27 Jan 74 Dianetic R3R Commands Have Background Data.

L. RON HUBBARD Founder

LRH:mdf Copyright © 1978 by L. Ron Hubbard ALL RIGHTS RESERVED

HCO BULLETIN OF 4 OCTOBER 1978

Remimeo Auditors C/Ses Class IV Grad Tech/Qual

Interiorization Rundown Series 1

INTERIORIZATION HANDLING SIMPLIFIED

(Ref: HCOB 4 Jan 71R Int RD Series 2, Exteriorization and High TA,

The Interiorization Rundown Revised

HCOB 24 Sep 781 Int RD Series 4, Urgent—Important,

The End of Endless Int Repair Rundown.)

Exteriorization

Exteriorization is defined as the act of moving out of the body with or without full perception.

It is the fact of this act which proves that the individual is not a body but an individual. This discovery in 1952 proved beyond any question the existence of a thetan, that the individual was a thetan, not a body, and disproved that Man was an animal, and proved that he was a spiritual being, timeless and deathless.

The issues on exteriorization and interiorization and the handling of out-Int have now been collected into the Interiorization Rundown Series.

We have had the remedy for out-Int, the Interiorization Rundown, for some years now, but we have also had pcs who ran into the need for excessive repair of the remedy itself. Much of this need for repair has stemmed from auditor errors in running or repairing Int, and these have been enumerated on other bulletins.

Whatever the reasons for repair, a simple, effective method of repairing Int was needed. This need has now been filled with the release of the new End of Endless Int Repair Rundown.

With the research that was done to develop this repair rundown which uses Recalls, I have also had the opportunity to reevaluate the original Int Rundown itself. The result is a newly revised Int Rundown.

So we have two very effective new tools for handling Int:

- 1. A simplified Interiorization Rundown
- 2. The End of Endless Int Repair Rundown, which handles Int repair smoothly and terminatedly by a special method of assessment and running it on Recall flows.

The full steps of both of these rundowns are included in issues in the Interiorization Rundown Series.

NOTE: Per HCOB 12 Sep 78, "Urgent Important, Dianetics Forbidden on Clears and OTs," Dianetic Clears, Scn Clears and OTs are not to be audited on the Int Rundown as it uses Dianetics. They may be run on The End of Endless Int Repair RD (HCOB 24 Sep 78 I, Int RD Series 4), as it runs Int on Recalls.

Additionally, the basics on exteriorization and interiorization are covered quite fully in the Int RD Series, particularly in HCOB 4 Jan 71R, Exteriorization and High TA, The Interiorization Rundown Revised.

Any auditor who is going to go near an Int Rundown or an Int repair action must know those fundamentals cold.

He must understand that it is the first of a chain or the first part of an experience or a first experience (basic on the chain of incidents) that has to be run for the chain or incident to erase. In other words, he must understand the principle of getting the earlier beginning to an incident or an earlier incident in order to erase a chains as in R3RA.

He must understand that if one is IN something, he must have gotten into it. And that, therefore, the beginning of an exteriorization is an interiorization.

The full theory on this also is covered in the above HCOB 4 Jan 71R, which the auditor should be fully familiar with.

There is some further data which you should have, on the subject of Int and flows.

Basically, Int is a compound of stuck flows and prior incidents. There is a stuck flow of obsessively going in. In most of the pc's Int engrams you've got an operating trigger that puts him into them. The earlier beginning is always "in." These must be audited out, blown, before you're through with Int.

The way this trigger works is, for example: A pc may blow out of his head with F/N, VGIs on Tuesday. But he has not erased the basic on Int. He went out on a "reaction flow" on Tuesday. On Friday he comes in with his TA at 5. What has happened is the flow has retriggered. He's now blown back in on a "re-reaction flow." Any regular auditing and he will plow in deeper. So you've got to handle his Int terminatedly.

Prior to now, an Int Rundown has been done by clearing and then assessing the Int buttons "went in" and "go in." If one of them read the Int button was first run on Recall Triple or Quad Flows, next on Secondaries Triple or Quad Flows, and then on Engrams Triple or Quad Flows. This handled Int for many, many pcs. But it is probable that one reason we also got so many Int repairs was that in many of these repair cases the pc never ran any basic. Beginning the Int Rundown with Recalls with the stuck flow of "going in" still in operation you could get a key-out, key-in, key-out, key-in repeatedly and not get to the basic.

We had an exteriorization command in the early years which was "Try not to be three feet back of your head," and it exteriorized people. But all that did was unstick the flow and trigger the person out of his head. You're likely to get the same result if you run Int by Recall first crack. You give the command "Recall a time...." and boom, he's out. But he hasn't run the basic on Int.

So if you entered an Int Rundown on a Recall basis you could get some of that mechanism cutting in. And you could get repetitive Int, with the engrams he didn't run out keying in.

There is another phenomenon that can occur. Time itself can be a stuck flow.

You get a certain number of pcs who can't move back on the time track more than minutes. They get stuck on the stuck flow of time. On Recall commands such a pc may F/N very quickly. (Or even on an R3RA command, "Locate a time when you went in."

he may run shallow, he may run only locks and F/N quickly.) Then suddenly he hits the skids and goes hurtling backtrack. The flow is reversed and he doesn't fire out of his head, he fires backwards on the time track, on a restim. And you'll have out-Int repeating itself all over again. That's the rest of the mechanism.

Addressed in R3RA engram auditing properly done, always getting the earlier beginning and/or the earlier incident, these chains of incidents on the stuck flow of going in can be audited out in an orderly fashion on the majority of pcs. You erase the engrams and you dissolve the obsessive stuck flow of going in, and you have the EP of Int.

Or, at some point in the engram auditing the flow gets unstuck enough to heave into reverse, it heaves in the opposite direction and it erases itself and the whole package blows. That, too, is an EP for Int which must not be ignored by the auditor. (See HCOB 4 Jan 71R.)

Thereafter, the pc will usually have no more trouble or concern with Int.

So we are safer entering the Int Rundown by running engrams to begin with, and running only engrams on that rundown, and that is how the revised Int Rundown has now been set up. We had better run the engram chains and their basics out first and then, if repair is needed, repair them with Recalls, using the End of Endless Int Repair Rundown.

MORE ON RECALLS

Entering Int with Recalls has its liabilities, as described above. But there are also definite advantages in having Recalls as a tool to use, as necessary, in running Int on some cases.

You are going to encounter some few isolated instances where the pc can't run engrams for one reason or another. Such pcs can then be audited by the Recall method as given in the End of Endless Int Repair Rundown, using the rundown not as a repair but as a process. Dianetic Clears, Scn Clears and OTs can be handled on out-Int with this method. It can also be used to relieve out-Int on weak or ill pcs until they are up to running engrams.

It is not a fast method. Using the Recall system (per End of Endless Int Repair RD) to run out-Int, can go on and on. In time though, by taking the pc up on a gradient, you can eventually get him to a point where he is actually as-ising engrams, blowing them by inspection. The revised Int Rundown is by far the swifter route for handling a pc initially on out-Int.

However, the use of Recalls is ideal in the handling of *repair* of Int, when it is necessary after an Int Rundown has been done. The End of Endless Int Repair Rundown gives the exact method for assessment of the Int buttons and flows and running these on Recalls as a repair action. And here we get a smooth run on the Recall flows and the resolving of any Int troubles.

Thus, from this research we get a new, simplified version of the Int Rundown and an invaluable process for any Int repair.

Further issues in the Int Rundown Series cover these and other technical data relating to Int.

L. RON HUBBARD Founder

LRH: jk Copyright © 1978 by L. Ron Hubbard ALL RIGHTS RESERVED

HCO BULLETIN OF 16 OCTOBER 1978

Class IV Grad Chksht Class VI Checksheet C/Ses

(Cancels and replaces HCOB 21 Dec 75R Repair List for Prepared Lists.)

REPAIR CORRECTION LIST

Use this list to clean up bypassed charge on improperly done or unnecessary prepared lists or repair actions. This list is done when a pc protests a prepared list or repair action, when BIs are present on the subject of repair or prepared lists or when improper past repair or use of correction lists reads on a correction list.

Assess this list Method 5 and handle all reads. The EP of this list is charge off the subject of repair and prepared lists and the pc happy about being audited. This list can, if necessary, be reassessed and taken to an F/Ning assessment.

The words "prepared list," "repair" and all other words on this list should be fully cleared with the pc before assessing this list on him. However, if the pc is very upset and the words have not yet been cleared, assess the list to handle the charge and check with the pc for any MUs on the assessment. (Ref: HCOB 9 Aug 78 II CLEARING COMMANDS)

1.	HAVE YOU GONE EXTERIOR IN AUDITING?	
	If the pc has never had an Int RD, do an Int RD per HCOB 4 Jan 71R Int RD Series 2 EXTERIORIZATION AND HIGH TA THE INT RD REVISED if you have checked out on the Int Series and are a NED auditor.	
	If the pc has had an Int RD, do an Int RD Correction List Revised (HCOB 29 Oct 71 RA) or end off for C/S instructions to do an End of Endless Int Repair RD per HCOB 24 Sep 78 I URGENT IMPORTANT END OF ENDLESS INT REPAIR RD.	
2.	HAS YOUR INT RD BEEN MESSED UP? Do an Int RD Correction List or end off for C/S instructions to do the End of Endless Int Repair RD.	
3.	DO YOU HAVE AN OUT-LIST? L4BRA.	
4.	HAVE YOU HAD TOO MANY PREPARED LISTS DONE ON YOU? Indicate. Itsa E/S itsa to F/N or Date/Locate the first successful prepared list.	
5.	HAVE YOU HAD UNNECESSARY REPAIRS? Indicate. Itsa E/S itsa to F/N or Date/Locate the first valid repair.	
6.	HAS AN AUDITOR MISSED A READ? Get what, itsa E/S itsa to F/N, or handle as needed.	
7.	DID YOU THINK SOMETHING SHOULD HAVE READ WHEN IT DIDN'T?	
	Get what, itsa E/S itsa to F/N, or handle as needed.	
8.	HAS AN ITEM NOT READ WHEN IT SHOULD HAVE? Get what, itsa E/S itsa to F/N, or handle as needed.	

9.	HAS THERE BEEN A FALSE READ?	
	Indicate. Itsa E/S itsa to F/N.	
10.	WERE YOU TOLD SOMETHING READ WHEN YOU DIDN'T SEE HOW IT COULD HAVE? Get what, indicate it was a false read. Itsa E/S itsa to F/N.	
11.	DID THE AUDITOR TAKE UP AN ITEM WITH NO CHARGE ON IT? Indicate. Itsa E/S itsa to F/N.	
12.	WERE YOU GIVEN A PREPARED LIST TO HANDLE HIGH TA WHEN YOUR TA WASN'T HIGH? Indicate. Itsa E/S itsa to F/N.	
13.	WERE YOU GIVEN A PREPARED LIST TO HANDLE LOW TA WHEN YOUR TA WASN'T LOW? Indicate. Itsa E/S itsa to F/N.	
14.	HAS THERE BEEN A TIME WHEN YOU DIDN'T WANT TO DO A PREPARED LIST AND THE AUDITOR DID ONE ANYWAY? Indicate. Itsa E/S itsa to F/N.	
15.	HAS THERE BEEN A TIME WHEN YOU DIDN'T WANT TO GET A REPAIR ACTION AND YOU WERE GIVEN ONE ANYWAY? Indicate. Itsa E/S itsa to F/N.	
16.	WHILE BEING AUDITED ON A PREPARED LIST DID YOU JUST WANT TO GET ON WITH IT? Indicate. Itsa E/S itsa to F/N.	
17.	DID YOU TELL THE AUDITOR SOMETHING WAS HANDLED JUST TO BE DONE WITH IT? Indicate. Itsa E/S itsa to F/N. Note for C/S.	
18.	HAS OVERREPAIR KEPT YOU FROM GOING UP THE GRADE CHART? Indicate. Itsa E/S itsa to F/N.	
19.	HAVE YOU BEEN TOLD A REPAIR ACTION WOULD HANDLE YOUR CASE WHEN IT DIDN'T? Indicate. 2WC to F/N or 2WC for data.	
20.	HAS AN AUDITOR MISASSESSED A PREPARED LIST ON YOU? Itsa E/S itsa to F/N.	
21.	WHEN YOU HAD A PREPARED LIST DONE, DID IT FAIL TO HANDLE THE BYPASSED CHARGE? Itsa E/S itsa to F/N.	
22.	DID A REPAIR ACTION FAIL TO HANDLE WHAT WAS REALLY WRONG? Itsa E/S itsa to F/N.	
23.	HAVE YOU BEEN ASSESSED BY AN AUDITOR WITH BAD TRs? Itsa E/S itsa to E/N	

24.	HAS AN AUDITOR TOLD YOU YOU HAD AN F/N WHEN YOU KNEW YOU DIDN'T? Itsa E/S itsa to F/N.	
25.	DID AN AUDITOR EVER INDICATE AN ASSESSMENT WAS F/NING WHEN YOU KNEW IT WASN'T? Itsa E/S itsa to F/N.	
26.	WERE YOU ASKED TO DECLARE A CYCLE YOU FELT WASN'T COMPLETE? Itsa E/S itsa to F/N.	
27.	DID YOU EVER FEEL A PREPARED LIST SHOULD HAVE F/NED ON AN ASSESSMENT WHEN IT DIDN'T? Indicate. Rehab the EP or Date/Locate the point.	
28.	ON A REPAIR ACTION, WERE YOU PREVENTED FROM ATTESTING? Indicate. Date/Locate the EP of the repair.	
29.	HAS YOUR REPAIR BEEN REPAIRED OFTEN? Indicate. Itsa E/S itsa to F/N or Date/Locate the first successful repair.	
30.	HAS AN F/N BEEN MISSED? Indicate. Rehab it.	
31.	HAS A WIN BEEN BYPASSED? Indicate. Rehab.	
32.	HAS SOMETHING BEEN OVERRUN? Get what. Rehab it.	
33.	IS THERE SOME OTHER BYPASSED CHARGE? Find what and handle.	

L. RON HUBBARD Founder

LRH:mm.dr Copyright © 1978 by L. Ron Hubbard ALL RIGHTS RESERVED

HCO BULLETIN OF 16 OCTOBER 1978 Issue II

C/Ses Tech/Qual Class IV Grad

Interiorization Rundown Series 16

C/S Series 102

C/S CHECKLIST OF INT ERRORS

There are two major errors that occur most frequently on Int handling which a C/S must be on the alert for:

- 1. DOING OR RUNNING *ANYTHING* ELSE BEFORE AN INT RUNDOWN WHEN ONE IS NEEDED.
- 2. OVERRUNNING THE INT RUNDOWN.

By far the commonest error is number one above. It happens most often at the very beginning of a session on Int itself, by the auditor engaging in two-way comm or ruds or a belabored and overcomplicated clearing of commands, or some other action than getting right onto the running of Int.

This is flagrant. When I was C/Sing, it is what I kept running into—the auditor doing all kinds of preliminary steps before starting Int. It boils down to auditing over out-Int, and it can't be done.

You'll get the auditor who says, "But all I did was ask him how he was feeling." That's enough. That's two-way comm, and you can't run *anything* else but Int when Int is out, and that includes two-way comm. You don't ask the pc how he feels about anything. You just start the Int Rundown.

So that's the first major error to watch for: somebody trying to run something else before the Int Rundown itself.

The second is OVERRUN. Pc has a big cognition, a big win, TA blowdown, and the auditor misses it, goes right on past it and continues auditing. Or the pc exteriorizes and the auditor continues past exterior.

There is vital data on the end phenomena of Int on HCOB 4 Jan 71R, Int RD Series 2, and both C/S and auditor MUST have this data and know and be able to recognize the EP of Int when it occurs. Otherwise it will really mess up a case.

Those are the two major violations a C/S (and an auditor) must not permit in the running of Int if it is to be successful.

Because they are the most major errors they have been included first on the checklist below.

C/S CHECKLIST FOR DETECTING ERRORS ON INT:

The following is a checklist to be used in the C/Sing of Int. The C/S checks a bogged session or any session on Int, against this list to detect the exact cause of the trouble, or an error that could be the source of future trouble in ensuing sessions.

- 1. Doing or running *anything* else before an Int Rundown when one is needed. (Includes ruds, 2-way comm, L1C, anything.)
- 2. Auditing over out-Int.
- 3. Overrunning the Int Rundown.
- 4. Auditing past exterior.
- 5. Overdoing the clearing steps preceding the actual rundown.
- 6. Running an Int button that only read on an MU or false read. (Failure to clear an Int button before running it.)
- 7. Clearing *all* of the Int buttons before assessment, instead of clearing only the button with the largest valid read.
- 8. Failure to use Suppress, Invalidate, and Misunderstood on an unreading Int button list.
- 9. Misassessment of the Int button list.
- 10. Doing an Int Rundown when none of the buttons have read. (Constitutes running an unreading item.)
- 11. Auditor can't get reads or make a list read.
- 12. Not taking the Int Rundown to its full EP.
- 13. Not understanding the theory of Int and R3RA, and WHY one goes earlier or asks for an earlier beginning to the incident.
- 14. Running the concept of "was in" or "stuck in" instead of the concept of "moving in" or "going in" (on whatever the reading Int button is).
- 15. Not repeating the actual button for the chain when asking for an earlier incident. (Not knowing R3RA commands.)
- 16. Not completing a chain to full Dianetic EP.
- 17. Not completing any one flow on an Int button in one session; thus ending a session on an unflat flow.
- 18. Introducing Flow 0 to a pc for the first time on Int Rundown or Int repair. (I.e. running a Triple pc on Quad Flows.)
- 19. Auditing over an earlier Dianetic error.
- 20. Auditing the rundown "to exteriorize" the pc.
- 21. Using preassessment or AESPs on Int.
- 22. Misassessing or incorrectly handling the Int Correction List.
- 23. Overcorrecting the Int Rundown.
- 24. Running Dianetics on a Dianetic Clear, Scn Clear or OT.
- 25. And, on the part of the C/S, attempting to correct a botched Int Rundown without a full FES of the Int RD or any Int repair being done first.

The above points are all covered fully in the Int Rundown Series. Cases that are not running well on Int will be found to have had one or more of these errors committed on them.

Using the above list to spot and *prevent* Int errors will make the C/S's job lighter and give both auditor and pc a smoother run on Int.

L. RON HUBBARD Founder

LRH: jk Copyright © 1978 by L. Ron Hubbard ALL RIGHTS RESERVED

HCO BULLETIN OF 30 OCTOBER 1978

Class IV Grad Checksheet Class VI Checksheet C/Ses Class IV Grad & above Auditors

C/S SERIES 53, USE OF

The C/S Series 53 Short Form is the basic prepared list used by auditors to get a TA up or down into normal range or to correct case outnesses. It contains every element that could be wrong with the mind. It is written the way it is because we just want to know if a subject reads in the pc's mind, and if so you handle it to F/N.

The C/S Series 53 Long Form is exactly the same as the short form except that it puts the items into full questions so that a less educated pc can understand what is being asked. The questions actually limit its use a bit, but are needed with uneducated pcs. The limit comes about through making the questions a bit too specific whereas the general questions of the short form don't say to what they apply so are less limited.

Both the short form and the long form are assessed Method 5. (This means going down the list, calling off the items or questions to the pc, watching the meter and marking any tick, small fall, fall, long fall, long fall blowdown (to what TA). Do not take up instant F/Ns. You can program instant F/Ns, but not off a C/S 53.

The order the reads must be taken up is built into the list itself. You can't audit a case on anything if Int is out. Auditing must be very limited if a list is out. If you audit over an ARC break very long the pc will go into a sad effect. If you audit over a problem the pc won't make case gain. If you audit over a withhold the pc will get mad at you. If you look at this and compare it to the C/S 53 you will see that the list itself is built on a declining order of urgency. It is true of the remaining items on the list.

There are two ways of using a C/S 53. The first is to simply assess it and indicate the largest read. This is a sort of brushoff but is very useful in handling blown students or pcs, will get off charge and get them back into the org or more comfortable. The other way is its proper use in session. You simply start at the first read and handle it. Go to the next read and handle it, etc. Note that this is at variance with the general handling of prepared lists where you simply take the largest read and next largest read and so forth.

That an item reads, with the exception of Int, does not mean you have to do a full rundown at that point. You just have to F/N it. If further actions are needed to take an item to full handling, get it onto the pc's Advance Program. (This includes drug handling, etc. but not, as I've said, Int. If Int reads, you handle it fully because no auditing can take place over out-Int. If he has already had a full Int Rd you would run the End of Endless Int Repair Rundown. If he or she is already Clear or OT and has not had an Int RD you would run the End of Endless Int Repair Rundown as the primary action.)

The object of the C/S 53 is to key out things that are bothering the pc and get anything you found on the list to an F/N. That something read (except Int) does not mean the auditor doing the C/S 53 must at once run up 110 hours of auditing before he can finish the C/S 53 to an F/Ning list. Auditors who don't realize this can get stuck in on a C/S 53 mostly because they misconceive a C/S 53 to be wholly a case analysis list.

Its primary purpose is to get the case rolling so you can do something else that is scheduled on the pc's program. Because it can be made to serve as a case analysis and is sometimes called for by a C/S to help him do a repair or advance program or to confirm it, sometimes misleads the auditor into believing he is not supposed to F/N the list.

I have even used a C/S 53 in a D of P interview when the pc wasn't speaking up. Then by getting the reads I could program the pc and unless it was Int reading I would conclude the interview simply by indicating the largest read which would get me my F/N and let the pc go away happy while we really got to work on him in the C/S department.

So the C/S 53 is a child of many uses as it does after all, contain all the elements known to us that bring about case foul-ups.

CLEARS AND OTS

Sections D and E of the C/S 53 can be assessed on Clears and OTs and Dianetic Clears. However do NOT engage in any activity that brings about further engram running. The correct way to handle Clears and OTs if you get a read in Section D is indicate and let him tell you about it if he wishes, to get an F/N. On Section E you can do an L3RF but you must not do more than indicate the item. You must NOT engage in engram running. (Ref: HCOB 12 Sep 78, DIANETICS FORBIDDEN ON CLEARS AND OTs)

You realize of course that LSD and some other drugs can apparently stay in the physiological body and release themselves now and then. If a Clear, OT or Dianetic Clear got a read on Section D (drugs, etc.) and it didn't clear up easily you would program the person for a Sweat Program and even Objectives. You would not however, do any engram running on the drugs. Even Recalls might be a bit dicey. The Sweat Program and Objectives would however handle, if you got into the goofy situation of heavy or persistent Section D reads on a Clear, OT or Dianetic Clear. It would not be very usual but you better know about it.

On Section E (engrams and masses, etc.) if you got reads on a Clear, OT or Dianetic Clear you could indicate them and if they didn't clear to F/N you could do an L3RF, remembering that the instructions on the L3RF handlings do not apply. Your actions as an auditor would simply be to indicate the read and you would probably get your F/N, providing of course your read wasn't false. The way to program a persistent read on this would be to get the person up to OT I, II and III fast. And then program NED for OTs. But whatever you do don't try to run these reads out with Dianetics.

The rest of the C/S 53 (except D and E as above) is quite valid on Clears, OTs and Dianetic Clears as it is mostly concerned with think, environment and practices.

F/Ning A C/S 53

Unless you run into the necessity to do an Int handling or you goof or get false reads you can F/N a whole C/S 53 rather rapidly.

C/S 53 TO F/Ning LIST

Getting a C/S 53 to an F/Ning list is done by Method 5ing it, handling any Int RD necessary and handling the rest of the items, each to F/N.

You then Method 5 the whole C/S 53 again. You may pick up an additional read or two. You F/N these. Hopefully, if Int is now handled properly, if it did read in the first place, it won't read again. But if it does, you have the End of Endless Int Repair

RD which if done already may not have been carried to EP so you simply get it carried to EP, which is an F/Ning Int button list.

You then Method 5 the C/S 53 again. You will probably get an F/Ning assessment throughout. If you don't you simply Method 5 it again.

The eventual EP of getting a prepared list to F/N will occur unless the meter, the auditor's metering or TRs, or use of the list are badly out. The thing to do in that event is to get another auditor or get liberally crammed or retreaded, as frankly, F/Ning a C/S 53 is a piece of cake.

F/Ning a C/S 53 to F/Ning list is relatively easy to do and can produce a remarkable resurgence of case. It's an easy and simple way to do a set-up for a major rundown.

BUG

Some pcs, particularly those who have a false TA have gotten so bugged by C/S 53s being done on them that when they see an auditor reach for one, they react adversely.

The way to handle this is 2WC the C/S 53 itself, E/S, taking the F/Ns and ignore ing the TA position and then do a full false TA handling on the pc per HCOB 21 Jan 77RA, FALSE TA CHECKLIST.

In essence what you have discovered is the biggest reading item of all without even looking at your meter.

No further repair is needed than the above as a C/S 53 will now work like a clock and can be done smoothly and correctly. It will even pick up the latent charge of "Endless C/S 53s" if you do the above.

The C/S 53 Series is a wonderful tool and like any tool can be well handled or mishandled.

Part of its proper use is understanding exactly what it is and handling it with a good meter, good metering, and good TRs.

There is no other document in history that has rounded up so completely the factors which can be wrong with the mind. And also put it, in its short form, on one sheet of paper.

L. RON HUBBARD Founder

LRH:dr Copyright © 1978 by L. Ron Hubbard ALL RIGHTS RESERVED

HCO BULLETIN OF 30 OCTOBER 1978

Remimeo Qual Divs Tech Divs KOTs All Supervisors HCOs Student Hat FB Action Bu Hat FOLOs

COURSES—THEIR IDEAL SCENE

(REFERENCES:

HCO PL 7 Feb 65 KEEPING SCIENTOLOGY WORKING

Reiss. 15.6.70. Reiss. 28.1.73

HCO PL 7 May 69 II STUDENTS GUIDE TO ACCEPTABLE BEHAVIOUR

HCO PL 16 Apr 65 THE "HIDDEN DATA LINE"

HCO PL 24 Oct 68 SUPERVISOR KNOW-HOW, RUNNING THE CLASS

HCO PL 16 Mar 71R WHAT IS A COURSE?)

There are two ways a course can be run. It can be in-ethics or out-ethics.

An in-ethics course means that HCOBs are applied, verbal data doesn't exist whatsoever, schedules are strictly adhered to, musters are held, the Supervisor applies *all* the study tech, etc.

An out-ethics course would be anything less and sometimes becomes so obviously out-ethics that you see students goofing around on course, late arrivals for roll call, students taking cigarette breaks whenever they feel like it, verbal data running rampant, and a Course Supervisor that does nothing but stand around.

There's such a thing as group agreement and if a new student walks into an outethics course room, he will tend to go into agreement with it and join in.

There's no in-between point. A course (or any activity for that matter) cannot be run semi-standardly or with "pretty much in-ethics." It must be run with totally standard tech and in-ethics. If this is not the case you'll get a gradually lowered ethics level, admin will go out and standard tech slips down to "some of the tech being applied when we can."

When a student or Supervisor goes into a course room and sees things that are out-ethics or nonstandard or "not the way Ron says they should be" and doesn't do something effective to handle the scene then he himself will become part of it; he goes into agreement with it and will actually contribute to the out-ethics.

This situation is a widespread thing in our society today. It's not limited to our course rooms. You see it in marriages. It has become an acceptable thing to get divorced, create broken homes, cheat on your spouse. In the world of big business you're told to swindle Mr. X before he swindles you. This is group agreement. It is agreed upon out-ethics.

Now, if a course room is run like this you'll get auditors who won't keep auditing appointments, misapply tech, fail to handle their pcs' ethics, give and accept verbal data, have nonstandard admin, etc., etc. You will also train executives who will operate out-ethics, off-policy orgs. Either way, you're setting yourself up for losses.

Therefore, it is now a Comm Ev offense for a Course Supervisor or MAA (Ethics Officer) to allow the following out-ethics activities in their course rooms, with the result of declare of being a suppressive person:

- 1. Does not muster his students in the morning, after lunch, and after dinner. precisely on time, note absences and take action.
- 2. Permit students to talk to each other or wander around or take unscheduled breaks or goof off during course hours.
- 3. Permit students to eat or smoke in the course room.
- 4. Permitting persons to come into the course room and bother students for any reason.
- 5. Supervisor standing around or sitting at his desk not actively handling students who need help.
- 6. Not getting students through their course and graduated.

It goes without saying that all elements of HCO PL 16 March 71R WHAT IS A COURSE? should be in on a course. A Supervisor who does not run a course per checksheet, lets students study without dictionaries and demo kits, does not make all materials available and does not fully apply study tech and use Word Clearing is of course suppressive and should be declared, as he is actively blocking Scientologists from having and benefiting from Scientology.

Flag and FOLO observers and missions should always have a target to see that this policy letter is fully in.

You see, our success in clearing this planet depends upon the success of our courses as this is where we train our auditors, C/Ses, Supervisors and administrators and *that is* the *whole* team!

L. RON HUBBARD Founder

As Assisted by LRH Tech Comps Pjt Ops

LRH:MM:dr Copyright © 1978 by L. Ron Hubbard ALL RIGHTS RESERVED

Remimeo

HCO BULLETIN OF 10 NOVEMBER 1978R Issue 1 REVISED 3 DECEMBER 1978

(Revision in this type style)

(Also issued as an HCO Policy Letter under same date and title.)

PROCLAMATION POWER TO FORGIVE

A Scientology minister who has been duly trained and certified in the Confessional procedure of the Church of Scientology and is in good standing with the Church with his certificates in force, is invested with the power to forgive the admitted sins of an individual to whom he has administered full Confessional procedure.

Confessionals have been part and parcel of religion nearly as long as religion has existed.

It has been broadly recognized down through the ages that only when a person has owned up to his sins can he experience relief from the burden of guilt he carries because of them.

In Scientology we have had, since the early years, procedures whereby an individual is able to confess his withholds and the overt acts underlying them. We have long known that confessing one's overt acts is the first step toward taking responsibility for them and seeking to make things right again.

The acknowledgement that follows each confession in Scientology procedure is an assurance to the person that his confession has been heard.

Such assurance helps him to end cycle on the bad things he has done and unsticks him from a preoccupation with his guilt over them to where he can then put his attention on constructive activities.

That is the purpose of any Confessional.

There is another element that further helps the individual to accomplish this, and that is forgiveness.

Thus, at the end of a Confessional, when it has been fully completed, the Scientology auditor who has administered the Confessional must inform the person that he is forgiven for the sins he has just confessed, and that he is cleared of these sins and free of them.

The statement that is used is:

"By the power invested in me, any overts and withholds you have fully and truthfully told me are forgiven by Scientologists."

A special certificate is to be issued to each Scientology minister who has been trained and certified on the Level II Course or the Confessional Course to administer Confessional procedure, and who is in good standing with the Church with his certificates in force, investing him with the power to forgive the sins confessed to him by an individual in a Confessional session.

Any auditor who is trained to deliver the Ethics Repair List has priority in the issuance of such certificate.

L. RON HUBBARD Founder

LRH:jk.nc Copyright © 1978 by L. Ron Hubbard ALL RIGHTS RESERVED

HCO BULLETIN OF 10 NOVEMBER 1978R-1 Issue I ADDITION OF 26 NOVEMBER 1978

C/Ses Auditors Tech/Qual Confessional Course

PROCLAMATION: POWER TO FORGIVE ADDITION

Addition to HCOB 10 Nov 78R, Issue I Proclamation: Power to Forgive

Reference: BTB 8 Dec 72RCs The Confessional Repair List (LCRC)

ON ANY ADVERSE REACTION TO THE PROCLAMATION OF FORGIVENESS, GET THE REST OF THE WITHHOLD OR REPAIR THE WITHHOLD SESSION.

When the Scientology minister doing a Confessional or Ethics Repair List acknowledges the confession and informs the person that his confessed overts and withholds are forgiven, the usual response is instant relief and VGIs. Rarely the person may react adversely such as not being able to accept forgiveness or still feeling bad. This is because something has been missed. The person is still stuck in the shame, blame and regret of the unconfessed overt or withhold and will not feel better until all is told. The Scientology minister encountering this in session must get the rest of the withhold or repair the withhold session. Should the person show this reaction later, outside of session, the folder must be turned in to the C/S to handle immediately.

An incomplete confession can be due to the following errors:

- (a) Did not tell "all."
- (b) Thought of one overt, but told a different overt.
- (c) Told part of a withhold but not the rest.
- (d) An overt or withhold was not taken earlier similar to basic.
- (e) During the session an overt or withhold was restimulated, but not asked for or gotten off.
- (f) There have been errors in the Confessional such as withholds gotten off more than once, false reads, out-TRs, invalidation, evaluation, etc., and these must be cleaned up.

The above categories and the Confessional Repair List are useful to a C/S in correcting any adverse reaction to the Power to Forgive Proclamation, by ensuring that the person gets the full relief and VGIs which invariably accompany a complete confession and forgiveness.

LRH:dm.kjm Copyright © 1978 by L. Ron Hubbard ALL RIGHTS RESERVED L. RON HUBBARD Founder

HCO BULLETIN OF 15 NOVEMBER 1978

C/Ses Tech/Qual Auditors Class IV

DATING AND LOCATING

(Reference:

Book: AXIOMS AND LOGICS

Book: THE BOOK OF E-METER DRILLS

EM DRILL 22, E-METER HIDDEN DATE;, THIS LIFE EM DRILL 25 TRACK DATING

HCOB ALL ROUTINES, E-METER ERRORS, 4 Aug 63 COMMUNICATION CYCLE ERROR.)

Axiom 30: "The general rule of auditing is that anything which is unwanted and yet persists must be thoroughly viewed, at which time it will vanish."

—The Axioms of Scientology

Excerpt from Axiom 38: "... Truth is the exact time, place, form and event.... Thus we see that the discovery of Truth would bring about an As-is-ness by actual experiment."

—The Axioms of Scientology

A thetan knows that if he could remember the exact place a thing had been generated, the exact time and the exact conditions, and the exact person who did it, he would then get a disappearance of the thing.

Dating is the action the auditor takes to help the pc spot the exact *time* something happened.

Locating is the action the auditor takes to help the pc spot the exact *place* something happened.

By dating and locating, getting the exact time and place a specific thing happened, the pc is able to blow the mass and energy connected with the occurrence which has hung him up at that point.

Date/Locate, as called for in the various prepared correction lists, is a very effective tool for the handling of certain items found to be out on such a list. These could be points of overrun, wins that have been bypassed or invalidated in some way, moments of loss, trauma, painful emotion, or any of various stuck points of this nature. It is also used in the correction of wrong dates or wrong locations given the pc in previous auditing.

In any of these cases the pc will be somewhat stuck at these points, or at the very least will have some attention units hung up at these points, and getting the exact "when" and "where" will unstick him.

That which is viewed in its own time, place, form and event can be as-ised.

WHY YOU DATE AND LOCATE

A person can have a wrong date for an incident, or he might have a date totally occluded. He might have a confusion on two incidents, thinking one happened before the other when it is actually vice versa. He could have two incidents collapsed into one, time-wise. Or, more severely, he can be stuck in the time of an incident which acts as present time for him. In other words, that time is still in existence for him in PT. He is seeing things from that point in time.

By dating it exactly you blow the stuck viewpoint in time. You see it as a blow-down on the meter and the pc will feel the sudden dissipation of mass.

The question might then arise: If you have dated an incident to a "blow" what is there left to blow on the Locate step? The answer is that, in addition to a stuck viewpoint in time, a person can have a stuck viewpoint of location.

Since he had the wrong time, he could, as well, have the wrong location, or an occluded location, or a confusion between two or more locations. He could be quite stuck in a past location. That past location is still in existence for him. The point of view from that location is still there for him.

So you date *and* locate. Finding when it was and where it was blows both the time of the incident and the place of the incident. If he's still hung up in either of these he's out of present time and out of present location. Getting the precise date and location blows him out of these into present time.

Sometimes during dating the pc spots the correct past location simultaneously with getting the correct date, and it (the location) then blows at the same time. The auditor must know that this can occur and recognize when it does as he would not then rotely try to put the pc through the Locate steps.

DATE/LOCATE NOT A ROTE PROCEDURE

While Date/Locate is a precise action, it is by no means a rote procedure. The auditor must know the theory of the action if he is to Date/Locate successfully. He must understand that he takes the pc's data and he works with the pc. Robotic application of the steps will not only not produce the desired result but can result in messing up a case badly.

BLOW

Definition of blow: The sudden dissipation of mass in the mind with an accompanying feeling of relief. (Technical Dictionary.)

This definition must be understood by both auditor and pc. It is cleared with the pc before beginning the Date/Locate steps. Have the pc demo it, using a demo kit, if necessary, so he has no confusion on it.

A blow is a definite manifestation. Vital data for the auditor is that the pc must say "Something blew" or "It disappeared" or "It's gone" or "It vanished," not simply "I feel lighter."

METERING

During Dating/Locating the pc is on the meter but the auditor is consulting the pc and getting the pc's answers, while also keeping an eye on the meter. He does not resort to meter dating or meter locating unless the pc himself gives up on one or the other of these steps.

A pc can be made more dependent on the meter or can be made more independent of the meter, depending upon the way the meter is used by the auditor. If the pc's case is improving he becomes more independent of the meter. That is the direction you want to go.

"RULE: Use the meter to date and verify date correctness by all means but *only* after the pc has been unable to come up with the date." (HCOB 4 Aug 63, ALL ROUTINES, E-METER ERRORS, COMM CYCLE ERROR.)

The same rule would apply to using the meter on the Locate steps.

When dating anything you are using a system of measurement of time. There are various systems for measuring time and as time is basically a postulate or consideration there is no absolute system for measuring time. Time can be measured in terms of years ago. It can be measured by year, month and day (1918 AD, January 1st). These two systems are applicable to this planet, as the term "year" is the time it takes this planet to complete an orbit around the sun. In larger whole track dates different systems were used. The whole point is to use the system the pc is using, because the whole point of dating is to blow a past time that the pc is stuck in. And the pc will very often use the dating system of the time period he is stuck in. It doesn't matter what system of time measurement the pc uses. It is important that the auditor accepts and uses the system the pc is using and doesn't try to change it.

You're first going to ask the pc, "When was it?". He may tell you in terms of "years ago" or "weeks ago." Or he may say "It was 1890" or "It was the 24th of August 1672." Or he may use an earlier track system of dating. Either way, you take it, and if he has said "High noon on May 2nd, 1912" you don't then ask "How many years ago?" as he has just told you, and your question would be altering the dating system the pc is using.

YOU CAN USE ANY SYSTEM OF TIME MEASUREMENT IN DATING; THE IMPORTANT THING IS THAT YOU USE THE SYSTEM THE PC IS USING.

It is remarkable that a pc can date something that happened earlier than this planet in terms of years ago. He can by some sort of mental computer, but the auditor mustn't require that the pc convert a date to some other system.

And when the pc has it, the auditor doesn't then alter-is it in sequence. Found by years—months—weeks—days—hours—minutes—seconds and fractions of a second, one doesn't then call it back by day, year, month, as it tangles the pc. It is called back in the same order.

WHEN CALLING BACK A DATE AS AN INDICATION, ALWAYS CALL IT BACK IN THE SAME SEQUENCE THAT THE DATE WAS FOUND OR GIVEN.

IMPLANT DATES/ACTUAL DATES

Implant dates usually only give small reads whereas actual dates read well. If you suspect that you are getting false dates out of an implant, you meter check "Implant date?" and you'll get a read on that question, and the false implant date will no longer read. The actual date will read well.

Meter check if it is:

- a) a false date from an implant?
- b) an actual date?

and the meter read will tell.

DATING

THE PURPOSE OF DATING IS TO GET A BLOW OF THE PAST TIME THE PC IS STUCK IN.

Whether the pc gives the date, or whether the auditor has to meter date it, you must remember that all you are going for is a blow.

Sometimes you will get a blow as easily as the pc saying "It was a long time ago." A blow is accompanied by a BD and F/N. So be alert when dating for a sudden or BD and F/N. And if the pc doesn't originate that it blew, ask him so you won't go on trying to date to blow, something that has already blown!

Very often a date has to be dated precisely down to the fraction of a second in order to get a blow.

If there is no blow on pc giving the date, or on auditor meter dating it, you then call the date back as an indication and it will blow. If it doesn't it is because there is an error in the date, or the auditor altered the date or its sequence in calling it back, or there already was a blow on dating that wasn't noticed and was overrun.

Usually a pc will need help from the auditor to start with and the auditor might need to do the whole dating drill on the meter establishing the order of magnitude and every part of the date on the meter. Then the pc's ability improves and the pc starts to become more able to find dates himself. The auditor must be alert for this and accept the pc's data and *never* challenge, meter check or invalidate the pc's data. Sometimes the pc will blurt the whole date out at once, and the auditor must be ready to write this down accurately and call it back accurately.

LOCATIONS AND DISTANCE

When locating something you are using *direction* and a system of *measurement of distance*. Just as time is basically a consideration, so is distance. And there are many systems of measuring distance, both on this planet and earlier on the track. Distance can be measured in miles, kilometers, light-years, to name a few. In one whole track space opera civilization, intergalactic distances were measured in terms of how long it took a particular spaceship, called a Hylan and intergalactic distances were measured by the number of "days of Hylan spaceflight." You will probably find that the pc will tend to use the system of measurement of distance that was used at the time of the past location that he is stuck in. Just as a pc can use a sort of mental computer to convert whole track dates into "years ago," he can also mentally convert some distances into "miles." But the auditor never expects him to do so, and never asks him to.

YOU CAN USE ANY SYSTEM OF MEASUREMENT OF DISTANCE IN LOCATING, THE IMPORTANT THING IS THAT YOU USE THE SYSTEM THE PC IS USING.

And when you have the distance you must call it back accurately, and not alter-is it in sequence either.

WHEN CALLING BACK A DISTANCE AS AN INDICATION, ALWAYS CALL IT BACK *ACCURATELY*, AND IN THE *SAME SEQUENCE* THAT IT WAS GIVEN OR FOUND.

LOCATING

THE PURPOSE OF LOCATING IS TO $GET\ A\ BLOW$ OF THE PAST LOCATION THE PC IS STUCK IN.

As in dating the auditor may have to help the pc with the meter but usually the pc will be able to find and give the data, and the auditor never resorts to the meter if the pc can get it.

And you may get a blow on direction step alone or on the pc realizing it happened somewhere else, or "not here" or "Greece" or whatever. The auditor must be alert for the or BD and F/N and ask the pc if it blew, so as not to go on trying to get a blow of a location that has already blown!

Usually if you don't get a blow on finding the direction and distance, you will get a blow on calling the location back to the pc as an indication. If not there is an error in the direction or distance or the auditor altered it in calling it back.

In locating, the auditor is getting the *past* physical location. E.g. the auditor gets the direction, distance, what galaxy, star, planet, country, etc., pinpointing it down to the exact location in space where it happened.

But these items are not taken up rotely; one uses the questions that apply.

For example, if it occurred "next door" one would not ask "What planet?". Or if the pc has said it's "two years ago" when dating, in locating one doesn't then ask "What galaxy?" as, of course, it's this one. Or what star, either. If you start asking "What galaxy?" on an incident on Earth the pc is thrown backtrack.

And if it happened outside a town in the open you wouldn't ask what city, house, or street or room, either. You must use the questions that apply.

The pc is of course IN the auditing room. One doesn't ask where *he is*. And it's never "Who else was there?" or "What else is there?" as these things put the pc down the track. One does not try to run engrams at the same time one is doing the Locate step. It is simply *location*. Where? What? How far? *Location*.

AND in locating, if there is no instant blow when the location is fully spotted and it seems correct, the location is called back to the pc. It usually blows when it is called back to the pc after it is known.

TWO SEPARATE DRILLS

There are two separate drills for dating and locating, and which is used depends upon pc ability to find and give the data. The first drill given is where the pc volunteers or gives the data. The second drill is where the auditor establishes all the data by metering. As with all processing, the pc's ability increases as you go along, and the auditor must be alert for this and change from meter dating and meter locating to accepting and taking the pc's data. It can also happen that a pc who was able to find and give the data may run into something particularly heavy and now need assistance from the auditor. The rule is:

NEVER RESORT TO THE METER IF THE PC CAN FIND AND GIVE THE DATA, AND NEVER LET A PC STRUGGLE IF HE CAN'T FIND THE DATA. AND NEVER, NEVER USE THE METER TO CHALLENGE, 'CORRECT' OR INVALIDATE THE PC'S DATA.

PRELIMINARY STEP

Before dating and locating on a pc for the first time you must clear what you will be doing and the words and terms used, so that he understands these and knows what is expected of him.

- 1. Give the pc an R-Factor that you will be dating the *past time* of the incident (i.e. when it happened), until that blows.
- 2. Clear the word "blow" with the pc per the Tech Dictionary definitions No. 1 and No. 2.
- 3. Clear any misunderstoods the pc has on dates and dating or words used in measurement of time, or numbers (e.g. "billions," etc.).

- 4. Give the pc an R-Factor that you will be establishing the direction and distance in order to find the *past* location of the incident (i.e. where it happened), until that blows.
- 5. Clear the term "direction" and the concept of pointing. Clear the term "distance" and any misunderstoods the pc has on measurement of distance (e.g. miles, light-years, etc.).
- 6. Let the pc know you will be getting answers from him, not the meter, unless it is necessary to help him with the meter. And that if the pc should suddenly get the date or location he should tell you. Also let the pc know that you are dating and locating to get a blow and that when a blow occurs to tell you, as the purpose of this procedure is to get the mass to blow.

DATING TO BLOW/LOCATING TO BLOW PROCEDURE BY STEPS

PROCEDURE ONE, PC GIVING THE DATA

DATING DRILL No. 1

- 1. R-Factor: "We're going to date the past time when that (_____) happened precisely, until the mass blows."
- 2. Ask the pc when it happened. (If the pc doesn't know, go to meter dating, per Dating Drill No. 2.)
- 3. Write down the pc's answer.
- 4. If not already given, have the pc give the rest of the date right on down to the fraction of a second.
- 5. Call the date back to the pc accurately and in the same sequence in which it was given, and it will blow.

(Caution: The blow may occur earlier in the dating steps and the auditor must not go on past a blow. If you suspect a blow and pc hasn't volunteered this, ask him if it blew.)

LOCATING DRILL No. 1

- 1. R-Factor: "We're going to find the past location where () happened precisely, until the mass blows."
- 2. Get the pc to *point* to where it happened. (Points with finger in the direction to the past location.)
- 3. Ask the pc the *distance* to that location. (This is the distance from where the pc is now to that past location.)
- 4. If not already given have the pc give the rest of the distance right on down to fractions, until you have a precise distance.
- 5. Call the distance back to the pc accurately and in the same sequence in which it was given, and it will blow.
- NB. If the pc starts giving you the location in some other terms such as "On the corner of Times Square, New York," you would of course accept the pc's data, and not ask him to convert that into miles away, or anything else.

(Caution: The blow may occur earlier in the locating steps and the auditor must not go on past the blow. Sometimes the blow will occur on asking the pc to point. Sometimes the pc while dating will also get the location and blow it too. If you suspect a blow due to a BD and F/N and the pc hasn't volunteered this, ask him if it blew .)

PROCEDURE TWO, AUDITOR FINDING THE DATA BY METERING

DATING DRILL No. 2

If the pc didn't know when it happened (on step 2 of Dating Drill No. 1), you go to meter dating.

- 1. Establish what system of dating or time measurement this date is measured in. Such as "years ago," or by year (i.e. 1918 AD), or some entirely different system. Do not do this if you already know it is a this lifetime date, or a this planet date, as that would be robotic.
- 2. Establish the *order of magnitude*.
- 3. Meter date the date right on down precisely, even to fractions of a second, until you get a blow—F/N.
- 4. If no blow—F/N when the full date is found, call it back to the pc accurately and in the same order it was found and you should get a blow.
- 5. If you haven't got a blow, there is either an error in the date or some part of the date, or it is not precise enough, or it blew earlier and wasn't noticed.

Meter check:

Wrong date?

Incompletely dated?

Implant date?

Some part of the date was incorrect?

Already blown?

and handle what reads, and you will get a blow—F/N.

LOCATING DRILL No. 2

It is rare that a pc can't get the direction and distance, or otherwise pinpoint the exact past location. Should you encounter this, do the same drill as given in Locating Drill No. 1, with the auditor establishing each step by metering.

- 1. Get pc to point to the location to get direction.
- 2. Establish what system of measurement of distance (i.e. miles, or light-years, or whatever).
- 3. Get the distance.
- 4. Get any remaining increments of distance on down to fractions or decimal points.
- 5. Call back the distance or location as an indication, and you should get a blow—F/N.
- 6. If no blow there has been an error and you should meter check:

Is some part of the location wrong?

Wrong direction?

Wrong distance?

Incompletely located?

Already blown?

and handle what comes up, and you will get a blow—F/N.

CAUTION: In Date/Locate, if it bogs and the auditor can't easily correct the error in dating or in locating, do not continue messing up the pc with wrong dates or wrong locations, as these can be very upsetting to a case. INDICATE TO THE PC THAT THERE IS AN ERROR IN DATING OR LOCATING AND END OFF FOR C/S INSTRUCTIONS.

A drill that can be used in locating when applicable is given below. This must not however be done rotely when it doesn't apply. If you knew the incident occurred in the recent past or this lifetime, you would not ask "What galaxy?" as the question wouldn't make sense, and would throw the pc backtrack.

Point (pc points with finger)

Distance? (including increments of distance to get the exact distance)

What galaxy?

What star?

What planet?

What country?

What city?

What street?

What house?

Position on street?

What room?

Distance from front of house?

Where in the room?

How far from each wall?

How far off the floor?

How far from the ceiling?

continuing with questions which will narrow it down to the precise location, to a blow—F/N .

NOTE: The above steps, particularly, cannot be rote. Listen to the pc and work with him, realistically, to get the location spotted exactly, but do not evaluate for him in any way.

If at some point on these steps the location turns out to be in the middle of the ocean or in a field, etc., the auditor uses available landmarks or reference points to get the location (i.e., distance from the nearest point of land? or, distance from the big rock?) down to a blow—F/N.

If, while locating, the pc starts running the incident or gives too much "scene" the auditor has the pc point again, then continues from where he left off on the Locate steps.

LIABILITY

In dating and locating there is a possible source of BPC, peculiar to dating and locating.

A correct date for one incident or mass can act as a wrong date for another incident or mass, as it is a wrong date for it.

A correct location for one incident or mass can act as a wrong location for other incidents or masses, as it is wrong for the others.

It is peculiar to dating and locating that a right date or a right location can cause BPC by also being a wrong date or wrong location for other incidents or masses. This does not always occur, but is noted here should an auditor or C/S encounter it.

Manifestations of this are:

- a) pc getting upset inexplicably
- b) getting a read on both "Correct date?" and "Wrong date?"
- c) TA going up
- d) increase of mass or pressure.

It will relieve on the indication that the date found is a wrong date for other incidents or masses, and on the indication that the location found is a wrong location for other incidents or masses.

SUMMARY

A CORRECT DATE, ESPECIALLY IF TAKEN DOWN TO SECONDS AND FRACTIONS OF A SECOND, WILL BLOW.

A CORRECT LOCATION, ESPECIALLY IF TAKEN DOWN TO MINUTE INCREMENTS OF DISTANCE, WILL BLOW.

Date/Locate, when done correctly, quickly and smoothly, works well and is successful. The longer it takes the more it will restimulate all sorts of other things which have nothing to do with the course of action.

The Date/Locate steps must NOT be done robotically. One has to understand the mechanics of how it's done and why.

The essence of Date/Locate is to bring the pc to PT by erasing the date by spotting and the location by spotting, as the pc is out of PT fixed by both date and location.

If the theory is understood nobody would do it rotely.

This is a highly precise action to be done smoothly with good TRs. Its results are phenomenal.

L. RON HUBBARD Founder

LRH:pm.dm.jk Copyright © 1978 by L. Ron Hubbard ALL RIGHTS RESERVED

HCO BULLETIN OF 19 NOVEMBER 1978

Auditors Class IV and above C/Ses

URGENT—IMPORTANT

Class IV and above

L & N LISTS—THE ITEM "ME"

RULE: THE ITEM "ME" MUST BE ACCEPTED ON ANY S & D LIST.

RULE: THE ITEM "ME" MUST NEVER BE REPRESENTED.

The item "Me" on an L & N list must be accepted as the item, as it is basically the only right item there could be for an identity or valence list.

The item "Me" often appears on S & D lists, or similar L & N lists which ask for an identity or valence. If it is not accepted, or if it is represented, it will really mess up the case. (This includes the pronouns, "myself," and "I.")

The right thing to do when the pc gives this item, is to accept it as the item for the list, and do not continue that list or take any further action with that item.

L. RON HUBBARD Founder

LRH:dm.clb Copyright © 1978 by L. Ron Hubbard ALL RIGHTS RESERVED

HCO BULLETIN OF 27 NOVEMBER 1978

Remimeo Word Clearers Class IV Grad and above Auditors C/Ses

(Cancels BTB 21 July 1971RE Word Clearing Correction List Revised)

Word Clearing Series 35RF

WORD CLEARING CORRECTION LIST

The WCCL is the list to use when any form of Word Clearing bogs down. Any and all trouble with Word Clearing should be corrected by assessing and handling this list. The WCCL has been designed to parallel errors made in *Word Clearing*. not study, not the person's case, and it is to be used in Word Clearing sessions to correct Word Clearing errors.

If, after the Word Clearing Correction List has been fully handled, there seems to be other bypassed charge connected with the subject of study, a Study Green Form should be done.

This list can be assessed Method 3 or Method 5.

All Word Clearers are to check out on and use this list to correct Word Clearing errors.

1.	IS THERE SOMETHING WRONG WITH YOUR CASE? If this list is being assessed during course room metered Word Clearing, end off for C/S instructions, otherwise assess and handle a C/S Series 53.	
2.	HAVE YOU BEEN WORD CLEARED OVER OUT-RUDS? Find out which and handle to F/N and VGIs.	
3.	IS A WORD STILL MISUNDERSTOOD? Find out which and get it cleared to F/N. (If Method 1 Word Clearing, clear it E/S to EP.)	
4.	WAS A WORD IN A DEFINITION MISUNDERSTOOD? Find out which word and get it cleared to F/N.	
5.	COULDN'T YOU FIND THE ACTUAL MISUNDERSTOOD? Using your meter and 2WC, find the misunderstood word and clear to F/N. (If Method 1 Word Clearing clear it E/S to EP.)	
6.	DID YOU NOT GET THE BASIC WORD? Find out which word or subject was not taken to EP, locate the misunderstood words and clear each to F/N, going E/S to EP.	
7.	DID YOU FAIL TO USE THE WORD YOU WERE CLEARING IN ENOUGH SENTENCES? Get the word used in sentences until it is fully understood, to F/N and VGIs.	
8.	DID YOU NEED TO DEMO THE WORD YOU WERE CLEARING? Get the word demoed to full understanding, F/N and VGIs.	

9.	WERE YOU USING AN IMPROPER DICTIONARY?	
	Find out what word and what dictionary. Get a proper dictionary and clear it to F/N and VGIs.	
10.	WAS THERE AN EARLIER SIMILAR MISUNDERSTOOD WORD NOT CLEARED?	
	Find out what it is and clear it to F/N. (If Method 1 Word Clearing, clear it E/S to EP.)	
11.	DID YOU NOT FEEL GOOD ABOUT A WORD WHEN IT WAS CLEARED? Find the word and reclear it to F/N.	
12.	DO YOU KEEP FORGETTING WORDS YOU HAVE ALREADY DEFINED?	
	Locate the other or related word he didn't define and clear it to F/N.	
13.	DID YOU HAVE TO CLEAR A WORD YOU ALREADY KNEW?	
	Find out what the word was and indicate. If no F/N get off any protest or inval and rehab to F/N.	
14.	WAS A WORD OVERRUN? Find out what word and rehab.	
15.	WAS A WORD READING ON PROTEST? Get which word, indicate. If no F/N handle with itsa E/S itsa to F/N.	
16.	DID A WORD NOT REALLY READ? Get which word, indicate. If no F/N handle with itsa E/S itsa to F/N.	
17.	COULDN'T YOU HEAR THE WORD CLEARER? Itsa E/S itsa to F/N.	
18.	DIDN'T YOU UNDERSTAND WHAT THE WORD CLEARER SAID? Itsa E/S itsa to F/N.	
19.	DIDN'T YOU UNDERSTAND THE ACTION BEING DONE? Find out what it was and handle with itsa E/S itsa to F/N or clear it	
	up with correct references to F/N and VGIs.	
20.	WERE YOU CONFUSED BY SOMETHING? Find out what it was and handle with itsa E/S itsa to F/N or clear it up with correct references to F/N and VGIs.	
21.	WERE YOU PUZZLED WHY THE WORD CLEARER KEPT ON WORD CLEARING?	
	Find out what happened and handle with itsa E/S itsa to F/N or rehab the win.	
22.	ON WORD CLEARING DID YOU FEEL OVERWHELMED? Find out what happened and handle with itsa E/S itsa to F/N.	
23.	ON WORD CLEARING DID YOU FEEL HOPELESS? Find out what happened and handle with itsa E/S itsa to F/N.	
24.	ON WORD CLEARING DID YOU FEEL INVALIDATED? Find out what happened and handle with itsa E/S itsa to F/N.	

25.	ON WORD CLEARING WAS THERE ANY EVALUATION? Find out what happened and handle with itsa E/S itsa to F/N.	
26.	ON WORD CLEARING WERE YOU PROTESTING? Itsa E/S itsa to F/N.	
27.	DID YOU GET DISTRACTED DURING WORD CLEARING? Find out what happened and handle with itsa E/S itsa to F/N.	
28.	WAS THERE SOMETHING WRONG WITH THE F/Ns INDICATED? Find out what happened and handle with itsa E/S itsa to F/N or clear to F/N any words not fully cleared.	
29.	DID YOU HAVE TO LOOK UP TECHNICAL OR SPECIALIZED DEFINITIONS OF WORDS THAT DIDN'T APPLY? Find out what the word was. Indicate this was an unnecessary action. Correctly clear the word to F/N. (If Method 1 Word Clearing, take E/S to EP.)	
30.	DID YOU TELL THE WORD CLEARER IT WAS UNDERSTOOD JUST TO GET RID OF HIM? Get the word (plus any others) and clear each to F/N.	
31.	WAS IT NOT YOUR MISUNDERSTOOD? Itsa E/S itsa to F/N.	
32.	WAS THERE INVALIDATION OF KNOWINGNESS? Find out what it was, and handle with itsa E/S itsa to F/N.	
33.	DID YOU USE THE WRONG SIZED CANS? False TA Checklist. Work out the right sized cans with the pc.	
34.	DID YOUR HANDS GET TIRED IN WORD CLEARING? False TA Checklist. Work out the right sized cans with the pc.	
35.	WAS A WORD ON THE LIST OF SUBJECTS MISUNDERSTOOD? Find out what it is and clear to F/N. (If Method 1 Word Clearing, take E/S to EP.)	
36.	IS A SUBJECT STILL MISUNDERSTOOD? Get which subject and which word and clear it to F/N. (If Method 1 Word Clearing, take E/S to EP.)	
37.	DID YOU NOT GET THE BASIC SUBJECT? Find out what subject is incomplete by 2WC, locate the misunderstood words in it and clear each to F/N. (If Method 1 Word Clearing, take E/S to EP.)	
38.	IN REGARD TO EARLIER SUBJECTS OR COURSES YOU STUDIED DID YOU FIND ANY OF THEM DIFFICULT? When this question is answered ask this second question: WERE THERE ANY WORDS ON THESE COURSES THAT YOU DIDN'T FULLY UNDERSTAND? Find by subject and get each defined. Then do steps again until both questions F/N.	
39.	DO YOU STILL HAVE MISUNDERSTOODS ON EARLIER	

Find	out which course (or courses) and get each misunderstood word cleared. Then recheck the question and handle until it F/Ns on checking.	
40.	DO YOU HAVE MISUNDERSTOODS ON YOUR EARLIER THAN SCIENTOLOGY SCHOOL OR FAMILY TRAINING? When this question has been answered, ask: WAS THERE ANY WORD IN (SUBJECT NAMED) YOU DIDN'T UNDERSTAND? Get it fully defined to F/N and all such words cleared up for that subject. Handle all subjects the person has named as above. Then recheck the original question and handle until it F/Ns on checking.	
41.	WERE YOU BEING WORD CLEARED ON AN UNREADING SUBJECT? Find out what. Indicate. If no F/N rehab or Date/Locate.	
42.	WAS A SUBJECT OVERRUN? Find out what and indicate. If no F/N rehab.	
43.	WAS A MISUNDERSTOOD SUBJECT MISSED? Find out which subject(s) and which words and clear each to F/N. (If Method 1 Word Clearing, take E/S to EP.)	
44.	DID YOU TRY TO MAKE THE LIST F/N? Put in ruds on Word Clearing, each to F/N, VGIs. Rehab any overruns.	
45.	IS THERE A SUBJECT WHICH SHOULD HAVE BEEN ON THE LIST BUT WASN'T? Find out what the subject is and clear all misunderstood words to F/N, going E/S to EP.	
46.	HAS A WIN BEEN BYPASSED? Find out what and rehab.	
47.	IS THERE SOMETHING ELSE WRONG? Find out what and handle or return to the C/S.	
48.	WAS THERE NOTHING WRONG IN THE FIRST PLACE? Indicate. If no F/N rehab or Date/Locate.	
49.	IS THERE SOME OTHER BYPASSED CHARGE ON THE SUBJECT OF STUDY? Assess and handle a Study Green Form.	

L. RON HUBBARD Founder

LRH:nc Copyright © 1978 by L. Ron Hubbard ALL RIGHTS RESERVED

HCO BULLETIN OF 28 NOVEMBER 1978

Remimeo

(Also issued as HCO PL 28 Nov 78)

AUDITORS WHO MISS WITHHOLDS, PENALTY

As one of the most destructive things an auditor can do is miss a withhold on a pc and as missing a withhold stems exactly from being inexpert, out-metering, out-TRs, or mutual out-ruds, and as pcs and staff can blow and cause a great deal of trouble when withholds have been missed in Sec Checking or Confessionals, the penalty for missing a withhold on a pc is as follows:

Comm Ev, and if found guilty, suspension of certificates until retrained.

This penalty has been issued in the past but was omitted in modern compilations.

It is no light thing to mess up Sec Checking on a pc.

Pcs who blow their auditing in orgs, staff who want to leave, out-ethics mush-rooming up in an org can usually be traced to one or more auditors who miss withholds either by their own out-tech or mutual ruds.

It is highly possible that the reason husband/wife teams often fail is that they have mutual out-ruds or that they miss withholds on each other.

This is no light thing. If this order is not vigorously enforced, lack of enforcement will end up destroying lives, just as it does in the wog world every day.

So, get your ethics presence up and make sure that Sec Checking is done correctly, without error and with no missed withholds.

This HCOB/PL is retroactive for a decade.

L. RON HUBBARD Founder

LRH:at.kjm Copyright © 1978 by L. Ron Hubbard ALL RIGHTS RESERVED

HCO BULLETIN OF 29 NOVEMBER 1978

All C/Ses NED Auditors Scn Auditors

C/S Series 104

DIANETIC CLEAR ATTESTS

Well, well. I seem to have been right in Book One about making Clears, but it seems to have exceeded mass reality.

WARNING TO NED AND SCN AUDITORS

If the case you are auditing has a fantastic win and then seems to go into a decline, beware—the pc might have become a pre-OT and that funny behavior of the needle and tone arm might have been a floating TA, when he went Clear.

NOTE FOR C/Ses

I have found some very interesting case phenomena being resolved since past Dianetic Clears are attesting to the state.

Some of the manifestations of some of the cases who were audited past Dianetic Clear (unrecognized and unattested to) are:

- (a) Manifesting PTSness and illnesses until the state was acknowledged and attested to.
- (b) Appearing to be no case gain, out-ethics cases.
- (c) Not moving up the Bridge but remaining "parked" at some point. (They have many "reasons" for this.)
- (d) Becoming inactive as a Scientologist.

A C/S should look for these cases and recognize them when he sees them. This in no way means that every PTS or out-ethics case has an unacknowledged state of Clear underlying it but this fact certainly needs to be included in any C/S's case debug line-up.

In the cases mentioned above, you will almost always find that the condition started at a certain point in the pc's auditing (or in his last life, as a pc). If you do a thorough folder study and interview the pc you will find that he went Dianetic Clear just prior to the case going awry. (Or, by interview, you might find he went Dianetic Clear in his last life.) (Note: One percent have track dates when they went Clear.)

Advance Scheduling Registrars and those working in the Central Files of an org can go through CF folders and ask the org C/S to check the folders of those who have drifted off lines or stopped going up the processing side of the Bridge, as an unacknowledged Dianetic Clear state may just be the cause.

CLEAR IN LAST LIFE

Some people didn't believe one had lived before this life. Also some people wondered what happened to old Dianeticists and Scientologists who had died. But

others used to have the phrase "Well, we'll pick them up in the next lifetime," or "the next time around."

Well it seems like the former shouldn't have wondered and the latter were right. We are coming up with quite a few pcs who had gone Clear in their last lifetime during Book One auditing, Goals Processing, etc. This is something that the pc originates or something he has been "wondering about" but invalidated.

INVAL/EVAL

The state of Clear having been truly attained yet not acknowledged and attested to, can cause an extraordinary amount of invalidation. Evaluation also occurs on this subject and comes from others and even the pc himself.

Because of the amount of inval and eval which may exist, a pc will often have to have these buttons put in before he can acknowledge the state he has attained. In this case this would have to be done before the point he went Clear is Date/Located. In some cases you may have to assess a Dianetic Clear Repair List to handle the pc's bypassed charge.

ETHICS WARNING

It is a comm-evable offense to coach the pc with data about Clear in any way. You also do not evaluate for any pc and try to convince him he has gone Dianetic Clear when he hasn't. You do not turn to "the pc must have gone Dianetic Clear" when you can't easily solve a pc's case. You use the C/S Series in full.

Only a C/S who is Clear and who knows the full EP of Dianetic Clear can send a pc through to attest to this state. To send a pc through to attest to Dianetic Clear when he hasn't truly made it is a suppressive act as that preclear will not make it on the OT levels.

If the C/S is not a Clear he should send the person or the person's folders to a Class IV Org C/S who is Clear, or to an AO.

THE POWER OF AUDITING

The power of modern auditing shouldn't be underestimated. It was pretty hot in 1950, but realize there were 28 years of research and development. This has been enormously stepped up. For 28 years, apparently, the power of auditing has been underestimated.

With better trained auditors than ever, and with their TRs and metering really in, the C/S who is keeping tech in on his lines can expect a lot more of this sort of thing, so he must be alert to it, without at the same time going delusory or failing to handle cases that really *are* bogged for quite some other reason.

Given standard tech used by standard auditors and C/Sed by standard C/Ses, there is no reason why we cannot Clear the planet.

L. RON HUBBARD Founder

LRH:mm.nc. Copyright © 1978 by L. Ron Hubbard ALL RIGHTS RESERVED

HCO BULLETIN OF 30 NOVEMBER 1978

C/Ses Tech/Qual Auditors HCOs

(Cancels BTB 31 Aug 72RB, Confessional Procedure)

CONFESSIONAL PROCEDURE

Checksheets Confessional Courses

(Ref: HCOB 5 Aug 78 INSTANT READS

HCOB 28 Feb 71 C/S Series 24

IMPORTANT, METERING

READING ITEMS

HCOB 8 Feb 62 URGENT, MISSED WITHHOLDS HCOB 12 Feb 62 HOW TO CLEAR WITHHOLDS

AND MISSED WITHHOLDS

HCOB 3 May 62R ARC BREAKS, MISSED

Rev. 5.9.78 WITHHOLDS

HCOB 11 Aug 78 I RUDIMENTS, DEFINITIONS

& PATTER

HCOB 20 Sep 78 AN INSTANT F/N IS A READ

Rev. 9.10.78

HCOB 14 Mar 71R F/N EVERYTHING

Corr. & Rev. 25.7.73

HCOB 3 Sep 78 URGENT, URGENT, URGENT,

DEFINITION OF A ROCK SLAM

HCOB 10 Aug 76R R/Ses, WHAT THEY MEAN

Rev. 5.9.78

HCOB 17 May 69 TRS AND DIRTY NEEDLES HCOB 6 Sep 78 FOLLOWING UP ON DIRTY

NEEDLES

BTB 8 Dec 72RC CONFESSIONAL REPAIR LIST

Re-rev. 4.6.77 (LCRC)

HCOB 10 Nov 78R PROCLAMATION: POWER TO

FORGIVE

HCOB 10 Nov 78R-I PROCLAMATION: POWER TO

Add. 26.11.78 FORGIVE—ADDITION

HCOB 28 Nov 78 AUDITORS WHO MISS WITHHOLDS,

PENALTY

BOOK: THE BOOK OF E-METER DRILLS.

SEC CHECKING HCOBs.

SEC CHECKING TAPES and TAPE DEMOS since 1961.)

"Sec Checking," "Integrity Processing" and "Confessionals" are all the exact same procedure and any materials on these subjects is interchangeable under these titles (HCOB 24 Jan 1977 TECH CORRECTION ROUND-UP)

Withholds don't just add up to withholds They add up to overts, they add up to secrecies, they add up to individuations, they add up to games conditions, they add up to a lot more things than O/W.

You are straightening out somebody on a moral code, the "Now I'm supposed to's." They've transgressed on a series of "Now I'm supposed to's." Having so transgressed, they are now individuated. If their individuation is too obsessive, they snap in and become the terminal. All of these cycles exist around the idea of the transgression against the "Now I'm supposed to's." That is what a Confessional clears up and that is all it clears up. It's a great deal more than a withhold. (HCOB 1 March 77, Iss III, FORMULATING CONFESSIONAL QUESTIONS.)

PROCEDURE

A Confessional must be done by someone who is a well trained auditor, skilled in TRs, basic auditing and metering, who can make a prepared list read, and who has been fully checked out and drilled on these techniques.

Every reading question of a Confessional is F/Ned. The original question must be taken to F/N, not some other question.

Here is the basic procedure for a Confessional:

- 1. Set up the room with the auditor seated closer to the door than the pc, so that he can gently put the pc back in his chair if he tries to blow the session. Ensure all the necessary materials are to hand, per HCOB 4 Dec 77, CHECKLIST FOR SETTING UP SESSIONS AND AN E-METER.
- 2. Make sure the person is well fed and well rested, that his hands are not too dry or moist, that the cans are the correct size and that the person knows how to hold them. Include all the steps of HCOB 4 Dec 77, CHECKLIST FOR SETTING UP SESSIONS AND AN E-METER. (Also ref: FALSE TA HCOBs.)
- 3. Start the Confessional. Model Session and rudiments are used. Ref: HCOB 11 Aug 78, Iss II, MODEL SESSION. If the TA is high or low, do a C/S Series 53RL, assess and handle. If you are not trained in doing a C/S Series 53, end off for C/S instruction.
- 4. Put in any needed R-Factor on doing the Confessional. Briefly explain the meter and the procedure to the person if they are not already known to him or her.

The term "I am not auditing you" only occurs when a Confessional is done for justice reasons. Otherwise the procedure is the same. (By "justice reasons" is meant when a person is refusing to come clean on a Comm Ev, B of I, etc., or as part of a specific HCO investigation when the person is withholding data or evidence from such HCO personnel.)

A Confessional done for justice reasons is not auditing and the data uncovered is not withheld from the proper authorities. Any other Confessional is auditing and is kept confidential.

By F/Ning each question that reads, and by the use of Examiner and review, there is a great deal of case gain in a Confessional. It permits the person to again feel a part of his group.

- 5. Clear the procedure and the use of the buttons "Suppress" and "False" etc. If necessary as an example run a non-significant question to demonstrate the procedure (e.g. "Have you ever eaten an apple?").
- 6. Take up the first question and clear the words backwards. Then clear the full command, noting any instant read that occurs on the command while clearing, as this is *valid*. See HCOB 9 Aug 78 Iss II, CLEARING COMMANDS, HCOB 28 Feb 71, C/S Series 24, IMPORTANT, METERING READING ITEMS, and HCOB 5 Aug 78, INSTANT READS.

Ensure the pc fully understands the question and what it encompasses.

7. With good TR 1 give the person the first question, keeping an eye on the meter and noting any instant read, i.e. SF, F., LFBD. (Ref: HCOB 5 Aug 78, INSTANT READS.) A tick is always noted and in some cases becomes a wide read. (Ref: HCOB 28 Feb 71, C/S Series 24, IMPORTANT, METERING READING ITEMS.) But don't assume you have a read because you get a tick. Put in Suppress and it will either read or the tick will vanish. In a Confessional, even the smallest change of needle characteristic, if it is instant, is checked into

before you go on. But NOTE: YOU DON'T TAKE A RISE AS A CHANGE OF CHARACTERISTIC IN SEC CHECKING.

- 8. Take up each reading question, getting the what, when, where, *all* of every overt. Find out who missed it or who nearly found out, and what that person did to make the pc wonder if he knew. Get specifics, not general or vague answers. If no F/N, take the overt E/S to F/N. And ensure that the original question that read is taken to F/N before you leave it.
- 9. For security investigation purposes, get all the exact names, dates, addresses, phone numbers, and any other information that might be helpful in investigating the case further, should this be needed.
- 10. If the pc gives you three or four overts at once in reply to a reading question, you note them and ensure you take each separate reading overt or withhold to an F/N, or E/S to F/N.
- 11. Some people you have to ask the *exact* question. If your question is even faintly off they F/N. Low responsibility of the pc does this.
- 12. If the person gives off another's overt, ask if *he* ever did something like that. You want what the person himself has done.
- 13. DO NOT TAKE UP UNREADING QUESTIONS.

a)	If a question does no	ot read and does not F/N you can put in the buttons
	Suppress and Invalidate, asking:	
	"On the question	has anything been suppressed?"
	"On the question	has anything been invalidated?"
	_	

But don't require it to be answered and don't look up at the pc expectantly either. If it's not reading, tell him so and go on.

- b) If Suppress or Invalidate reads, it means the read has transferred *exactly* from the Confessional question to the button. (Ref: HCOB 1 Aug 68, THE LAWS OF LISTING & NULLING.) Put in the button (simply get what the pc has to say and acknowledge), then take up the question. Fully clean the question, as in No. 8 above. Then go on to the next question.
- c) Or, if the question reads and the pc is trying to answer it and is groping, puzzling, baffled and doesn't have any answer, then check False. Ask: "Was that a false read?", in which case it will read and on indication that it was a false read will now F/N. If no F/N, E/S to F/N.
- 14. FOLLOW UP FULLY ON ANY DIRTY NEEDLE. A dirty needle will either clean or turn into an R/S. It is your hottest string to pull in finding and turning on an R/S. Thus it is not to be overlooked. The area that is producing a dirty needle when questioned for full data will either clean or go into an R/S. The area that gave the dirty needle is considered clean when you can go over it and it no longer produces a dirty needle. If a dirty needle still persists then there is more to the withhold itself or something the pc isn't voicing about the withhold or how he feels about the withhold. But, *pushed*. with auditor's TRs in, this dirty needle will turn into an R/S or it will fully clean. (Ref: HCOB 6 Sept 78, FOLLOWING UP ON DIRTY NEEDLES, and HCOB 17 May 69, TRs AND DIRTY NEEDLES.)

The auditor MUST know COLD the difference between an R/S and a dirty needle. The difference is in *the character of the read* NOT the size. (Ref: HCOB 3 Sept 78, URGENT, URGENT, URGENT, DEFINITION OF A ROCK SLAM.)

A Confessional is not a rote procedure. Your job is to get the data and help the pc. Sometimes you will be thrown curves or may encounter attempts to be led off in

the wrong direction. This is simply a sure indicator the subject is withholding and that the withhold is in restimulation. One has to ignore the volunteer misdirections of the pc as the pc is of course misdirecting, and simply get the read E/Sed or the W/H F/Ned. You must use your tools as given in HCOBs, Sec Checking tapes and tape demonstrations since 1961.

15. TAKE THE ORIGINAL READING QUESTION TO F/N. Not some other question. This all comes under the heading of completing cycles of action and getting one auditing question answered before you ask a second question.

In going earlier similar to take the question to F/N, always repeat the Confessional question as part of the earlier similar command to keep the person on that question.

Example: "Is there an earlier similar time you ate an apple?"

16. On each question be sure you get *all* the overts. When you have taken a specific chain of overts earlier similar to F/N, then re-check the original question for any read. If it F/Ns, fine. It's clean.

If it reads you have another overt or overt chain to clear to F/N on that question. Use False and Protest buttons as needed.

Example:

Question A: "Have you committed any overts against apples?" Meter reads. Auditor gets an overt, takes it E/S to F/N. Auditor then re-checks Question A. Meter reads. Pc finds another overt against apples. Auditor takes it E/S to F/N.

You clean it, getting all, until the original question F/Ns.

(Ref: HCOB 14 Mar 71R Corr & Rev 25 Jul 73, F/N EVERYTHING HCOB 19 Oct 61, SECURITY QUESTIONS MUST BE NULLED HCOB 10 May 62, PREPCHECKING AND SEC CHECKING.)

17. If the person gets critical, realize you have missed a withhold and pull it. It is no light thing to miss withholds and mess up a pc when doing a Confessional. So be alert for any of the 15 manifestations of missed withhold and handle fully should any of these crop up. (Ref: HCOB 8 Feb 62, URGENT, MISSED WITHHOLDS, HCOB 12 Feb 62, HOW TO CLEAR WITHHOLDS AND MISSED WITHHOLDS, HCOB 3 May 62R Rev 5 Sep 78, ARC BREAKS, MISSED WITHHOLDS, HCOB 11 Aug 78 Iss I, RUDIMENTS, DEFINITIONS AND PATTER.)

It is wise, particularly when doing a Confessional of any length, to periodically check the question, "In this session has a withhold been missed?" or "Have I missed a withhold on you?".

18. At the first sign of *any* trouble in doing a Confessional check for: missed withholds, false reads and ARC breaks, in that order, and fully handle what you get. In the majority of cases the above buttons should resolve the difficulty.

If not, handle with an LCRC (BTB 8 Dec 72RC, CONFESSIONAL REPAIR LIST). Use of the above buttons first, however, before resorting to the LCRC, avoids the possibility of getting into an "overrepair" situation.

19. If the pc consistently immediately dives whole track on Confessional questions, use the preface "In this lifetime . . .", with good R-Factor. This should not be used to prevent him going whole track on the earlier similar command to F/N the question.

20. ONE MUST ALWAYS REPORT A ROCK SLAM IN THE AUDITING REPORT, NOTE IT WITH SESSION DATE AND PAGE INSIDE THE LEFT COVER OF THE PC'S FOLDER AND REPORT IT TO ETHICS INCLUDING THE QUESTION OR SUBJECT WHICH ROCK SLAMMED, PHRASED EXACTLY. (HCOB 10 Aug 76R, Rev 5 Sep 78, R/Ses, WHAT THEY MEAN.)

As the R/S is probably the single most important and dangerous read on the meter, it is important that they are carefully noted when doing a Confessional.

For a pc to be branded as an R/Ser is a very serious thing. Also for a real R/Ser to be overlooked by an auditor is a catastrophe both to the pc and to those around that particular person. (Ref: HCOB 24 Jan 77, TECH CORRECTION ROUND-UP.)

Valid R/Ses are not always instant reads. An R/S can read prior or latently. (HCOB 3 Sep 78, URGENT, URGENT, URGENT, DEFINITION OF A ROCK SLAM.)

- 21. If you want a pc to stop fiddling with the cans you make them put their hands on the table and keep them there.
- 22. HCO or executives may request a Confessional be done but neither Tech nor Qual are bound by such requests as an FES could reveal that the trouble stems from "out-lists" or other matters needing correction. They should however take cognizance of such requests and do all possible to get the person handled.
- 23. If a reading question does not go to F/N and bogs or the TA goes high, take up an LCRC (Confessional Repair List, BTB 8 Dec 72RC), assess and handle per instructions.
- 24. End off any Confessional session and the entire Confessional itself, when complete, with the rudiments which would pick up anything which might have been missed: Half Truth, Untruth, Missed Withhold, Told All, etc. Use the prefix "In this session . . ." or "In this Confessional . . .". Take any reading rudiment E/S as needed to F/N.
- 25. When the Confessional is fully completed, the auditor who has administered the Confessional informs the person he is forgiven for the overts and withholds he has just confessed, using the following statement:

"By the power invested in me, any overts and withholds you have fully and truthfully told me are forgiven by Scientologists."

The usual response of the pc is instant relief and VGIs. On any adverse reaction to the Proclamation of Forgiveness, get the rest of the withhold or repair the Confessional session at once.

(Ref: HCOB 10 Nov 78 R. PROCLAMATION: POWER TO FORGIVE HCOB 10 Nov 78R-1, Addition of 26 Nov 78, PROCLAMATION: POWER TO FORGIVE—ADDITION.)

- 26. All worksheets are routed to Tech Services so they can be included in the person's pc folder. (Ref: HCOB 28 Oct 76, C/S Series 98, AUDITING FOLDERS, OMISSIONS IN COMPLETENESS.)
- 27. EXAMINER. All Confessionals must be followed immediately by a standard pc examination. The folder is then routed to the C/S.

The C/S looks for any nonsequitur F/N on some other subject. It's the primary thing he inspects.

- If a person falls on his head after a Confessional session an LCRC is given. However, an FES to find missing questions that F/Ned on something else is done. Standard C/S rules apply to Confessionals.
- 28. On any bad Exam Report (non-F/N, BIs or nonoptimum statement) after a Confessional, or on any person who gets sick or upset or does not do well or has a high or low TA, give an LCRC as the very next action.

The 24-hour red tag rule must be strictly enforced.

AUDITOR ATTITUDE AND TRs

If the pc is not *in session you* won't get the withholds. TRs play a large part in the pc being willing to talk to the auditor. A wrong or challenging auditor attitude can throw the scene off as there is a destroyed comm cycle. If TRs are rough or choppy the pc feels he's being accused.

A poor or comm lag TR 2, hidden from the view of the C/S, can also mess up a person in a Confessional. It invalidates his answers and makes him feel he hasn't gotten it off. If suspected, this could be checked by D of P interview or person to the Examiner for: "What did the auditor do?" (Also see HCOB 16 Aug 71R Iss II, Rev 5 Jul 78, TRAINING DRILLS REMODERNIZED.)

So TRs must be polished and the auditor, while maintaining good ethics presence, takes the role of confessor when handling the pc's answers and makes it safe for the pc to get off his overts and withholds. Similarly, an auditor who is certain of his tech and does not miss withholds will build the pc's confidence in him.

Anyone doing a Confessional should be fully trained and interned by doing a course and interneship in the handling of Confessionals.

You had better determine to become an expert in it, since an auditor's inability to handle this is a fast route to "how to win enemies and wrongly influence people." (HCOB 24 Jan 77, TECH CORRECTION ROUND-UP.)

But even more important is the fact that, in knowing and applying Confessional tech correctly, you are helping the individual to face up to his responsibilities in his group and the society and putting him back into communication with his fellow man, his family, and the world at large.

L. RON HUBBARD Founder

LRH:jk/clb Copyright © 1978 by L. Ron Hubbard ALL RIGHTS RESERVED

WHAT IS SCIENTOLOGY?

based on the works of

L. Ron Hubbard

Published

December 1978

An encyclopedia is terrific and can answer some questions about the world. But What Is Scientology? is more important. It answers questions about the organization of life and death and gives the real answers to the questions people ask.

What Is Scientology? contains the most extensive collection of information ever published about Scientology and Scientologists. It is a data-packed, fact-packed book about the fastest growing religion in the world today: its Founder, its history, its tenets, its structure and doctrines, its training and counseling, its effectiveness, its victories, its future and much, much more.

It's all here: the statistics, addresses, dates, what, who, when and how.

464 pages, 137 color photos and paintings, many charts, graphs and documents, full index and glossary, hundreds of thousands of words, all in a big 81/2 by 11 inch hardcover book, beautifully printed and bound on top quality paper complete with dust jacket. Available from your nearest Scientology Organization or Mission or direct from the publishers: Church of Scientology Publications Organization U.S., 4833 Fountain Ave., East Annex, Los Angeles, California 90029, U.S.A.; or Scientology Publications Organization, Store Kongensgade 55, 1264 Copenhagen K, Denmark.

HCO BULLETIN OF 1 DECEMBER 1978

Remimeo AOs SHs All C/Ses All Auditors Tech/Qual Missions

PROGRAMMING THE DIANETIC CLEAR FOR HIS NEXT STEP

(Ref: HCOB 24 Sept 78, Iss III, DIANETIC CLEAR)

The following are the guidelines for programming a Dianetic Clear after he has attested and the state has been declared:

- 1. If a Dianetic Clear has had no previous auditing on Grades 0-IV, you can run him on Quad Grades 0-IV. You omit the R3RA step of service facs. (Ref: HCOB 6 Sept 78, Iss III, ROUTINE THREE SC-A, FULL SERVICE FACSIMILE HANDLING UPDATED WITH NEW ERA DIANETICS.)
- 2. If a Dianetic Clear was incomplete on Grades 0-IV prior to the Dianetic Clear attest (i.e. mid-grades), you would complete the unrun grades (Quad or Expanded) through to Grade IV (omitting the R3RA steps on Service Facs).
 - If a pc goes Clear on a grade then you can give him the other grades, but you'd end off *that* grade and not continue it.
- 3. If a Dianetic Clear has previously completed Grades 0-IV, he can go directly onto the Solo Audit Course and OT 1.
- 4. If a Dianetic Clear is an old-timer who has had a lot of pre-grades Scientology processes run (before formal grades existed). you would not run Grades 0-IV after Dianetic Clear attest. He can be routed onto the Solo Audit Course and OT 1.

The Dianetic Clear is not run on Power, R6EW or the Clearing Course.

IMPORTANT—NEW RUNDOWN

There is even an alternate step to Power specially designed for Dianetic Clears called "Super Power" which will shortly be available in Saint Hills.

AND NOTE: Power Processing is still very valid and a vital step on the Bridge for those persons not Dianetic Clear.

L. RON HUBBARD Founder

LRH:nc Copyright © 1978 By L. Ron Hubbard ALL RIGHTS RESERVED

HCO BULLETIN OF 3 DECEMBER 1978

All C/Ses NED Checksheet

UNREADING FLOWS

References: HCOB 5 Aug 78 INSTANT READS

HCOB 25 May 62 E-METER INSTANT

READS

HCOB 28 Feb 71 C/S Series 24

METERING READING

ITEMS

HCOB 8 Jun 61 E-METER WATCH ING HCOB 27 May 70R UNREADING QUESTIONS

Rev 3.12.78 AND ITEMS

EACH FLOW OF AN ITEM OR QUESTION IS CHECKED FOR A READ BEFORE RUNNING IT. UNREADING FLOWS ARE NOT RUN.

One of the governing laws of auditing is that you don't run unreading items. It doesn't matter what you are auditing. You don't run unreading items. And you don't run unreading flows. You don't run an unreading anything. Ever. For any reason.

Auditing is aimed at reactivity. You run what reacts on the meter *because* it reacts and is therefore part of the reactive mind. A read means there is charge present and available to run. Running *reading* items, flows and questions is the only way to make a pc better. This is our purpose in auditing. To run unreading flows, etc. requires the pc to run "analytical" answers or to "run" things that aren't there or to put something there to "run."

The most trouble you can get a pc into is running him on uncharged items or flows. For an auditor to sit in session watching a meter that didn't read, looking expectantly at the pc for an answer to an uncharged question, flow or item is a GAE and will wreck cases faster than anything you can do.

So you must check questions, flows or items before running anything. If it doesn't read you just say "Thank you" and go on to the next one. You would, of course, use the buttons to ensure nothing was suppressed! invalidated or misunderstood before leaving an unreading item, flow or question.

This is probably one of the reasons that it has been observed that I can audit a pc for 2/2 hours and get the same result that another auditor might get in 25 hours. There's nothing mysterious about it. I never run a pc on things that aren't charged. And I don't miss reads.

I expect no less from you.

L. RON HUBBARD Founder

LRH: jk Copyright © 1978 by L. Ron Hubbard ALL RIGHTS RESERVED

HCO BULLETIN OF 4 DECEMBER 1978

C/Ses Class III Auditors and

HOW TO READ THROUGH AN F/N

above Supervisors

Cramming (Ref: HCOB 15 Oct 73RB, C/S Series 87RB, Officers NULLING AND F/NING PREPARED LISTS)

WHEN TAKING A LIST TO F/NING ASSESSMENT AN AUDITOR MUST KNOW HOW TO READ THROUGH AN F/N.

This is a skill that, up to this point, has been used routinely only by highly trained auditors or a few very sharp Class IIIs or IVs or above. But with the difficulty auditors have had in F/Ning prepared lists, it becomes obvious that, from Class III on up, all auditors should be trained to read the meter through an F/N.

It is the answer to almost any difficulty an auditor has had in taking a list to F/Ning assessment.

An F/N speeds up or slows down or does different things while still remaining an F/N and one *can* read through it.

It is done like this: The swinging weight of the needle (F/Ning from an earlier item) has momentum and it will tend to obscure the read on another item. It will almost obscure it, but not quite. You'll see the F/N "check" or slow up briefly and then continue and this means you have a hot item. Any item that would cause an F/N to "check" will be hot. The auditor who can read through an F/N will spot this and handle the item then and there. Then he continues on down the list, missing nothing, handling what is there to be handled and, with this skilled metering, takes it to a genuinely F/Ning list on assessment. And it doesn't take days or even several sessions, necessarily, to do it.

If an auditor can't read through an F/N he'll miss this. He's going down the list, the F/N "checks" or slows and he doesn't see it so he goes right on by it. Then, within the next couple of items the F/N kills. He's going to have a hard time F/Ning that list because he's now got a suppressed read.

Example:

Auditor in assessing starts with an F/N which continues as he goes on down the list calling the items. On, say, item 5 the F/N "checks" or slows briefly. Auditor can't read through an F/N so he misses this and goes on by. On about the 6th or 7th item the F/N packs up, and the auditor is in a quandary because the F/N has turned off but he didn't get a read on items 6 or 7 either. Or he may misduplicate the killed F/N as a read on items 6 or 7 and attempt to take up one or the other of them. Either way he's in for trouble because he's missed the actual item and he may even try to handle a wrong item. He's going to find it difficult to take that list to an F/Ning assessment.

The correct action when an F/N packs up this way is to go back up the list and reassess the last several items to find the missed read. But one should be able to read through an F/N.

Probably the main reason for pc upset or protest against "overrepair" and being handled again and again with repair lists lies in this factor alone—the auditor can't read through an F/N. Thus he misses the charged items and takes up items that are

uncharged. And the repair goes on interminably, as the charged lines are not found and handled.

This is also probably the reason that auditors have been known to back off from having to F/N a list. They "know" from experience that it is a laborious business.

The truth is it's not necessary for an auditor to labor over taking a list to F/Ning assessment. It simply requires good TRs and skilled metering, including the ability to read through F/Ns.

An auditor can be trained to see a read through an F/N. The drill would be to sit him down in front of a meter with an F/Ning student on the cans and assess the prepared lists in *The Book of E-Meter Drills*, spotting each time he gets a "check" or a "slow" or any change in an otherwise continuing F/N. He'll find that he *can* read through an F/N and become very adept at this, and from then on he won't miss.

You'll have an auditor who is confident of his ability to F/N a list accurately and thoroughly in one-half the time (and trauma) it would take otherwise.

And far fewer "overrepaired" pcs. ("Overrepaired" pcs are usually pcs with actual reads missed and false reads taken up. So "overrepair" is really "misrepaired" or "not repaired.")

This is metering at its best and most accurate. We now expect the best and most accurate metering from the auditor who is in the business of F/Ning prepared lists.

L. RON HUBBARD Founder

LRH :jk Copyright © 1978 by L. Ron Hubbard ALL RIGHTS RESERVED

HCO BULLETIN OF 5 DECEMBER 1978

All C/Ses Auditors Tech/Qual

C/S Series 105

HCO DIANETIC CLEAR ATTESTS—ADDITIONAL DATA

(Ref: HCOB 29 Nov 78 C/S Series 104

DIANETIC CLEAR

ATTESTS

HCOB 1 Dec 78 PROGRAMMING THE

DIANETIC CLEAR FOR HIS NEXT STEP)

Since the HCOBs on Dianetic Clear have come out there have been many attests and many cases unbugged, and there will continue to be more Dianetic Clears as pcs continue to get standard processing. This bulletin gives some additional guidelines to help smooth the lines and prevent needless stops for the person who has made Dianetic Clear. It will also help handle the person who hasn't made it so that he may achieve all the gains available to him.

UNACKNOWLEDGED DIANETIC CLEARS

A person who has reached the state of Dianetic Clear without it being acknowledged can run into difficulties afterwards. You may find that he's been in ethics trouble or had a low OCA or poor case gain since that point.

It's not only lack of acknowledgement but also invalidation by running certain processes that a Clear wouldn't respond to, such as engrams, or continuing to run the grades, or continuing Goals Processing, etc.

Also, with Clears and OTs who went Clear before they did the Clearing Course and never knew it or spotted it, bypassed charge results because they are running something which is trying to achieve what they have already achieved. It serves as an overrun .

In the case where a pc has this unacknowledged, invalidated Dianetic Clear state, you would most likely find a point in his auditing where it looks as if he had made it and a slump occurred afterwards. This point could have occurred many years back. If you don't see a resurgence of the state in an interview or session when the pc mentions when he went Dianetic Clear, the C/S would be to Date/Locate it. (Ref: HCOB 15 Nov 78, DATING AND LOCATING.)

ETHICS

The fact that a person may currently be in ethics trouble is no basis on which to adjudicate whether or not he has achieved the state of Clear. It is not a criterion to be used to refuse to allow the person to attest. Clear is Clear. When a Clear is audited on R3RA, when the state is invalidated or goes unacknowledged, he can get into trouble. So apply this to your understanding and analysis of cases.

The MAA interview and A to J check on the Dianetic Clear Routing Form is not to imply he's out-ethics but will furnish the C/S with data on the case which may or may not come up in a D of P interview. It will also detect the rare case where the person is attempting to attest in order to save money or for status reasons. In one instance it was discovered that the person routing through was actually a plant. These last examples are a very, very small percentage of the cases.

METER PHENOMENA

When the state of Dianetic Clear has been acknowledged and any inval cleaned off the line, you'll see a very floppy needle at low sensitivity, an F/N that nothing can break up and, in many cases, a floating TA. A low sensitivity setting (I to 4) will be needed to even keep the needle on the dial, and the TA will be riding between 2.0 and 3.0.

You'll find in many cases that the meter now reads on the pc's postulates—i.e., a Clear's postulates read as a surge. A read therefore does not mean invariably "Yes" or that the question is charged. "No" can read if the pc says it or thinks it to himself as an answer to a question. (Ref: HCOB 18 April 68, NEEDLE REACTIONS ABOVE GRADE IV.)

Bear in mind that you might not get the above meter phenomena immediately on a Dianetic Clear where the state has been bypassed, even though the state is valid.

In some cases the TA and needle can be packed up prior to Date/Locate of the exact time the pc went Clear. The pc may have out-Int to be handled. (The handling of out-Int on a Dianetic Clear is the END OF ENDLESS INT REPAIR RD, HCOB 24 Sep 78R, Rev. 21 Nov 78, Iss 1, Int RD Series 4R.) The person may still be hung up on misrun R3R or Dianetics run after he went Clear, or on some point of eval or inval that has occurred.

If, after a Date/Locate has been correctly done, you're still not getting the expected meter phenomena, a C/S 53RL assessed and handled precisely by the book and taken to F/Ning assessment will clean up any remaining charge.

You'll then see a full resurgence of the state, with the pc VVVGIs, a floating, floppy needle at low sensitivity, and a floating TA.

PRIOR DIANETIC CLEARS AND KEYED-OUT CLEARS

The definitions of Dianetic Clear and Keyed-Out Clear in HCOB 24 Sep 78, Iss III, DIANETIC CLEAR, replace the definitions in the Tech Dictionary. The person who attested to Dianetic Clear or Keyed-Out Clear in past years would not necessarily qualify as a Dianetic Clear now, though the chances are good he did make it. Any pc who has attested to Dianetic Clear or Keyed-Out Clear in the past should be called in for an interview and any necessary C/Sing to ascertain the state. This must be adjudicated by an AO C/S or by an org C/S who is Clear.

You will find that many of those who attested to Dianetic Clear earlier on actually did make it, and after confirmation of this they will need to be issued Clear certs and Clear numbers and be properly programmed to move on up the Bridge. (See HCOB 1 Dec 78, PROGRAMMING THE DIANETIC CLEAR FOR HIS NEXT STEP.)

Additionally, where the C/S knows of a case where it looks very likely, from folder study, that the pc went Dianetic Clear but it was unsuspected at the time and never originated, he should have such pcs also called in for confirmation.

THE PERSON WHO HASN'T MADE IT

Where it is obvious that a person who has already been allowed to attest hasn't attained Dianetic Clear. give the pc a good R-Factor that the person handling the attest cycle didn't have all the data. He must also be given the R-Factor that he is being programmed so as not to be denied any of the gains on the Grade Chart and so that he will be adequately prepared to do the OT levels. The C/S then programs the case so that this can occur and the pc is informed he should continue with his auditing program.

In the case where the person wanting to attest clearly hasn't made it, you tell him so. There may be some state he did achieve that he may wish to attest to and he should be allowed to do so.

In both the above cases the person very likely has made some big gain or achieved a new ability, so validate that and give him an appropriate acknowledgement on his win .

NEXT STEP FOR DIANETIC CLEARS

Use HCOB 1 Dec 78, PROGRAMMING THE DIANETIC CLEAR FOR HIS NEXT STEP, as a guide when programming the Dianetic Clear for his next action.

SUMMARY

Keep in mind that a good percentage of the cases you see who by origination want to attest to Dianetic Clear will have achieved the state. If you follow these guidelines and apply the HCOBs on the subject, both those who have attained Dianetic Clear and those who haven't will be able to move on swiftly up the Bridge on the right gradient .

C/Ses should maintain their Ivory Towers and use the above data and all will go well in this area. It is already going well and this additional data will handle the various situations that have come to light.

L. RON HUBBARD Founder

LRH:jk Copyright © 1978 by L. Ron Hubbard ALL RIGHTS RESERVED

HCO BULLETIN OF 6 DECEMBER 1978

C/Ses Tech/Qual Class IV Grad

REVIVIFICATION

Revivification is the bringing back to life of an engram in which a preclear is stuck. The engram or some portion thereof is being acted out in present time by the preclear It is called a revivification because the engram is suddenly more real to the preclear than present time has ever been. He relives that moment briefly. He does not merely recall or remember it.

This is not the same thing as the "returning" to an incident or engram that is employed in Dianetic auditing. *Return is* the method of retaining the body and the awareness of the subject in present time while he is told to go back to a certain incident. *Revivification* is the reliving of an incident or a portion of it as if it were happening now.

This phenomenon can occur in a pc during the End of Endless Int Repair Rundown. (Ref: HCOB 24 Sep 78R, Iss 1, Int RD Series 4R, THE END OF ENDLESS INT REPAIR RUNDOWN.)

The pc, being run on Recalls on Int, will often begin by recalling locks but these can trigger into full play an engram in which he may be stuck and the pc may go into a revivification of it. He will actually be answering and acting from the point or points down the track where he has been stuck.

Should this happen the auditor simply continues to run the process and get the pc through it. As the pc revivifies he blows through these stuck points on his track and comes out of them, newly, and is now truly in present time.

As revivification is apt to occur on the End of Endless Int Repair, auditors must understand and be able to recognize the phenomena and handle it routinely with excellent TRs when it does.

L. RON HUBBARD Founder

LRH:cib Copyright © 1978 by L. Ron Hubbard ALL RIGHTS RESERVED

HUBBARD COMMUNICATIONS OFFICE Saint Hill Manor, East Grinstead, Sussex

HCO BULLETIN OF 7 DECEMBER 1978

Remimeo

(Also issued as an HCO Policy Letter of same date and title.)

HCOB 1 OCTOBER 1978, HCOB 6 OCTOBER 1978 ON BRIGHT THINK RUNDOWN WITHDRAWN

HCOB 1 Oct 78, Reiss II Oct 78, THE BRIGHT THINK RUNDOWN, and HCOB 6 Oct 78, Reiss II Oct 78, Re-Reiss 24 Oct 78, Bright Think RD Series 2, REMEDY OF BUGGED CASES ON THE RUNDOWN, are withdrawn.

The process is most effective when preceded by other specific actions necessary to achieving the full gain possible from the process. As such it is being incorporated as one step of a rundown currently under research and is NOT to be used or audited in any way otherwise.

After the date of this issue it will be deemed a HIGH CRIME if any auditor is found to have violated the above.

L. RON HUBBARD Founder

LRH:cib Copyright © 1978 by L. Ron Hubbard ALL RIGHTS RESERVED

HUBBARD COMMUNICATIONS OFFICE Saint Hill Manor, East Grinstead, Sussex

HCO BULLETIN OF 8 DECEMBER 1978 Issue II

Remimeo Class IV Grad Checksheet Class VI Checksheet Class IV and above Auditors C/Ses

GREEN FORM AND EXPANDED GREEN FORM 40RD, USE OF

GREEN FORM

The Green Form is a precision tool which covers the things bugging a case that no other list will detect. It is not intended to correct session errors or cure high or low TA. It specializes in picking up the peculiarities and elements of a pc's life which are out of view in normal auditing and which cause a case to behave unusually. The case may not be particularly resistive, just bugged or not making sense and the Green Form is the list to use to sort it out. It is an excellent C/S tool for getting an estimate of a case and getting it untangled.

You can assess it Method 3 and handle, not going beyond the first F/N, when ruds won't fly at the start of session, but its real use is to assess Method 5 and then send to the C/S for programming.

If the case appears to be resistive or hasn't sorted out after a full handling of all reading items has been done on the Green Form, then the No. 40 question, called the Resistive Cases Assessment, is assessed Method 5.

RESISTIVE CASES

Each item on the Resistive Cases Assessment has a corresponding section on the Expanded Green Form 40RD. When an item reads on the Resistive Cases Assessment, you go to the section of the Expanded Green Form 40RD which corresponds (by letter) and assess Method 5 that section.

You assess one section of the Expanded Green Form 40RD for each Resistive Cases Assessment item that reads. For example, on the Resistive Cases Assessment, Item C "Audited With Ruds Out" and Item 1-2 "Has Taken Drugs" read. The auditor will now go to the Expanded Green Form 40RD, assess all of Section C "Audited With Ruds Out" and all of Section I "Has Taken Drugs."

Then, depending on C/S instructions, the auditor will l) return the folder to the C/S for programming of the case based on the reads he has just gotten or, if he has C/S okay, 2) handle the reads per the instructions given for each reading question.

HANDLING READS

The sections of the Expanded Green Form 40RD have been arranged in the order in which they are to be taken up if reading.

Occasionally an item may read on the Resistive Cases Assessment, but give no reads on the assessment of the appropriate section of the EXGF 40RD. (Example: Section G "Seriously Physically III" reads on the Resistive Cases Assessment, but when the auditor assesses Section G on the EXGF 40RD, even after putting in the

buttons, there are no reads.) If this occurs, check False and Protest and take the item to an F/N.

CLEARS, OTs AND DIANETIC CLEARS

The Green Form and especially the Expanded Green Form 40RD call for Dianetic handlings (R3RA) on many items. In using these lists on someone who is Clear, OT or Dianetic Clear, NO Dianetic handlings are done on any items, nor is *ant* activity to be engaged in which brings about further engram running.

Where Dianetic handlings are called for on items, there are given additional, special handlings for Clears, OTs and Dianetic Clears, which consist of indicating the bypassed charge, letting the person tell you about it if he wishes and indicating the F/N.

This, of course, cannot be considered a full handling for many items and the Clear, OT or Dianetic Clear should be programmed for NED for OTs as soon as possible to fully handle any areas of case which, due to his case state, are beyond the scope of New Era Dianetics.

DRUGS

If unhandled drugs are reading, drugs must be fully handled with the NED Drug Rundown as soon as the EXGF 40RD is complete.

If a Clear, OT or Dianetic Clear is being a resistive case due to unhandled drugs. the answer is to program the person for a Sweat Program and even Objectives. (You do not run engrams.) The Sweat Program and Objectives will handle drugs where they are hanging up a Clear, OT or Dianetic Clear.

END PHENOMENA

Otherwise. unless you have missed a read, you will have handled the resistiveness of the pc's case upon completion of the EXGF 40RD.

The Green Form, used by itself, or with the EXGF 40RD will solve cases that no other list will handle. They will get a pc winning who has been making no or slow case gains due to some peculiarity or element of his life or case, and they will do this faster and more easily than ever before.

L. RON HUBBARD Founder

LRH: jk Copyright © 1978 by L. Ron Hubbard ALL RIGHTS RESERVED

HUBBARD COMMUNICATIONS OFFICE Saint Hill Manor, East Grinstead, Sussex

HCO POLICY LETTER OF 9 DECEMBER 1979

Remimeo All Orgs All HGCs LRH Comms/KOTs OESs

Ref: HCO PL 6 Nov 71 Issue III

HCO PL 23 Oct 76, INTERNSHIP AND HGC, and BPL 29 Nov 1976, IMPORTANT—INTERNSHIP AND HGC SUSPENSION are CANCELED.

L. RON HUBBARD Founder

Assisted by Commodore's Messenger

LRH: MOD: cib Copyright © 1978 by L. Ron Hubbard ALL RIGHTS RESERVED

HUBBARD COMMUNICATIONS OFFICE Saint Hill Manor, East Grinstead, Sussex

HCO BULLETIN OF 13 DECEMBER 1978R REVISED 24 SEPTEMBER 1979

Remimeo

(Revisions in this type style)

PC SET-UPS AND C/S 53

(*Ref: C/S Series 1- 10*)

The original issue of this HCOB stated "A pc set-up before a major action must include a C/S 53RL to F/Ning list." It then named various Flag-only rundowns. It was not intended for distribution to orgs outside Flag, and has been misimplemented to create a shortage of pus for NED Course students and internes and Class IV Course students and interned by requiring that these must not audit pcs who have not first had a C/S 53 to F/Ning list. But every major action does not require a C/S 53 to F/Ning list as a set-up. Therefore this clarification is issued.

A pa must be set up before a major action. What this set-up consists of is covered in C/S Series 1 - 10. It does not have to include a C/S 53 to F/Ning list.

A C/S 53 to F/Ning list is the most thorough way to set up a case, or to repair a case who has had rough auditing. This is because the C/S 53 is a masterpiece in that it contains everything that could be wrong with the mind. A pc who has had much auditing, especially if any of the auditing was not skillfully delivered, will get a remarkable case resurgence from a C/S 53 done to F/Ning list.

But a pa who is already flying, or who has not had much auditing, does not require a C/S 53 to F/Ning list and possibly would not even understand many of the C/S 53 lines. It does not have to be done before every major action. To do so would violate the rules of C/Sing and programming of cases, and is an arbitrary. It is very poor show to enter or use arbitraries as these prevent getting any tech done at all! And not requiring a C/S 53 to F/Ning list does not mean that you can audit a pc who is not set up.

Follow the rules of programming and C/Sing cases already very adequately covered in the C/S Series, especially in C/S Series 1 - 10. It is very easy to do.

L. RON HUBBARD Founder

As assisted by Snr C/S Int

LRH:DM:gal Copyright © 1978, 1979 by L. Ron Hubbard ALL RIGHTS RESERVED

L. Ron Hubbard EXECUTIVE DIRECTIVE

LRH ED 301 INT 17 December 1978

To: ALL STAFF
ALL PUBLIC
AUDITOR MAG
ORG MAGS
CENTRAL FILES
INFO PACKS

From: RON

RON'S JOURNAL 30

1978—THE YEAR OF LIGHTNING FAST NEW TECH

Hello.

I have some exciting news about services.

Processing has gotten so fast that actually clearing whole areas is in view.

1978 was indeed the year of tech breakthroughs!

If processing had to get more expensive due to inflation, why then it had to be made much quicker and better. Actually processing costs today per result are much cheaper than ever before and will continue to be as the improvements have been so great.

It all began with New Era Dianetics. When I look back and remember the hundreds and even thousands of hours some people spent on Book One Dianetics, it's like an old story half-remembered. If one of those 1950 auditors had the tools of NED they would have been bug-eyed at its fast results. Even the 1968 Dianetic auditor would have been incredulous if his preclears had responded with the speed that NED pcs are achieving. It's probably about 100 to 1.

But, the 1950-1968 auditors as auditors might even have objected a little bit to NED as it would have run them out of pcs. The overall cost of 1950-1977 processing, despite being cheaper per hour, was *much* more expensive.

Take a Drug Rundown. These used to go on for hundreds of hours and somebody said they would have cost many thousands of dollars to complete. But with NED Drug Rundowns, they go off zip, zip, zip in one or two intensives.

NED is so fast that even an incomplete old DRD can be finished up and repaired and ended utterly in less than one intensive. You would be amazed how fast and thorough it is. So it isn't the cost by hour or by intensive; it's how much the whole rundown costs that counts and if it can be given in far fewer hours it is cheaper no matter the cost per hour.

NED is cleaning up anything and everything Book One ever mentioned with lightning speed. Of course, when somebody goes Dianetic Clear, he can't be run on more engrams. right? Right! So it's forbidden now to run NED on Dianetic Clears. The main problem of good auditors today is hitting such tremendous wins on pcs that they have to wait 2 or 3 days for the F/N to die down—if it does. Auditors are getting sore legs from just walking in and out of sessions. It's awful.

We are making Clears these days in many cases so fast that Clearing Course bracelet numbers are jumping up by the thousands per month. We are also finding that some old Dianetic pcs had gone Clear and the auditors didn't notice. Incredibly enough, sometimes on a next life basis we are running into Dianetic Clears from 1949 and '50 so even those auditors were better than they thought they were. So we're not only making new ones we're finding old ones—such is the power of NED.

There have been technical improvements and discoveries and advances in '78 that are reaching into every level of tech and speeding it up.

The following is just a partial list:

(Key:

- * means the action can be done on a non-Clear or on a Dianetic Clear.
- ** means the action is for OT III and above only.
- † means it is a *new* rundown/action.)

DISCOVERIES AND ADVANCEMENTS IN TECH IN 1978

1. *NED*. (New Era Dianetics). A refinement of all previous Dianetic techniques from 1950 up to present time as well as the development of new technique giving much faster results and far higher gain per hour of auditing and speedy resolution of Dianetic cases.

Included in NED are twelve brand new developments. They are all contained in far more detail in the NED HCOBs and packs. Due to the extensive changes and improvements in Dianetics, old Dianetic auditors are also training on the NED Course as it only takes 3 weeks for the able student.

- A. *PREASSESSMENT*. With the new preassessment tech developed for NED, each illness or condition the pc needs and wants handled gets handled with a new technique.
- B. *NEW DRUG RUNDOWN*. This is the answer to a druggy's dreams. Without withdrawal symptoms and in a no pain, no strain rocket ride, he comes right back up to life and living.

Where the old DRD took hundreds of hours and sometimes had to be repeated. the NED DRD requires only a few intensives that are a joy all the way according to the avalanches of success stories which poured in on me from over the world during the pilots.

With a good NED trained auditor. the cost of a final, finished, completed Drug Rundown has shrunk way below what it did and far below the habit. The Mafia. Drug Enforcement Agency and other criminals hate it, as it's doing them out of a job. Enlightened foreign governments liked Narconon but boy they'll love it now. Indeed, the dead will walk again.

C. END OF ENDLESS DRUG RUNDOWNS REPAIR LIST. A lot of people who have had Drug Rundowns old style and have had to have them repeated will be over joyed to know that they can be finished with rapidity. In fact with new developments, a repair list can be finished off so fast that the rundown has to be sold on the basis of one intensive. This applies only to getting a C/S 53 and the repair list and is done only on those people who have "completed" an old Drug Rundown and does not apply to the

- NED new rundown in Section B above. If it takes more, that's too bad for the org. If one wants to get his old Drug Rundown handled terminatedly he should ask for the End of Endless DRD Repair List. (Demand a "C/S 53" to begin it and then get the repair.)
- D. *OBJECTIVE ARC*. This brand new process introduces the pc to the wide, bright world.
- E. SWEAT PROGRAM. Some of these new drugs, like the intelligence drug, LSD (developed to poison and paralyze whole cities) or Angel Dust (developed by crooked gamblers to handle race horses and fix races) have a nasty habit of remaining in the body and popping up unexpectantly to send people on "trips." The Sweat Program has been refined to handle this. It is pretty strenuous—but so is a traffic accident when an unexpected "trip" happens. Everyone who has had the courage to go on a Sweat Program and stay with it has come up bright as a gold nugget.
- F. *POSTULATE OFF AS THE EP OF A DIANETIC CHAIN*. The discovery that some old Dianetic auditors had not been actually completing a chain to the correct end phenomena of getting a postulate off opened the door to a lot of residual gain. Pcs with mean reputations keep right on being mean until they get the postulate off.
- G. *RELIEF RUNDOWN*. This handles the losses that push people into the despair and shadows of life and wipes away the tears of the ages.
- H. *DIANETIC STUDENT RESCUE INTENSIVE*. Those who find study difficult will be delighted with this one. The slow student turns into a blur of absorbed new knowledge.
- I. *PREPARED ASSESSMENT FORM*. This NED process list dredges up the unwanted conditions that wait in the future so they can be handled before they hit the pc.
- J. *IDENTITY RUNDOWN*. Freud said that people who are detached and to whom things are unreal could never be handled. This one makes him wrong and the pc right.
- K. DISABILITY RUNDOWN. To a pc, disability can take many guises, anything from an inability to talk to girls to being unable to speak Arabic. We have a way to handle this now and it works.
- L. *DIANETIC REMEDIES*. The Dianetic remedies formerly in use in Dianetics have been refined and expanded with New Era Dianetics tech. They're used where the pc is having trouble with secondaries or engrams and speed up the already swift potentials of NED for the pc who might bog on it.
- 2. SUPER POWER. A super fantastic, but confidential series of rundowns that can be done on anyone whether Dianetic Clear or not that puts the person into fantastic shape unleashing the super power of a thetan. This is the means that puts Scientologists into a new realm of ability enabling them to create the New World. It puts world Clearing within reach in the future. This is a parallel rundown to Power in Saint Hills which is taken by the Dianetic Clear. It consists of 12 separate high power rundowns which are brand new and enter realms of the tech never before approached. Power is still very much in use on the Grade Chart but is for those who didn't go Clear on Dianetics. Super Power will be delivered at Saint Hills within the next 6 weeks as we are right now super grooming the Super Power auditors in a special international course. It will be delivered in almost all languages.

The New World Corps is being formed and trained this very minute, candidates for which must be Class IV, OT IIIs. Orgs were once promised Power for their staffs.

If org staff are very, very good and get on policy and everything. they will one day look up and see a New World Corps team move in on them, and then.... New World Corps mean just that!

- 3. END OF ENDLESS INT REPAIR. Pcs in the past have often had to have their Interiorization Rundown repaired and sometimes more than once. This repair. found while researching upper levels finalizes any seemingly endless redo of interiorization repairs. Pcs on the pilot actions of this have been ecstatic with relief.
- 4. NEW INTERIORIZATION RUNDOWN. When a pc exteriorizes during processing, he can thereafter find it difficult to exteriorize again—to put it mildly. The new Interiorization Rundown, in good hands, puts a final finish to any such trouble and the pc ceases to have any trouble because of exteriorization or in exteriorizing.
- 5. DIANETIC CLEARS. Undoubtedly the BIG news that resounded around the world in '78 was the huge numbers of people who were discovered to have made Dianetic Clear. In 1950 and on, people used to ask "Where are all the Clears?" Well, they were right there! In 1978 I discovered that it was deadly to go on running Dianetics on a Dianetic Clear. Such gave the semblance of no case gain! (Naturally.) So when I announced that running Dianetics on a Dianetic Clear was forbidden, people began to look around and lo and behold they had been making Clears with Dianetics and had been going right on by it! The pc who had made it wasn't declared Clear and further Dianetics didn't work on him (naturally). So in 1978, after my announcement, auditors began to check and listen to the pc and found they had real Clears all over the place!

Now NED produces far faster gains and many (not all) NED pcs began to go Clear.

And the Clear numbers have been running up like one of those computers.

Rehabbed and allowed to declare these Dianetic Clears abruptly attained the full results of Clear!

Excited avalanches of success stories have been pouring in on me for months in the thousands and from all over the world.

And it's interesting that amongst those found there are a few who went Clear on Dianetics in their last life—in the 50's! (It's quite a scramble locating their last life folder and records so they can go on to full OT!)

"Where are the Clears?" There they were!

- 6. REDEFINITION OF INSTANT READ. Making it easier for auditors to learn metering and giving pcs vastly increased speed of gains due to higher accuracy of metering .
- 7. CLARIFICATION OF CONFESSIONAL PROCEDURE. Resulting in faster gain in a shorter period of time.
- 8. SERVICE FACSIMILES REVISITED. The early 60's handling of service facs was revised and overhauled and became the new Grade IV of Scientology processing.
- 9. POWER TO FORGIVE. Making it possible for the pc to fully end cycle on any shame, blame, regret or guilt of the past.
- ** 10. *NED FOR OTs*. The discovery and development of techniques by which the Second Wall of Fire can be overcome.

This consists of 29 fantastic new confidential rundowns, delivered by a specially trained OT auditor.

The auditors are in training right now from AOs to give NED for OTs to all those who are OT III and auditors already trained on it are delivering it at Flag in Flag's new Advanced Org Division 4A.

Some of the miracles of life have been exposed to full view for the first time ever in NED for OTs. The rave success stories coming from this are the talk of the auditing world.

- ** 11. *OT VIII*. This rundown was developed and will be available to OT VIIs who have completed their NED for OTs which is a prerequisite for OT VIII.
- 12. *UPPER LEVELS*. There are other OT levels above VIII but these will be released from time to time when people are ready for them. We're already higher than Man has ever been and it can get quite stratospheric.

TRAINING

In 1978 giant training strides were made for I was very busy on that as well. The NED Course was brought down to 3 weeks, Class 0-4 Checksheets were carefully shortened back to the 1968 level when auditors were being made at speed but without losing tech which is quite a trick when you come to think of it!

When you realize that a large portion of training costs goes into living expenses while taking the course, reducing the length of time of a course gives an enormous reduction in course costs. regardless of what's being charged. Training is also being helped by scholarships.

CLASS IV AUDITING ACTIONS THAT CAN BE RUN

Class IV Orgs—those orgs which are in major cities on 5 continents—have a large variety of public services which they can give. Many of these are very economical and are there for the raw public as well as to keep their fields getting service. Amongst them are the following:

- 1. *GROUP PROCESSING*. After an Intro Lecture a successful gradient for raw public is being part of a group who are audited simultaneously. Group Processing can be pretty effective and on a large number of "releases attained" you will find the public reporting great gains made in group auditing. It is an economical way to keep one going even after he's had professional processing.
- 2. *CO-AUDIT.* (*Cooperative Auditing*). A public person is instructed in the rudiments of auditing and under the supervision of a trained auditor, groups of teams audit each other, attaining good gains.
- †3. LIVINGNESS REPAIR. This is often the first action taken on a person by a professional auditor and can bring a great deal of brightness back into his life.
- †4. *NED.* (*New Era Dianetics*). This was the bombshell of '78 and NED auditors (as well as courses) are available in every org.

NED consists of at least 12 separate rundowns as noted in the New Discovery section above. It occasionally makes a Dianetic Clear although this must not be promised. The only "trouble" with NED compared to earlier Dianetics is that it produces results very fast. One can achieve more result per hour of auditing time by about 100 to 1 over old Dianetics and when you realize that old Dianetics was the first and remains the only fast and effective processing known to Man you get some idea of where NED is at. It is interesting that when somebody has been skillfully mucking himself up for trillions and trillions of years that a NED auditor can salvage him in under 100 hours!

† 5. XDN. (Expanded Dianetics). In '78 improvements on this were undertaken and the full new Expanded Dianetics is being released in '79. It comprises very specialized applications of Dianetics for the more difficult case.

- * 6. QUAD GRADES AND EXPANDED GRADES 0-IV. These are more fully covered in the book What is Scientology? They are the wonder workers which put ability to live back into life. They handle the basics of relationships amongst people and improve one's ability to handle himself and others. For Dianetic Clears, this is usually their first auditing (less the engram running R3RA part of New Grade IV) after attaining Clear and permits them to expand beyond their previously barriered existence. These grades are very far from limited to Clears.
- † 7. NEW GRADE IV. Grade IV has been improved enormously by including and refining formerly Class VI materials. The engram running part cannot be run on Clears but the listing processes can. It is guaranteed to make the preclear fully and completely right.
- † 8. REVISED C/S 53. It is quite a technical achievement to put on one side of one sheet of paper everything that can be wrong with a mind. The "C/S" stands for Case Supervisor who is the one, unseen in some Ivory Tower, who tells the auditor exactly what to do between sessions when you're getting audited. This is a primary tool he uses in analysis. In '78 it was polished up and made as bright as the morning star to detect and handle things you didn't even know were wrong but which might have you totally caved in.
- † 9. *GREEN FORM*. This tool of case analysis has been improved.
- † 10. NEW GREEN FORM 4() EXPANDED. This detects and handles any reason why a case might be resistive to processing, thus handling any tendency towards slow gain and making it possible for such cases to make faster gains in future processing.
- †* 11. STUDY GREEN FORM. This is a rundown which isolates and handles anything that could be wrong with any student or pupil.
- * 12. STUDENT CORRECTION LIST. This handles difficulties that a student or pupil may have encountered in his studies and frees him up from these. so that he can now study easily.
- * 13. NEW METHOD ONE WORD CLEARING. This is far more reaching in clearing up past misunderstoods which stuck the person in previously failed subjects he studied.
- 14. CONDITIONS AND EXCHANGE BY DYNAMICS. This is an auditing action which increases the awareness of exchange and flows on the various dynamics, enabling a person to be at cause over them.
- †* 15. THE MARRIAGE INTENSIVE. This is where husbands and wives handle marital difficulties, enabling them to lead happily married lives. It can restore the bloom of spring romance!
- †* 16. AUDITOR RUNDOWN. This is an intensive which fully handles any case reasons why an auditor might have difficulty and enables him to move forward without any losses or failures from past efforts to help people stopping him.
- †* 17. TEACHER OR SUPERVISOR INTENSIVE. This is for any person involved in teaching or supervising or education and enables him to become a vastly better teacher or supervisor.
- †* 18. EXECUTIVE OR BUSINESSMAN'S INTENSIVE. This enables an executive or businessman to face situations of stress with calmness and frees him from past business stresses.
- †* 19. MONEY PROCESSING INTENSIVE. This handles the inability to have money resulting in the ability to increase income.

- †* 20. *PROFESSION INTENSIVE*. This enables a person to overcome difficulties that he may encounter in his profession or in any given subject.
- †* 21. FIXATED PERSON RUNDOWN. This enables a person to overcome the condition of having his attention fixated on one person.
- †* 22. SUPPRESSED PERSON RUNDOWN. This is a magical rundown just now being released to Class IV and other orgs. It utilizes a principle found in an early ACC but never fully developed and released till '78 that one could bring the suppressive in a person's life to communicate to him and seek peace, without ever contacting him. When expertly done on a person who has been the target of suppression by antagonistic people it brings him back to freedom and handles his environment as well. When one realizes that most illness is precipitated by suppression one can understand the need and use of such a miraculous rundown. It's unbelievable until one experiences it.

The way to get processing cheaply is, of course, to take the training route and get trained and make your grades at the same time. Training is very fast these days due to the new checksheets.

Class IV Orgs teach the Co-Audit Auditors Course, the fast New Era Dianetics Course, the NED Validated Auditor Internship, the NED Case Supervisor Course, the Validated NED Case Supervisor Internship, now have all the shorter checksheets for and teach Class 0-IV, the Permanent Class IV Auditor Internship, the Class IV Graduate Auditor and Case Supervisor Course, the Permanent Class IV Graduate Case Supervisor Internship and will teach Expanded Dianetics Auditor and Case Supervisor courses and internships. They also teach a considerable number of public courses, lists of which will shortly be available from Class IV Orgs as in 1978 Department 17 was ordered to get busy handling and training the public as the pre-wave of the New World.

CLASS VI ORGS (SAINT HILLS)

The original Class VI Org was located in a beautiful English estate, Saint Hill Manor, East Grinstead, Sussex. When a Class VI Org was formed in Copenhagen to service Europe in all languages it was staffed by people from Saint Hill who named it, of course, "Saint Hill." And when the American Class VI Organization was formed it was staffed by people taken from Saint Hill and, of course, they called it The American Saint Hill Organization. The services remain the same in each of the organizations .

The following services are given at Saint Hill Orgs:

- 1. ALL CLASS IV ORG AUDITING ACTIONS AND COURSES. They cost a bit more but the Saint Hills are essentially training orgs and the auditing delivered there is usually quickly available and very well done.
- 2. POWER PROCESSING. Grades V and VA are still available and being delivered at Saint Hills for persons who did not make Dianetic Clear, delivered only by Class VII auditors who are specialized on it. Power continues to produce its startling results.
- †* 3. SUPER POWER. There is no reason a Dianetic Clear should be denied the powerful gains which research made available in '78 (see above). For the public who have gone Dianetic Clear, and those who haven't, Saint Hills will become a mecca where they obtain the most excellent results obtainable in Super Power.

The SAINT HILL SPECIAL BRIEFING COURSE still roars on. This is the place where the auditor gets all the tech that has ever been issued below that level, this is where his sessions are video'd and polished, this is where he gets all his auditing to catch him up on his grades. These are the Dukes of the auditor elite, the Saint Hillers. One joins the clique only by hard work and great results.

CLASS VIII COURSE. This is the course originated on Flag and still taught in its original successful form at Saint Hills. It is a standard tech course and Class VIIIs pride themselves on keeping tech standard over the world.

CLASS IX COURSE. This is the graduate course which contains the materials issued since the Flag Class VIII.

ADVANCED ORGS

Advanced Orgs are located in Los Angeles, England and Copenhagen.

The Advanced Orgs are the OT (Operating Thetan) orgs of the world. Because of the nature of OT auditing the person has to learn to audit himself as most OT levels are too fast to be audited by another (only OT VII, OT IV and NED for OTs are audited on the pre-OT by a professional).

- * 1. SET-UPS. It often happens that one needs to have case difficulties handled before he goes on up the Grade Chart to the stellar realms of the Advanced Orgs. Sometimes a Drug Rundown isn't complete or one is a bit suppressed or too introverted. It saves time to get a set up before starting the rocket ride up the top end of the Grade Chart. The AOs handle this sort of thing routinely when it is needed. They have a checklist of prerequisites for AO levels and this is what they're most interested in getting completed. To not complete it means a stall somewhere along the way. It usually doesn't take much time and saves time later.
- * 2. SOLO AUDITORS COURSE. The AOs are the place where the preclear or Dianetic Clear learns to solo audit so he can go on up the Grade Chart. Some people, wanting the best auditing they can get for this Solo flight, also take lower level professional auditor courses and even Class VI at the Saint Hills. At one time a Dianetic Auditors Course was a prerequisite to AO services prior to the Solo Auditors Course and while this is not now demanded, and while the Solo Auditors Course is very good, smart preclears and smart Dianetic Clears take other courses before they get to an AO and then they're sure to make OT even more easily. I've heard Solo auditors say that they only wanted a professional on their case and that's why they were making themselves into one before they went to an AO. Even Class IV Orgs have professional courses.
- 3. *R6EW*. This is the tech designation of the step a non-Dianetic Clear must take before going onto the Clearing Course in Advanced Orgs. It is Grade VI. It returns powers to act on one's own determinism. It incidentally tells one why the human race often reacts so oddly to life.
- †* 4. DIANETIC CLEAR REHAB. The state of Dianetic Clear is checked and rehabilitated which is a very fast action in most cases. It has to be verified because if the person didn't make it he has to go onto the Clearing Course and if he did really make Dianetic Clear, to do the Clearing Course would be disastrous because, of course, he's already Clear. This is why AOs are now engaged on a project of recovering folder libraries particularly of the few pcs who have died in the last few decades. Always bring your own folder or get it sent to the AO if you are going.
- 5. THE CLEARING COURSE. This was one of the most famous breakthroughs of all time requiring years of research. Those who did not make Dianetic Clear solo audit themselves to the full bursting glory of Clear.
- * 6. OPERATING THETAN I. For the Dianetic Clear who has had his Solo Course, set-up and verification as Clear, this is the first solo auditing step. These OT grades have their own end phenomena but they are confidential.
- * 7. *OT II*.
- * 8. *OT III*. This is the big step and one has to allow time for it.

- ** 9. OT III EXPANDED.
- ** 10. *OT VII*. This is an auditing step by a professional OT auditor. It can be given in any sequence after OT III and before OT VIII.
- †** 11. NED FOR OTs. This is the big news of the OT world. AO auditors were specially trained at Flag and are just now on their way back to AOs to deliver it. I he new Division 4A Flag is an AO now and had its gala opening and its first avalanche of pre-OTs on December 16. There is very wild excitement on the results of NED for OTs as, of course, they've never been seen before on this or any other planet. NED for OTs can be given any time after OT III and before OT VIII and is a prerequisite for OT VIII.
- ** 12. *OT IV*.
- ** 13. *OT V*.
- ** 14. *OT VI*.
- ** 15. *OT VIII*. Although several upper OT grades have been researched, pre-OTs were not ready for them and so they were not released. The needed link which makes it possible is NED for OTs which is its prerequisite. The upper levels above VIII will probably be released from time to time into the future. OT VIII's release is a real cap for the tech breakthroughs of '78.

FLAG SHIP ORG

The FSO is beginning its third year at the Flag Land Base in Clearwater, Florida. The FSO was several years afloat and has a long tradition as the top training and processing org of the world. Its quarters in the posh Fort Harrison Resort Hotel still carry its distinctly nautical flavor.

Flag is the top tech org of the world and if they can't do it, nobody can.

What you pay for at Flag is the most expert C/Sing for the best rundowns by the best auditors in the world.

Its services are:

- 1. ALL LEVELS AND RUNDOWNS. NED, CLASS IV, CLASS VI, CLASS Vial and all AO services (in its new Division 4A) as listed above are delivered at Flag. (Super Power will be delivered to the staff first and eventually to the public.) (Flag lower org services cost more mainly because they are even more expert and faster than they are in lower orgs and because the service is highly personalized.)
- *** 2. FULL CASE RESOLUTION. It is always the fate of the top level org of the world to inherit the rough and "unsolvable" cases. Flag runs on the basis of results or else so far as their tech stuff is concerned. The words "failed case" do not exist on Flag. Therefore they have rundowns and handlings to untangle the most tangled and get it going again. (Flag gets easy cases too. In fact they get some of the easiest and fastest cases in the world because such people have a way of making it through to the top.)
- *** 3. *INTEGRITY PROCESSING*. These are a series of processes which result in a vastly improved performance in the area addressed.
- * 4. STUDENT BOOSTER RUNDOWN. This is a specialty on Flag which also trains the executives of orgs and has to have a fast study remedy. It is also given to business executives so that they can absorb effortlessly and with greater speed the vast quantities of data that pass across an executive's desk.
- 5. DIANETIC DEBUG AND REPAIR. Those who couldn't handle and run engrams or have trouble in Dianetics find this a successful way to start winning with Dianetics or NED.

- *** 6. OT LEVEL DEBUG AND REPAIR. This is the full repair and resolution of any difficulties a pre-OT may have encountered due to solo auditing errors on any solo level .
- 7. NEW VITALITY RUNDOWN (NVRD). This was also called the "Special Rundown" when it was being developed in '75 and I trained a group of auditors on it at Flag. It has never been exported from Flag. It handled cases that had not progressed well due to suppression or other factors.
- 8. POWER REPAIR AND COMPLETION TO FULL EP. Given in those rare cases where a pc has not made it on Power.
- *** 9. *L-10*. This is the first of the famous Ls ("L" is just the technical designation). The L's are at Flag only. They are not grades in themselves but incredible boosters that can be delivered at any point after a completed DRD and Expanded Grades. The L's are audited by Class X, XI and XII auditors who are the most highly trained on the planet.
- *** 10. *L-11*. The next step from L-10.
- *** 11. *L-12*. When I was C/Sing the L's I would never let a pre-OT leave the ship unless he'd gone exterior with full perceptions and was able to maintain it.
- †** 12. NED FOR OTs. Flag was the place where all the NED for OT auditors were trained. When its new AO Division 4A was opened just before Christmas even other hotels in town had to be booked to take care of the OTs arriving for their NED for OTs. The sensation caused over the world rivalled the original landing at Flag in Florida. They considered it a Christmas present and it was.
 - 13. ALL AO LEVELS.
 - 14. *OT VIII*.

Flag teaches a large variety of courses for auditors and is the place where top auditors go to become fully proficient in all classes.

Administrative courses at Flag are much sought after by top executives in businesses and other walks of life. It is a mark of considerable distinction to be known as a graduate of a Flag Executive Briefing Course.

In all, Flag teaches 69 courses which are fitted for the special requirements of the Flag clientele.

The International Training Org. for org personnel only, is also located at Flag and org staffs who are lucky enough to be selected to it are trained for executive positions in orgs. It received a new expansion at the end of '78 and was put under the command of one of the Sea Org's most veteran Officers.

1978

Man is a complex being, far more complex than he ever conceived. And he possesses abilities and potentials that neither he nor any of the wise men of the ages ever dreamed of.

In 1978, a great many new insights and revelations about life were disclosed, many of them discovered in my research at very upper levels. These then were used to speed up the lower and more fundamental grades. Without discarding any of the tech we already had, all of which remains very valid, the time and cost for a given result was greatly reduced.

And, as demand for auditors far exceeded supply, new training skills were also developed and the checksheets which govern the time in training were also reduced so that good auditors could be made FAST! A lot of 1978 time was spent on doing this.

But there was one discovery in '78 that I haven't said very much about and am really not likely to since it is a sad thing. It is what really happens to a thetan who is not salvaged or processed and goes on down the route. Man, when I saw that and knew it to be true I actually felt sorry for these guys that try to hit at us. Poor devils. Some religions talk about hell. It's an understatement of what really happens. I got a real close look at what we were salvaging people from. Well, we can do it, better than ever today, especially with these newest discoveries.

All this developmental work was done in '78 despite the fact that I also spent several months of that year directing, photographing, lighting—you name it—nine bright sparkling training films! They are now in the process of being edited and you'll be hearing much more about them when they begin to be released later on in '79.

In case you are under the mistaken impression that Scientology was bruised in 1978 you should know that raw public bought and are buying Scientology texts in a wave of best selling that is making history in the retail and publishing world. There has never before been such a boom in any specialized organization's books. Book publishers use us as an astonishing example of what can happen. Hordes of new public are sweeping these books out of the stores and in the better run orgs, are crowding the Public Division to the rafters for service. Truth doesn't bruise very easily.

New books also got attention in '78. *HAVE YOU LIVED BEFORE THIS LIFE?* was introduced at the Atlanta Book Fair and, in the hands of retail distributors, began its own boom. It has gone 5X the normal best seller and is still going. (After all. we discovered past lives.)

And bright, new, and in your bookstore is a big impressive hard cover book WHAT IS SCIENTOLOGY? released at Christmas! It contains all kinds of data, really a huge handbook, just the thing to use to inform and overawe your friends. 347 information packed pages plus over a hundred big full color illustrations contain the answers to just about every question ever asked about Scientology. Although staff wrote it, I had to keep it rounded up and to the printer and many a day was spent in tropic heat getting its photographs shot. There is data in it that hardly any Scientologist knows. It's a reference and reading total must for every Scientologist's library. And, incidentally, it's about half the price. despite its quality, of regular bookstore books of the same size—a triumph in itself in these inflationary times!

In '78 a lot of time was spent in developing the new Mark VI E-Meter. It was needed as OTs were going off the top of the Mark V. The New World Corps is equipped with the specially built Mark VI. This beautiful and far more sensitive meter will be available to general auditors around February '79 from Pubs Orgs. The Mark V will continue to be valid and sold as it's a good meter and less expensive. The Mark VI is just a Rolls Royce.

Needless to say, I was very busy this year!

It sure is a lot of work to dig out a planet!

Well, there it is. All yours—for '79.

Love,

RON L. RON HUBBARD Founder

LRH:dr

HUBBARD COMMUNICATIONS OFFICE Saint Hill Manor East Grinstead, Sussex

HCO BULLETIN OF 29 DECEMBER 1978

Remimeo Cl IV Grad Checksheet Class VI Checksheet C/Ss Class IV Grad Auditors Ethics Officers

THE SUPPRESSED PERSON RUNDOWN

A MAGICAL NEW RUNDOWN

At times the results of "ordinary" Scientology tech are extremely impressive, even to me. I am by this time, quite accustomed to miracles as usual, but magic is not quite so commonplace an occurrence, even these days, and is worthy of special note.

Many times the suppressive person to whom the pc is PTS exists in present time and is still capable of causing trouble or upset for the pc. It is to this situation that the Suppressed Person Rundown is addressed.

This new rundown, the Suppressed Person Rundown, produces the wondrous result of changing the disposition of an antagonistic terminal at a distance, by auditing the PTS preclear. Where this terminal was antagonistic, invalidative, hostile or downright suppressive, he will suddenly have a change of heart and seek to make peace with the PTS pc.

This rundown is not considered complete until the magic occurs; that is on this rundown, we take a PTS pc and we audit this pc and audit him and audit him on Problems Processes until a major change occurs in the *antagonistic persons universe* which prompts him to make a friendly overture to or concerning the pc.

This friendly and unprompted origination or attempt at origination from the antagonistic terminal to or concerning the pc will occur in all cases if Problems Processes are run and are fully flattened. This happens no matter how out of comm the two terminals have been or what length of time has intervened between their last communication.

The rundown is continued until the EP occurs. Each problem process is run to its own EP.

When the PTS Rundown engram running has to be omitted because of Clear or OT this Suppressed Person Rundown can be substituted for the engram part of the PTS Rundown but if so, it is still run to the full EP of the Suppressed Person Rundown .

This is how it works. The pc, due to some act or acts previously committed, has gone the effect of the antagonistic terminal. The terminal then attempts to suppress the pc. The pc, already the effect of the terminal becomes the effect of the suppression. So the pc's own postulate to improve himself and his conditions is countered by the suppressive terminal's counter-postulate, and he is thus given a present time problem of sufficient magnitude to prevent case gain, as only a present time problem will halt the progress of a case. To the present time problem are added ARC breaks with the antagonistic terminal, and as only ARC breaks will worsen a case, the result is no gain or deterioration of a case by reason of the suppressive connection in the environment .

A possible simple explanation for what occurs is: the pc, on running Problems Processes, comes up to cause on his problems with the terminal and when he is con

tinued on problems, he will break through and actually run out the antagonistic terminal's problems which *he* has given to *him*.

When this occurs, the formerly antagonistic terminal will get into communication with the pc or by communicating in a friendly way to others about the pc. He will write a letter to make peace, or he will make a phone call to say "All is well," or he will tell Aunt Sally he feels much better about the pc and has decided to let bygones be bygones. It sometimes occurs that the antago person does not know where the pc is but he will still try to communicate.

This friendly origination by the antagonistic terminal is the EP of the rundown. If the terminal hasn't yet originated, you haven't run enough Problems Processes. THE ONLY TIME THIS DOESN'T WORK IS WHEN YOU HAVEN'T RUN ALL POSSIBLE PROBLEMS PROCESSES OR HAVE RUN THEM WITH OUT-TECH SUCH AS A BROKEN METER.

WHEN THE RUNDOWN IS DONE

The Suppressed Person Rundown is done after the education step laid out in HCOB 31 Dec 78 III EDUCATING THE POTENTIAL TROUBLE SOURCE, THE FIRST STEP TOWARD HANDLING: PTS C/S-1, and after a PTS interview or a 10 August interview or an S&D has located the antagonistic terminal and handlings on that terminal have been done, and after the PTS Rundown has been done.

This procedure is run on the antagonistic terminal in all instances, even when the PTS scene has apparently been relieved for the pc on earlier PTS handling. Always run this problems procedure, no matter how successful earlier handlings were. This RD is to repair the relationship.

The pc is given the R-Factor to let the auditor know of any communication he receives from or about the antagonistic terminal. (He should not, however, be told what the EP of the rundown is.)

HOW THE RUNDOWN IS DONE

The Problems Processes used in the Suppressed Person Rundown are given in HCOB 30 Dec 78 SUPPRESSED PERSON RUNDOWN—PROBLEMS PROCESSES and are run Triple or Quad Flow in the order they are given. Each flow is checked for a read before running and each charged flow is taken to the EP of F/N, cog, VGIs.

The EP of the rundown has been reached when the antagonistic terminal originates in a friendly way to the preclear or seeks to communicate to the pc in a friendly manner. It's not just a cessation of hostilities, it's more than that. Even if the antagonistic terminal doesn't know the pc's address he will find out, or he will put word out and the pc will hear from or about the antagonistic terminal. And it will be a friendly message. Even if the antagonistic terminal doesn't know the pc's address, news will reach the pc that the antagonistic terminal wishes bygones to be bygones. That is the EP you are aiming for, and you continue to audit Problems Processes on the pc on the antagonistic terminal until that occurs.

It is very important not to underrun the rundown. Some auditors will be tempted to end off the rundown because the pc has had a major win or ability regained or some such. When the pc has had a major win, you would of course let him have his win and would leave him off auditing until the persistent F/N dies down, but you do not accept as the EP of the rundown anything other than the formerly antagonistic terminal originating, with no coaxing, in a friendly way to or about the pc. You keep running problems until the EP is attained. You do want to see the magic, don't you? And the only way this rundown can fail is by not continuing to run Problems Processes until this EP is attained.

The Suppressed Person Rundown can be done on any PTS person of any case level. It is run with good success on Clears, OTs and Dianetic Clears as well as pcs just beginning their auditing. The only requirement is that any pc who receives the rundown must first have received the PTS C/S-1 per HCOB 31 Dec 78 III and must, if previously unindoctrinated, have been educated into the procedures of Scientology auditing by a Scientology C/S-1 per HCOB 15 Jul 78 SCIENTOLOGY AUDITING C/S-1.

And of course, like any other auditing, it is done with the pc's rudiments in.

AUDITOR AND C/S NOTE

One of the many advantages of the Suppressed Person Rundown is its simplicity. There are very few places where it can go off the rails. This rundown does, however, require expert metering and very standard handling, and the C/S should be alert to the following:

- 1) The auditor must realize that the target of this rundown is not just the pc; the target is the antagonistic terminal the pc is connected to. And the EP is not just a change in the pc, but a change in the antagonistic terminal of a positive, friendly communication to the pc. The auditor and C/S must realize that the above is the target and EP for this rundown.
- 2) *ALL* Problems Processes must be run on the antagonistic terminal, and failure to run enough Problems Processes is the only thing that will prevent this rundown from working.
- 3) *METERING*. The auditor who does this rundown must be skilled at metering so he doesn't miss reads and fail to run reading flows or attempt to run unreading flows. Imprecise metering can undermine the results of the rundown as the running of *all charged flows on problems is vital*. The auditor must be able to read a meter and must take *instant* reads which occur *instantly* on calling the command. (Reference: HCOB 5 Aug 78 INSTANT READS)
- 4) EPs. Each reading flow of each Problems Process must be taken to its full EP which is cog, F/N and VGIs. The C/S should ensure that the processes are indeed taken to EP and should suspect, if there is trouble attaining the rundown EP, that one or more Problems Processes have been left underrun, unflat or unrun.

Some auditors may say they've done the rundown and the pc's in beautiful shape and he's had tremendous gains and now the Suppressed Person Rundown is complete.

Your answer to this is: "Finish the rundown. Continue until the terminal gets in touch with the pc to make peace." And sure enough, a day or two or three later the pc, in utter amazement, will report that her sister, who hasn't spoken to her for 10 years has just sent her an affectionate letter or that his father, who disowned him when he got into Scientology, has just called to say "Hello" and that they had a great chat, just like old times.

It always happens when Problems Processes are fully run.

So there you have it, the Suppressed Person Rundown, quite an amazing magical feat, and very easily achieved with good standard auditing. Use it well and fully and you'll get smashing one-for-one successes on PTS pcs.

LRH:jk Copyright © 1978 by L. Ron Hubbard ALL RIGHTS RESERVED

L. RON HUBBARD Founder

HUBBARD COMMUNICATIONS OFFICE Saint Hill Manor, East Grinstead, Sussex

HCO BULLETIN OF 30 DECEMBER 1978R REVISED 6 JANUARY 1979

Remimeo Class IV Grad Checksheet Class VI Checksheet C/Ses Class IV Grad

Auditors

(Revisions not printed in a different type style)

SUPPRESSED PERSON RUNDOWN PROBLEMS PROCESSES

References:

HCOB 29 Dec 78 THE SUPPRESSED PERSON RUNDOWN

PAB 84 15 May 56 THE REASON WHY

HCOB 31 Mar 60 THE PRESENT TIME PROBLEM

HCOB 20 Aug 58 PRESENT TIME PROBLEM—RUNNING OF PAB 126 15 Dec 57 PROBLEMS: HANDLING AND RUNNING

This bulletin contains the Problems Processes to be run on the Suppressed Person Rundown .

DEFINITION OF PROBLEM

The first and most vital action to begin the Suppressed Person Rundown is to fully clear PROBLEM with the pc as a *problem*. not as a condition or situation.

THE WAR OF PURPOSES GIVES US WHAT WE CALL PROBLEMS. A PROBLEM HAS THE ANATOMY OF PURPOSES. A *PROBLEM CONSISTS OF TWO OR MORE PURPOSES OPPOSED*. IT DOES NOT MATTER WHAT PROBLEM YOU FACE OR HAVE FACED, THE BASIC ANATOMY OF THAT PROBLEM IS PURPOSE-COUNTER-PURPOSE.

THE DEFINITION OF A PROBLEM IS *INTENTION VERSUS INTENTION* OR TWO OR MORE OPPOSING AND CONFLICTING VIEWS ON THE SAME SUBJECT.

The dominant operating action of this rundown is knowing what a problem is. Without the auditor feeding the pc a cog, he must clear the definition of problem with the pc so that it is fully understood and the pc can easily make up examples of problems. You'll get no place on the rundown unless both auditor and pc understand what a problem is.

Running problems comes under a gradient scale of confront and can go on and on before the pc gets up to an awareness of anything.

It's really a fascinating phenomenon. The person is being harassed all over the place by something or somebody and he will eventually name it and identify it, which is an achievement right there, but when you first start to run problems on it, you'll find he does not have anything to do with it. It's all by itself, floating out in space someplace. The problem has nothing to do with him or anything else.

Example:

Auditor: "Tell me a problem with your mother."

Pc: "She's never home."

"She's never home" is not a problem. A problem is two-terminaled. The problem, as the pc has given it in the example above, does not contain anything live. It's just a condition. But gradually, as Problems Processes are run, he will come up to an actual statement that the problem is something that has to be solved and that it has something to do with *him*. Now we're getting someplace!

PROBLEMS PROCESSES

The processes are taken up in the order they are given. Each flow of each process is checked for a read before running it. using the name of the terminal antagonistic to the pc. Each flow taken up is then run to the EP of cognition, F/N and VGIs.

A copy of this process sheet is placed in the folder of the pc being run on the Suppressed Person Rundown and the flows of each process run are initialed and dated by the auditor when they have been taken to a full EP.

END PHENOMENA

THE SUPPRESSED PERSON RUNDOWN IS TAKEN TO THE EP OF A FRIENDLY AND UNPROMPTED ORIGINATION TO OR ABOUT THE PC BY THE ANTAGONISTIC TERMINAL.

This EP will occur when enough Problems Processes have been fully run on that terminal. The auditor's metering must be excellent, as to miss reads and leave charged flows unrun can prevent the pc from attaining the EP of this rundown.

(Reference: HCOB 5 Aug 78 INSTANT READS

HCOB 3 Dec 78 UNREADING FLOWS)

If the pc has a big win, end off the session and let him have his win. Do not try to audit over a persistent floating needle or you will end up leaving charged flows unhandled due to the "needle having floated all the way through them." So give the pc some time off auditing to let him have his win, then resume his sessions so he can be taken to the full and magical EP of this rundown.

THE ONLY TIME THIS RUNDOWN DOESN'T WORK IS WHEN YOU HAVEN'T FULLY RUN ALL POSSIBLE PROBLEMS PROCESSES.

1. Ref: CREATION OF HUMAN ABILITY R2-34

F1: Can you recall a problem about (<u>terminal</u>) which concerned you?

How did it seem to you then?

How does it seem to you now?

Can you recall another problem about (<u>terminal</u>) which concerned you?

(Continue, using the above commands)

to EP

F2: Can you recall a problem (<u>terminal</u>) has had with you which concerned him?

How did it seem to him then?

How does it seem to him now'!

Can you recall another problem (terminal) has had with you which concerned him?

		(Continue, using the above commands)	to EP
	F3:	Can you recall a problem others have had with (<u>terminal</u>) which concerned them?	
		How did it seem to them then?	
		How does it seem to them now?	
		Can you recall another problem others have had with (terminal) which concerned them?	
		(Continue. using the above commands)	to EP
	F3A:	Can you recall a problem (<u>terminal</u>) has had with others which concerned him?	
		How did it seem to him then?	
		How does it seem to him now?	
		Can you recall another problem (<u>terminal</u>) has had with others which concerned him?	
		(Continue, using the above commands)	to EP
	F0:	Can you recall a problem you have had with yourself because of (terminal) which concerned you?	
		How did it seem to you then?	
		How does it seem to you now?	
		Can you recall another problem you have had with yourself because of (terminal) which concerned you?	
		(Continue, using the above commands)	to EP
	Ref:	HCOB 31 Mar 60 THE PRESENT TIME PROBLEM	
	F1: T	'ell me your problem with (terminal).	
	What	part of that problem could you confront?	to EP
F2: Tell me (terminal's) problem with you.			
	What	part of that problem could he confront?	to EP
	F3: T	'ell me others' problem with (terminal).	
	What	part of that problem could they confront?	to EP
	F3A: Tell me (terminal's) problem with others.		
What part of that problem could he confront?			to EP
F0: Tell me your problem with yourself because of (terminal).			
	What	part of that problem could you confront?	to EP

II.

281

III. Ref: HCOB 31 Mar 60 THE PRESENT TIME PROBLEM

	F1:	What problem about (<u>terminal</u>) could you confront?	to EP
	F2:	What problem about you could (terminal) confront?	to EP
	F3:	What problem about (terminal) could others confront?	to EP
	F3A	: What problem about others could (<u>terminal</u>) confront?	to EP
	F0:	What problem about yourself concerning (<u>terminal</u>) could you confront?	to EP
IV.	Ref:	HCOB 6 Jul 61 ROUTINE 1A	
	To b	e run as a bracket (1-10, 1-10, 1-10, etc. to EP).	
	1.	What problem about (terminal) could you confront?	
	2.	What problem about (terminal) don't you have to confront?	
	3.	What problem about you should (terminal) confront?	
	4.	What problem about you wouldn't (terminal) confront?	
	5.	What problem about (terminal) should others confront?	
	6.	What problem about (terminal) wouldn't others confront?	
	7.	What problem about others should (terminal) confront?	
	8.	What problem about others wouldn't (terminal) confront?	
	9.	What problem about yourself concerning (terminal) could you confront?	
	10.	What problem about yourself concerning (<u>terminal</u>) don't you have to confront?	to EP
	Wha	e: What problem about (<u>terminal</u>) <i>could</i> others confront? (or at problem about others <i>could</i> (<u>terminal</u>) confront can be used ead of <i>should</i> whichever checks out on the meter).	
V.	Ref:	HCOB 31 Mar 60 THE PRESENT TIME PROBLEM	
	F1:	What two things about (terminal) can you confront?	to EP
	F2:	What two things about you can (terminal) confront?	to EP
	F3:	What two things about (terminal) can others confront?	to EP
	F3A	: What two things about others can (terminal) confront?	to EP
	F0:	What two things about yourself concerning (terminal) can you confront?	to EP
VI.	Ref:	HCOB 31 Mar 60 THE PRESENT TIME PROBLEM	
	F1:	Tell me your problem with (<u>terminal</u>).	
		How does it seem to you now? Alternate repetitive	re to EP

282

F2: Tell me (terminal's) problem with you.

	How	does it seem to him now?	Alternate repetitive	to EP
	F3:	Tell me others' problem with (terminal).		
		How does it seem to them now?	Alternate repetitive	to EP
	F3A:	Tell me (<u>terminal's</u>) problem with others.		
		How does it seem to him now?	Alternate repetitive	to EP
	F0:	Tell me your problem with yourself because o	f (<u>terminal</u>).	
		How does it seem to you now?	Alternate repetitive	to EP
VII.	Ref:	HCOB 19 Nov 65 PROBLEMS PROCESS		
	F1:	What problem have you had with (terminal)?		
		What solutions have you had for that problem	?	
		(One gets the pc to give his problem the solutions. Then a new statement of the problem questions about solutions.)	n runs TA off blem and more	to EP
	F2:	What problem has (terminal) had with you?		
		What solutions has he had for that problem?		to EP
	F3:	What problem have others had with (terminal)	?	
		What solutions have they had for that problem	?	to EP
	F3A:	What problem has (terminal) had with others?		
		What solutions has he had for that problem?		to EP
	F0:	What problem have you had with yourse (terminal)?	elf because of	
		What solutions have you had for that problem	?	to EP
VIII.	Ref: 1	HCOB 19 Jan 61 ADDITIONAL HAS PROCE	ESSES	
	F1:	Get the idea of solving a problem with (termin Get the idea of not solving a problem with (ter	•	to EP
	F2:	Get the idea of (terminal) solving a problem w Get the idea of (terminal) not solving a proble	•	to EP
	F3:	Get the idea of others solving a problem with Get the idea of others not solving a problem w	,	to EP
	F3A:	Get the idea of (terminal) solving a problem w Get the idea of (terminal) not solving a proble		to EP

	F0:	(terminal).	
		Get the idea of not solving a problem with yourself about (terminal).	to EP
IX.	Ref:	CREATION OF HUMAN ABILITY R2-71	
	F1:	Give me some answers concerning (terminal).	to EP
	F2:	Give me some answers for (terminal) concerning you.	to EP
	F3:	Give me some answers for others concerning (terminal).	to EP
	F3A:	Give me some answers for (terminal) concerning others.	to EP
	F0:	Give me some answers for yourself concerning (terminal).	to EP
X.	Ref:	HCOB 3 May 59 SOLUTION TO SOLUTIONS	
	F1:	What solution could you make stick about (terminal)?	to EP
	F2:	What solution could (terminal) make stick about you?	to EP
	F3:	What solution could others make stick about (terminal)?	to EP
	F3A:	What solution could (terminal) make stick about others?	to EP
	F0:	What solution about yourself concerning (terminal) could you make stick?	to EP
XI.	Ref:	HCOB 14 Sep 61 NEW RUDIMENTS COMMANDS	
	F1:	Find out if the pc has a reading problem with (<u>terminal</u>). If so, run:	
		Tell me what is unknown about that problem with (terminal).	to EP
	F2:	Find out if there is a reading problem (<u>terminal</u>) has with the pc. If so, run:	
		Tell me what is unknown to (terminal) about that problem with you.	to EP
	F3:	Find out if there is a reading problem that others have with (terminal). If so, run:	
		Tell me what is unknown to others about that problem with (terminal).	to EP
	F3A:	Find out if there is a reading problem that (<u>terminal</u>) has with others. If so, run:	
		Tell me what is unknown to (<u>terminal</u>) about that problem with others.	to EP
	F0:	Find out if the pc has a reading problem with himself because of (terminal). If so. run:	
		Tell me what is unknown about that problem with yourself.	to EP
XII.	Ref:	HCOB 7 Sep 64 II PPS, OVERTS AND ARC BREAKS	
	F1:	Tell me something you don't know about (terminal).	to EP
	F2:	Tell me something (terminal) doesn't know about you.	to EP

	F3:	Tell me something others don't know about (terminal).	to EP
	F3A:	Tell me something (terminal) doesn't know about others.	to EP
	F0:	Tell me something you don't know about yourself because of (<u>terminal</u>).	to EP
XIII.	Ref:	HCOB 24 Feb 59 TECHNICAL BULLETIN HCOB 3 Jul 59 GENERAL INFORMATION	
	Run S	Selected Person Overt Withhold Straightwire on the terminal.	
	F1:	Think of something (terminal) has done to you. Think of something (terminal) has withheld from you.	to EP
	F2:	Think of something you have done to (terminal). Think of something you have withheld from (terminal).	to EP
	F3:	Think of something others have done to (terminal). Think of something others have withheld from (terminal).	to EP
	F3A:	Think of something (terminal) has done to others. Think of something (terminal) has withheld from others.	to EP
	F0:	Think of something you have done to yourself because of (terminal). Think of something you have withheld from yourself because of (terminal).	to EP
XIV.	Ref: 1	HCOB 15 Oct 58 ACC CLEAR PROCEDURE	
	F1:	Tell me your problem with (<u>terminal</u>). What part of that problem could you be responsible for? Alternate repetitive	e to EP
	F2:	Tell me (terminal's) problem with you. What part of that problem could he be responsible for? Alternate repetitive	e to EP
	F3:	Tell me others' problem with (<u>terminal</u>). What part of that problem could they be responsible for? Alternate repetitive	e to EP
	F3A:	Tell me (terminal's) problem with others. What part of that problem could he be responsible for? Alternate repetitive	e to EP
	F0:	Tell me your problem with yourself because of (terminal). What part of that problem could you be responsible for? Alternate repetitive	e to EP
XV.	Ref: I	HCOB 31 Mar 60 THE PRESENT TIME PROBLEM	
	F1:	What motion of yours has (terminal) been responsible for?	to EP
	F2:	What motion of (terminal's) have you been responsible for?	to EP
	F3:	What motion of (terminal's) have others been responsible for?	to EP
	F3A:	What motion of others' has (terminal) been responsible for?	to EP
	F0:	What motion of your own regarding (terminal) have you been responsible for?	to EP

XVI. Ref: HCOB 31 Mar 60 THE PRESENT TIME PROBLEM

	F1:	Tell me your problem with (<u>terminal</u>). What part of that problem have you been responsible for?	to EP
	F2:	Tell me (<u>terminal's</u>) problem with you. What part of that problem has he/she been responsible for?	to EP
		Tell me others' problem with (<u>terminal</u>). part of that problem have they been responsible for?	to EP
	F3A:	Tell me (terminal's) problem with others. What part of that problem has he/she been responsible for?	to EP
	F0:	Tell me your problem with yourself because of (<u>terminal</u>). What part of that problem have you been responsible for?	to EP
XVII	. Ref:	PAB 42 24 Dec 54 SIX BASIC PROCESSES	
	F1:	What kind of problems could you have with (terminal)?	to EP
	F2:	What kind of problems could (terminal) have with you?	to EP
	F3:	What kind of problems could others have with (terminal)?	to EP
	F3A:	What kind of problems could (terminal) have with others?	to EP
	F0:	What kind of problems could you have with yourself because of (terminal)?	to EP
XVIII. Ref: PAB 88 12 Jun 56 THE CONDITIONS OF AUDITING			
	F1:	What problem could (terminal) be to you?	to EP
	F2:	What problem could you be to (terminal)?	to EP
	F3:	What problem could (terminal) be to others?	to EP
		What problem could others be to (terminal)?	to EP
	F0:	What problem could you be to yourself because of (terminal)?	to EP
XIX. Ref: HCOB 17 Mar 60 STANDARDIZED SESSIONS			
	F1:	Tell me a problem (terminal) would be a solution to.	to EP
		Tell me a problem for (<u>terminal</u>) that you would be a solution to.	to EP
	F3:	Tell me a problem for others that (<u>terminal</u>) would be a solution to.	to EP
	F3A:	Tell me a problem for (<u>terminal</u>) that others would be a solution to.	to EP
	F0:	Tell me a problem concerning (<u>terminal</u>) you yourself would be a solution to.	to EP
XX.	Ref: 0	CREATION OF HUMAN ABILITY page 51—R2-20	
	F1:	What kind of a problem could (<u>terminal</u>) be to you? Could he be that problem? Can you see yourself figuring on it? Give me another problem (terminal) could be to you. Can he be that problem? and so of	on to EP

286

F2: What kind of a problem could you be to (<u>terminal</u>)?

Can	you be that problem? Can you see (terminal) figuring on it? Give me another problem you could be to (terminal). Can you be that problem?	and so on to EP
F3:	What kind of a problem could (<u>terminal</u>) be to others? Can (<u>terminal</u>) be that problem? Can you see others figuring on it? Give me another problem (terminal) could be to others Can (terminal) be that problem?	and so on to EP
F3A	: What kind of a problem could others be to (terminal)? Can others be that problem? Can you see (terminal) figuring on it? Give me another problem others could be to (terminal) Can others be that problem?	and so on to EP
F0:	What kind of a problem could you be to yourself becate (terminal)? Can you be that problem? Can you see yourself figuring on it? Give me another problem you could be to yourself be of (terminal). Can you be that problem?	
(XI. Repe	at same process, using solutions, as follows:	
F1: `	What kind of a solution could (terminal) be to you? Could he be that solution? Can you see yourself figuring on it? Give me another solution (terminal) could be to you. Can he be that solution?	and so on to EP
F2:	What kind of a solution could you be to (terminal)? Can you be that solution? Can you see (terminal) figuring on it? Give me another solution you could be to (terminal). Can you be that solution?	and so on to EP
F3:	What kind of a solution could (terminal) be to others? Can (terminal) be that solution? Can you see others figuring on it? Give me another solution (terminal) could be to others. Can (terminal) be that solution?	and so on to EP
F3A	: What kind of a solution could others be to (terminal)? Can others be that solution? Can you see (terminal) figuring on it? Give me another solution others could be to (terminal) Can others be that solution?	and so on to EP
F0:	What kind of a solution could you be to yourself becate (terminal)? Can you be that solution? Can you see yourself figuring on it? Give me another solution you could be to yourself be of (terminal). Can you be that solution?	use of

XXII. Ref: CREATION OF HUMAN ABILITY R1-11

F1	: What kind of a problem can (terminal) be to you in havingness? What kind of a problem can (terminal) be to you in not havingness?	to EP
	havingness?	10 EF
F2	: What kind of a problem can you be to (terminal) in havingness? What kind of a problem can you be to (terminal) in not havingness?	to EP
.	<u> </u>	to L1
F3	: What kind of a problem can (terminal) be to others in havingness? What kind of a problem can (terminal) be to others in not	
	havingness?	to EP
F3	A: What kind of a problem can others be to (<u>terminal</u>) in havingness?	
	What kind of a problem can others be to (terminal) in not havingness?	to EP
FO	: What kind of a problem concerning (<u>terminal</u>) can you be to yourself in havingness?	
	What kind of a problem concerning (terminal) can you be to yourself in not havingness?	to EP
XXIII. l	Repeat same process using solutions as follows:	
F1	: What kind of a solution to havingness can (<u>terminal</u>) be to you?	
	What kind of a solution to not havingness can (terminal) be to you?	to EP
F2	: What kind of a solution to havingness can you be to (terminal)?	to E1
	What kind of a solution to not havingness can you be to (terminal)?	to EP
F3		
	What kind of a solution to not havingness can (terminal) be to others?	to EP
F3	A: What kind of a solution to havingness can others be to (terminal)?	
D.	What kind of a solution to not havingness can others be to (terminal)?	to EP
FC	: What kind of a solution to havingness concerning (<u>terminal</u>) can you be to yourself?	
	What kind of a solution to not havingness concerning (terminal) can you be to yourself?	to EP
XXIV.	Ref: CREATION OF HUMAN ABILITY R2-20	
	eve the pc pick out or pick up a room object. have him examine s object until he is sure it is real.	
F1	: What problems could this object be to you because of (terminal)?	to EP
F2	: What problems could this object be to (<u>terminal</u>) because of you?	to EP
F3	: What problems could this object be to others because of (terminal)?	to EP

	F3A:	What problems could this object be to (terminal) because of others?	to EP
	F0:	What problems could you cause yourself over this object because of (terminal)?	to EP
		ach flow the command is run repetitively until the pc is inced that he can create problems at will.	
XXV	. Ref:	HCOB 7 Sep 64 II PPS, OVERTS AND ARC BREAKS	
	F1:	Do you have a problem with (terminal)? What communication have you left incomplete about that problem?	to EP
	F2:	Does (terminal) have a problem with you? What communication has he left incomplete about that problem?	to EP
	F3:	Do others have a problem with (<u>terminal</u>)? What communication have they left incomplete about that problem?	to EP
	F3A:	Does (<u>terminal</u>) have a problem with others? What communication has he left incomplete about that problem?	to EP
	F0:	Do you have a problem with yourself because of (terminal)? What communication have you left incomplete with yourself about that problem?	to EP
XXVI. Ref: HCOB 21 Jul 59 HGC ALLOWED PROCESSES			
	F1:	From where could (terminal) communicate to you?	to EP
	F2:	From where could you communicate to (terminal)?	to EP
	F3:	From where could others communicate to (terminal)?	to EP
	F3A:	From where could (terminal) communicate to others?	to EP
	F0:	From where could you communicate to yourself concerning (terminal)?	to EP

L. RON HUBBARD Founder

LRH:jk Copyright © 1978 by L. Ron Hubbard ALL RIGHTS RESERVED

HUBBARD COMMUNICATIONS OFFICE Saint Hill Manor, East Grinstead, Sussex

HCO BULLETIN OF 31 DECEMBER 1978 Issue II

Remimeo Class IV Grad Class VI C/Ses Class IV Grad Auditors Ethics Officers

OUTLINE OF PTS HANDLING

PTS situations can arise at any time during a person's Scientology auditing or training program and must be handled speedily and well to get the person back on his course of auditing or training. Many preclears new to Scientology require PTS handling as one of their first actions.

Auditing or training must not be continued over an unhandled PTS sit as processing or study under the duress of suppression will not produce results.

You do not go on hoping or ignore it or call it something else or do any other action except *handle*. Handling PTSness is too easy to allow for any justification or excuse for not doing so, and the steps given below lay out the many handlings which can be used to bring about a full resolution of all PTSness in all pcs.

EDUCATION

A person who is PTS is often the last person to suspect it. He may have become temporarily or momentarily so. And he may have become so very slightly. Or he may be even PTS and have been so for a long time. But he is nevertheless PTS and we must educate him into the subject.

PTS C/S-1

The PTS C/S-1, given in HCOB 31 Dec 78 III EDUCATING THE POTENTIAL TROUBLE SOURCE, THE FIRST STEP TOWARD HANDLING: PTS C/S-1 must be done before any other PTS handling is begun.

This action sets a person up to understand his PTS sit and the mechanics of it. A thorough PTS C/S-1 is the basis of all successful PTS handling.

PTS INTERVIEW

A metered PTS interview per HCOB 24 Apr 72 1, C/S Series 79, PTS INTERVIEWS or a "10 August handling" per HCOB 10 Aug 73 PTS HANDLING done by an auditor in session or an MAA, D of P or SSO will, in most cases, assist the person to spot the antagonistic or SP element. Once spotted, the potential trouble source can be assisted in working out a handling for that terminal, or more rarely, in deciding to disconnect from that person.

(If *all* difficulty is encountered on this step, or if the SP cannot easily be found. the preclear or student is probably not PTS Type I and should be turned over to an auditor qualified to handle Type II PTS situations with more advanced PTS tech.)

HANDLING

Once the antagonistic terminal has been located, a handling is done to move the PTS person from effect to slight gentle cause over his situation. This handling will include whatever is needed to accomplish the result, and will, of course, vary depending on the person and his circumstances.

A good roads, good weather approach to the antagonistic terminal is usually what is needed. The handling must be agreed upon by the potential trouble source and the

person assisting him and must be tailored to put the person at cause over his particular situation.

Handling may include coaching him along to see how he himself actually precipitated the PTS condition in the first place by not applying or by misapplying Scientology basics to his life and relationship with the now antagonistic terminal, per BPL 5 Apr 72RC PTS TYPE A HANDLING.

(Additional references:

HCOB 10 Aug 73. PTS HANDLING HCOB 24 Apr 72 1, C/S Series 79, PTS INTERVIEWS HCOB 24 Nov 65 SEARCH AND DISCOVERY PROBLEMS OF WORK. Chapter 6, Affinity, Reality and Communication BTB 11 Nov 77 Reiss. 10 Dec 77 HANDLING PTS SITUATIONS.)

WHAT IS SCIENTOLOGY?

It quite often happens that the persons antagonistic to the preclear have no real concept of what Scientology is. This can also be true of a very new Scientologist who then misinforms others.

The book WHAT IS SCIENTOLOGY? is a very useful tool. The preclear can send a copy of it to persons antagonistic to him and it will give them hope that the person will respond better to life or if they are antagonistic to Scientology can show them what they're being antagonistic to.

Recommendations that the PTS person obtain and use this book (or anyone else who wants to inform his friends or get them on the right road, as the book was not written for the purpose of de-PTSing people) should be made by the interviewing officer. The book was specially priced so it would be more generally available despite the high cost of publishing. It is a large and imposing book and contains the true answers to all the questions people might ask and so saves the PTS person or any other person a great deal of explanation time.

It is quite a formidable weapon when used in that fashion besides being a good book that Scientologists should own in its own right.

CAN WE EVER BE FRIENDS?

Extraordinary successes in handling PTS situations with the *Can We Ever Be Friends?* cassette and booklet occur when these are used. Parents, friends, relatives of Scientologists, who, due to misunderstoods or misinformation thought they were opposed to Scientology and its aims have discovered, after listening to this cassette, that they are in full agreement with it and now give Scientology their support. This action is vital and must not be omitted.

The results available with this cassette cannot be underestimated. It can be used by itself when communication has really broken down between the two terminals or in conjunction with other PTS handling.

PROGRAM

As a result of interview and the various actions connected with it as given above and in the referenced issues the interviewer must give the person a program to be done by the person. If the person does not do the program or report his actions on it, or the program results in no real change in the situation the interviewing officer must require the person to have auditing on the subject. (Ruds can be flown and/or a PTS RD must be given by a qualified auditor in the HGC.)

Clears and OTs can have ruds flown and can do all the PTS RD except engram handling.

This is usually followed by a Suppressed Person RD.

RUDIMENTS

Flying ruds and overts Triple or Quad Flow on the antagonistic terminal is often done to "get ruds in" and enable the pc to better confront the PTS situation he is faced with. This would of course, be done only in session by a qualified auditor when so ordered by the Case Supervisor.

THE PTS RUNDOWN

The PTS Rundown is done when preclears who have had standard, successful PTS handlings roller-coaster at a later date, become ill, slump after making gains, or continue to find additional terminals they are PTS to.

The PTS Rundown handles a more expanded sector of a pc's PTSness and is run to the end phenomena of a pc who is getting and keeping case gains and never again roller-coasters.

Note: Clears, OTs and Dianetic Clears are not run on the Dianetic section of the PTS Rundown.

References:

HCOB 9 Dec 71 RC Rev. 8 Dec 78 PTS RUNDOWN HCOB 20 Jan 72R Rev. 8 Dec 78 PTS RUNDOWN ADDITION HCOB 17 Apr 72, C/S Series 76, C/SING A PTS RUNDOWN HCOB 3 Jun 72RA Rev. 8 Dec 78 PTS RUNDOWN, FINAL STEP

SUPPRESSED PERSON RUNDOWN

This rundown is beautifully simple and magically effective. It can be done with great success on all PTS persons of any case level, from those just beginning their first auditing to Clears, OTs and Dianetic Clears.

The end phenomena of this handling is a miraculous restoration of communication between the estranged terminals *originated* by the formerly antagonistic person. (Reference: HCOB 29 Dec 78 THE SUPPRESSED PERSON RUNDOWN)

REST, OUIET AND A SAFE ENVIRONMENT

Rest. quiet and a safe environment must be provided for a person who has become PTS Type Three.

"In this case, the Type Two's *apparent* SP is spread all over the world and is often more than all the people there are—for the person sometimes has ghosts about him or demons and they are just more apparent SPs but imaginary as beings as well."

"... Removed from apparent SPs, kept in a quiet surroundings, not pestered or threatened or put in fear, the person comes up to Type Two and a Search and Discovery should end the matter."

(HCOB 24 Nov 65 SEARCH AND DISCOVERY)

These are powerful and precision tools. With them we can handle our PTS students, preclears and staffs and get resounding one-for-one successes.

I am counting on you to do this.

L. RON HUBBARD Founder

LRH:clh Copyright © 1978 by L. Ron Hubbard ALL RIGHTS RESERVED

HUBBARD COMMUNICATIONS OFFICE Saint Hill Manor, East Grinstead, Sussex

HCO BULLETIN OF 31 DECEMBER 1978 Issue III

Word Clearers HCO Tech/Qual C/Ses PTS/SP Detection. Routing and Handling Course Ethics Officers Class IV Grad

EDUCATING THE POTENTIAL TROUBLE SOURCE, THE FIRST STEP TOWARD HANDLING: PTS C/S-1

References:

BPL 5 Apr 72RC I PTS TYPE A HANDLING Rev. $29.\bar{1}2.78$ BTB 11 Nov 77 HANDLING PTS SITUATIONS HCOB 24 Apr 72 I C/S Series 79 **EXDN Series 5** PTS INTERVIEWS HCOB 10 Aug 73 PTS HANDLING HCOB 27 Sep 6h THE ANTI-SOCIAL PERSONALITY THE ANTI-SCIENTOLOGIST HCOB 28 Nov 7() C/S Series 22 **PSYCHOSIS** HCOB 24 Nov 65 SEARCH AND DISCOVERY HCOB 12 Mar 6X MISTAKES, ANATOMY OF HCOB 9 Nov h7 REVIEW AUDITORS, BOOK OF CASE REMEDIES— REVISION OF REMEDY A. REMEDY B AND S AND Ds HCOB 5 Feb 66 III S AND D WARNING HCOB 9 Dec 71 RC PTS RUNDOWN. AUDITED Rev. 8.12.78 PTS RUNDOWN ADDITION HCOB 20 Jan 72R Rev. 8.12.78 PTS RUNDOWN, FINAL STEP HCOB 3 Jun 72RA Rev. 8.12.78 HCOB 29 Dec 78 THE SUPPRESSED PERSON RUNDOWN HCOB 30 Dec 78 SUPPRESSED PERSON RUNDOWN—PROBLEMS **PROCESSES** HCOB 31 Dec 78 11 **OUTLINE OF PTS HANDLING**

When you find you have a potential trouble source on your hands the very first thing you must do is educate him on the fundamentals of PTS/SP tech.

Do not begin any other PTS handling on any PTS person until he has completed the basic education steps of the PTS C/S-1 given in this HCOB.

In the absence of education into the basics of PTS tech you will have PTS students and pcs asserting they're not PTS, you will have upsets, protest, recurrences of "once handled" PTSness. PTSes will not cognite, will not take action to handle the antagonistic terminal, will not recover. Failure to educate simply doesn't work. So a very thorough job must be done at this point to guarantee the success of any PTS handlings which follow.

Now people and circumstances and PTS sits vary, and you may wish to carry the education steps of the PTS person beyond what is given here before you begin any

other handling on him. I will leave that to your educated judgment. However, the steps of the PTS C/S-1 given in this HCOB must be done on all PTS students and pcs before any sort of PTS Interview or 10 August handling or any PTS auditing is undertaken.

The person should, of course, study the complete PTS/SP Detection, Routing and Handling Course so that he understands the full mechanics that had been upsetting his life, but the PTS C/S-1 will give sufficient data and understanding so that he or she can begin handling the PTS scene.

PTS C/S-1

The following PTS C/S-1 is not a long action and can and should be accomplished speedily. Its purpose is to give to any PTS student or pc the necessary data and RFactor on the basics of PTS/SP tech so that he understands and is able and willing to successfully handle his PTS situation. It can be done by an auditor, in session, or in the course room under the supervision of the Word Clearer and Course Supervisor.

Note: Some pcs and students who have been trained or who have in the past received PTS handling may protest that they know the terms and issues. If this happens acknowledge with excellent TRs and without invalidation or evaluation and tell them that this action is intended to make PTS handling effective for all and is a required step of the handling. If the auditor or Word Clearer uses excellent TRs and a good R-Factor, no ARC breaks will occur and the person will have tremendous wins.

The auditor or Word Clearer should be fully familiar with this issue as well as all issues in the PTS/SP Course pack. He will need to take a very thorough look at what has to be covered with the pc in this C/S-1 and know his materials very well and have them ready for reference and clearing any misunderstoods or questions the pc may have.

The following will be needed:

Technical Dictionary

Admin Dictionary

A good English Dictionary

A good dictionary in the pc or student's native language, and for a foreign language case a dual dictionary (English-to-foreign language and foreign language itself).

PTS and SP Definitions Sheet—Attachment No. I of this issue

Demo kit

A. Have the pc define each term, using the reference. (Note: you don't ask: "Do you know what this word means?" You ask: "What is the definition of?"

When the pc has told you the definition, have him give you a sentence or two using the term correctly. Where it applies, have him give you examples, using his experiences or those of others. Have him demo with a demo kit. Cover by exact definition all terms used and take each term defined to an F/N.

B. Check for any questions (or misunderstoods) as you go along and ensure any such get handled so the pc or student winds up with a clear understanding of the word.

Don't settle for glibness that does not show understanding, but on the other hand, don't overrun or put duress on the pc or student, either.

Ensure each word cleared is taken to F/N.

PTS C/S- 1 PROCEDURE

- 1. Give the R-Factor that you are going to clear the basic words and concepts concerning PTSness.
- 2. Clear the word AFFINITY. Have the pc or student demo its meaning.
- 3. Clear the word REALITY. Have the pc or student give you sentences and examples showing his understanding.
- 4. Clear the word COMMUNICATION. Have the pc or student demo its meaning.
- 5. Clear ARC BREAK. Have the pc or student demo what an ARC break is.
- 6. Clear PROBLEM. Have the pc or student demo a problem.
- 7. Clear WITHHOLD. Have the pc or student give you an example of a withhold.
- 8. Clear MISSED WITHHOLD. Have the pc or student demo a missed withhold.
- 9. Clear POSTULATE. Ask the pc or student if he's ever postulated anything. Have him tell you about it.
- 10. Clear COUNTER (the prefix).
- 11. Have the pc or student demo several examples of a postulate and a counter-postulate.
- 12. Clear HOSTILE. ANTAGONISM.
- 13. Clear SUPPRESS. Have the pc Or student demo several different examples of how someone or something could be suppressed.
- 14. Clear SUPPRESSION. Have the pc or student give you examples of suppression from movies he's seen or books he's read or suppression he's seen or experienced.
- 15. Clear SUPPRESSIVE PERSON. Have the pc or student demo the definitions.
- 16. Clear SUPPRESSIVE GROUPS.
- 17. Clear ROLLER-COASTER. Have the pc or student demo roller-coaster. Ask him if he's ever been around anyone who roller-coastered. Let him tell you about it briefly if he wishes.
- 18. Clear POTENTIAL TROUBLE SOURCE (PTS). Have the pc or student demo this well.

(If this step is being done by a Word Clearer in the course room, end off at this point and send the pc or student to the Examiner. Then, get him started on the Study Section. If being done in session, the auditor may continue with the Study Section.)

STUDY SECTION

19. The following issues are to be read by the PTS student or pc, word cleared Method 4 and starrated. This may be done in a course room, under the supervision of the Course Supervisor or in session with an auditor.

HCOB 27 Sep 66 THE ANTI-SOCIAL PERSONALITY THE ANTI-SCIENTOLOGIST

HCOB 28 Nov 70 C/S Series 22 **PSYCHOSIS** HCOB 24 Nov 65 SEARCH AND DISCOVERY HCOB 12 Mar 68 MISTAKES, ANATOMY OF PTS TYPE A HANDLING BPL 5 Apr 72RC I Rev. 29.12.78 BTB 11 Nov 77 HANDLING PTS SITUATIONS HCOB 24 Apr 72 I C/S Series 79 **EXDN Series 5** PTS INTERVIEWS HCOB 10 Aug 73 PTS HANDLING

20. End off and send the pc or student to the Examiner. Route the pc's folder with all worksheets to the C/S who will examine them for thoroughness and completeness and then order the person's next step.

Educating a PTS person is the key to putting him at cause over the PTS sit. Do this PTS C/S-1 thoroughly and well. It is not to be considered a substitute for the full PTS/SP Detection, Routing and Handling Course, but will set up the PTS student or pc for a highly successful PTS handling. *These* you get him signed up for the course.

PTS tech is highly effective and powerful. Get the most out of it by applying it properly, with EDUCATION as the first step.

L. RON HUBBARD Founder

LRH:jk Copyright © 1978 by L. Ron Hubbard ALL RIGHTS RESERVED

HCOB 31.12.78 III ATTACHMENT

PTS C/S-1 DEFINITIONS SHEET

AFFINITY

Degree of liking or affection or lack of it. Affinity is a tolerance of distance. A great affinity would be a tolerance of or liking of close proximity. A lack of affinity would be an intolerance of or dislike of close proximity. Affinity is one of the components of understanding; the other components being reality and communication. (*Diabetics Today*, Glossary, page 1013)

REALITY

The degree of agreement reached by two ends of a communication line. In essence, it is the degree of duplication achieved between cause and effect. That which is real is real simply because it is agreed upon, and for no other reason. (Dianetics and Scientology Technical Dictionary, page 338)

COMMUNICATION

"The interchange of ideas or objects between two people or terminals. More precisely the definition of communication is the consideration and action of impelling an impulse or particle from source point across a distance to receipt point, with the intention of bringing into being at the receipt point a duplication and understanding of that which emanated from the source point." "The formula of communication is: Cause, Distance, Effect, with Intention, Attention and Duplication with Understanding." "Communication by definition does not need to be two-way. Communication is one of the component parts of understanding."

Dianetics and Scientology Technical Dictionary page 81) (HCOB 5 Apr 73 Reiss. 19 Sep 74 AXIOM 28 AMENDED) (Dianetics Today. Glossary, page 1020)

ARC BREAK

A sudden drop or cutting of one's affinity, reality, or communication with someone or something. Upsets with people or things come about because of a lessening or sundering of affinity, reality, or communication or understanding. It's called an ARC break instead of an upset, because, if one discovers which of the three points of understanding have been cut, one can bring about a rapid recovery in the person's state of mind. It is pronounced by its letters A-R-C break.

(Dianetics and Scientology Technical Dictionary page 21)

PROBLEM

Anything which has opposing sides of equal force; especially postulate-counter-postulate, intention-counter-intention or idea-counter-idea; and intention-counter-intention that worries the preclear

(Dianetics Today Glossary, page 1034)

OVERT

1. ... An aggressive or destructive act by the individual against one or more of the eight dynamics (self, family, group, mankind, animals or plants, mest, life or the infinite).

(Dianetics Today. Glossary, page 1032)

2. That thing which you do which you aren't willing to have happen to you. (Dianetics and Scientology Technical Dictionary page 288)

WITHHOLD

An undisclosed harmful (contra-survival) act. (*Dianetics Today*. Glossary, page 1043)

MISSED WITHHOLD

An undisclosed contra-survival act which has been restimulated by another but not disclosed. This is a withhold which another person nearly found out about, leaving the person with the withhold in a state of wondering whether his hidden deed is known or not.

(Dianetics Today. Glossary, page 1030)

POSTULATE

1. To conclude, decide or resolve a problem or to set a pattern for the future or to nullify a pattern of the past.

(Dianetics and Scientology Technical Dictionary page 304)

2. That self-determined thought which starts, stops or changes past, present or future efforts.

(Dianetics and Scientology Technical Dictionary page 304)

3. In Scientology the word postulate means to cause a thinkingness or consideration. It is a specially applied word and is defined as causative thinkingness. (*Dianetics and Scientology Technical Dictionary* page 304)

COUNTER

1. Opposition, as in direction or purpose; for example countermarch, counteract. (*The American Heritage Dictionary of the English Language* page 303)

HOSTILE

- 1. Of or pertaining to an enemy. (*The American Heritage Dictionary of the English Language*. page 637)
- 2. Feeling or showing enmity; antagonistic. (*The American Heritage Dictionary of the English Language*. page 637)

ANTAGONISM

- 1. Mutual resistance; opposition; hostility. (*The American Heritage Dictionary of the English Language*. page 55)
- 2. The condition of being an opposing principle, force or factor. (*The American Heritage Dictionary of the English Language* page 55)

SUPPRESS

1. To squash, to sit on, to make smaller, to refuse to let reach, to make uncertain about his reaching, to render or lessen in any way possible by any means possible. to the harm of the individual and for the fancied protection of a suppressor.

(Dianetics and Scientology Technical Dictionary page 414)

SUPPRESSION

1. Suppression is "a harmful intention or action against which one cannot fight back." Thus when one can do anything about it, it is less suppressive. (*Dianetics and Scientology Technical Dictionary* page 414)

SUPPRESSIVE PERSON

1. A person with certain behavior characteristics and who suppresses other people in his vicinity and those other people when he suppresses them become PTS or potential trouble sources.

(Dianetics and Scientology Technical Dictionary page 415)

- 2. A person who has had a counter-postulate to the pc you are handling. (*Dianetics and Scientology Technical Dictionary* page 415)
- 3. Is one that actively seeks to suppress or damage Scientology or a Scientologist by suppressive acts.

 (Dianetics and Scientology Technical Dictionary page 415)

SUPPRESSIVE GROUPS

1. Are defined as those which seek to destroy Scientology or which specialize in injuring or killing persons or damaging their cases or which advocate suppression of mankind.

(Dianetics and Scientology Technical Dictionary page 414)

ROLLER-COASTER

1. A case that betters and worsens. A roller-coaster is always connected to a suppressive person and will not get steady gains until the suppressive is found on the case or the basic suppressive person earlier. Because the case doesn't get well he or she is a potential trouble source to us, to others and to himself.

2. Gets better, gets worse, gets better, gets worse. (*Dianetics and Scientology Technical Dictionary*, page 358)

POTENTIAL TROUBLE SOURCE

- 1. Somebody who is connected with an SP who is invalidating him, his beingness, his processing, his life.
 - (Dianetics and Scientology Technical Dictionary page 305)
- 2. It means someone connected to a person or a group opposed to Scientology. It is a technical thing. It results in illness and roller-coaster and is the cause of illness and roller-coaster.
 - (Dianetics and Scientology Technical Dictionary page 305)
- 3. The PTS guy is fairly obvious. He's here, he's way up today and he's way down tomorrow and he gets a beautiful session and then he gets terribly ill. That's the history of his life.
 - (Modern Management Technology Defined page 400)
- 4. The mechanism of PTS is environmental menace that keeps something continually keyed-in. This can be a constant recurring somatic or continual, recurring pressure or a mass. The menace in the environment is not imaginary in such extreme cases. The action can be taken to key it out. But if the environmental menace is actual and persists it will just key-in again. This gives recurring pressure unrelieved by usual processing.
 - (Modern Management Technology Defined page 400)

SEARCH AND DISCOVERY

1. Search and discovery of suppression is called an "S and D." It locates the suppressive on the case.

(HCOB 9 Nov 67, REVIEW AUDITORS, *BOOK OF CASE REMEDIES*. REVISION OF REMEDY A, REMEDY B AND S AND Ds)

"Remember that the real suppressive person (SP) was the one that wove a dangerous environment around the pc. To find that person is to open up the pc's present time perception or space. It's like pulling a wrapping of wool off the pc.

"The SP persuaded or caused the pc to believe the environment was dangerous and that it was *always* dangerous and so made the pc pull in and occupy less space and reach less.

"When the SP is really located and indicated the pc feels this impulse not to reach diminish and so his space opens up.

"The difference between a *safe* environment and a *dangerous* environment is only that a person is willing to reach and expand in a safe environment and reaches less and contracts in a dangerous environment.

"An SP wants the other person to reach less. Sometimes this is done by forcing the person to reach into danger and get hurt so that the person will thereafter reach less.

"The SP wants smaller, less powerful beings. The SP thinks that if another became powerful that one would attack the SP.

"The SP is totally insecure and is battling constantly in covert ways to make others less powerful and less able."

(HCOB 5 Feb 66 S AND D WARNING)

HCO BULLETIN OF 6 JANUARY 1979

Remimeo

HCOB 24 JULY 1970 AND HCOB 28 AUGUST 1970RA CANCELED

Ref: HCO PL 15 March 1971R Data Series 21 R DATA SERIES AUDITING

HCOB 24 July 1970, DATA SERIES, and HCOB 28 August 1970RA, HC OUTPOINT PLUS-POINT LISTS RA, are CANCELED.

The use of the HC Out-Point Plus-Point Lists is most effective when preceded by other specific actions necessary to achieving the full gains possible from the handling of these lists.

The HC Out-Point Plus-Point Lists are being incorporated as a step of a rundown currently under research and are slat to be used or audited in any way otherwise.

After the date of this issue it will he deemed a HIGH CRIME if any auditor is found to have violated the above.

L. RON HUBBARD Founder

LRH:elb Copyright © 1979 by L. Ron Hubbard ALL RIGHTS RESERVED

L. Ron Hubbard EXECUTIVE DIRECTIVE

LRH ED 301-1 INT 6 January 1979

To: All Staff and Students

From: Ron

CORRECTION TO RON'S JOURNAL 30 REQUIREMENTS FOR SUPER POWER AUDITORS

On page 267 of Ron's Journal 30, the listing of OT III as a requirement for New World Corps candidates to be trained on Super Power is a typo and is hereby canceled.

The requirements for auditors or C/Ses who are to be trained to deliver Super Power are:

- 1. Class IV (does not have to be Class IV Permanent).
- 2. Not an R/Ser.
- 3. No LSD or Sweat Out Program very fully completed.
- 4. Full Drug Rundown completed.

L. RON HUBBARD Founder

LRH:cib

HCO BULLETIN OF 9 JANUARY 1979

Remimeo

BTB CANCELLATION

BTB to MARCH 75. ISSUE IV CRAMMING SERIES 5RB TRs IN CRAMMING

IS HEREBY CANCELED.

No auditor may audit in an HGC who has not done a Hard TRs Course.

Any auditor with good sense will get an honest TRs tape passed by competent authority before he audits *anybody*.

The technical material in the above mentioned BTB is incorrect as once an auditor's TRs are "IN" they don't go out and you certainly don't have to practice to get them back in.

The job is to get them in in the first place.

Auditors whose TRs are out can have false data on TRs found and be word cleared on TR HCOBs and can be put back on a Hard TRs Course.

L. RON HUBBARD Founder

LRH:kjm Copyright © 1979 by L. Ron Hubbard ALL RIGHTS RESERVED

HCO POLICY LETTER OF 17 JANUARY 1979

Remimeo All Staff EO/MAA Hats

A NEW TYPE OF CRIME

Ref: HCO PL 7 Feb 65 KEEPING SCIENTOLOGY

WORKING

HCO PL 2.3 Dec 65 SUPPRESSIVE ACTS

SUPPRESSION OF SCIEN TOLOGY & SCIENTOLOGISTS

—THE FAIR GAME LAW

HCO PL 7 Aug 65 SUPPRESSIVE PERSONS

MAIN CHARACTERISTICS OF

HCO PL 16 Oct 67 AKH No.16—SUPPRESSIVES AND THE ADMINISTRATOR—

HOW TO DETECT SPs AS AN

ADMINISTRATOR

HCO PL 18 Oct 67 POLICY AND HCOB ALTERA

TIONS-HIGH CRIME

TECHNICAL PERVERSIONS

During an evaluation of an organization, a new crime came to light:

It consisted of carefully teaching and coaching auditors to get a snap can squeeze done so they would set their meter sensitivity so low that no reads could be obtained. It was done knowingly and intentionally by the person so there would be no auditor around that could spot his withholds. He also obscured E-Meter Drill No. 5 which shows the correct way to do a can squeeze and get a proper sensitivity.

Anyone who would do something like this, just to protect a withhold, without realizing he would also mess up hundreds of cases quite in addition to messing up his own, is of course not only irresponsible but insane.

We think of "insane people" as being wild-eyed maniacs but such is seldom the case. More often they are quiet types who have little or nothing to say and speak softly. This person would not have been seen as insane on casual observation. And so he had worked his way into the post of training in charge. Just so he could protect his withholds. And, on that post, then carefully mistrained all auditors in sight.

So this brings to view that there is a new type of crime:

TO ALTER AND PERVERT TECH OR PROCEDURE TO PREVENT DISCOVERY OF WITHHOLDS.

This enters many areas: Changing or losing issues. Issuing issues in BTB or BPL form that contain incorrect and misleading data. Posting known criminals or incompetents to training posts. Verbal tech. In short, any action which would prevent tech from being known or correctly used.

These fall under the heading of SUPPRESSIVE ACTS and come under the ethics PLs related to them.

L. RON HUBBARD Founder

for the

BDCS:LRH:cib Copyright © 1979 By L. Ron Hubbard ALL RIGHTS RESERVED

BOARDS OF DIRECTORS of the CHURCHES OF SCIENTOLOGY

HCO POLICY LETTER OF 19 JANUARY 1979 Issue II

Remimeo

Data Series 47

CANCELLATION

BTB 2 Sept 72R Issue II, WHY FINDING DRILL—TWO, is CANCELED.

The Personal Office of Evaluation and Execution, Cramming Officers, AVC and any other evaluating activity are not permitted to use this BTB.

This BTB contains false tech and invites verbal tech by the coach who may or may not already have MUs on the subject of evaluation.

Any entry of this BTB on a checksheet is to be deleted and students informed of such.

L. RON HUBBARD

Founder

for the

BDCS:LRH:cib Copyright © 1979 By L. Ron Hubbard ALL RIGHTS RESERVED

BOARDS OF DIRECTORS of the CHURCHES OF SCIENTOLOGY

HUBBARD COMMUNICATIONS OFFICE Saint Hill Manor, East Grinstead, Sussex

HCO BULLETIN OF 28 JANUARY 1979

Remimeo KOTs C/Ses Qual Staff Tech Staff HCOs

C/S QUALIFICATIONS

Any C/S C/Sing for a level for which he has not been trained is subject to the suspension of all certificates and deprivation of all bonuses. He is subject also to refund of all bonuses ever obtained while C/Sing as a C/S levels for which he has not been trained above or below his class. This does not limit the penalties which can be applied which can include declare and expulsion.

L. RON HUBBARD Founder

LRH:jk Copyright © 1979 by L. Ron Hubbard ALL RIGHTS RESERVED

HCO BULLETIN OF 31 JANUARY 1979

Remimeo TRs Course Checksheet TRs Course Supervisor Tech Sec

Qual Sec

MOOD DRILLS

Beings can be fixed or stuck in a chronic mood (emotion)—always sad, always angry, always bored, etc. Just in life and livingness this makes them rather hard to live with but in an auditor it is fatal. The mood of an auditor, particularly if fixed and chronic, can color the session and the results he obtains.

TRs are a matter of sound, not how an auditor feels. When an auditor has a stuck or fixated mood, such as monotony, timidity, dullness, showing up in his TR drills or in session, this can slow up a pc's progress or rough up or upset a pc. The auditor's TRs should sound live and interested and natural.

Mood Drills have been developed to handle fixed, uncontrolled or unsuitable tone levels in an auditor. These drills consist of drilling TR I over and over at each tone level of the full Tone Scale (HCOB 25 Sept 71RB, Revised 1 Apr 78 TONE SCALE IN FULL). You start low on the scale and do TRs at each tone level *in that tone*. then up to the next tone, and the next, i.e., TR 1 done over and over at "Dying," then at the tone of "Useless," and so on up the scale. The coach simply has the student do TR I at the particular tone level so that the coach and the student are both satisfied that the student has conveyed that tone and the student has a win.

A technical fact is that moods or emotions are usually "automatic" which means they are not necessarily under control but tend to control the person himself. It is as if he is under other-determinism. Technically, you can "take over" the automaticity and put it under a being's control just by having him consciously do it over and over. You can also change a chronic tone level by shifting a person's attention from it by making him do something else. (Reference: "Ability 36" and "Ability—Straight Wire.")

Body position, voice tone, facial expression and attitude are all part of conveying the mood or tone level. For example, the student doing Mood Drills is on TR 1 working on the tone "Anger." He gives a line from *Alice in Wonderland*. and it sounds a bit weak. Coach's patter: "That's it. It sounds a bit gentle. Let's get some more G-r-r-r-r in it. Start." Student repeats the line, but smiles a bit although he sounds more angry. Coach: "That's it. It *sounded* more angry, but you smiled. Do it again—you *feel angry*. Start." Student gives the line again, this time frowning fiercely and in a *very* snarly tone of voice, leaning forward aggressively. Coach: "Good! Do you feel you did it?" Coach continues until the student is certain he can do it easily. The coach must be able to identify the various emotions and if he is in question about it the dictionary should be resorted to until both student and coach are in agreement on what the tone is or means and that it is being accurately and demonstrably expressed.

A student drilling these must beware of Mis-Us and the coach must make sure that he and the student both understand each mood (tone). Any moods that are too easy to do should be spotted by the coach and repeated until the automaticity is broken.

If a mood is too hard for the student to master, have him do TR 1 in different beingnesses, e.g., a timid student who is trying to sound antagonistic could be asked to do TR 1 as a panther, a lion, a villain, etc. If you had him do it as a timid bird or some such timid thing that would never be antagonistic you would probably have your student where he lived. Again, do such things to a student win and don't use it to harass him. The whole point is to get him to do TR 1 antagonistically. These shifts of beingness help to shift his attention off a repulsion to an emotion he cannot easily do.

Once begun, Mood Drills should be continued until the whole scale is flat so the auditor doesn't get stuck on the Tone Scale but can do any mood easily and without strain. When an auditor is upset about his voice, you can have him try speaking melodiously, boringly, enthusiastically, until he can change his voice mood about at will.

Mood Drills should be done when the auditor sounds mechanical, or his tone is brush off, not interested or some set emotion. An auditor can be drilled on assessments in the E-Meter Drill Book with Mood Drills, when his assessment is dull or monotonous. Any set emotion like "sweet," "light and airy fairy," or sad, dreary, deadly serious, indifferent can be handled by drilling with Mood Drills.

50 FOOT MOOD DRILLS

50 Foot Mood Drills can be used to cure a fixed mood that doesn't seem to budge with regular Mood Drills. Student and coach go to an area where they can do some shouting without disturbance. The coach and student are at least 50 feet apart and the Mood Drill is done, as described above, at this distance.

Mood Drills are not only fun to do, but also enable an auditor to be at cause over how he sounds in a session, without strain and without his own feelings interfering with the session and thus to get maximum gain for the pc.

L. RON HUBBARD Founder

LRH: jk Copyright © 1979 by L. Ron Hubbard ALL RIGHTS RESERVED

HCO BULLETIN OF 3 FEBRUARY 1979 Issue I CORRECTED AND REISSUED 8 FEBRUARY 1979

Remimeo

(Also issued as HCO PL same date and title.)

CHANGE THE CIVILIZATION EVAL

POLICY: A course consists of a checksheet, theory and practical.

To audit or even do courses requires an ability to confront and communicate and this is brought about on the TRs Course.

People who can't confront can have trouble communicating, reading meters, studying or even detecting what is going on.

(See Cumulative Index, Vol X Technical Bulletins)

SITUATION: TRS AND TECH ARE OUT INTERNATIONALLY.

STATS: Refunds high.

Majority of Sea Org staff with incomplete courses.

Lots of blown students.

DATA: Auditors pulled in for training couldn't do TRs even though they were trained and had been auditors for years. (OMITTED TRs—COURSES THEY TOOK PREVIOUSLY)

Supervisors didn't know key TR HCOBs, didn't know that you cycle a student through the TRs, not stick him in on one TR for weeks and give him a lose, yet it is clearly expressed in HCOBs. (OMITTED INFORMATION, WRONG TARGET—TR SUPERVISORS)

When I teach a course it takes a week or 6 weeks depending on the course. When it is exported the same course and the same materials can take up to 9 months. (ADDED TIME—SUPERS)

Auditors who had supposedly been trained misread and missed reads on meters. (OMITTED CONFRONTS—AUDITORS)

People who go to writing courses in college almost never become writers. (OMITTED PRODUCTS—COLLEGES)

The common experience of students is they can't do what they're trained to do after they've been "trained" yet the civilization is spending countless billions on "education." (CONTRARY FACTS—CONTEMPORARY TEACHERS)

The "service facsimile" which is processed at Grade IV of Scientology grade processing handles the almost universally present aberration of making others wrong. (ADDED ABERRATION—TEACHERS)

Few teachers are Grade IV Releases. (OMITTED SCIENTOLOGY—TEACHERS)

Because their TRs and metering were out, auditors have not been producing uniformly spectacular results and have not been getting pcs smoothly through their grades. (OMITTED CONFRONT—AUDITORS)

CS-4s who have the responsibility for making up checksheets for courses continue to export a TRs Course without a checksheet that had to be done first before doing TRs. (OMITTED CHECKSHEET—CS-4s)

The identical situation of sticking students in at each TR and making them lose, instead of cycling them through TRs to a win each time was found on Flag some years. ago and remedied with an HCOB. Yet the HCOB is unknown, partially because there is no checksheet on the TRs Course. (OMITTED PRESERVATION OF TECHNOLOGY—FLB)

TR Courses over the world uniformly have been taught without being preceded by a theory period. (OMITTED THEORY—TRS COURSE SUPERVISORS)

OUTPOINT COUNT:

OMITTED—9
WRONG TARGET—1
ADDED—2
CONTRARY FACTS—1

COLLEGES—1
CS-4s—1
FLB—1

SUPERVISORS—4
TEACHERS—3
AUDITORS—2
PREVIOUS COURSES—1
CS-4s—1
FLB—1

WHY: THERE IS NO CHECKSHEET FOR THE TRS COURSE WHICH IS STUDIED BEFORE THE STUDENT DOES HIS TRS.

ETHICS WHY: TARGETTING STUDENTS TOWARD A LOSE BECAUSE THEY ARE DRAMATIZING THEIR SERVICE FACS.

WHO: MAJORITY OF PROFESSORS, TEACHERS, ETC.

IDEAL SCENE: A TRS COURSE TAUGHT AS A COURSE WITH A PROPER CHECKSHEET AND SUPERVISED BY SUPERVISORS WHO ARE NOT DRAMATIZING A SERVICE FAC OR MAKING OTHERS WRONG AND TRAINING AUDITORS WHO CAN CONFRONT AND COMMUNICATE AND IN ADDITION TO HANDING THEIR PCs SO AS TO OBTAIN UNIFORMLY SPECTACULAR WINS, MAY ALSO EVENTUALLY REACH THE REST OF THE TEACHERS IN THE WORLD SO THAT THEY TOO WILL TEACH STUDENTS TO A WIN.

HANDLING:

BRIGHT IDEA: Do a checksheet of the TRs Course and retread all auditors who are not making it on it and TRs.

1. Compile the checksheet.

1.	Compile the enceksheet.	LRH TECHNICAL COMPILATIONS	DONE
2.	Push all students now on courses on through their courses without interupting their studies by making them redo the course.		
		DIRECTORS OF TRAINING	
3.	Immediately get the checksheet being applied and the TRs Course redone at the intern level, in the first internship any auditor I/T enters.		
	Citors.	QUAL SECS	

4.	Enforce certificate expiration if the person internship for the level he is certified for.	n has not done the		
		DIRs OF VALIDITY		
5.	Sell the new TRs Course in one internship.	REGS		
6.	Deliver the new TRs Course complete with checksheet and it practical, cycling through the TRs to a minor win on each instead of sticking the student into one TR at a time to a completion of the TR and so giving them countless loses and extending the course endlessly. But make sure that on the alternate cycle through they're doing Hard TRs flawlessly.			
	they ie doing fland TRS flawlessiy.	SUPERS		
6A.	Institute the new TRs Course at the beginning of those students who enter a major course in the beginning of any major course substitute the rany existing TRs Course on the checksheet.	e future, and at the		
	any existing TRS Course on the checksheet.	DIRECTORS OF TRAINING		
7.	and get all Supervisors now on, up to that without removing ther from post in a minimum period of time.			
		НСО		
8.	On all auditors who are failing order a complete modern TRs Course as in Targets 5 and 6, as the only acceptable first cramming order. Time machine it for 2 weeks full time and 6 weeks maximum if done part time.			
	1	CRAMMING OFFICERS		
8A.	Do not require auditors to "drill TRs" in the morning or evening as TRs do not fall out. Ref: HCOB 9 tan 79, BTB CANCELLATION. Instead, get them through a Hard TRs Course in their study time.			
	in their study time.	QUAL SEC		
9.	Where the new TRs Course is not running well that Supervisors exist, that this HCOB is know COURSE? P/L is in on the TRs Course or any and the Supervisors gotten up to Grade IV Release.	wn the WHAT IS A other reason found		
		LRH COMM		
10.	Only bother to correct other auditor or admiverified that the persons sent to Cramming completed the modern TRs Course to wins every TR. When the new TRs Course is obviously reasonable doubt fully passed by the audit the future for that auditor, engage in any cramming require that he do the TRs Course again unless that he failed it the first time.	have successfully on the theory and riously and beyond for, only then and in ning actions. Do not		
		OFFICER		
11.	If this program is not working, if refunds do not drop, if org stats do not rise, debug this HCOB as it applies to any org or area and get it in and get it working.			
	got it in und got it working.	LRH COMM		

12.	Program out how we're going to use this functioning.	s to get this civilization		
		GUARDIAN WORLDWIDE		
13.	Report all wins and successes with this HCOB to CS-4.			
		THOSE APPLYING THIS PROGRAM		
14.	. Take ethics actions on those who refuse to apply this program.			
		EO/SENIOR EO INT		
15.	Teach students to a win.	EVERYBODY TRAINING ANYONE		
		L. RON HUBBARD Founder		
		for the		
		of the	OARDS OF DIRECTORS f the HURCHES OF SCIENTOLOGY	
DDC	NC.I DII.!!-			

BDCS:LRH:jk Copyright © 1979 by L. Ron Hubbard ALL RIGHTS RESERVED

HCO BULLETIN OF 3 FEBRUARY 1979 Issue II

CONFRONT TECH HAS TO BE PART OF THE TR CHECKSHEET

The inability to confront is basically caused by withholds and where a person cannot be drilled into confronting, he has to have his withholds pulled.

That he has committed overts and doesn't want them exposed apparently causes him to withhold his attention and the result is his ability to confront is lessened.

Also where a person has overts on a subject and is withholding, he has a tendency to complicate that subject and cannot get down to its basic simplicities. The world looks very complicated to him, probably because his attention is wrapped up in his withholds instead of on his real problems or the subject.

The new discovery here is that a person who has overts and withholds on a subject cannot perform in that area and introduces complexities, for of course they can't confront it.

Where a person cannot take responsibility for his withholds and he is not benefiting casewise from giving them up, he is half dead as a being. It is a vicious circle: he began to commit overts because he couldn't confront things and then withheld what he had done. Because he had withholds and could not confront, he began to take heavy drugs and alcohol. These pushed him toward deadness and further worsened his ability to confront and even caused him to commit further overts which he then withheld and this further deteriorated his ability to confront. And all this traces back to the fact that he couldn't confront in the first place. There is nothing more irresponsible than a dead man. And when confront drops and withholds enter in, one has entered the death slide as a being.

This vicious circle can be handled in processing at various levels and will unsnarl and the person will become alive and able to confront. But the first steps of it, and ones which could carry him well up the ladder, are the drills of the TR Course if done properly and over and over in rotation each time to a win on each particular drill.

Truly, the world begins anew by regaining the ability to confront.

L. RON HUBBARD Founder

LRH: jk Copyright © 1979 by L. Ron Hubbard ALL RIGHTS RESERVED

HCO BULLETIN OF 7 FEBRUARY 1979R CORRECTED & REISSUED 12 FEBRUARY 1979 REVISED 15 FEBRUARY 1979

Remimeo

All Auditors (Revisions in this type style)
Tech (Ellipsis indicates deletion)

Qual C/Ses

Cramming Officers

E-METER DRILL 5RA CAN SQUEEZE

The following E-Meter Drill immediately revises and replaces E-Meter Drill 5, as it appears in *The Book of E-Meter Drills* and modifies any data to the contrary in *E-Meter Essentials*.

NUMBER: EM-5RA

NAME: CAN SQUEEZE

PURPOSE:

- I. To demonstrate to the student how an incorrect can squeeze gives an inaccurate, unreliable needle reaction.
- II. To train a student auditor how to get a pc to do an accurate can squeeze.
- III. To train a student auditor how to determine the sensitivity setting to get 1/3 of a dial drop of the needle on the can squeeze, for use in setting the correct sensitivity for each preclear in an auditing session.
- IV. To convince a student auditor that he has to use a correct sensitivity setting for 1/3 of a dial drop of the can squeeze to have a workable and readable E-Meter.

POSITION: The coach and the student auditor sit facing each other across a table with an E-Meter facing the student auditor. The E-Meter is already set up.

TRAINING STRESS:

SECTION 1: To give the student auditor a reality on how a can squeeze can be done *incorrectly. so* he will know all the points he may have to correct to ensure he gets an accurate can squeeze.

- 1. Coach picks up the cans and holds his hands on the table so the student can clearly see them.
- 2. Coach has student set sensitivity booster knob to lowest position and the sensitivity at I on the sensitivity knob.
- 3. Coach has student adjust the needle to the set line on the needle dial.

The coach will have the student readjust the needle to set as necessary at the beginning of each demonstration of the can squeeze.

4. The coach gives the cans a squeeze with an even pressure. If there is no read or a very small one, less than an inch, at sensitivity 1, the student auditor moves the sensitivity knob to 5, and gets another can squeeze. If still no read or it's smaller than an inch, student moves sensitivity to 16 and gets another squeeze. For pur

poses of the following demonstration, you want to set the sensitivity so that you can obviously see a movement of the needle on the can squeeze of about an inch. So the sensitivity could be set lower than 5 or higher than 5, so long as you get a fall of about an inch on the squeeze.

- 5. With the sensitivity setting determined in 4 above, the coach will then squeeze the cans incorrectly, each time in a different way. The coach shows the student what particular thing he's doing with his hands, and then has the student observe what happens on the meter and the distance the needle falls on the dial when he does each version of an *incorrect* can squeeze as follows:
- A. Coach holds the cans with cups of palms and all fingers and both thumbs in complete contact with the cans. As he squeezes the cans, he lifts one finger off and then puts the finger back on after relaxing the squeeze. This is an incorrect can squeeze.
- B. Coach holds the cans as in A. This time he gives the cans a *very* fast light squeeze. This is an incorrect can squeeze.
- C. Coach holds the cans as in A, squeezes them with a gradual pressure and then when he releases the squeeze he relaxes his grip on the cans so it is much looser than before the can squeeze. This is an incorrect can squeeze.
- D. Coach holds the cans as in A, and this time gives a hard fast squeeze. This is an incorrect can squeeze.
- E. Coach holds the cans as in A, squeezes them firmly and only *partially* releases the squeeze. This is an incorrect can squeeze.
- F. Coach holds the cans as in A, but gives a squeeze in 2 stages. first a little squeeze, then suddenly a harder one. This is an incorrect can squeeze.
- G. Coach holds the cans as in A, gives a hard fast squeeze, and *holds the grip*. The student should notice that the needle swings way over to the right due to the *sudden* motion, and that it returns only part of the way with the coach still maintaining the squeeze, thus giving an incorrect measurement of the can squeeze. Student should see that the distance between the first needle position at set and the final needle position with the coach still maintaining the squeeze is the *actual* measurement of the can squeeze fall. It is not the distance between the first needle position of set and the needle position at the far swing to the right. A hard, fast can squeeze is an incorrect can squeeze.
- H. Coach holds the cans so they are not in contact with the cups of his palms and squeezes them. This is an incorrect can squeeze.
- I. Coach holds the cans with the thumbs going up the sides and sticking out over the top edge of the cans and squeezes them. This is an incorrect can squeeze.
- J. Coach holds the cans in a fairly tight grip and squeezes the cans. This is an incorrect can squeeze.
- K. Coach holds the cans with the forefingers lifted slightly off and puts the forefingers on the cans during the squeeze. This is an incorrect can squeeze.

The drill is continued until the student auditor gets the idea that an incorrect can squeeze gives inaccurate, unreliable needle reactions.

SECTION II: To give the student auditor a proper idea as to what a correct can squeeze is, and to train him how to get a correct can squeeze.

- 1. The following drill should be done first by the coach to demonstrate to the student auditor what a correct can squeeze is:
 - A. The coach has the student auditor shake his hands until the fingers are loose and floppy.
 - B. Then the coach has the student auditor put his hands on the table, palms up, exerting no control on his fingers. The student auditor's fingers will curl in toward the palm.
 - C. Now the coach simply places the cans in the student auditor's hands at an angle across the palms. The natural curl of the fingers is sufficient to hold the cans in place, and the placement of the cans at an angle ensures that the maximum skin area is touching the cans. The cups of the student auditor's palms and all the fingers and both thumbs must be touching the cans. Ensure the thumbs go around the cans and not up the sides.
 - D. Now the coach has the student auditor gradually increase the pressure of his grip on the cans until a light squeeze is achieved, and then relax it. This is a correct can squeeze.
 - E. *NOTE:* Ensure when the student auditor relaxes his grip that he does not take a finger or thumb or his palms off the cans. He should have about the same contact he had at the start as in C above.
- 2. Having done the above, the coach now has the student auditor do the drill as follows:
 - A. Have the coach pick up the cans and keep his hands on the table so the student can see them throughout the can squeeze.
 - B. Check the coach's grip on the cans to ensure it is correct as in B and C above. The student may have to try out different sizes of cans, small, medium or large, depending on the size of the coach's hands, to obtain the correct size can which he can hold comfortably without strain and that fits into the cup of his palm, with maximum skin contact.
 - C. Adjust the sensitivity booster knob to the lowest position.
 - D. (a) Set the sensitivity knob at 1 on the sensitivity dial.
 - (b) Adjust the needle to the set line on the needle dial.
 - (c) Give the proper commands for getting a can squeeze as follows:

. . . .

"Squeeze the cans, please."

"Thank you."

The student must ensure the coach gradually increases the pressure of his grip on the cans and relaxes it.

- (d) Note the distance the needle fell when the coach squeezed the cans.
- E. Now increase the sensitivity setting to 2 and repeat steps D (b), © and (d) above, again noting the distance the needle fell when the coach squeezed the cans.
- F. Repeat steps D (b), © and (d) for sensitivity setting at 3, then sensitivity

setting 4, then 5, then 6, and on up until you have the needle hitting the pin on the can squeeze. With the needle hitting the pin on the can squeeze, you wouldn't be able to note the length of the needle fall.

Flunks are given for not having the coach remove all rings or finger jewelry, as they can cause the needle to give unusual reads; for not checking that there is maximum skin contact on the cans; for failing to see that the thumbs go around the can and not up the sides; for failing to set the meter and needle up properly; for failing to notice and handle a sudden or hard or jerky or convulsive can squeeze instead of an even increase of pressure on the cans or sudden letting go of the cans; for not making sure the coach doesn't take a finger or thumb or palm off the cans when he releases the contact; for failing to note accurately the distance the needle fell on the can squeeze; and for giving the wrong commands. Lack of skill in earlier drills is corrected by pink sheet.

SECTION III: To give the student auditor a reality on setting the sensitivity for a 1/3 of a dial drop of the needle on the can squeeze.

The student auditor should know that setting the sensitivity for 1/3 of a dial drop on the can squeeze is an integral part of setting up each and every session he does. It is the sensitivity he will be using during the session. It is vitally important he gets the correct sensitivity setting for each preclear at each session, so that he will not miss reads or F/Ns. A sensitivity setting which is too low or too high for that particular preclear in the particular session will obscure reads and F/Ns, thus upsetting the preclear's case. Therefore, the student auditor must be proficient on this drill.

- 1. A. Have the coach pick up the cans and keep his hands on the table so the student can see them throughout the can squeeze.
 - B. Check the coach's grip to ensure it is correct, also ensuring you have the correct can size.
 - C. Adjust the sensitivity booster knob to the lowest position.
 - D. (a) Set the sensitivity knob at 5 on the sensitivity dial.
 - (b) Adjust the needle to set line on the dial.
 - (c) Get the coach to squeeze the cans ensuring he does it properly.
 - (d) Note the distance the needle fell when the coach squeezed the cans.
 - E. On Step D (d) the needle will have fallen a distance of either (a) LESS than 1/3 of a dial drop,

or

(b) MORE than 1/3 of a dial drop.

If it's (a) raise the sensitivity a bit and repeat steps D (b), © and (d) and continue to do this until you have 1/3 dial drop. If it's (b) lower the sensitivity a bit and repeat steps D (b), (c) and (d) and continue to do this until you have 1/3 dial drop.

In other words, keep adjusting your sensitivity lower or higher according to whether the drop is more or less than 1/3 of a dial drop, until you get the correct sensitivity setting.

Each time a new can squeeze is asked for, the student auditor is to make sure the coach is holding the cans properly and is giving a correct can squeeze.

F. The student then notes the exact sensitivity setting at which he got the 1/3 dial drop. Flunks are given for errors as in Section II above and for failing to

recognize when a 1/3 dial drop of the needle on the can squeeze has been obtained; for failing to recognize if the coach is giving a considerably harder or lighter can squeeze than he was giving at sensitivity 5, and for failing to establish the correct sensitivity setting for 1/3 of a dial drop on the coach.

2. Now the coach has the student auditor do the drill on a number of other students, with the coach watching, until he is satisfied that the student can easily and accurately establish the correct sensitivity setting for a 1/3 dial drop can squeeze.

SECTION IV: To give the student auditor a reality on how a correct sensitivity setting for 1/3 of a dial drop on the can squeeze gives a readable and workable meter and how an incorrect sensitivity setting gives an unreadable and unworkable meter, so the student will understand why he has to use a sensitivity setting that gives 1/3 of a dial drop.

- 1. Coach has the student auditor set the sensitivity accurately on a correct can squeeze for 1/3 dial drop as in Section III.
- 2. The student auditor does a "pinch test" as follows: student pinches the coach's arm, hard enough to hurt a little bit.
- 3. Now, while watching the meter, the student says to the coach:

"Recall that pinch I just gave you."

"Thank you."

- 4. Student notes the reaction of the needle to his command and the distance the needle fell.
- 5. Coach has the student do steps 2, 3, and 4 several times, each time noting what the needle does in response to "Recall that pinch."
- 6. Coach now has the student set the sensitivity at 1. Student has coach squeeze the cans and notes whether there's a read, or not. If there is a read, note size of read and leave the sensitivity at 1. If there's no read on the squeeze, the student still leaves the sensitivity at 1.
- 7. The student auditor does a new "pinch test" as in 2, 3, 4 and 5 above, noting the difference in needle response to the command "Recall that pinch" as compared to what it was in Step 5 at the correct sensitivity setting. There may be no read at all and the student should notice that.
- 8. Coach now has student set the sensitivity at 32, and coach squeezes the cans.
- 9. Student does the pinch test again and notes the reaction of the needle to his command "Recall that pinch."
- 10. Coach has the student then set the sensitivity correctly for 1/3 of a dial drop on a correct can squeeze and does the pinch test again.
- 11. The student should observe from these pinch tests that an accurate sensitivity setting determined from a correct can squeeze gives a readable and workable meter and that an incorrect sensitivity setting gives an unreadable and unworkable meter. If he does not see this clearly, then the coach would have the student redo steps 7 through 10 until the student sees why the sensitivity must be set for 1/3 of a dial drop determined by a correct can squeeze.

Flunks are given for failing to note what the needle did and size of read in response to student telling coach to recall the pinch and for errors in setting sensitivity accurately and getting a correct can squeeze when called for in the drill.

HISTORY: Developed as a training drill by L. Ron Hubbard at Saint Hill in December, 1963 and revised by L. Ron Hubbard in February, 1979.

L. RON HUBBARD Founder

LRH:clb/dr.jk Copyright © 1979 by L. Ron Hubbard ALL RIGHTS RESERVED

HUBBARD COMMUNICATIONS OFFICE Saint Hill Manor, East Grinstead, Sussex

HCO BULLETIN OF 9 FEBRUARY 1979

Remimeo

(Also issued as HCO PL 9 Feb 79. Issue II. same title.)

HOW TO DEFEAT VERBAL TECH

- 1. If it isn't written it isn't true.
- 2. If it's written, read it.
- 3. If you can't understand it, clarify it.
- 4. If you can't clarify it, clear the Mis-Us.
- 5. If the Mis-Us won't clear, query it.
- 6. Get it validated as a written order.
- 7. Force others to read it.

IF IT CAN'T BE RUN THROUGH AS ABOVE IT'S FALSE!

L. RON HUBBARD Founder

LRH:dg.kc.ch.cib Copyright © 1979 by L. Ron Hubbard ALL RIGHTS RESERVED

HCO BULLETIN OF 15 FEBRUARY 1979

Remimeo Tech Qual

HCO

(Also issued as HCO PL 15 Feb 79, same title.)

VERBAL TECH: PENALTIES

(Ref: HCOB/HCO PL 9 Feb 79. HOW TO DEFEAT VERBAL TECH)

ANY PERSON FOUND TO BE USING VERBAL TECH SHALL BE SUBJECT TO A COURT OF ETHICS.

THE CHARGES ARE: GIVING OUT DATA WHICH IS CONTRARY TO HCO BULLETINS OR POLICY LETTERS, OR OBSTRUCTING THEIR USE OR APPLICATION, CORRUPTING THEIR INTENT, ALTERING THEIR CONTENT IN ANY WAY, INTERPRETING THEM VERBALLY OR OTHERWISE FOR ANOTHER, OR PRETENDING TO QUOTE THEM WITHOUT SHOWING THE ACTUAL ISSUE.

ANY ONE OF THESE CATEGORIES CONSTITUTES VERBAL TECH AND IS ACTIONABLE PER THE ABOVE.

L. RON HUBBARD Founder

LRH: jk Copyright © 1979 by L. Ron Hubbard ALL RIGHTS RESERVED

HCO POLICY LETTER OF 21 FEBRUARY 1979 CORRECTED & REISSUED 26 APRIL 1979 CORRECTED & REISSUED 6 MAY 1979

Remimeo Tech Qual

(Corrections in this type style)

All Auditors

E-Meter Checksheets

E-METER ESSENTIALS ERRATA SHEET

The following corrections are to be made in *E-METER ESSENTIALS*:

RE: THE TONE ARM:

Page 9 Section 10:

Delete: "no matter what the preclear says."

Add: "until the EP of that process is reached."

The whole section now reads: "If the Tone Arm shows motion, continue the process, until the EP of that process is reached."

Page 10. Section 12:

Delete: "is a breach of the Auditor's Code Clause 13. Also to continue a process that is producing no Tone Arm motion is a breach of the same Clause."

Add: "will leave the pc with By-Passed Charge. The process should be continued to the EP of that process."

The whole section now reads: "To change a process while the Tone Arm shows good motion will leave the pc with By-Passed Charge. The process should be continued to the EP of that process."

RE: THE SENSITIVITY KNOB:

Page 13, Section 5:

Delete: "Have the preclear hold the electrodes comfortably in his hands. Have him tighten his hands and then relax them, still holding the cans. The needle should drop exactly one-third of a dial. Adjust the sensitivity knob by asking the preclear to squeeze the cans again and observing the needle fall."

The whole section is substituted with the following: "The exact setting of the sensitivity knob is done as follows: Have the preclear hold the electrodes (cans) in his hands with the cans in contact with the cups of his palms and all his fingers and both thumbs in a comfortable grip. Set the sensitivity at 5 and adjust the position of the needle to set. Have the preclear squeeze the cans with an even gradual pressure, not a sudden hard squeeze. Watch the distance the needle drops. If the distance the needle fell is less than one-third of a dial drop, raise the sensitivity some and get another can squeeze, continuing this procedure till you've got the sensitivity setting that gives you one third dial drop on the can squeeze. If the can squeeze gave you more than one-third dial drop at Sens. 5, lower the sensitivity setting a bit, test

another can squeeze, continuing this procedure till you get one-third of a dial drop.

In other words, keep adjusting your sensitivity lower or higher according to whether the drop is more or less than one-third of a dial drop, until you get the correct sensitivity setting."

Page 13. Section 7:

Delete: "Adjust the knob to a still needle that will yet move on needed responses . "

Add: "Adjust the sensitivity knob to get a third of a dial drop on the can squeeze, or as close to that as you can."

The whole section now reads: "In short, adjust the sensitivity knob to get a third of a dial drop on the can squeeze, or as close to that as you can."

RE: THE NEEDLE:

Page 14. Section 4:

Delete: "A fall always happens with rapidity, within a second or two."

Add: "A fall always happens at the exact end of the question asked."

The whole section now reads: "A falling needle (3) makes a dip to the right as you face the meter. A fall may consist of half a division (about one-eighth of an inch) or may consist of fifteen dials (the whole meter face dropped fifteen times). It is still a fall. A fall always happens at the exact end of the question asked. It is also called a drop, a dip and a register. It denotes that a disagreement with life on which the preclear has greater or lesser reality has met the question asked."

Page 15. Section 9:

Delete: "upon the question being asked. A fall can be in two stages or more providing they take place within a second or two after the question."

Add: "at the end of the last word of the question asked."

The whole section now reads: "A fall follows at once at the end of the last word of the question asked."

RE: CHANGE OF CHARACTERISTIC:

Page 15. Section 17:

Delete: "we must assume that that is it and we use it."

Add: "it <u>can</u> be further explored with the suppress and invalidate buttons to see if it develops into a sF, F. or BD, which then can be used."

The whole section now reads: "Change of characteristic occurs when we hit on something in the preclear's bank. It occurs only when and each time that we ask that exact question. As the question or item alone changes the needle pattern, it can be further explored with the suppress and invalidate buttons to see if it develops into a sF, F. or BD, which then can be used."

Page 15. Section 18:

Delete: "usually".

Add: "may".

The whole section now reads: "A question that stops a rising needle is a change of characteristic question and like a fall means we have struck something. Further exploration may develop it into a fall."

Page 16. Section 21:

Delete: "within one tenth to one half of a second after you have asked a question of the preclear."

Add: "An instant read is defined as that reaction of the needle which occurs at the precise end of any major thought voiced by the auditor."

The whole section now reads: "It is not much used but must be known as it may have to be used sooner or later when we can't get falls.

"The only needle reactions in which you should be interested are those which occur INSTANTLY. An instant read is defined as that reaction of the needle which occurs at the precise end of any major thought voiced by the auditor."

RE: ROCK SLAMS:

Page 17, Section 35, ROCK SLAM (7):

Delete: "This originally meant (and still does) that you are on the rock chain."

Add: "A Rock Slam means a hidden Evil Intention on the subject or question under discussion or auditing."

The whole section now reads: "In assessing or running you occasionally get a Rock Slam. A Rock Slam means a hidden Evil Intention on the subject or question under discussion or auditing."

Page 17, Section 36:

Delete: "A Rock Slam is a crazy, irregular, unequal, jerky motion of the needle, narrow as one inch or as wide as three inches happening several times a second. The needle 'goes crazy', slamming back and forth, narrowly, widely, over on the left, over on the right, in a mad war dance or as if it were frantically trying to escape. It means <u>hot terminal</u> or <u>hot</u> anything in an assessment and takes precedence over a fall."

The entire section is replaced with: "A Rock Slam is a crazy, irregular, left-right slashing motion of the needle. It repeats left and right slashes unevenly and savagely, faster than the eye easily follows. The needle is frantic. The width of a Rock Slam (R/S) depends largely on sensitivity setting. It goes from one-fourth inch to whole dial. But it slams back and forth. It means hot item in an assessment and takes precedence over a fall or it means that you have left rings on the pc's hands or have a loose connection in the leads or meter. If the latter two items verify as not present you are looking at a Rock Slam in the pc."

RE: FREE NEEDLES:

Page 17, Section 41:

Delete: "It means an idle, uninfluenced motion, no matter what you say about the goal or terminal. It isn't just null, it's uninfluenced by anything (except body reactions)."

The entire section is replaced by: "It means the same as a Floating Needle, which is a rhythmic sweep of the dial at a slow, even pace of the needle, back and forth, back and forth, without change in the width of the swing except perhaps to widen as the pc gets off the last small bits of charge. Note that it can get so wide that you have to shift the Tone Arm back and forth, back and forth, to keep the needle on the dial in which case you have a floating tone arm."

Page 18 Section 44:

Delete: "It doesn't happen until a person is well above release, so don't worry about it until you see it."

The whole section is replaced with: "It can occur after a cognition, blowdown of the Tone Arm, at a release point, or on the erasure of a Dianetic chain."

Page 18. Section 46:

Delete: "A Free Needle means, when it's used as a term, 'The preclear is getting awful close to clear."

The whole section is replaced with: "A Free Needle or Floating Needle is one of the parts of the End Phenomena for any process or action."

RE: SECURITY CHECKING:

Page 21. Section 3:

Delete: "(b) it's in a past life and he doesn't consciously know about it (since the meter precedes preclear consciousness)."

The entire line is replaced with: "(b) there's an earlier similar overt or withhold."

Page 22. Section 5:

Delete: "In the case of a past life possibility you add, 'In this lifetime' to your security question. As you repeat that, if the misdeed <u>was</u> in a past life, the fall will vanish."

The whole section is replaced with: "In the case of (b) when there's an earlier similar overt or withhold, you must ask for it and get it."

Page 22. Section 7:

Delete: "always (as in all Rudiments) ask the question <u>again</u> as this might not be all of it."

Add: "you get all the data and handle it earlier similar withhold as necessary to an F/N."

The whole section now reads: "If the preclear tells you a withhold, you get all the data and handle it earlier similar withhold as necessary to an F/N."

Page 22. Section 9:

Delete: "On a security check sheet, follow up every change of characteristic before you go on."

Add: "On a security check, follow up every change of characteristic, <u>if it is</u> instant, before you go on."

The whole section now reads: "On a security check, follow up every change of characteristic, <u>if it is instant</u>, before you go on. Change of characteristic, if it amounts to anything, will develop into a fall."

Page 22, Section 10:

Delete. "(or it's a past life)".

Add: "or there's an earlier similar overt or withhold"

The whole section now reads: "If the preclear hasn't told all or there's an earlier similar overt or withhold, the meter won't clear."

Page 22, Section 14:

No deletions.

Add: "except when it's a false read which can be checked for."

The whole section now reads: "Grim experience of a decade has taught me that it's (a) or (b) and never 'I moved the needle myself' or 'I feel nervous just generally'. The E-Meter is right even when it seems to make the preclear wrong, except when it's a false read which can be checked for."

RE: METER FRAILTIES:

Page 25, Section 7:

Delete: "if that doesn't stop it, squirt some lighter fluid into the Tone Arm 'bearing' from the meter face side."

Add: "including the Mark V until February 1979".

The entire section now reads: "One exception: The British and American Hubbard Electrometer early models including the Mark V until February 1979 had a 'carbon pot' which is to say the Tone Arm was in 'pure carbon bearings', if you could call it that. A speck of dust can get in the 'pot' and cause the needle to rock slam whether connected to the preclear or not. Pull the lead wire jack (disconnecting cans) and if the slam continues, it's the 'pot' that's wrong. Work the Tone Arm vigorously for a short while. If that doesn't stop it, turn it in to be repaired. Later models of the British and American Hubbard Electrometer have 'wire wound pots' and this doesn't happen."

L. RON HUBBARD Founder

LRH:jk Copyright © 1979 by L. Ron Hubbard ALL RIGHTS RESERVED

HCO POLICY LETTER OF 22 FEBRUARY 1979

Remimeo TR Course Checksheet Tech Qual

ERRATA-P.A.B. No. 147

P.A.B. No. 147, as it appears in Technical Volume III, page 335, contains a typo to be corrected as follows:

In the first paragraph, 3rd line, delete the word "curve" and insert the word "career."

The correct sentence reads:

"And if an auditor doesn't successfully pass the Communication Course, then to the end of any career he has as an auditor, there will be something wrong with his auditing."

L. RON HUBBARD Founder

LRH:dr Copyright © 1979 by L. Ron Hubbard ALL RIGHTS RESERVED

GROUP AUDITOR'S HANDBOOK

by **L. Ron Hubbard**Published March 1979

Group Auditing was first introduced to the public view by L. Ron Hubbard in 1952. Continuous research and development of Dianetics and Scientology by L. Ron Hubbard since that time, has consistently improved the results which may be expected from Group Auditing.

The first publications on the subject of Group Auditing were released in 1954; *Scientology: Group Auditor's Handbook* and *Scientology: Group Auditor's Handbook Volume Two.*

March 1979 saw the publication of a new edition of that first two-volume set—revised to bring it up-to-date and aligned with the tremendous technical developments which have occurred in Scientology since 1954.

The Group Auditor's Handbook is a precise manual of definite and proven procedure. In the hands of an alert Group Auditor it can be a means of initiating immediately the first strong steps toward the goals of better conditions and freedom for mankind, for these sessions are applicable to all kinds of groups: mixed groups, congregations, businessmen and women, industrial employees, sports and military units, disabled soldiers and handicapped persons, governmental groups, and criminals now in institutions.

Today, by Group Auditing, excellent results in improved individual ability, awareness and spiritual well-being can be achieved for the many. This offers a great hope for the future of humanity. Wherever and whenever people get together you will find an exciting opportunity to use these books.

144 pages in Volume One, 136 pages in Volume Two, soft cover, with ten sessions in each volume including instructions and appendices giving remedies and codes. Available from your nearest Scientology Organization or Mission, or direct from the publishers: Church of Scientology Publications Organization U.S., 4833 Fountain Ave., East Annex, Los Angeles, California 90029, U.S.A.: or Scientology Publications Organization, Store Kongensgade 55, 1264 Copenhagen K, Denmark.

HCO BULLETIN OF 4 MARCH 1979R REVISED 30 DECEMBER 1979

Remimeo

(Revisions in this type style)

Art Serves 6

ART IN ITS BASICS

Every separate sector of artistic creations has its own basic rules. Such areas include writing, painting, lighting, camera work, costumes, sets, marketing, recording, mixing—every contributory sector to a final art offering.

Each one of these areas has basic stable data which govern it. They are contained in the textbooks on these subjects.

These are the rules—the stable data, the senior data of each specialized activity.

We follow the rules because the rules give impact, effect and message. We don't follow the rules because we're told to, we follow the rules to get a product that is effective and brings about what we want brought about.

Anybody who thinks it's just an odd idea that you just follow the rules should get Short Form Product Clearing, because rules have everything to do with the value of the product.

Anybody can turn out amateur junk. Who looks at it? Who would look at it even if they were paid?

The distance between amateured junk and an effective product is accomplished by knowing and following the basic rules and using them expertly.

When you add to this dexterous handling of materials and equipment and then add some experience you have a professional.

When you add a dash of good sense and talent you have a knockout.

Be professional in whatever you do, the tale is told by the effectiveness of the product on its viewers and intended public.

So whatever your *specialty*, you have to sort out what the senior data are—the rules—and know them cold, so you don't even have to think about them and can think with them.

Did you ever realize that each one of these specialties has only a dozen or two rules?

A=A=A is the way most people handle data, some of these A's however, really have a thousand times the importance of other data.

If you know these and sort them out you have a chance of becoming a professional and if you have sorted them out and can think with them and have manual dexterity with materials and equipment any professional in that field will recognize you as a professional but far more important, your *specialty will* communicate.

If you disregard the above you'll be out of communication with your *specialty* not only *specialty* but every viewer including kids, whether they know the rules or not.

Be a professional in whatever you do.

L. RON HUBBARD Founder

Revisions assisted by Maggie Sibersky LRH Comps I/C

LRH:MS:jk.dr Copyright © 1979 by L. Ron Hubbard ALL RIGHTS RESERVED

HCO BULLETIN OF 5 MARCH 1979R REVISED 6 MARCH 1979

Remimeo
All Orgs
All Missions
C/Ses
Auditors
Ds of P
Tech
Quay
HCO
Ethics Officers

KOTs

(Revisions in this type style) (Ellipsis indicates deletion)

DIANETIC CLEAR FALSE DECLARES

Any org or mission staff declaring a *Dianetic* Clear "achieved in other practices" is subject to expulsion from the Church.

Technically, a very few thetans have never been anything but Clear. *These few didn't "go Clear" on anything; they have simply always been Clear*. When a natural Clear is found it should be so stated. To assign this condition to some other practice is a suppression of Dianetics *and Scientology*.

Anyone evaluating for or feeding a preclear data to persuade him to declare *Dianetic* Clear is also actionable....

Anyone suppressively validating squirrel practices or groups by stating they are producing Dianetic Clears is also actionable as above, as it is not possible. *It requires the exact application of Scientology and/or Dianetic technology to bring a preclear up to the state of Clear.*

Falsely declaring a person a *Dianetic* Clear who isn't, and failing to declare one who made it on Dianetics or the Clearing Course or *who has* always been Clear, are also actionable.

People don't go Clear in garbage eating or psychiatry—they perish. *Thus herding people into their hands by falsely validating them is suppressive.*

Any and all such false declares are canceled.

L. RON HUBBARD Founder

LRH:kjm Copyright © 1979 by L. Ron Hubbard ALL RIGHTS RESERVED

HCO BULLETIN OF 26 MARCH 1979RB REVISED 2 SEPTEMBER 1979

Remimeo

(Also issued as an HCO Policy Letter of same date, same title.)

(Revisions in this type style)

Esto Series 35RB

Word Clearing Series 60RB

Product Debug Series 7R

MISUNDERSTOOD WORDS AND CYCLES OF ACTION

MISUNDERSTOOD WORDS AND NO PRODUCT

A misunderstood word can prevent a person from understanding the remainder of what is heard or written.

I have now discovered that: A MISUNDERSTOOD on any given subject CAN PREVENT THE COMPLETION OF A CYCLE OF ACTION related to that subject.

Therefore those people who don't complete cycles of action on certain subjects have a misunderstood word on them.

This then results in no-product situations.

Therefore when you are getting no product, look for the misunderstood word on the subject no matter how long and arduous it is. It's there. And when it's found the person can go on and complete a cycle of action and get a product.

CAUTION: Make sure the person actually does have an inability to complete a cycle of action *before you* get into handling him. You don't handle somebody who is completing cycles of action that result in production.

MISUNDERSTOODS AND PERCEPTION

Misunderstoods can also act as perception shut-offs. They can actually interrupt a person's perception.

It is quite astonishing that perceptions such as sight, sound and even touch can be shut off by Mis-U words.

This opens the door to the fact that people apparently do not see, hear, notice or handle outnesses when they have Mis-Us on them.

This also may open the door to people who have perceptic shut-offs, such as poor eyesight, deafness or other perception difficulties.

MISUNDERSTOODS AND COMPLEXITY

Misunderstoods lead to complexity. People who have Mis-Us in an area are inclined to develop vast complexities. They can generate confusions and complexities beyond belief.

People do this because, having misunderstoods, they do not confront and duplicate in the area and so get into a lot of think-think and unnecessary significance. Their ability to get things done in that area dwindles as a result. And at the bottom of all this is simply misunderstood words.

MISUNDERSTOODS AND TOTAL ORGANIZE

When you see an area that is organizing only, you know that area is loaded with misunderstoods.

When people have incomplete cycles due to Mis-Us they get bogged down into organization.

You can tell when people have Mis-Us—they are totally involved in organize, organize, organize. They don't know what they are doing.

There is a level below this—they have overts and withholds which prevent even organizing.

Below that level people are PTS.

Lacking a sense of organization actually lies below this. It is below the level of Mis-Us, overts and withholds and PTSness—and you'd have to go north through PTSness and overts and withholds to even get to the Mis-Us.

MISUNDERSTOODS AND NO ORGANIZE

There can also exist a condition where someone does not organize any corner of his area or work or organizations or lines. This manifests itself by irrational demands to only produce and to prevent any organization so that production can occur. At the bottom of this you are very likely to find misunderstood words, particularly on the purpose of the production or why one is producing. It is in this sector that you get overt products most frequently.

HANDLING

The exact procedure for handling these Mis-Us is given in HCOB 17 Jun 79 CRASHING MIS-Us: THE KEY TO COMPLETED CYCLES OF ACTION AND PRODUCTS. Crashing Mis-U finding is done as part of HCO PL 23 Aug 79 / DEBUG TECH. Additional data on the location of Crashing Mis-Us is found in HCOB 14 Aug 79 CRASHING MIS-Us, BLOCKS TO FINDING THEM and HCOB 16 Jul 79 THE "ELUSIVE" *MIS-U* OR CRASHING MIS-U.

With this knowledge we can now handle all the factors that prevent the completion of cycles of action and products.

L. RON HUBBARD Founder

LRH:gal.dr Copyright © 1979 by L. Ron Hubbard ALL RIGHTS RESERVED

HCO BULLETIN OF 15 APRIL 1979

Remimeo

Art HCOB 7

FINE ARTS VERSUS ILLUSTRATIONS

The division between fine arts and illustrations is that fine arts permit the viewer to contribute his own interpretations or originations to the scene whereas illustrations are "too literal" and give him the whole works.

To evoke an emotion in fine arts, the spectator must be invited to contribute part of the meaning.

In a poster, the viewer is most often intended to be clobbered.

In illustration, the viewer is intended to be informed.

A work of fine art can elicit quite different emotional contributions from one member of an audience to the next as he is left free to some degree to contribute meaning and emotion at his choice.

In fine arts, the viewer must supply something to make it complete.

Fine arts evoke some chord in the viewer's nature or past.

L. RON HUBBARD Founder

LRH:cb Copyright © 1979 by L. Ron Hubbard ALL RIGHTS RESERVED

HCO BULLETIN OF 30 APRIL 1979

All C/Ses NED Auditors Qual/Tech Staff HCO KOTs

C/S Series 106

AUDITING THE DIANETIC CLEAR

(Ref: HCOB 1 Dec 78 PROGRAMMING THE

DIANETIC CLEAR FOR HIS NEXT STEP

HCOB 8 Oct 70 C/S Series 20

PERSISTENT F/N

HCOB 19 Apr 72 C/S Series 77

"QUICKIE" DEFINED)

It has recently come to my attention that some auditors are delivering grades in outrageously short periods of time to Dianetic Clear pcs and only giving Quad Grades to the Dianetic Clear without making full use of the Expanded Grades. Such pcs are being denied the full gains of the grade processes due to Quickie Grades—out-tech.

From this point forward, anyone auditing a pc who is Dianetic Clear or Natural Clear, on the grades, must:

- 1) M9 and starrate HCOB 8 Oct 70 C/S Series 20 PERSISTENT F/N,
- 2) M9 and starrate HCOB 19 Apr 72 C/S Series 77 "QUICKIE" DEFINED and
- 3) Clay demo the consequences of Quickie Grades.

It is the responsibility of the C/S to see that the above checkouts occur without stopping or slowing delivery lines.

These actions will ensure that the Dianetic Clear has the opportunity to attain *all* the benefits of the grades. In addition to the immediate abilities gained from the grades being properly delivered, having his grades really IN will prevent the pre-OT from running into difficulties on the OT levels.

The grades are a very essential part of the Grade Chart and must not be delivered over a persistent F/N or skimped on in any way. Let's *Keep Scientology Working!*

L. RON HUBBARD Founder

LRH:jk Copyright © 1979 by L. Ron Hubbard ALL RIGHTS RESERVED

HCO BULLETIN OF 2 MAY 1979 Issue I

All AOs All St. Hills Cl IV Orgs

DIANETIC CLEAR SPECIAL INTENSIVE

(Refs: HCOB 24 Sep 78 CONFIDENTIAL, THE Iss IV STATE OF CLEAR HCOB 5 Mar 79R DIANETIC CLEAR FALSE **DECLARES HCOB 29 Nov 78** C/S Series 104 DIANETIC CLEAR ATTESTS HCOB 5 Dec 78 C/S Series 105 DIANETIC CLEAR ATTESTS ADDITIONAL DATA **HCOB 24 Sep 78** DIANETIC CLEAR Iss III HCOB 1 May 79 **INTERVIEW** HCO PL 1 May 79 DIANETIC CLEAR SPECIAL INTENSIVES HCOB 15 Nov 78 DATING AND LOCATING HCOB 2 May 79 DIANETIC CLEAR Iss II SPECIAL INTENSIVE ASSESSMENT LIST HCOB 3 May 79 DIANETIC CLEAR SPECIAL INTENSIVE,

With the boom in Dianetic Clears it became necessary that a procedure be developed so that the state of Clear would be safeguarded and so that those who did achieve Dianetic Clear could get it properly acknowledged and attain *a full* resurgence of the state.

C/S AND AUDITOR REQUIREMENTS)

The Dianetic Clear Special Intensive is designed to sort out and handle the following situations:

1. When an item stating the pc has gone Dianetic Clear has read on a C/S 53, GF, L3RF, End of Endless Drug Rundown List or Int RD Correction List or any other correction list, and the read has been confirmed (i.e. it is not a false or protest read or read on assertion).

Such a read is only two-way commed to F/N, and is not Date/Located or otherwise handled at this point. The person is signed up for a Dianetic Clear Special Intensive, during which he will get the state of Clear fully polished up and rehabilitated.

- 2. When an individual thinks he is or might be Dianetic Clear.
- 3. When a person has attested to Dianetic Clear and has not had a formal auditing session to establish it, but has only had a mere D of P interview.

(Trying to audit or rehab in an interview is out-tech, a misuse of D of P interviews, and doesn't verify or rehabilitate the state.)

4. Where there has been some attempt made to rehab the state of Dianetic Clear on

an individual without use of this intensive, which didn't reach the correct end phenomena, or where the person wasn't doing well after the rehab.

(NOTE: The Dianetic Clear Special Intensive is not given to a non-Dianetic Clear in order to audit him up to that state. Its use is for verification and rehabbing of the state of Dianetic Clear, per the above.)

PURCHASE OF AUDITING

If the person is in the middle of an intensive and goes Clear, or it is discovered that he has gone Clear in past auditing, the remaining hours of the intensive may be applied to the Dianetic Clear Special Intensive, provided there is a minimum of 5 hours remaining. If there is less than five hours remaining, then he would need to purchase a minimum of 5 hours for the Dianetic Clear Special Intensive.

This issue gives the exact procedure to follow to handle each of the above situations standardly in an auditing session.

With HCO PL 1 May 79, DIANETIC CLEAR SPECIAL INTENSIVES, we have established the standard lines and policy concerning Dianetic Clear checks and rehabilitation. The state of Dianetic Clear is not to be checked, verified or rehabbed in a D of P interview or any other type of interview. Such actions are done only in the Dianetic Clear Special Intensive.

This intensive is used to:

- a) Establish with no eval or inval in the procedure whether the person has actually achieved the state or not;
- b) Ensure that the person who has made it attains a FULL resurgence of the state:
- c) Establish for the person who has not yet made Dianetic Clear that he hasn't. get any win he has achieved acknowledged, and get him programmed and onto his next auditing to get him further toward achieving the state of Clear;
- d) If he thinks this intensive is going to make him Dianetic Clear, it establishes him on his proper rundown and gets him that much closer to Clear.

FES AND FOLDER STUDY

Immediately after the intensive is purchased, and before the intensive is begun the first action is a full FES of the pc's folders so that the C/S has an accurate estimation of the case in general as well as data on any originations or actions taken on the subject of Dianetic Clear. This FES must include examining the person's past auditing on the subject of Int and L&N lists, because if either of these are out you cannot audit anything else until these are handled.

ALTERNATIVE CHOICES

As the FES and folder study may reveal out-Int, out-L&N lists, or past rough auditing needing repair, you would not then be able to proceed with the Dianetic Clear Special Intensive until out-Int, out-L&N lists or rough auditing were repaired.

During the Dianetic Clear Special Intensive you may find that the person has no interest in the questions, that he is there to become Clear and didn't go Clear in past auditing. You may encounter crashing misunderstood words on the subject of Clear or auditing.

This gives a choice between:

a) If Int or L&N lists are out or the person has had rough auditing, sign him up for and deliver the End of Endless Int Repair Rundown, L&N list repair, or a C/S 53 to F/Ning list. (These are sold by 12t/2 hour intensives, and he would need these actions done anyway before he could proceed up the Bridge.)

NOTE: IF HE HAS GONE DIANETIC CLEAR AND YOU HAVE TO HANDLE INT, LISTS, OR REPAIR PAST AUDITING BEFORE DOING THE DIANETIC CLEAR SPECIAL INTENSIVE, YOU MUST INDICATE THAT HE HAS GONE DIANETIC CLEAR AND THAT THIS HAS NOT YET BEEN PATCHED UP. THIS INDICATION IS MADE BEFORE STARTING TO HANDLE INT, LISTS OR REPAIR.

- b) If there is no evidence of out-Int or out-L&N lists, proceed with the Dianetic Clear Special Intensive.
- c) If during the Dianetic Clear Special Intensive you find that he has no interest and didn't go Clear in past auditing, you would bridge him over to his next auditing step. Don't make him wrong for having bought the Dianetic Clear Special Intensive. but see that he gets onto a proper program and gets that much closer to Clear in the 5 hours.

The correct program is determined by the C/S and would probably be Word Clearing, Objective Processes, or NED (New Era Dianetics). At the end of this 5 hours he would be sent to the Registrar to get further intensives needed to complete.

THE PROCEDURE

Each step of the intensive is carried out in a formal auditing session (*never* in an interview).

STEP I: TWO- WAY COMM

Each of the following questions are taken up with the pc with good two-way communication.

It is important that all reads, tone arm action with length of reads and BDs and needle behaviour are noted clearly in the worksheets.

If the pc shows no interest in the questions, or in Dianetic Clear, don't push him to answer or let him run on an unreading question. Instead clear any misunderstood word or words on the subject of Clear, and end off to get the folder to the C/S to handle per choice c) above under Alternative Choices. This way he will at least get further toward Clear within the 5 hours and it makes him right for having got the auditing.

A typical C/S for Step 1 of the Dianetic Clear Intensive would read as follows:

- A. Give the pc an R-Factor on what you are going to be doing in this session.
- B. Fly each rud.
- 1. When do you feel you went Dianetic Clear?
- 1A. (If pc doesn't feel he did go Dianetic Clear and is not interested, ask him "Tell me what you would like to accomplish in auditing?" Take this to F/N and end off for a new C/S.)
- 2. What happened at that time?
- 3. Is there anything else that occurred that made you feel you went Dianetic Clear?

- 4. How were you running Dianetics before the point you feel you went Dianetic Clear?
- 5. How were you running Dianetics after the point you feel you went Dianetic Clear?
- 6. Did you experience life differently after the point you feel you went Dianetic Clear and since that time? If so, tell me about it.
- 7. Has there been any invalidation of your originations regarding Dianetic Clear? (If so, get who and what was said.)
- 8. Has anyone evaluated for you on the subject of Dianetic Clear? (If so, get who and what was said.)
- 8A. (If it turns out that someone suggested that he was Dianetic Clear, or tried to feed him the EP or cognition, take the evaluation or suggestion earlier similar to F/N, and end off for a new C/S.)
- 9. Did you experience any other changes not already mentioned in this session, that you connect with the state of being Clear?
- 10. Has anyone discussed the subject of Dianetic Clear with you? (If so, get details and pull strings to ensure there has been no feeding of cognitions.)
- 11. Have you always been Clear?
- 12. Is there anything else you would like to say regarding being Dianetic Clear that hasn't already been covered here?

The C/S may add questions of his own to the above at his discretion but these must not be evaluative nor invalidative.

When you have full data on each of the two-way comm questions, end the session and send the folder to the C/S. The auditor should include in his proposed C/S a recommendation as to whether Step II or III should be done as the next action.

STEP II: CONDITIONAL: DATE/LOCATE

The C/S would ONLY order Step II at this point after full review of data obtained in Step I, and under the following conditions:

- a) It has been verified unquestionably in Step I that the pc had attained the state of Dianetic Clear.
- b) The pc must have given the proper evidences of having gone Clear.
- c) Pc is F/Ning with VGIs.
- d) By content of the session and pc indicators there is no bypassed charge concerning the state of Dianetic Clear to be handled.

It will be in rare instances that Step II is done at this point in the intensive. Ordinarily Date/Locate is done as the last action following the Dianetic Clear Intensive Assessment List. It is included here as a conditional step for the pc who is manifesting all of the above indicators following Step I.

Step II consists of:

1. DATE/LOCATE the point the pc went Dianetic Clear, using the full and exact procedure given in HCOB 15 Nov 78, DATING AND LOCATING.

- 2. When the point the pc went Dianetic Clear has been correctly dated and located, the folder is sent to the C/S.
- 3. If Date/Locate has been correctly done, the pc has stated the Clear cognition in some wording, has a floating, floppy needle and floating TA, with VVVGIs, the C/S may send the pc to attest to the state of Dianetic Clear.

If all of the above indicators (a thru d) are not in or if it appears the pc has any bypassed charge to be handled, the C/S would not order Step II at this point but would order Step III, the Dianetic Clear Special Intensive Assessment List be done.

STEP III: THE DIANETIC CLEAR SPECIAL INTENSIVE ASSESSMENT LIST (Ref: HCOB 2 May 79 Iss II, THE DIANETIC CLEAR SPECIAL INTENSIVE ASSESSMENT LIST.)

- 1. Assess the Dianetic Clear Special Intensive Assessment List by Method 3, and handle each reading item per list instructions.
- 2. When each reading item has been handled, with pc F/Ning and VGIs, the Date/Locate step (No. 49) is taken to completion, and folder is sent to the C/S.
- 3. If the assessment list, including the Date/Locate step, has been correctly done, the pc has stated the Clear cognition in some wording, has a floating, floppy needle and floating TA with VVGIs, the C/S may send the pc to attest to the state of Dianetic Clear.

END PHENOMENA

The end phenomena of the Dianetic Clear Special Intensive is A FULL RESUR-GENCE OF THE STATE OF DIANETIC CLEAR, for the person who has achieved Dianetic Clear.

STEP IV: CONDITIONAL: FOR THE PERSON WHO HASN'T YET ATTAINED DIANETIC CLEAR.

On one of the above steps of the intensive, it may become obvious that the person hasn't yet attained Dianetic Clear.

Once this has been adjudicated by the C/S, the following step is done. (If the pc still has any hours remaining from the 5-hour intensive, they would be used for this C/S as it is still part of the intensive. As more hours are needed they would of course have to be purchased.)

1) Give the pc the R-Factor that he hasn't attained the state of Dianetic Clear at this point and that he is being programmed so as not to be denied any of the gains on the Grade Chart, as in this way he will be adequately prepared to do Advance Course levels. The C/S then programs the case so that this can occur and the pc is informed he should continue with his auditing program. (If he had already been allowed to attest earlier, that the person handling the attest cycle didn't have all the data at that time .)

If there is any upset on this indication, go to step 2; if no upset, go to step 3.

- 2) Assess a GF M5 to locate and handle the remaining charge. (A C/S 53 may be assessed if more appropriate.)
- 3) With pc VGIs in, find out if there is some valid win or gain of ability that he has achieved. There will usually be one, so get it and give him a good acknowledgement.
- 4) Send the folder to the C/S for adjudication. Unless other actions are necessary, C/S will have the pc sent to Qual to attest to his win and completion of the Dianetic Clear Special Intensive.

The end result of Step IV should be a person who feels good about the gains he has made and who is eager to continue up the Bridge.

D/L CAUTION

It has been found that a pc who has gone Dianetic Clear, and who then receives a messed up D/L of the point, may become uncertain as to when he actually did achieve this state. At this point the pc may feel that he didn't go Dianetic Clear after all. He may also be a Natural Clear, in which case there would not be any point to Date/Locate.

(NOTE: A messed up Date/Locate would be handled per HCOB 15 Nov 78, DATING AND LOCATING.)

AUDITORS AND C/SES TAKE NOTE

The questions in the above sessions indicate what kind of questions should be asked to verify the state of Dianetic Clear or Natural Clear. There may be other questions the C/S may ask in addition to these. Bear in mind that you may often be dealing with untrained pcs who don't know quite what is being looked for. An excellent comm cycle is essential in these sessions, and very smooth TR 3 and TR 4 are needed to really get your questions answered and clarified as necessary. Otherwise you may lose people who have actually made it. On the other hand, the questions are geared to find out what actually did occur and not to evaluate or lead a person into a premature attestation.

You MUST NOT EVALUATE for a pc by asking questions that ask him to describe his current case state in relation to his bank or mental image pictures, or asking him what his abilities are in relation to his mental image pictures. The rule here is not to evaluate at all as it will only lead you and the pc into trouble.

A SMOOTH LINE

So, now you have it clearly stated. We can now get pcs through these verification cycles smoothly. An important point here is that whatever the outcome of the DIANETIC CLEAR SPECIAL INTENSIVE, each individual should continue right along and not get parked somewhere on the Bridge. There is a lot of progress to be made and with this intensive, many more people will be enjoying the upper levels sooner.

So, get to it! This planet needs more OTs, NOW!

L. RON HUBBARD Founder

LRH :jk Copyright © 1979 by L. Ron Hubbard ALL RIGHTS RESERVED

HCO BULLETIN OF 2 MAY 1979 Issue II

All AOs All St. Hills Cl IV Orgs

DIANETIC CLEAR SPECIAL INTENSIVE ASSESSMENT LIST

(Ref HCO PL 1 May 79 DIANETIC CLEAR SPECIAL INTENSIVES HCOB 2 May 79 DIANETIC CLEAR SPECIAL INTENSIVE HCOB 3 May 79 DIANETIC CLEAR SPECIAL INTENSIVE C/S AND AUDITOR REQUIREMENTS)

IMPORTANT:

THIS LIST MAY ONLY BE DONE AS PART OF THE DIANETIC CLEAR SPECIAL INTENSIVE AND MAY ONLY BE USED BY A FULLY QUALIFIED AUDITOR WHO HAS MET *ALL* REQUIREMENTS STATED IN HCOB 3 MAY 79 DIANETIC CLEAR SPECIAL INTENSIVE—C/S AND AUDITOR REQUIREMENTS.

This assessment list is the list which is assessed as Step III of the Dianetic Clear Special Intensive. It will sort out and handle any bypassed charge which would prevent a resurgence of the state of Clear. This list is only to be assessed when the C/S has ordered the auditor to do so.

It is to be assessed M3 and may be reassessed as needed. If an item is seen to read but is met with the pc groping, puzzling, or frowning, check False and then Protest if necessary. Don't let him stew in a baffled state on a question as he can easily go into inval at this point.

The end phenomena of the Dianetic Clear Special Intensive Assessment List is a full resurgence of the state of Clear with the accompanying meter phenomena. (Ref: HCOB 5 Dec 78 C/S Series 105 DIANETIC CLEAR ATTESTS—ADDITIONAL DATA). The session must *be ended off* when that occurs. No "say or ask." Just a good ack and an "End of Session." This can happen before getting to item No. 49.

When all reading lines on this list have been handled to F/N. the auditor would then Date/Locate the point per item 49 (if the Clear cog has been originated).

On occasion, it may show up that the person didn't actually make it. When this happens or is suspected. send the folder to the C/S upon completing the item you're working on. Refer to HCOB 2 May 79 Iss I DIANETIC CLEAR SPECIAL INTENSIVE for the handling should the C/S confirm that this is the case.

1)	Assess the following:		
	A)	INTERIORIZED INTO SOMETHING?	
	B)	GO IN?	
	C)	WENT IN?	
	D)	PUT IN?	
	E)	WANT TO GO IN?	

	F)	CAN'T GET IN?	
	G)	KICKED OUT OF SPACES?	
	H)	CAN'T GO IN?	
	I)	TRAPPED?	
	J)	FORCED IN?	
	K)	PULLED IN?	
	L)	PUSHED IN?	
	read,	ou get a valid read on any of the above, and it is not a false read, end off for a new C/S, as if Int is out you must handle it before a auditing action. Ref: HCOB 24 Sep 78RA, Int Series 4RA, THE DLESS INT REPAIR RUNDOWN.)	doing any
2)		HERE A LIST ERROR? BRA and handle)	
3)		YE YOU BEEN GIVEN A WRONG ITEM? BRA and handle)	
4)		VE YOU BEEN GIVEN A WRONG INDICATION? BRA and handle)	
5)		HERE AN OUT-LIST? BRA and handle)	
6)		YOU HAVE AN ARC BREAK? Idle the ARC break E/S to F/N)	
7)		YOU UPSET? Idle the ARC break E/S to F/N)	
8)		YOU HAVE A PROBLEM? E/S to F/N)	
9)		YOU WITHHOLDING ANYTHING? withhold system E/S to F/N)	
10)		HERE SOME SORT OF WITHHOLD? withhold system E/S to F/N)	
11)		YE YOU COMMITTED ANY OVERTS? what it is E/S to F/N)	
12)	BRE	SARDING DIANETIC CLEAR, DO YOU HAVE AN ARC AK? Idle the ARC break E/S to F/N)	
13)		ARDING DIANETIC CLEAR, ARE YOU UPSET? what upset is and handle the ARC break)	
14)	PRO	ARDING DIANETIC CLEAR, DO YOU HAVE A BLEM? E/S to F/N)	

15)	REGARDING DIANETIC CLEAR, ARE YOU WITHHOLDING ANYTHING? (Use withhold system E/S to F/N)	
16)	HAVE YOU BEEN AUDITED OVER OUT-RUDIMENTS? (Standard handling of the out-rud(s) E/S to F/N)	
17)	HAVE YOU BEEN INTERVIEWED OVER OUT-RUDIMENTS? (Standard handling of the out-rud(s) E/S to F/N)	
18)	HAVE YOU BEEN AUDITED ON ENGRAMS AFTER GOING CLEAR? (Indicate and do L3RF INDICATING READING ITEMS ONLY—DO NOT RUN ANY DIANETICS)	
19)	HAVE YOU HAD TROUBLE WITH DIANETICS? (Indicate and do L3RF INDICATING READING ITEMS ONLY—DO NOT RUN ANY DIANETICS)	
20)	HAVE YOU HAD TROUBLE GOING EARLIER SIMILAR ON DIANETICS? (Indicate and do L3RF INDICATING READING ITEMS ONLY—DO NOT RUN ANY DIANETICS)	
21)	DO YOU HAVE UNFLAT R3RA UNFLAT R3R? (L3RF and <i>INDICATE</i> —DO NOT RUN ANY DIANETICS)	
22)	HAVE YOU BEEN FORCED TO RUN DIANETICS? (L3RF and <i>INDICATE</i> —DO NOT RUN ANY DIANETICS)	
23)	WAS IT NOT YOUR INCIDENT? (Ind. E/S to F/N)	
24)	WERE YOU PUTTING THINGS THERE TO RUN? (Ind. 2 W C to F/N)	
25)	WERE YOU LOOKING FOR THINGS NOT THERE? (Ind. E/S to F/N)	
26)	WERE YOU PUTTING SOMETHING THERE WHERE THERE WAS NOTHING? (Ind. 2WC to F/N)	
27)	ARE YOU PROTESTING ANYTHING? (Itsa E/S to F/N)	
28)	DID YOU GO CLEAR FROM PAST-LIFE AUDITING? (Ind. to F/N and then DATE/LOCATE after remaining lines on this list have been F/Ned)	
29)	HAS THERE BEEN ANY INVALIDATION OF DIANETIC CLEAR? (2WC to F/N)	
30)	HAS THERE BEEN ANY INVALIDATION OF YOUR PREVIOUS AUDITING? (2WC to F/N)	
31)	HAVE YOU BEEN INVALIDATED?	

32)	HAVE YOU INVALIDATED THE FACT YOU WENT DIANETIC CLEAR? (2WC to F/N)	
33)	HAS ANYONE SUGGESTED TO YOU THAT YOU DIDN'T MAKE IT? (Itsa E/S to F/N)	
34)	HAS THERE BEEN ANY EVALUATION? (2WC to F/N)	
35)	HAS YOUR BEHAVIOR BEEN EVALUATED? (2WC to F/N)	
36)	REGARDING DIANETIC CLEAR, HAS THERE BEEN ANY EVALUATION? (2WC to F/N)	
37)	DO YOU FEEL SUPPRESSED? (2WC to F/N. C/S to program as needed for further PTS handling)	
38)	ARE YOU PTS? (Same handing as question 37)	
39)	IS SOMEONE OR SOMETHING HOSTILE TO YOU? (Same handing as question 37)	
40)	HAVE YOU BEEN PREVENTED FROM ATTESTING? (2WC to F/N. Get off any protest and/or out-rud)	
41)	REGARDING DIANETIC CLEAR, DO YOU FEEL YOU CAN'T BELIEVE IT? (2WC to F/N)	
42)	ARE YOU WAITING FOR A SPECIAL COGNITION? (2WC to F/N)	
43)	COULDN'T YOU UNDERSTAND WHAT WAS BEING DONE? (2WC to F/N)	
44)	HAVE YOU BEEN OVERREPAIRED? (Find out what and clean up any protest. Rehab to F/N or D/L. If it is Dianetics or Dianetic Clear, DATE/LOCATE ONLY and END OFF!)	
45)	IS THERE SOMETHING THAT SHOULD HAVE READ BUT HASN'T? (Get what and handle)	
46)	HAVE YOU ALWAYS BEEN CLEAR? (Indicate. Get off any invalidation. Do <i>not</i> attempt to do No. 49, Date/ Locate.)	
47)	ARE YOU PRETENDING TO BE CLEAR TO GET FREE SERVICE OR FOR STATUS? (Pull this as a W/H. Do <i>not</i> try to Date/Locate as he has not attained the state of Clear. He may have other W/Hs missed in auditing which need to be pulled. Such a person is probably PTS and should be C/Sed for a PTS interview and handling.)	

48) IS SOMETHING ELSE WRONG? (2WC to find what. Handle it if you can or return to C/S)

THE AUDITOR MAY REASSESS THIS LIST M3, ESPECIALLY IF HEAVILY CHARGED THE FIRST TIME THROUGH.

AFTER ALL READS ARE HANDLED AND THE PC IS VGIs, DO THIS STEP BUT ONLY IF THE CLEAR COG HAD ALREADY BEEN GIVEN.

(THIS IS *NOT* ASSESSED: IT IS *DONE*)

49) DATE/LOCATE THE POINT THE STATE OF DIANETIC CLEAR WAS ATTAINED.

(Ref: HCOB 15 Nov 78 DATING AND LOCATING for exact procedure)

L. RON HUBBARD Founder

LRH:jk Copyright © 1979 by L. Ron Hubbard ALL RIGHTS RESERVED

HCO BULLETIN OF 3 MAY 1979

All AOs All St. Hills Cl IV Orgs HCOs in Cl IV Orgs and above KOTs Qual Hats C/S Hats

IMPORTANT

DIANETIC CLEAR SPECIAL INTENSIVE C/S AND AUDITOR REQUIREMENTS

(Ref: HCO PL 1 May 79 DIANETIC CLEAR

SPECIAL INTENSIVES

HCOB 2 May 79 DIANETIC CLEAR Issue I SPECIAL INTENSIVE)

Due to the nature of the Dianetic Clear Special Intensive and the vital data in its accompanying issues, the following requirements must be fully met by every C/S and auditor delivering this intensive to any pc:

- 1. Must be Dianetic Clear, Clear or above.
- 2. Must not fall under any of the A-J categories covered in HCO PL 27 Oct 64, POLICIES ON PHYSICAL HEALING, INSANITY AND TROUBLESOME SOURCES.
- 3. Must be fully bonded by HCO of their org before given access to any confidential Dianetic Clear HCOBs.
- 4. Must have a valid permanent cert for the level of Cl IV or above in order to audit the Dianetic Clear Special Intensive.
- 5. Must have a valid permanent cert as a Cl IV or above C/S in order to C/S the Dianetic Clear Special Intensive.
- 6. Must Method 9 Word Clear and get a starrate checkout on this HCOB (HCOB 3 May 79 DIANETIC CLEAR SPECIAL INTENSIVE—C/S AND AUDITOR REQUIREMENTS). . .
 - 7. Must have full Qual OK to do two way comm.
- 8. Must Method 9 Word Clear and get a starrate checkout on HCOB 15 Nov 78 DATING AND LOCATING.
 - 9. Must clay demo the Date/Locate procedure.
- 10. Must Method 9 Word Clear and get a starrate checkout on the following HCOBs:
 - A) HCOB 24 Sep 78 Iss III DIANETIC CLEAR.
 - B) HCOB 24 Sep 78 Iss IV CONFIDENTIAL—THE STATE OF DIANETIC CLEAR.
 - C) HCOB 29 Nov 78 C/S Series 104 DIANETIC CLEAR ATTESTS.
 - D) HCOB 5 Dec 78 C/S Series 105 DIANETIC CLEAR ATTESTS—ADDITIONAL DATA.

- E) HCOB 5 Mar 79R DIANETIC CLEAR FALSE DECLARES.
- F) HCO PL 1 May 79 DIANETIC CLEAR SPECIAL INTENSIVES.
- G) HCOB 2 May 79 Iss I DIANETIC CLEAR SPECIAL INTENSIVE.
- H) HCOB 2 May 79 Iss II DIANETIC CLEAR SPECIAL INTENSIVE ASSESSMENT LIST.
- 11. Must fully drill each step of the Dianetic Clear Special Intensive (per HCOB 2 May 79 Iss I—DIANETIC CLEAR SPECIAL INTENSIVE).

L. RON HUBBARD Founder

LRH:jk Copyright © 1979 by L. Ron Hubbard ALL RIGHTS RESERVED

HCO BULLETIN OF 10 JUNE 1979

Remimeo

Art Series 8

A PROFESSIONAL

Ref: HCOB 4 March 1979 Art Series 6 ART IN ITS BASICS

A professional is somebody that can produce a high quality product. A professional is not an audience, and when he views things, he looks for what's good in them and neglects the poor, low-grade things. The reason he does this is so he has an ideal scene. Without an ideal scene, he just operates off technical data and produces, artwise, a low quality product and isn't a professional. Without an ideal scene, he can never get a preconception of the shot.

In viewing things that approach an ideal scene, the true professional works out how they did it and when presented with similar tasks of production, can bring off things which approach an ideal scene in his own work.

Another thing that separates a member of the audience from a professional is that the professional only thinks in terms of getting out an actual product. It never enters his head that he's just there for the ride or that being an "expert" is enough. A member of the audience has no faintest concept or idea of getting out a product.

A professional knows the rules of the game as a matter of course so that he can achieve in the upper strata above that, a high quality of art.

When a person simply looks at everything as to whether he "likes them" or "not likes them," he's just an audience and he's on the wrong side of the footlights.

This applies to a writer, a director, an actor, a cameraman, a makeup man, a propsman, a wardrobe man, a producer, an artist, any professional.

Without this viewpoint, he never accumulates ideal scenes, so how could he produce anything good? He never has a memory library to compare his own products to.

Be a professional.

L. RON HUBBARD Founder

LRH:gal Copyright © 1979 by L. Ron Hubbard ALL RIGHTS RESERVED

HCO BULLETIN OF 17 JUNE 1979

Remimeo Execs Estos Crse Sups All Staff

Word Clearing Series 61

Product Debug Series 3

URGENT—IMPORTANT

CRASHING MIS-Us: THE KEY TO COMPLETED CYCLES OF ACTION AND PRODUCTS

Ref: HCOB/PL 26 Mar 79R MISUNDERSTOOD WORDS AND

CYCLES OF ACTION

HCO PL 26 Jan 72 1 Admin Know-How Series 29

Exec Series 5

NOT DONES. HALF DONES AND

BACKLOGS

HCO PL DEBUG TECH (LRH ED 302 INT Rewritten)

THE STUDY TAPES

INCOMPLETE CYCLES

A cycle of action is the sequence that an action goes through, wherein the action is started, is continued for as long as is required and then is completed as planned.

To produce products one has to also have completed cycles of action. A completed cycle of action normally results in a product.

Where steps A-H of HCO PL DEBUG TECH (LRH ED 302 INT Rewritten) have been done to no avail, meaning products are not yet rolling out of the area, then the tech herein is to be used as step I of DEBUG TECH to get the area producing.

Just as a misunderstood word can prevent a person from understanding the remainder of what is heard or written, a misunderstood can prevent a cycle of action from completing.

This is extremely valuable data as it gives us *the* major reason people don't complete cycles of action. It is utterly amazing and magical. An area is plagued with not dones and half dones and no products resulting and one would swear that the reasons were infiltration, sabotage, evil intentions, you name it. But in the majority of cases it will be found that the above discovery is operating. The person has a Mis-U on a key word involved in the cycle of action.

The person usually doesn't realize he has a misunderstood. It is revelatory to him when he finds it so it isn't necessarily true that he will know. So he himself additionally has a number of wrong Whys and wrong reasons.

There is usually one principal misunderstood that is preventing the cycle of action from completing. This is called the "Crashing Mis-U."

APPLICATION

While finding Crashing Mis-Us is not a substitute for full Word Clearing and while it is also true that the person can be PTS and be engaged in creating problems, it is nevertheless uniformly true that a Crashing Misunderstood lies somewhere in the subject matter of the cycle of action which is not being completed.

The tech given in this HCOB can be used by anyone who has checked out on it and drilled it. The steps given here cover metered and nonmetered Crashing Mis-U finding. Using a Word Clearing meter will make the action faster and more accurate but it is not vital.

The whole action does not take long to do and will save hours of purple-faced desk pounding and frustrated attempts to get people to produce.

It is to be USED by execs, Supervisors, Cramming Officers, Estos, missionaires, etc., etc.—anyone who is responsible for seeing that products are gotten out.

Crashing Mis-U tech is used in debugging products. It comes as step I of HCO PL DEBUG TECH. If any of the earlier steps are out then you can find all the Crashing Mis-Us you like and still not get one single product.

THEORY

A cycle of action is a parallel to a cycle of understanding or a cycle of communication. The cycle of action is the physical universe expression of a cycle of communication. The cycle of communication occurs in the physical universe! A misunderstood interrupts not only the cycle of communication or understanding, but also interrupts the motion or action. That is the discovery. A person is trying to get the product of a finished house. He doesn't understand the word "plumbing." He may tell you that it is because of the price of materials, that nobody can dig in that kind of ground, that certain types of pipes aren't available, that he is having trouble with his wife—and his supervisors and bosses will tell you that he is just plain lazy, that he has been bribed not to, that he is a secret drinker maybe, and even less printable Whys. But when you get right down to it and use the Tech you find that he has a Crashing Mis-U on the word "plumbing." He thinks it is defined as "drilling holes." Mentally this interrupts his ability to think any thoughts through on the subject. His cycle of understanding is being interrupted by the Crashing Mis-U. This then has a parallel cycle, the cycle of action of trying to get the finished house. Thus for want of understanding of a word we get the actual physical inability to finish a cycle of action on a connected subject. I can assure you that ethics conditions, threat of suit, physical violence, none of these things are going to get anybody a finished house. Only when his Crashing Mis-U "plumbing" is found and properly handled are you going to get a finished house.

This tells you incidentally that the time track of shattered civilizations must have been strewn with these things. It doesn't only apply to a house, it applies to almost anything man has ever set out to produce. It would even apply to some general who suddenly won't finish a battle or a war. Amazingly you will discover that the Crashing Mis-U has probably been Man's single greatest barrier to actually creating and main taining a civilization. You have to work with the tech yourself to actually appreciate its depth and power.

CRASHING MIS-U FINDING

Where you have a person not getting products, not completing cycles of action despite attempts to debug per A-H of HCO PL DEBUG TECH, you have to get in there and find the Crashing Misunderstood. It will be directly on the subject. There are various approaches to doing this, starting very simply and getting more complex. You would start off using the simplest approach and then, if that didn't handle, you would go into a more thorough handling, and so forth.

PROCEDURE

- 1. It is apparent or it is reported that someone is failing to complete cycles and is not getting out his products.
- 2. Before even talking to him you inspect his area as regards products per HCO PL DEBUG TECH:

- A. You look for what products have been gotten out in the past.
- B. You look for products that are there completed.
- C. You look for products that can be attained in the immediate future.
- D. You look for value of products as compared to overall cost of production.
- E. You look for overt products or cycles where products continuously have to be redone, resulting in no or few products.

This requires a bit of homework.

- 3. *CONDITIONAL:* If your inspection finds he is getting out actual products and that he is not producing overt products, correct the reports and let him get on with it. Do not go on with the steps in this procedure.
- 4. Now if the earlier debug steps per HCO PL DEBUG TECH have been done and it is obvious from your inspection that this person is still not getting out the products he is expected to get out or should be getting out you know that he has a Crashing MisU. You just start hunting and punching around for the Crashing Mis-U on the subject of the products he should be but is not getting out. "What don't you understand about that subject?" "What Mis-U word is there on this subject?" You keep at it this way until you get the Crashing Mis-U. On the meter you would use reads to steer him to the area and the Mis-U.

Crashing Mis-U finding differs from regular Word Clearing in that it is an investigatory procedure which utilizes all methods of Word Clearing and whatever else it takes to find the Crashing Mis-U. You can use Method 2, Method 3, Method 4, Method 5, Method 6 or Method 9 to help you find the misunderstood. The person you are handling may be sure that the Mis-U is in a certain issue but doesn't know what the word is. It may require Method 2 or Method 9 to actually dig it out. Often Method 5 is used whereby the Word Clearer asks for the definition of individual words, checking to make sure that *he* knows the definition as well.

The point is that you are trying to narrow down the area further and further until you finally get the Crashing Mis-U and any method of Word Clearing or investigation that helps you do this is legitimate.

- 5. You clear this word fully to VGIs (on the meter it would F/N). Don't assume the dictionary will necessarily give the right definition—a missing or false definition might be the root of his trouble. If no dictionary, textbook or encyclopedia can be found that gives a satisfactory definition for the word you are still not stopped. You can go over all of the related material to the word and work out with him what definition has been omitted or what is the proper definition for it. This is a last resort but it is necessary that anyone doing Crashing Mis-U knows this as Man has not necessarily properly defined everything in his technical sphere or culture. WARNING: The inability to find the definitions is a rare case. Only work out the definition when you have exhausted all possible texts and dictionaries and have cleared all of the words you have encountered in them. Whether you looked it up and found it or couldn't find it and had to evolve it make sure the definition is useful to him and that it blows his difficulty with it.
- 6. Assure yourself that this was his Crashing Mis-U and that it is real to him. When he finds it he will quite often be chagrined and then go into VGIs and cognite and may change considerably right in front of your eyes.
- 7. Send him to the Examiner.
- 8. Run some Reach and Withdraw in the area where he had difficulty to a good win and tell him to get on with it.

- 9. Check back later to see that he is now completing cycles of action and getting his products out. -If he is then you have got it. That *is* the EP.
- 10. If he still isn't getting out the product then you haven't yet found the Crashing Mis-U and you have some more work to do. Go over his area with him and look for things that he has difficulty with. Often it will leap right up at you. Get him to tell you what the difficulty is.
- 11. Now question him to find the Mis-U on that subject that is behind those difficulties. Often his statement of the difficulty will contain the Mis-U itself. On a meter you would get a read as he says it. Off the meter you would have to take the words that he said and ask him what they meant. For example he might say "The plumbing always seems to be the hardest part." On a meter "plumbing" would read and you would take it up right away. If you weren't using a meter you could say "Well what does the word 'plumbing' mean?" and he'll say "Well, it means, uh . . . 'drilling holes'" and there you have it. Now clear the word as in step 4 above, run your Reach and Withdraw and send him back to work.

END PHENOMENON

The end phenomenon (EP) of this action is the person now producing the products he wasn't able to produce before and completing the cycles of action related to his product.

The end phenomenon is not: the fellow now all VGIs and saying he can get the products, feeling great, etc. That is all very well but IS HE NOW GETTING OUT THE PRODUCTS? And you keep handling him with Crashing Mis-Us and related handling until he is producing the products and then you know you have completed the Crashing Mis-U handling.

ADDITIONAL FACTORS

There are various factors which must be known by anyone doing Crashing Mis-U finding and used if the above simple steps do not get the desired result of the person now tearing along getting his products.

O/Ws

Since overts and withholds stem from Mis-Us in the first place, you are liable to run into O/Ws when doing Crashing Mis-U finding. If the person has O/Ws in the area this will be manifested in the form of resistance to finding the misunderstood word either overtly or covertly. An example of this would be the person misdefining a word and then when you have him look it up in the dictionary he says that he knew it all along. Or it could be straight noncooperation.

If you are using the Word Clearing meter, the handling for the situation above would be to pull the O/Ws. To do this simply ask "Do you have any overts in the area of?" and pull them, each one earlier similar to F/N with all specifics until the question F/Ned on asking. Do the same with withholds and missed withholds. Since you run the risk of missing withholds if you try pulling withholds without a meter, in doing the nonmetered Crashing Mis-U finding the way you would handle the above situation is to ask the person if he has some withhold concerning the area you are trying to handle, and getting him to tell you about it. If you do this then you must get him meter checked to ensure nothing has been missed.

There is another manifestation which can be encountered. A Crashing Mis-U simply cannot be found at all yet it obviously must be there. The person seems to cooperate somewhat but no Crashing Mis-U turns up. This is again an O/W phenomenon. The person is holding on to his withhold so hard it is burying the Crashing Mis-U.

Again you could run the risk of missing a withhold if you simply ask him for his withhold on the subject but we cannot rule out the fact that doing so sometimes works. The Crashing Mis-U simply doesn't seem to exist yet by all evidence of no products or overt products it must exist so simply asking him if he has a withhold on the subject gives us the gain of finding it straight off immediately and, if we meter check him afterwards to find out if he has any more withholds, it is very likely to pay off. Once he has gotten off the withholds the Crashing Mis-U can pop right up. When you miss a withhold, remember, a fantastic amount of upset can be caused for the Word Clearer or the person himself. So don't indulge in missing withholds.

Once the O/Ws have been pulled or gotten off by whichever of the above methods, you will now be able to find the Crashing Mis-U and clear it up.

Sometimes in clearing the Mis-U you will hit a chain of overts connected with the subject, and these will have to be cleared up or you may not get your product. An example of this was a cleaner who could not clean. The Crashing Mis-U found was the word "clean" and this went straight into whole track overts which had to be fully handled. When the overts and the Mis-Us were cleared up the person went straight out and started getting real products.

DEFENSE MECHANISM

You may find the person has a defense mechanism which would make it impossible to find the person's Crashing Mis-U as he believes it is OK to have Mis-Us in that area. The defense mechanism consists of false data which acts as a justifier for the Mis-U. An example of this would be "I don't have to know that as I'm not a professional" or "Well I'm new to the post" and so on. The handling would be simply to ask the person if there was some reason why it would be OK to have Mis-Us in that subject and then strip off the false data and justifications. Then you can recheck for the Crashing Mis-U and you will find it is now available. (See HCOB FALSE DATA STRIPPING)

THE WORD CLEARER'S MIS-Us

When he has found a Crashing Mis-U on the subject the Word Clearer's first action is to himself look up the definition and the derivation of the word so he himself understands it. He then gets it fully cleared up with the person. This is all done right there in the Crashing Mis-U session. If he doesn't do that he won't be able to perceive how the person has misunderstood it or misapplied it previously.

Example: A person in charge of the lights in a theater could never get anything lit. A Crashing Mis-U was looked for and the word "scene" was found. However the person glibly read the dictionary definition and said he had it already. The Word Clearer made him look up the derivation wherein it was found that the glib person didn't understand it at all, for the person, when asked for an example, described an actor and how he would put the light on the actor.

The Word Clearer having looked it up first, before handing the dictionary over, knew that a scene was a stage. It was found that the person's Crashing Mis-U had so introverted him that he had never perceived that a stage had backdrops, scenery and a floor. The Word Clearer practically had to pry him out of his head to get him to see that a stage had walls and backdrops and that these had to be lighted.

If the Word Clearer had not known the correct definition of "scene" he would never have detected that the person thought it meant "actor" even though the dictionary said it had to do with scenery.

Crashing Mis-U tech would have failed as the person was very convincing as to how he knew it all already yet in the example was giving a totally incorrect demonstration.

Showers of light broke through when the person realized for the first time that he had to light the whole stage and had been in total mystery why people kept yelling at him. This had been going on for a long, long time in the person's job and was making him a total failure at it.

PRACTICAL USAGE

Always ask for instances of practical usage from the person you have found a Crashing Mis-U on. From these you can detect if he's got it and if he hasn't got it he may have to work and work to clear it further.

The end phenomenon of Crashing Mis-U tech is not finding the Crashing Mis-U but getting the person totally straight on it and actually getting out the product.

DEBUG TECH

Crashing Mis-U finding is an integral part of debug tech as covered fully in HCO PL DEBUG TECH. It comes as step I of the whole procedure. When products are not getting out, cycles are not being completed, there will invariably be Crashing Mis-Us but there may be other factors involved which also have to be resolved. The handling is just to go through the steps of the HCO PL, including Crashing Mis-U finding (step 1) and Product Clearing (step J). You may find more Crashing Mis-Us come up during or after the Product Clearing.

The whole point is that you use the whole debug tech procedure without trying to short cut it. Otherwise you get the ridiculous situation of clearing up the fellow's Crashing Mis-U on "plumbing" and then find he can't get out the product of a finished house because there are no pipes and won't be any for 3 months because the owner can't afford them. This all has to be resolved.

IMPORTANT NOTE

Since the *sole* purpose of this debug tech is to get the person or area producing what it should be producing you would not continue past a point where this had been achieved. So for example, if after step C of HCO PL DEBUG TECH had been done (any Mis-Us on issues related to the area of production had been cleared up) the person was turning out great products in the expected quantity and time period, you would not then start looking for Crashing Mis-Us. This would act as harassment, not help. Similarly, don't use any other step of A-M of the above PL where it does not apply.

One should let people have their successes. Once you have achieved what is desired with this tech, don't carry on.

The rule is: DON'T CONTINUE DEBUGGING PAST THE POINT WHERE THE PERSON OR AREA HAS BEEN SUCCESSFULLY DEBUGGED AND PRODUCTS ARE NOW ROLLING.

And you would know it was debugged because products of the expected quality would be coming out of the area in the expected quantity.

GRADIENT APPROACH

The whole idea is to try the simplest approach first and then if that doesn't work go deeper.

The end phenomena for all this is a person cheerfully and willingly getting his products and these appearing visible in the physical universe.

EXAMPLES

This is how it might go: you might find yourself in the position of being responsible for seeing that the house, in the example given earlier on this bulletin, got

finished. You notice that the deadline has been exceeded by weeks and still there is no house.

The first thing to do would be the inspection as in step 2 of the procedure above. You would discover that the house has no plumbing; that is what is holding up its completion. Points A to H in HCO PL DEBUG TECH have been gone over but things still aren't moving. So you approach the contractor personally and go over this with him. You start hunting and punching around for the Mis-U. Ask him "Is it possible that there is some word you don't fully understand in the area of building this house?" And he'll say: "Well, no—it's just that I don't have enough men to do the plumbing." (Now you already know from step E of your prior inspection that he does have adequate personnel.) So you say "Well, what about plumbing? Is there some word connected with plumbing that you don't get?" He'll say "No, but I've always had trouble with it." Now you ask him "What does 'plumbing' mean?" And when he says, "Everybody knows that plumbing means drilling holes," you have his Crashing Mis-U. As you clear this up his initial embarrassment will turn into floods of relief and off he will go and get the house finished up in no time.

Now if you were able to use a Word Clearing meter, so much the better. You would put him on the meter and ask him something like: "Now on the subject of building houses is it possible you could have a misunderstood?" The meter will read on this and you use the read to steer him to the area and find the misunderstood word. This is then cleared to a floating needle (F/N) and very good indicators (VGIs).

It might not be as straightforward as above. The case could arise where there was plenty of evidence that the person has a Crashing Mis-U yet, despite arduous search, nothing comes up. You would then ask the person: "Is there something about all this you haven't told me?" If your TRs are good and you don't have a challenging or accusative attitude he will come up with it: "I can't finish the house because the machine that cuts and bends pipes is broken." With a bit of further questioning you find that he broke the machine and has been withholding this for weeks and didn't even dare mention that it needed repair for fear of being punished. A simple meter check would ensure that nothing was missed. Then up would pop the misunderstood on "plumbing" which he thought meant drilling holes. No wonder he broke the machine: he was trying to drill holes with it! So now with his withhold off and his MisU cleared up he will feel immensely relieved and will most likely be able to go right off and finish up the house. At the most you might need to product clear him and run some Reach and Withdraw in the area per the issues on Product Clearing in this series.

CASE HISTORIES

Here are some actual case histories to show how Crashing Mis-U finding goes and the sort of things one might expect to come across and have to handle in order to debug a cycle or product with this tech.

- *CASE A:* This was a senior executive who was on the verge of being removed from post. The general manager was impatient with the lack of products from that area.
 - A. The Word Clearer inspected the executive's department and found that the main area of difficulty seemed to be handling personnel.
 - B. The Word Clearer put the executive on the meter and asked him if there were any products he should be getting out but wasn't. No Crashing Mis-U came up on this directly.
 - C. By two-way communication the Word Clearer confirmed that the main area of difficulty was handling personnel.
 - D. He took the words that were directly related to the area mentioned—"personnel," "staff," etc.—and asked the executive what each one meant. He checked the dictionary to ensure the person had a full understanding of the words. The exec seemed fine on these.

- E. There was one word the executive seemed to have some hesitation on so the definition of that word was word cleared Method 9. A few words were cleared up but none of them turned out to be the Crashing Misunderstood.
- F. The area of difficulty was further narrowed down by two way comm to "the obtaining and posting of personnel."
- G. Words relating to this area were checked. Some of the definitions were M9ed to make sure the exec really did have them straight—still no Crashing Mis-U was found.
- H. The executive originated an area of difficulty to do with handling authority that he felt was interfering with his ability to obtain and post personnel. No MisUs were found in this area however.
- I. The Word Clearer asked for overts and withholds in the area ("Is there something you're not telling about this area?", "Is there something you've done you don't want known?" etc.) but none were found.
- J. He then checked for false data (something that would justify having misunderstoods on that subject) and found that the exec was loaded with false data on the subject of authority. This was handled by two way comm—it did not take much to clean up as the exec was realizing by this time where his trouble was coming from and was only too willing to get it sorted out.
- K. The word "authority" was found as the Crashing Misunderstood. This became obvious as soon as the false data came off. This word was fully cleared to a floating needle and very good indicators and the executive volunteered that he felt ready to go back on post and produce.

The Word Clearer ended off and returned the executive to work. He started producing actual products and doing well.

- CASE B.: This was a technician in a highly specialized and complex field who was having difficulty with his job and was unable to get approval on some tests that were urgently needed.
 - A. An inspection of his area revealed the situation to be exactly as described.
 - B. The Word Clearer put him on the meter, oriented him to the situation and asked him: "Is there any single misunderstood word in the area of these tests?"
 - C. A long search ensued in which several words were cleared, none of which turned out to be the Crashing Mis-U.
 - D. The Word Clearer then checked for a withhold and found out that the technician had never understood an important dispatch relating to the cycle and had been withholding the fact. This withhold was cleared up to a floating needle.
 - E. This was followed by further search for the misunderstood which uncovered an area of upset and losses to do with technical writing.
 - F. The Word Clearer checked for the misunderstood that must have preceded the losses and the Crashing Mis-U was found—a very basic technical word in the subject.
 - G. He attempted to clear the word with a dictionary but found no adequate definition.
 - H. Encyclopedias and textbooks were consulted but none of them had a useful definition .

I. Eventually, by combining textbooks and working out what it should be, a workable definition was arrived at and the subject became clear to the technician who was greatly relieved.

The technician returned to work and started producing. The very next set of tests submitted were approved.

- CASE C: This case was an executive who was having trouble getting people in his area to produce. The actions below were done unmetered.
 - A. The product inspection showed the executive to be unable to get his juniors to produce.
 - B. He arrived for the Crashing Mis-U finding quite upset and this had to be handled before anything else.
 - C. The Word Clearer went over his upset with him and sorted it out to a point where he was willing to go ahead with the action.
 - D. Various words were checked ("What does 'junior' mean?" "What is the definition of 'executive'?") and so forth. No Crashing Mis-U was found.
 - E. The area of difficulty was narrowed down further to "getting compliance."
 - F. On checking, the Word Clearer found that the exec had a Crashing Mis-U on the word "compliance" which was cleared to very good indicators.

The executive went back to work and found he could now handle his juniors.

- CASE D: This person was in charge of briefing missions. He had recently had trouble with this and some missions had fired without full briefing resulting in failures.
 - A. The Word Clearer asked him, on the meter, if there was anything concerning his post he was having difficulty with.
 - B. The difficulty was narrowed down by two-way comm until it was established that he felt he couldn't brief them fully due to lack of time.
 - C. The Word Clearer checked for a Crashing Mis-U concerning this difficulty. None was found.
 - D. He then asked if there was something the person was withholding about the subject. Several chains of overts were taken up, each one to a floating needle, until the question itself produced a floating needle on asking.
 - E. The Word Clearer again asked for a Crashing Mis-U in the area and one of the words in the person's own post title was found and cleared. This was the Crashing Mis-U.

The person was then able to get out his products.

- CASE E: This was an auditor who was being product cleared on her post.
 - A. The Product Clearer discovered that there was a certain part of her post that this auditor could not handle. It was a certain aspect of handling the preclear
 - B. He asked her if there was one single Mis-U in the area, and helped her trace it, using the meter reads.
 - C. The Crashing Mis-U was found and cleared in the dictionary to very good indicators.

D. The auditor was then able to complete the Product Clearing and get back to work, her main difficulty no longer impeding her from getting products.

The above case histories show the variety of situations that can come up and the handlings that would be done. They are by no means all the situations that can arise in doing Crashing Mis-U finding.

CAUTIONS

Make sure you guide him on the subject of products all the time. You could get right off the track and find yourself clearing up a whole subject that had nothing to do with getting out his product. An example would be trying to clear up the whole of chemistry on a photographer. There is chemistry involved in photography: the film is developed and so forth with chemicals. But the person is a photographer, not a photo laboratory technician, so he does *not* need to know all of chemistry to get his product.

Another point is that sometimes a person will have a Crashing Mis-U cleared up on himself and immediately suppose that this is the Crashing Mis-U everyone else has. This is not necessarily the case. When one has a Crashing Mis-U on "crackers" it is not necessarily true that everyone else has a Crashing Mis-U on "crackers." The* Crashing Mis-Us will be different. It is *their* Mis-Us one is after.

REPAIR

If the action bogs down and can't be sorted out, or the person becomes upset during or after Crashing Mis-U finding, then the difficulty should be sorted out right away with a Crashing Mis-U Repair List. This list is done on a meter by someone qualified to do so. A botched or bogged Crashing Mis-U finding must be repaired within 24 hours.

EFFECTS OF CRASHING MIS-Us

You can tell someone has a Crashing Mis-U because when you start to question them about the cycle of action or demand the products they will go robotic on you. They sometimes just stand there gaping at you and won't even answer your question. They won't even be able to talk to you. There's another manifestation you will come up against and that is the person becoming annoyed with you. This indicates either that he was getting out products in the first place, or that he had a withhold in addition to a Crashing Mis-U.

The solution is not to immediately shoot them for not getting out the product. Find their Crashing Mis-U. If they get annoyed then find out which of the above it was and handle. And then the justice factor would consist of disciplining them for going past misunderstoods without clearing them. You have to teach someone to get in his own ethics in this respect so that others do not have to take justice actions on him.

SUMMARY

Well, here you have the tech that will enable you to debug failures to produce the products required of him. The person using this tech has to learn it well and become practiced in its application. Then he will get the full benefit of it and total reality on its power.

Let's get busy and, along with the remainder of debug tech, find the crashing Mis-U when products aren't coming off the line.

This is indeed miracle tech so let's go get some miracles!

LRH:dr.gal Copyright © 1979 by L. Ron Hubbard ALL RIGHTS RESERVED L. RON HUBBARD Founder

HCO BULLETIN OF 18 JUNE 1979

Remimeo Tech Word Clearers Auditors C/Ses

Product Debug Series 4

Word Clearing Series 62

THE CRASHING MIS-U REPAIR LIST—LC1

Ref: HCOB 17 Jun 79 CRASHING MIS-Us: THE KEY
TO COMPLETED CYCLES OF
ACTION AND PRODUCTS

The Crashing Mis-U Repair List is the list to use in repairing Crashing Mis-U finding. It can be done on the spot by the person doing the Crashing Mis-U finding or in session by an auditor. The Crashing Mis-U Repair List is used in the event of a bog or trouble during Crashing Mis-U finding or a red tagged exam after a Crashing Mis-U finding session. It can also be done if, after the fact of a Crashing Mis-U being found, the person is still not getting out his products or is not completing cycles of action in his area. (Note: The person could be up against a *new* Crashing Mis-U on a whole different cycle of action in the same area.)

If after the Crashing Mis-U Repair List has been done and fully handled, there seems to be some other bypassed charge or BIs connected with the Crashing Mis-U finding, a C/S 53 or WCCL should be done. This would be determined by the C/S.

Any person using this list must have excellent TRs and be able to make a list read and correctly interpret E-Meter reads. They must also be drilled on this correction list and have their High Crime checkouts done on this list as well as HCOB 17 Jun 79 CRASHING MIS-Us: THE KEY TO COMPLETED CYCLES OF ACTION AND PRODUCTS.

This list can be assessed Method 3 or Method 5. Each line that reads is carried to F/N.

0.	HAVE YOU FAILED TO UNDERSTAND WHAT A "CRASHING MISUNDERSTOOD" IS?	
	(Check and clear any words in the above that read on the meter.)	
1.	WAS CRASHING MIS-U FINDING DONE WHEN YOU ALREADY HAD AN UPSET? (Handle the ARC break to F/N VGIs.)	
2.	DID YOU BECOME UPSET BECAUSE OF THE CRASHING MIS-U FINDING?	
	(Handle the ARC break to F/N VGIs.)	
3.	WAS THE CRASHING MIS-U FINDING DONE WHILE YOU WERE WORRYING ABOUT SOMETHING ELSE? (Handle the problem to F/N VGIs.)	
4.	DID THE CRASHING MIS-U FINDING CAUSE YOU TO BECOME WORRIED OR CONCERNED? (Handle the problem to F/N VGIs.)	
5.	DURING YOUR CRASHING MIS-U FINDING WAS THERE SOMETHING YOU WERE NOT SAYING?	

	(Handle by usual missed W/H pulling per HCOB 12 Feb 62 and HCOB 3 May 62.)	
6.	WAS THERE SOMETHING YOU'D DONE YOU WEREN'T SAYING? (Handle as in No. 5.)	
7.	WAS THERE SOMETHING YOU WEREN'T SAYING ABOUT THE AREA THAT WAS BEING ADDRESSED? (Handle as in No. 5.)	
8.	WAS THERE SOMETHING YOU'D DONE IN THE AREA BEING ADDRESSED THAT YOU WEREN'T SAYING? (Handle as in No. 5.)	
9.	WAS THE WRONG AREA ADDRESSED? (Indicate to F/N. Get him to the W/Cer to complete the Crashing Mis-U finding.)	
10.	WAS THE CRASHING MIS-U FINDING DONE ON THE WRONG PRODUCT? (Handle as in No. 9 above.)	
11.	COULDN'T YOU FIND THE CRASHING MIS-U? (Indicate and take it E/S to F/N if necessary. Get him back to the W/Cer for completion of the action.)	
12.	WAS THERE NO CRASHING MIS-U IN THE AREA IN THE FIRST PLACE? (Indicate that the Crashing Mis-U finding was an unnecessary action and take it to F/N.)	
13.	WAS THE CRASHING MIS-U FOUND ONLY SIMILAR TO THE ACTUAL CRASHING MIS-U? (Indicate and get an F/N. Send him back to the W/Cer to find the actual Crashing Mis-U.)	
14.	IS THERE ANOTHER CRASHING MIS-U IN THE AREA? (Indicate to F/N. Send to W/Cer to handle.)	
15.	IS THE WORD FOUND STILL MISUNDERSTOOD? (Get it fully cleared up to F/N.)	
16.	DIDN'T YOU UNDERSTAND WHAT WAS GOING ON? (Clear up the questions and confusions to F/N and get him back to the W/Cer.)	
17.	WAS THERE METER OR F/N TROUBLE? (Indicate and clean it up with false TA handling or L1C, etc.)	
18.	WERE AREAS THAT YOU WERE NOT HAVING DIFFICULTY WITH TAKEN UP? (Indicate that these areas should not have been taken up. Take it to F/N.)	
19.	WERE AREAS THAT YOU WERE HAVING DIFFICULTY WITH NOT TAKEN UP? (Indicate and get an F/N. Send back to the W/Cer for handling.)	
20.	DID AN AREA YOU FELT SHOULD HAVE BEEN HANDLED NOT GET TAKEN UP OR HANDLED?	

	(Indicate. Find out what area to F/N and send back to the W/Cer for handling.)
21.	DID YOU GET INVALIDATED? (Itsa E/S itsa to F/N.)
22.	DID YOU GET EVALUATED FOR? (Itsa E/S itsa to F/N.)
23.	DID THE CRASHING MIS-U FINDING ANNOY YOU? (Determine if (a) he has O/Ws as well as a Crashing Mis-U or (b) the Crashing Mis-U finding wasn't necessary in the first place. Handle accordingly.)
24.	WAS THE CRASHING MIS-U FINDING DONE IN THE MIDDLE OF SOME OTHER INCOMPLETE CYCLE? (Indicate the BPC and take it to F/N.)
25.	WERE YOU MADE TO GO E/S ON CRASHING MIS-U FINDING WHILE IN THE NON-INTERFERENCE ZONE? (Indicate it as an incorrect action and it should not have been done and get your F/N.)
26.	DO YOU NOT BELIEVE YOU HAVE MISUNDERSTOODS? (Clear him up on Word Clearing Series 60R. Handle his Mis-Us and get his agreement to do the action unless it is determined it was an unnecessary action. Take this to F/N.)
27.	DID FALSE DATA GET IN YOUR WAY? (Strip off the false data per HCOB FALSE DATA STRIPPING. Take it to F/N.)
28.	IS IT ACTUALLY OK TO HAVE MISUNDERSTOODS IN THE AREA?
	(Get why this is OK and strip off the defense mechanism per the Crashing Mis-U HCOB. Take it to F/N.)
29.	IS THERE SOME OTHER WORD CLEARING ERROR? (Indicate. Find out what and handle or do a WCCL if necessary.)
30.	WERE YOU NOT HAVING ANY TROUBLE WITH YOUR PRODUCTS IN THE FIRST PLACE?
	(Get the data. If this is the case indicate that the Crashing Mis-U finding was an unnecessary action. Take it to F/N.)
31.	ARE THERE OTHER PRODUCT DEBUG ACTIONS THAT SHOULD HAVE BEEN TAKEN?
	(2WC to F/N. Program him to get Product Debugging per HCO PL DEBUG TECH.)
32.	AREN'T YOU HATTED? (2WC to F/N. Program him to get hatted.)
33.	IS YOUR PRODUCT TOTALLY UNKNOWN TO YOU? (2WC to F/N. Program him to be Product Cleared.)
34.	ARE YOU LACKING PRODUCT CLEARING? (Handle as in No. 33 above.)
35.	ARE YOU CONNECTED TO ANTAGONISTIC PEOPLE? (2WC to F/N. Get the PTS Clay Table Handling done or corrected to EP.)

36.	WAS YOUR CRASHING MIS-U FINDING OVERRUN? (Indicate and rehab.)	
37.	ARE YOU HAVING CASE TROUBLE? (Assess and handle a C/S 53.)	
38.	IS THERE SOMETHING ELSE WRONG? (Find out what and handle or do the appropriate correction list and handle.)	
39.	WAS THERE NOTHING WRONG IN THE FIRST PLACE? (Indicate and get it to F/N.)	
	L. RON HUBB	ARD

LRH:gal Copyright © 1979 by L. Ron Hubbard ALL RIGHTS RESERVED

HUBBARD COMMUNICATIONS OFFICE Saint Hill Manor, East Grinstead, Sussex

HCO BULLETIN OF 7 JULY 1979

Remimeo

CRASHING MIS-U DEFINITION

I started calling it Crashing Mis-U because it crashed the person. That's what crashed the subject and crashed the person. That's why it's called a Crashing Mis-U.

It's what crashes something across the dynamics.

L. RON HUBBARD Founder

Founder

LRH:mj.dr Copyright © 1979 by L. Ron Hubbard ALL RIGHTS RESERVED

HCO BULLETIN OF 16 JULY 1979

Remimeo All Supervisors

All Word Clearers Execs

Estos Cram Offs All Staff

Product Debug Series 5

Word Clearing Series 63

THE "ELUSIVE" MIS-U OR CRASHING MIS-U

Ref: HCOB 17 Jun 79 W/C Series 61, Product Debug

URGENT—IMPORTANT. Series 3,

CRASHING MIS-Us: THE KEY TO COMPLETED CYCLES OF ACTION

AND PRODUCTS

HCOB 30 Jan 73RB W/C Series 46RB, METHOD 9

Rev. 1.6.79 WORD CLEARING THE RIGHT WAY

HCOB 18 Jun 79 W/C Series 62, Product Debug THE CRASHING MIS-U Series 4 REPAIR LIST—LC1

HCOB/HCO PL

Esto Series 35R, W/C Series 26 Mar 79R

Rev. 25.5.79 60R MISUNDERSTOOD WORDS AND

CYCLES OF ACTION

Miraculous as it is, a Word Clearer must be aware of the fact that M9 Word Clearing does not uncover false data, Crashing Mis-Us, overts, withholds or PTSness. Other tech exists to handle these. However they also, sometimes in a shadowy way, make their appearance doing M9. People doing M9 are doing it to get something understood or get some order done or get some product actually made and out. In most cases M9 will produce a marked gain. However, when it doesn't work, one of the above is also present. Handling of these is covered in detail in other HCOBs.

However, the item the M9er is most likely to collide with in situations where M9 is really not getting much done is the mysterious Crashing Mis-U.

A Crashing Mis-U, while it is always sitting right there in PT, big as life, can sometimes appear to be elusive. It eludes the most conscientious Word Clearer and the person himself, despite honest efforts to find it.

Let's say you've made an exhaustive search for the CRMU, you've hunted and punched in the area of his products, you've word cleared him on the texts covering his products and you've found and cleared some misunderstood words, none of which are IT. You've done the full CRMU and Product Debug procedure by the book and you still haven't gotten the Crashing Mis-U—as evidenced by no products.

At this point you could suspect one of the following:

1. The word that has caused him to crash may be right there in plain view, it does appear in the texts and orders covering the person's post and products, but it has been missed.

Why? Because the Crashing Mis-U (which is not your ordinary common garden variety of misunderstood word) will not always show up for what it is in M9ing. The word may appear in the materials but the person reads it with no stumble or reaction whatsoever, as he is so certain he knows it and his misunderstanding of it is so obscured by false data and false definitions. It doesn't even read on the meter on Method 2 or 4 because it's way below his awareness.

So you wouldn't just assume there was nothing there because the word didn't turn up on Method 9 or Methods 2 or 4. You'd need to move in with Method 5 or 6 and probably also False Data Stripping in a case like this to really pry it into view.

Or:

2. The Crashing Mis-U may not be on the subject of the product itself but in an area *related to* the subject. If this is suspected you look for the CRMU in the related areas and it's very likely you'll come up with the prize!

The reason it wasn't found in the first place is because the word didn't appear in the materials he was word cleared on and it didn't come up in a search in the area of his products. But it was sitting there, all the time, in an adjacent, a related area!

In two cases recently where staff members were being crammed on rejects of their products this phenomena turned up and was used and it all straightened out nicely!

The watchword is: you utilize all methods of Word Clearing *and whatever else it takes* to find the Crashing Mis-U.

ALERT RE METHOD 9

The data above applies to routine Method 9 Word Clearing as well as to Crashing Mis-U finding. Thus, if you've M9ed the person on his post materials and he's not getting it or making it, realize that he may be sliding over an MU or even a Crashing Mis-U where the word actually appears in the materials and is obscured for the above reasons. Or that the misunderstood may be in an area *related to* the subject and the word itself doesn't appear in the text you're handling.

Method 9 is a superlative Word Clearing tool. Word Clearers must keep it effective, and not permit that effectiveness to be dimmed by a failure to know and use the data in this bulletin.

So you check the related areas where it's indicated, or you marry up routine Method 9 with Crashing Mis-U finding and all of its steps where the person isn't making it otherwise. And you'll find the elusive misunderstood or Crashing Mis-U is not so elusive after all. It will come plainly into view—ripe for the plucking!

L. RON HUBBARD Founder

LRH:kjm Copyright © 1979 by L. Ron Hubbard ALL RIGHTS RESERVED

HCO BULLETIN OF 17 JULY 1979 Issue I

Remimeo **Word Clearers** Tech Staff

Word Clearing Series 64

THE MISUNDERSTOOD WORD

DEFINED

Ref: HCOB 23 Mar 78RA Word Clearing Series 59RA

Rev. 14.11.79 **CLEARING WORDS** HCOB 25 Jun 71R Word Clearing Series 5R Rev. 25.11.74 **BARRIERS TO STUDY** HCOB 26 Mar 79RB Esto Series 35RB

Rev. 2.9.79

Word Clearing Series 60RB Product Debug Series 7R

MISUNDERSTOOD WORDS AND

CYCLES OF ACTION

"MIS-UNDERSTOOD" or "NOT-UNDERSTOOD" are terms used to define any error or omission in comprehension of a word, concept, symbol or status.

Most people go around thinking that a misunderstood is just something they obviously don't know—a "not-understood."

A "not-understood" is a misunderstood but there are additional ways a person can misunderstand a word.

A MISUNDERSTOOD WORD OR SYMBOL IS DEFINED AS A WORD OR SYMBOL FOR WHICH THE STUDENT HAS:

A FALSE (TOTALLY WRONG) DEFINITION: A definition that has no relationship to the actual meaning of the word or symbol whatsoever.

Example: The person reads or hears the word "cat" and thinks that "cat" means "box." You can't get more wrong.

Example: A person sees an equals sign (=) and thinks it means to subtract something twice.

AN INVENTED DEFINITION: An invented definition is a version of a false definition. The person has made it up himself or has been given an invented definition. Not knowing the actual definition he invents one for it. This is sometimes difficult to detect because he is certain he knows it, after all he invented it himself. There is enough protest preceding his invention of it to make it read on a meter. In such a case he will be certain he knows the definition of the word or symbol.

Example: The person when very young was always called "a girl" by his pals when he refused to do anything daring. He invents the definition of "girl" to be "a cowardly person."

Example: A person never knew the meaning of the symbol for an exclamation point (!) but seeing it in comic strips as representing swear words invents the definition for it "a foul curse" and regards it accordingly in everything he reads.

AN INCORRECT DEFINITION: A definition that is not right but may have some relationship to the word or symbol or be in a similar category.

Example: The person reads or hears the word "computer" and thinks it is "typewriter." This is an incorrect meaning for "computer" even though a typewriter and a computer are both types of machines.

Example: A person thinks a period (.) after an abbreviation means that you halt in reading at that point.

4. AN INCOMPLETE DEFINITION: A definition that is inadequate.

Example: The person reads the word "office" and thinks it means "room." The definition of the word "office" is: "a room or building in which a person transacts his business or carries on his stated occupation." (Ref: Funk and Wagnalls Standard Dictionary of the English Language) The person's definition is incomplete for the word "office."

Example: The person sees an apostrophe (') and knows that it means that something is owned ('s) but does not know that it also is used to show that a letter has been left out of a word. He sees the word "can't" and immediately tries to figure out who can is.

5. AN UNSUITABLE DEFINITION: A definition that does not fit the word as it is used in the context of the sentence one has heard or read.

Example: The person hears the sentence: "I am dressing a turkey." The person's understanding of "dressing" is "putting clothes on." That is *one* definition of "dressing" but it is an unsuitable definition for the word as it is used in the sentence he has heard. Because he has an unsuitable definition he thinks someone is putting clothes on a turkey. As a result the sentence he has heard doesn't really make sense to him. The definition of "dressing" that correctly applies in the sentence he has heard is: "to prepared for use as food, by making ready to cook, or by cooking." (Ref: The Oxford English Dictionary)

The person will only truly understand what he is hearing when he has fully cleared the word "dressing" in all its meanings. as he will then also have the definition that correctly applies in the context.

Example: The person sees a dash (-) in the sentence: "I finished numbers 3 - 7 today." He thinks a dash is a minus sign, realizes you cannot subtract 7 from 3 and so cannot understand it.

6. A HOMONYMIC (one word which has two or more distinctly separate meanings) DEFINITION: A homonym is a word that is used to designate several different things which have totally different meanings; or a homonym can be one of two or more words that have the same sound, sometimes the same spelling, but differ in meaning.

Example: The person reads the sentence: "I like to box." The person understands this sentence to mean that someone likes to put things in "containers."

The person has the right meaning for the word "box," but he has the wrong word! There is another word "box" which is being used in the sentence he has just read and means: "to fight another in a boxing match." (Ref: Funk and Wagnalls Standard Dictionary of the English Language)

The person has a misunderstood because he has a homonymic definition for the word "box" and will have to clear the second word "box" before he understands the sentence.

Example: The person sees a plus sign (+) and as it resembles a cross he thinks it is something religious.

Example: The person hears the word "period" in the sentence: "It was a disorderly period in history" and knowing that "period" comes at the end of a sentence and means stop, supposes that the world ended at that point.

Example: Homonymic misunderstoods can also occur when a person does not know the informal or slang usage of a word. The person hears someone on the radio singing: "When my *Honey* walks down the street." The person thinks a "thick, sweet, yellow or golden liquid, good to eat, that bees make out of the nectar they collect from flowers" is walking down the street! He doesn't know the informal definition of "honey" which is: "sweet one: a pet name." which is how it is being used in the song. (Ref: Funk and Wagnalls Standard Dictionary of the English Language)

7. A SUBSTITUTE {SYNONYM—a word which has a similar but not the same meaning) DEFINITION: A substitute definition occurs when a person uses a synonym for the definition of a word. A synonym is not a definition. A synonym is a word having a meaning similar to that of another word.

Example: The person reads the word "portly" and thinks the definition of the word is "fat." "Fat" is a synonym for the word "portly." The person has a misunderstood because the word "portly" means: "of a stately appearance and carriage; impressive, especially on account of size." (Ref: Funk and Wagnalls Standard Dictionary of the English Language) The person does not have the full meaning of "portly" if he thinks it just means "fat."

Knowing synonyms for words increases your vocabulary but it does not mean you understand the *meaning* of a word. Learn the full definition for a word as well as its synonyms.

8. AN OMITTED {MISSING} DEFINITION: An omitted definition is a definition of a word that the person is missing or is omitted from the dictionary he is using.

Example: The person hears the line "The food here is too rich." This person knows two definitions for the word "rich." He knows that "rich" means "having much money, land, goods, etc." and "wealthy people." Neither of these definitions make much sense to him in the sentence he has just heard. He cannot understand what food could have to do with having a lot of money.

Omitted definitions can come about from using dinky dictionaries. If the person had looked up "rich" in a small paperback dictionary, he would probably still be stuck with his misunderstood. A dinky dictionary probably will not give him the definition he needs. In order to understand the word he would have to get a good sized dictionary to ensure it gives him the omitted definition which is: "having in a high degree qualities pleasing to the senses; luscious to the taste: often implying an unwholesome excess of butter, fats, flavoring, etc." (Ref: Funk and Wagnalls Standard Dictionary of the English Language)

Example: The person reads "He estimated the light at f 5.6." He can't figure what this "f" is, so he looks up "f" in the American Heritage Dictionary and wonders if it is temperature or money or sports for "foul" or maybe the money "franc." The text doesn't refer to France so he can't figure it out. Omitted in the American Heritage is the photography definition of "f" which simply means "the number which shows the width of the hole the light goes through in the lens." The moral of this is to have enough dictionaries around.

NOTE: It can occur that an accurate definition for a word is not given in any dictionary which is an error in the language itself.

9. A NO-DEFINITION: A no-definition is a "not-understood" word or symbol.

Example: The person reads the sentence "The business produced no lucre." No understanding occurs, as he has no definition for "lucre." The word means:

"money, especially as the object of greed; gain." (Ref: Funk and Wagnalls Standard Dictionary of the English Language) It isn't that he has the word incorrectly, unsuitable or any other way defined, he has *no* definition for it at all. He has never looked it up and gotten it defined. Thus he does not understand it. The definition does not exist for him until he looks it up and gets it clearly understood.

Example: The person sees a dot at the end of a word on a printed page and having no definition for "a period (.)" tends to run all of his sentences together.

10. A REJECTED DEFINITION: A rejected definition is a definition of a word which the person will not accept. The reasons why he will not accept it are usually based on emotional reactions connected with it. The person finds the definition degrading to himself or his friends or group in some imagined way or restimulative to him in some fashion. Although he may have a total misunderstood on the word he may refuse to have it explained or look it up.

Example: The person refuses to look up the word "mathematics." He doesn't know what it means, he doesn't want to know what it means, and he won't have anything to do with it. A discussion of why he refuses to look it up discloses that he was expelled from school because he flunked with violence his first month of his first course in mathematics. If he were to realize that he flunked because he didn't know what he was supposed to study he would then be willing to look the word up.

Example: The person refuses to look up the definition of asterisk (*). On discussion it turns out that every time he sees an asterisk on the page he knows the material will be "very hard to read" and is "literary," "difficult" and "highbrow."

Discussion of why he won't look it up usually reveals and releases the emotional charge connected with it which he may never have looked at before. Properly handled he will now want to look it up, having gained an insight into why he wouldn't.

Any word you come across which fits one or more of the above definitions of a misunderstood word or symbol must be cleared up, using a good size dictionary or more than one dictionary or text book or encyclopedia.

It is catastrophic to go on past or ignore a misunderstood word or symbol as one simply will not understand what he is studying.

A student must discipline himself not to go past misunderstood words. He should learn to recognize from his reaction to what he is reading, especially the mental blankness which usually ensues right after one, that he has gone by a misunderstood. He should look them up and get them fully defined before going on with his reading. Students must be persuaded to do this. It is a self-discipline that has to be learned.

The definitions of "misunderstood" and "not-understood" and their different types, must be clearly understood by a person seeking to clear them in himself and others. The commonest error in Word Clearing is for the person being word cleared to believe that a misunderstood is something he simply does not know. With this limited definition he cannot adequately be word cleared nor can he adequately word clear others. So these definitions of "misunderstood" and "not-understood" should be very well known as it will often be necessary to clarify them to the person being word cleared.

Good reading.

LRH:gal Copyright © 1979 by L. Ron Hubbard ALL RIGHTS RESERVED

L. RON HUBBARD Founder

HCO BULLETIN OF 7 AUGUST 1979

Remimeo Sups Tech

Execs

(Also issued as HCO PL 7 Aug 79 FALSE DATA STRIPPING) ALL STAFF

Product Debug Series 8

Esto Series 36

FALSE DATA STRIPPING

(Ref: The Study Tapes

Dianetic Auditor's Bulletin Vol I Numbers 1-2

STANDARD PROCEDURE Tech Vol 1. pgs. 15-20

Dianetic Auditor's Bulletin Vol I Number 3

HOW TO RELEASE A CHRONIC SOMATIC

Tech Vol 1, pgs. 24-26

NOTES ON THE

LECTURES Pgs. 52-66,112-1 13)

When a person is not functioning well on his post, on his job or in life, at the bottom of his difficulties will often be found *unknown* basic definitions and laws or *false* definitions, false data and false laws, resulting in an inability to think with the words and rules of that activity and an inability to perform the simplest required functions The person will remain unfamiliar with the fundamentals of his activity, at times appearing idiotic, because of these not-defined and falsely defined words.

Verbal hatting is the main source of false definitions and false data. Someone who "knows" tells someone else a definition or a datum. The person now thinks he knows the definition (even though nothing in the field makes any sense to him). The word may not even read on the meter during misunderstood checks because the person "thinks he knows."

A politician is told by an advisor, "It doesn't matter how much money the government spends. It is good for the society." The politician uses this "rule" and the next thing you know, inflation is driving everybody to starvation and the government to bankruptcy. The politician, knowing he was told this on the very best authority, does not spot it as false data, but continues to use it right up to the point where the angry mobs stand him up in front of a firing squad and shoot him down. And the pity of it is that the politician never once suspected that there was anything false about the data, even though he couldn't work with it.

There is no field in all the society where false data is not rampant. "Experts," "Advisors," "Friends," "Families" seldom go and look at the basic texts on subjects, even when these are known to exist, but indulge in all manner of interpretations and even outright lies to seem wise or expert. The cost, in terms of lost production and damaged equipment is enormous. You will see it in all sectors of society. People cannot think with the fundamentals of their work. They goof. They ruin things. They have to redo what they have already done.

You'll find people whose estimate of the environment is totally perverted to the point they're walking around literally in a fog. The guy looks at a tree and the reality of the tree is blurred by the "fact" that "trees are made by God" so he won't take care of the tree because he is convinced.

What we're trying to cure in people is the inability to think with data. This was traced by me to false data as a phenomenon additional to misunderstood words, although the misunderstood word plays a role in it and will have to be allowed for.

When a person is having difficulty in an area or on a post, when he can't seem to apply what he has "learned" or what he is studying or when he can't get through a specific drill or exercise in his training materials, you would suspect he has false data in that area or on those materials. If he is to use it at all effectively he must first sort out the true facts regarding it from the conflicting bits and pieces of information or opinion he has acquired. This eliminates the false data and lets him get on with it.

INABILITY TO HAT

We are looking here at a brand new discovery I have made which is that it can be nearly impossible to hat anyone who is sitting on false data on the subject you are trying to hat him on. This is the *primary* reason people cannot be hatted and False Data Stripping therefore enables a person to be hatted even though other approaches have failed. This is a very valuable discovery—it solves the problem of inability to hat or train.

SOURCES

False data on a subject can come from any number of sources. In the process of day-to-day living people encounter and often accept without inspection all sorts of ideas which may seem to make sense but don't. Advertising, newspapers, TV and other media are packed with such material. The most profound false data can come out of texts such as Stanislavsky (a Russian actor and director); and even mothers have a hand in it, such as "children should be seen and not heard."

Where a subject, such as art, contains innumerable authorities and voluminous opinions you may find that any and all textbooks under that heading reek with false data. Those who have studied study tech will recall that the validity of texts is an important factor in study.

Therefore it is important that any supervisor or teacher seeking to use False Data Stripping must utilize basic *workable* texts. These are most often found to have been written by the original discoverer of the subject and when in doubt avoid texts which are interpretations of somebody else's work. In short, choose only textual material which is closest to the basic facts of the subject and avoid those which embroider upon them.

It can happen, if you do False Data Stripping well and expertly without enforcing your own data on the person, that he can find a *whole* textbook false—much to his amazement. In such a case, locate a more fundamental text on the subject. (Examples of false texts: Eastman Kodak; Lord Keynes treatises on economics; John Dewey's texts on education; Sigmund Freud's texts on the mind; the texts derived from the "work" of Wundt (Leipzig 1879—Father of Modern Psychology); and (joke) a textbook on "Proper Conduct for Sheep" written by A. Wolf.)

USE OF FALSE DATA STRIPPING

False Data Stripping should be used extensively in all hatting and training activities. Current society is riddled with false data and these must be cleared away so that we can hat and train people. Then they will be able to learn useful data which will enable them to understand things and produce valuable products in life.

False Data Stripping can be done on or off the meter. It can be done by an auditor in session, by a Supervisor, Cramming Officer or Word Clearer or by an exec, Esto or any administrator. Students and staff can be trained to do it on each other.

Not a lot of training is required to deliver this procedure but anyone administering it must have checked out on this HCOB/PL and have demoed and drilled the procedure. If it is going to be done on the meter (which is preferable) the person doing it must have an OK to operate an E-Meter.

GRADIENTS

It will be found that false data actually comes off in gradients.

For example, a student handled initially on false data on a particular drill will appear to be complete on it. He goes on with his studies and makes progress for a while and then sometimes he will hit a bog or slow in his progress. This is usually an indication that more false data has been flushed up (restimulated or remembered as a result of actually doing studies or drills). At that point more basic false data will come off when asked for. The reason for this is: when you first give a student false data handling he doesn't know enough about the subject to know false data from the true. When he has learned a bit more about the subject he then collides with more false data hitherto buried. This can happen several times, as he is getting more and more expert on the subject.

Thus the action of stripping off false data can and must be checked for and used in any training and hatting.

The rundown has to be given again and again at later and later periods, as a student or staff member may come up against additional faulty data that has been not-ised. It can be repeated as often as necessary in any specific area of training until the person is finally duplicating and is able to use the correct tech and *only* the correct tech exactly.

THEORY

There is a philosophic background as to why getting off false data on a subject works and why trying to teach a correct datum *over* a false datum on the subject does not work. It is based on the Socratic thesis-antithesis-synthesis philosophical equation.

Socrates: 470 B.C. - 399 B.C. A great Greek philosopher.

A thesis is a statement or assertion.

Antithesis: opposing statement or assertion.

The Socratic equation is mainly used in debate where one debater asserts one thing and the other debater asserts the opposite. It was the contention of Socrates and others that when two forces came into collision a new idea was born. This was the use of the equation in logic and debate. However, had they looked further they would have seen that other effects were brought into play. It has very disastrous effects when it appears in the field of training.

Where the person has acquired a *false* thesis (or datum), the *true* datum you are trying to teach him becomes an antithesis. The true datum comes smack up against the false datum he is hanging on to, as it is counter to it.

In other words, these two things collide, and *neither one will* then make sense to him. At this point he can try to make sense out of the collision and form what is called a synthesis, or his wits simply don't function. (*Synthesis:* a unified whole in which opposites, thesis and antithesis, are reconciled.)

So you wind up with the person either:

- (a) attempting to use a false, unworkable synthesis he has formed, or
- (b) his thinkingness locks up on the subject.

In either case you get an impossible-to-train, impossible-to-hat scene.

GLIBNESS

Probably we have here the basic anatomy of the "glib student" who can parrot off whole chapters on an examination paper and yet in practice uses his tools as a door stop. This student has been a mystery to the world of education for eons. What he has probably done in order to get by, is set up a circuit which is purely memory.

The truth of it is his understanding or participation is barred off by considerations such as "nothing works anyway but one has to please the professor somehow."

The less a person can confront, the more false data he has accumulated and will accumulate. These syntheses are simply additives and complexities and make the person complicate the subject beyond belief. Or the collision of false data and true data, without the person knowing which is which, makes him look like a meathead.

Therefore, in order to cure him of his additives, complexities, apathy and apparent stupidity on a subject, in addition to cleaning up misunderstood words, it is necessary to strip the false data off the subject. Most of the time this is prior to the true data and so is basic on the chain. Where this is the case, when that basic false data is located and stripped the whole subject clears up more easily.

FALSE DATA PRONE

Some people are prone to accepting false data. This stems from overts committed prior to the false data being accepted. The false data then acts as a justifier for the overt.

An example of this would be a student studying past Mis-Us on a subject, cheating in the exam and eventually dropping the subject entirely. Then someone comes along and tells him that the subject is useless and destructive. Well, he will immediately grab hold of this datum and believe it as he needs something to justify his earlier overts.

This actually gets into service facsimiles as the person will use the false data to make the subject or other people wrong.

So if you see someone who is very prone to accepting false data on a particular subject or in general, the answer is to get the prior overts pulled. Then the person will not need to justify his overts by accepting any false data that comes his way.

PROCEDURE

You may not easily be able to detect a false datum because the person believes it to be true. When False Data Stripping is done on a meter the false datum won't necessarily read for the same reason.

You therefore ask the person if there is anything he has run across on the subject under discussion which he couldn't think with, which didn't seem to add up or seems to be in conflict with the material one is trying to each him.

The false datum buries itself and the procedure itself handles this phenomenon.

When the false datum is located it is handled with elementary recall based on 1950 Straightwire. Straight memory technique or Straightwire (so called because one is stringing a line between present time and some incident in the past, and stringing that line directly and without any detours) was developed originally in 1950 as a lighter process than engram running. Cleverly used, Straightwire removed locks and released illnesses without the pc ever having run an engram.

Once one had determined whatever it was that was going to be run with Straightwire, one would have the pc recall where and when it happened, who was involved, what were they doing, what was the pc doing, etc. until the lock blew or the illness keyed out.

Straightwire works at a lock level. When overdone it can key in underlying engrams. When properly done it can be quite miraculous.

STEPS

- A. Determine whether or not the person needs this procedure by checking the following:
 - 1. The person cannot be hatted on a subject.
 - 2. No Crashing Mis-Us can be found on a subject yet it is obvious they exist.

- 3. The person is not duplicating the material he has studied as he is incorrectly applying it or only applying part of it, despite Word Clearing.
- 4. He is rejecting the material he is reading or the definition of the word he is clearing.
- 5. You suspect or the person originates earlier data he has encountered on the materials that could contain false data.
- 6. The person talks about or quotes other sources or obviously incorrect sources.
- 7. He is glib.
- 8. The person is backing off from actually applying the data he is studying despite standard Word Clearing.
- 9. He is bogged.
- 10. He cannot think with the data and it does not seem to apply.
- B. Establish the difficulty the person is having—i.e. what are the materials he can't duplicate or apply? These materials must be to hand and the person must be familiar with the basic true data on the subject being addressed.
- C. If the action is being done metered, put the person on the meter and properly adjust the sensitivity with a proper can squeeze.
- D. Thoroughly clear the concept of false data with the person. Have him give you examples to show he gets it. (This would be done if the person was receiving False Data Stripping for the first time.)
- E. The following questions are used to detect and uncover the false data. These questions are cleared before they are used for the first time on anyone. They do not have to read on a meter and may not do so as the person will not necessarily read on something that he believes to be true.
 - 1. "Is there anything you have run across in (subject under discussion) which you couldn't think with?"
 - 2. "Is there anything you have encountered in (subject under discussion) which didn't seem to add up?"
 - 3. "Is there something you have come across in (subject under discussion) that seems to be in conflict with the material you are trying to learn?"
 - 4. "Is there something in (subject under discussion) which never made any sense to you?"
 - 5. "Did you come across any data in (subject under discussion) that you had no use for?"
 - 6. "Was there any data you came across in (subject under discussion) that never seemed to fit in?"
 - 7. "Do you know of any datum that makes it unnecessary for you to do a good job on this subject?"
 - 8. "Do you know of any reason why an overt product is alright?"
 - 9. "Would you be made wrong if you really learned this subject?"
 - 10. "Did anyone ever explain this subject to you verbally?"

- 11. "Do you know of any datum that conflicts with standard texts on this subject?"
- 12. "Do you consider you really know best about this subject?"
- 13. "Would it make somebody else wrong not to learn this subject?"
- 14. "Is this subject not worth learning?"

The questions are asked in the above sequence. When an area of false data is uncovered by one of these questions one goes straight on to Step F—handling.

- F. When the person comes up with an answer to one of the above questions locate the false datum as follows:
 - 1. Ask: "Have you been given any false data regarding this?" and help him locate the false datum. If this is being done on the meter, one can use any meter reads one does get to steer the person. This may require a bit of work as the person may believe the false data he has to be true. Keep at it until you get the false datum.

If the person has given you the false datum in Step E then this step will not be needed: just go straight on to Step G.

- G. When the false datum has been located, handle as follows:
 - 1. Ask: "Where did this datum come from?" (This could be a person. a book. TV, etc.)
 - 2. "When was this?"
 - 3. "Where exactly were you at the time?"
 - 4. "Where was (the person, book, etc.) at the time?"
 - 5. "What were you doing at the time?"
 - 6. If the false datum came from a person ask: "what was (the person) doing at the time?"
 - 7. "How did (the person, book, etc.) look at the time?"
 - 8. If the datum has not blown with the above questions ask: "Is there an earlier similar false datum or incident on (the subject under discussion)?" and handle per Steps 1-7.

Continue as above until the false datum has blown. On the meter you will have a floating needle and very good indicators.

DO NOT CONTINUE PAST A POINT WHERE THE FALSE DATUM HAS BLOWN.

If you suspect the datum may have blown but the person has not originated then ask: "How does that datum seem to you now?" and either continue if it hasn't blown or end off on that datum if it has blown.

H. When you have handled a particular false datum to a blow, going earlier similar as necessary, you would then go back and repeat the question from E (the detection step) that uncovered the false datum. If there are any more answers to the question, they are handled exactly as in Step F (location) and Step G (handling). That particular question is left when the person has no more answers. Then, if the person is not totally handled on the subject under discussion, one would use the other

questions from Step E and handle them in the same way. All the questions can be asked and handled as above but one would not continue past a point where the whole subject has been cleared up and the person can now duplicate and apply the data he has been having trouble with.

- I. *CONDITIONAL:* If False Data Stripping is being done in conjunction with Crashing Mis-U finding one would now proceed with the Crashing Mis-U finding.
- J. Send the person to the Examiner.
- K. Have the person study or restudy the true data on the subject you have been handling.

END PHENOMENA

When the above procedure is done correctly and fully on an area the person is actually having difficulty with he will end up able to duplicate, understand and apply and think with the data that he could not previously grasp. The false data that was standing in the road of duplication will have been cleared away and the person's thinking will have been freed up. When this occurs, no matter where in the procedure, one ends off the False Data Stripping on that subject and sends the person to the Examiner. He will have cognitions and VGIs and on the meter you will have an F/N. This is not the end of all False Data Stripping for that person. It is the end of that False Data Stripping on the person at that particular time. As the person continues to work with and study the subject in question, he will learn more about it and may again collide with false data at which time one repeats the above process.

NOTE

False data buries itself as the person may firmly believe that it is true. Sometimes the person will have such faith in a particular person, book, etc. that he cannot conceive that any data from that particular source might be false. One artist being false data stripped had received some false data from a very famous painter. Even though the data didn't really add up and actually caused the artist tremendous problems, he tended to believe it because of where it came from. It took persistence on the part of the person administering the False Data Stripping to eventually blow this false datum with a resulting freeing up of the artist's ability to think and produce in the area.

MISUNDERSTOODS

Misunderstoods often come up during False Data Stripping and should be cleared when they do. One would then continue with the False Data Stripping. One person being false data stripped knew he had some false data from a particular source but the false data was a complete blank—he couldn't remember it at all. It was discovered that he had a Mis-U just before he received the false data and as soon as this was cleared up he recalled the false data and it blew.

This is just one example of how Word Clearing can tie in with False Data Stripping.

REPEATED USE

False Data Stripping can be done over and over as it will come off in layers as mentioned before. If False Data Stripping has been done on a specific thing and at some later point the person is having difficulty with a drill or the materials, the stripping of false data should be done on him again.

In such a case it will be seen that the person recognizes or remembers *more* false or contrary data he has accumulated on the subject that was not in view earlier.

As he duplicates a drill or his materials more and more exactly, former "interpretations" he had not-ised, incorrect past flunks that acted as invalidation or evaluation, etc., may crop up to be stripped off.

CAUTIONS

CODE. False Data Stripping is done under the discipline of the Auditor's Code. Evaluation and invalidation can be particularly harmful and must be avoided. All points of the code apply.

RUDIMENTS. One would not begin False Data Stripping on someone who already has out-ruds. If the person is upset or worried about something or is critical or nattery, then you should fly his ruds or get them flown before you start False Data Stripping.

OVERRUN. One must be particularly careful not to overrun the person past a blow of the false datum. The stress in recall is that it is a light action which does not get the person into engrams or heavy charge. Keep it light. If you overrun someone past the point of a blow, he may drop into engrams or heavy charge. Just take the recall step to a blow and don't push him beyond it.

DATE/LOCATE. Date/Locate is another way of getting something to blow. If a false datum does not blow on the recall steps despite going earlier similar, then it could be handled with Date/Locate in session as ordered by the C/S. This would normally be done as part of a False Data Stripping Repair List. Date/Locating false data would never be done except in session as ordered by the C/S or as directed by the False Data Stripping Repair List. The auditor must be totally starrated on Date and Locating and practiced in it before he attempts it.

FALSE DATA STRIPPING REPAIR LIST. The False Data Stripping Repair List is used in session by an auditor when False Data Stripping bogs inextricably or the person is not F/N GIs at exams or gets in trouble after False Data Stripping has been done. A bogged False Data Stripping session must be handled within 24 hours.

NEW STUDENTS. Students who are new to Scientology should not use this procedure on each other as they may be insufficiently experienced to deliver it competently. In this case the Supervisor or someone qualified would administer False Data Stripping to those students who need it.

SUMMARY

The problem of the person who is unable to learn or who is unable to apply what he learns has never been fully resolved before. Misunderstoods were and are a major factor and Word Clearing must be used liberally. Now, however, I have made a major breakthrough which finally explains and handles the problem of inability to learn and apply.

Man's texts and education systems are strewn with false data. These false data effectively block someone's understanding of the true data. The handling given in this HCOB/PL makes it possible to remove that block and enable people to learn data so they can apply it.

With the ability to learn comes stability and the production of valuable products. With stability and the production of valuable products comes the achievement of one's purposes and goals, high morale and happiness.

So let's get to work on stripping away the false data which plagues Man, clogs up his ability to think and learn and reduces his competence and effectiveness. Let's increase the ability of individuals and the human race.

L. RON HUBBARD Founder

LRH:gal Copyright © 1979 by L. Ron Hubbard ALL RIGHTS RESERVED

HUBBARD COMMUNICATIONS OFFICE Saint Hill Manor, East Grinstead, Sussex

HCO BULLETIN OF 19 AUGUST 1979

Remimeo
Exec Hats
Tech & Qual
HAS Hat
Dir I&R
LRH Comm Hats

(Also issued as an HCO PL of same date same title.)

HIGH CRIME—ADDITION

HIGH CRIME CHECKOUTS AND WORD CLEARING

Ref: HCOB 24 Oct 76R C/S Series 96R

(Modified by this HCOB/PL)

HCOB 30 Jan 73RB Word Clearing Series 46RB

METHOD 9 WORD CLEARING THE

RIGHT WAY

HCOB/PL 26 Mar 79R Esto Series 35R

Rev. 25.5.79 Word Clearing Series 60R

MISUNDERSTOOD WORDS AND

CYCLES OF ACTION

HCOB 16 Jul 79 Product Debug Series 5

Word Clearing Series 63 THE "ELUSIVE" MIS-U OR CRASHING MIS-U

HCO PL 8 Mar 66 HIGH CRIME

HCO PL 4 Apr 72R III ETHICS AND STUDY TECH

For many years the top auditors, Case Supervisors and Supervisors have used Word Clearing in their High Crime checkouts, but until now there has not been an issue that makes this a mandatory action.

From now on, High Crime checkouts require Word Clearing in addition to starrates. The miracle results of Word Clearing make all the difference in the world to the quality of technical delivery.

CONSEQUENCES OF NO WORD CLEARING

Lack of Word Clearing has recently brought about some false declares and a return of Quickie Grades.

In many orgs it was found that new HCOBs were not being word cleared AT ALL.

The right thing to do is make full use of Word Clearing technology.

WORD CLEARING REQUIREMENTS

From the date of this issue the Qualifications Division, when giving High Crime checkouts, must require *at least* Method 9 Word Clearing on the materials in addition to starrates and drills. Qual should employ other methods of Word Clearing such as Methods 2, 3, 4, 5, 6, 7 or 8 when deemed necessary to ensure full understanding of the materials being High Crimed. Methods 2, 4 and 5 are very effective in the hands of a Word Clearer who is expert in reading an E-Meter. Method 9 is stressed here and made mandatory because it can be applied easily and is probably the top key method of Word Clearing today.

Where False Data Stripping, Crashing Mis-U tech, O/W handling and service facsimile tech are available and in use these must be employed where needed in checkouts.

The point is that Qual must make full use of Word Clearing in all High Crime checkouts and the student, interne or staff member must be word cleared to where he honestly has no misunderstood words on the materials.

FORMER HIGH CRIME CHECKOUTS

Where High Crime checkouts have been done previously and attested they remain valid. But, if the auditor, Case Supervisor or Word Clearer is later crammed on those materials the cramming must include full Method 9 Word Clearing of the materials on which he goofed and other Word Clearing as decided by Qual.

TECHNICAL RESULTS

The technology works when it is applied exactly.

Exact application depends on complete understanding.

Complete understanding depends on freedom from misunderstood words.

L. RON HUBBARD Founder

Assisted by Commodore's Staff Captain

LRH:PS:gal Copyright © 1979 by L. Ron Hubbard ALL RIGHTS RESERVED

HUBBARD COMMUNICATIONS OFFICE Saint Hill Manor, East Grinstead, Sussex

HCO BULLETIN OF 21 AUGUST 1979

Remimeo All Courses Ds of T Supervisors STOs Cramming Offs Tech Div Qual Div

TWINNING

(CANCELS: BTB 16 Mar 71 STUDENT AND COURSE MORALE, TOUGH CHECKOUTS & COACHING)

Cancellation of Issues Canceling Twinning

The following BPLs and HCO PLs which canceled issues on twinning, or canceled or suspended twinning itself, are now CANCELED:

- 1. HCO PL 29 Jul 72 II FAST FLOW IN TRAINING written by Training and Services Aide. Though the issues it canceled remain canceled, this HCO PL itself was canceled by BPL 10 Oct 75 X CANCELLATION OF POLICY LETTERS 1972 and remains so.
- 2. HCO PL 31 Aug 74 FAST FLOW TRAINING REINSTATED which suspended twin training or checkouts, was previously canceled and remains so.
- 3. BPL 18 Oct 76RD, Rev. 10.9.78 URGENT, IMPORTANT, SUCCESSFUL TRAINING LINEUP, which canceled requirements of twin training or checkouts for Academy, has been canceled and replaced by HCO PL 25 Sep 79 I URGENT, IMPORTANT, SUCCESSFUL TRAINING LINEUP.

THERE ARE NO VALID BPLs OR HCO PLs NOW EXISTING WHICH CANCEL TWINNING.

"Twinning" is the pairing up of two students training on the same subject to work together on their materials.

It is a Scientology innovation in training. For years it was used highly successfully when done correctly and as a standard action on Scientology courses.

Recently I discovered a big WHY behind course failures. That is that twinning as a subject and practice has become confused and fallen into misuse or fallen out completely and one of the reasons behind that is that a number of HCOBs on twinning were canceled and no one issue exists that covers the subject in its entirety.

THIS HCOB REINSTATES TWINNING FIRMLY AND WITH EMPHASIS.

It is NOT subject to cancellation.

It fully lays out the purpose of twinning, the basics and rules and correct use of twinning, when and how it is done, the responsibility of twins and the responsibility of the Supervisor and the handling of twinning bugs.

It re-establishes mandatory twinning on all practical courses, such as the TRs

Course, or on the practical sections of a course, such as E-Meter Drills. It also covers twinning in some areas of theory study where it is obviously called for, such as Method 9 Word Clearing when done between students.

BACKGROUND

In 1954 we found that when you teamed up students of comparable case level and ability they then made progress. When we find something that is that workable we put it to use. Twinning was installed as a fundamental part of the Scientology system of training and it immediately and effectively brought up the participation and action levels of entire course rooms of students. Students grasped the application of the materials faster. It gave us results.

Originally twinning was used almost exclusively on practical drills. Later, in the early '60s, it was carried over into twin checkouts on theory. Still later, with the advent of Word Clearing, applied study tech and fast flow, twinning as a broad mandatory action for all students on theory was canceled.

Even so, some orgs continued twinning students unnecessarily on admin courses and some theory courses and were not enforcing twinning on courses where it is mandatory, such as a TRs Course.

Twinning on practical courses and practical actions has never been canceled by me and was never intended to be canceled. However, a line in a BPL (BPL 18 Oct 76RD Rev. 10.9.78 URGENT, IMPORTANT, SUCCESSFUL TRAINING LINEUP) which stated: "Requirements of twin training or checkouts for Academy are canceled" caused twinning to be dropped out even on practical drills in some areas and threw a confusion into the scene in other areas. The above BPL has now been canceled with a vengeance and is replaced by HCO PL 25 Sept 79 I URGENT, IMPORTANT, SUCCESSFUL TRAINING LINEUP.

And this bulletin restores twinning to its rightful place in training as the vital tool that it is.

WHY TWINNING?

One reason twinning is so vital is that it brings those people who have sunk back into their First Dynamic up out of their First Dynamic and onto the Third. It gives the student a terminal to work with. It puts students into communication, into doingness and participation. One doesn't learn by being a spectator. Twinning not only gets students extroverted but also gets them to take some responsibility for their fellow man. These are factors that are sadly lacking in modern permissive education.

TWINNING VERSUS MODERN PERMISSIVENESS

With twinning we are cutting right across modern "permissive" teaching.

The modern tendency is to just let everybody do as they please and put their attention on whatever they please. This is the "think" of the day, and it is in in most basic school systems and has spread as well into many different fields.

Probably someone somewhere thought it would be much quicker and easier and require much less confront to just let a student sit there permissively, with his attention wandering around in the total significance of it all and then claim he had passed the subject when he had never gone near it.

It is a symptom of people who can't confront not to make anyone else confront.

We don't buy this. It is totally batty. The creeping disease of permissiveness, non confront and spectatorism is simply a part of "the beautiful world of irresponsible slop." It has no place in Scientology training.

Real twinning, enforced, effectively pulls the student right up out of the vague permissiveness of modern think and lands him with some responsibility right from the start. With that he can be honestly trained.

CAUSE AND EFFECT

A person being trained is mainly working on an inflow basis. Day after day it is inflow, inflow, inflow. This tends to put him at effect.

In twinning, the person can balance his inflow with outflow. This keeps him from going totally into effect. It puts some cause into the scene.

A person, when he is expected to apply knowledge or skills, must, of course, be at cause. When he is trained totally at effect, he can get into what is called a "stuck flow" phenomenon whereby he can't outflow the subject. Yet, if he is ever going to apply it, he is going to have to outflow it.

Twinning has the virtue of balancing inflow and outflow. It will be found that when the person comes to apply the tech, he is already able to outflow if he was trained using twinning.

WHEN TO TWIN

It is not necessary to twin students on admin courses, nor, as a general rule, on tech theory courses. You ensure the student is applying study tech and is not going past misunderstood words and you let him get on with it.

Practical and practical courses are another matter.

Mandatory Twinning

Twinning is mandatory on those courses where the essence of the course is to train the student in the practical application of the data. This would include the TRs Course, any Upper Indoc and Objectives Course, a specialized E-Meter Drills Course and courses of a similar nature.

Even though such courses also include theory, the final objective of such a course is a person trained and drilled in the doingness involved and twinning is absolutely essential for this purpose.

Thus, on such a course, twins are assigned at the beginning of the course and they remain assigned through to the completion of that course. We call it "assigning twins in concrete." One does not musical chair twins, once assigned, nor allow them to drift from one twin to another.

The whole essence of twinning is to get two students to work together, to assist each other and take responsibility for getting each other successfully through the course.

Twinning On Practical Sections Of Courses

On certain courses containing both theory and practical, such as Academy Levels, you would not necessarily twin students on the theory section of the course. You would, however, definitely and mandatorily twin them on the practical sections.

For example, twinning is a must on E-Meter Drills, or such actions as assessment drilling, drilling of special rundown procedures where this is called for, Learning Drills, Obnosis Drills and other practical applications.

Twinning On Word Clearing

One always twins students where Method 9 Word Clearing is to be done between the students themselves and not by a Word Clearer.

Similarly, Method 8 Word Clearing is twinned, on exactly the same turn-about basis as described in Method 9. (Ref: HCOB 30 Jan 73RB Rev. 1.6.79 Word Clearing Series 46RB METHOD 9 WORD CLEARING THE RIGHT WAY)

An example of turn-about on Method 8 would be: First twin clears word "a." Second twin then clears word "a" AND word "b." First twin then clears word "b" AND word "c," etc. You do two actions consecutively every time.

Twins may also be assigned to get each other through other methods of Word Clearing in this way.

Henceforth, on courses such as the Primary Rundown, where Word Clearing is the essence of the course, twinning is mandatory.

Wherever twins are assigned, whether for an entire course or for practical sections of a course, the rules of twinning apply.

ASSIGNING TWINS

The Supervisor is responsible for assigning twins.

He should take care to team up students of comparable case level and training and abilities inasmuch as possible. In this way both twins make the best progress. Twinning a very fast student with a slow student should be avoided, if possible, as it can be frustrating and upsetting to both students. This must never be used as an excuse NOT to twin students. However, ideally, one matches them up according to their capabilities and twinning goes smoothly and produces best results when this is done.

In some rare instances it may be necessary to reassign twins who have been incorrectly paired. But it should not be necessary if care was taken in teaming them up correctly to begin with.

Otherwise, once assigned, twins work together through to successful completion of the course or activity.

TURN-ABOUT

THE RULE OF TWINNING IS THAT IT IS DONE ON A "TURN-ABOUT" BASIS.

"Turn-about" is done as follows:

One student coaches his twin through a drill or a section of a drill. They then turn-about and the second twin does the same drill or section of that drill PLUS the next drill or next section of the drill. They then turn-about again, with the first student doing the drill his twin has just done PLUS the one following.

The same system applies in Method 9 or Method 8 Word Clearing. One twin clears a word or M9s a paragraph or section of the text. They turn-about and the second twin clears the word or M9s the paragraph or section PLUS the following one. They turn-about again, with the first twin now clearing or M9ing the word or section his twin just cleared PLUS the one following.

Turn-about is applied as well to starrate checkouts where these are called for. It may be done by checking out an entire bulletin on one's twin before the turn-about is done. Or, where a very long text is to be starrated, the turn-about can be done after each section.

With the turn-about system one person is not constantly leading and misunderstoods are kept picked up between twins. The twins keep apace with each other, we don't get unbalanced flows and both are kept progressing.

THE TWIN'S RESPONSIBILITY

A TWIN IS RESPONSIBLE FOR SEEING THAT THE STUDENT WITH WHOM HE IS TWINNED KNOWS AND CAN APPLY THE MATERIAL HE HAS STUDIED .

Twins must be made aware of this responsibility at the onset of the course.

The twin word clears his fellow student. He listens to his sentences and sees that they are correct and fit the definition of the word being cleared. He makes sure his twin understands the materials. If the student doesn't know them cold, the twin helps the student find his misunderstood words and gets him through any difficulties.

Twins do practical drills together. They coach each other to wins and certainty in applying the materials 100% correctly.

If a student flunks a Supervisor checkout on materials he's been passed on by his twin, both students get a flunk. The twin must have a misunderstood himself if he missed the other student's goof.

Morale and Production

MORALE depends on production.

PRODUCTION, in training, is the evidence of the demonstration of competence.

MORALE IS UP WHEN COMPETENCE IS DEMONSTRATED.

MORALE IS UP WHEN PRODUCTION IS UP.

Morale isn't necessarily built by being "nice." Twinning actions *are* carried out with good ARC, but being "nice" is not enough.

A student getting a good stiff coaching session from his twin and passing—or getting a good, stiff checkout and passing, feels great. He has really accomplished something. He *knows* that he knows the data or drill.

A student who gets poor or nonstandard coaching or checkouts feels and knows that he has been cheated. If his twin is just being "nice" he doesn't win and doesn't appreciate the checkout. His morale will be down.

One keeps his twin's morale and production high. One gives him tough standard coaching sessions so he *becomes* competent. One gives him tough standard checkouts so he KNOWS HE HAS DEMONSTRATED HIS COMPETENCE IN THE MATERIALS. It is always done with good ARC.

It must be real to student and Supervisor alike that twinning is not a namby-pamby, brush-off activity.

One is responsible for getting his twin *through* the course. If one twin goes to Review, the other goes to Review. If one twin goes to Ethics, the other goes to Ethics. If one twin should blow, the other twin must go and get him. One is responsible for getting his twin *through* the course.

There have been cases in the past where one twin worked like mad to get the other twin through an extensive section right at the end of the course. The other twin then

simply went off and would not do the same so the first student could also finish the course.

IT IS NOW FIRM POLICY THAT WHERE SUCH AN INSTANCE OCCURS, THE STUDENT WHO ABANDONED HIS TWIN JUST BECAUSE HE HIMSELF WAS FINISHED MAY *NOT* BE CERTIFIED

AND MAY *NOT* BE GIVEN A COURSE COMPLETION UNTIL HE HAS COMPLETED HIS TWIN.

Twins are responsible for getting each other *through* the course.

THE SUPERVISOR'S RESPONSIBILITY

It is the Supervisor's responsibility to enforce twinning per the points in this bulletin.

He assigns twins, pairing them according to their capabilities.

He ensures twinning is being done by the book, on a turn-about basis, with *both* twins making progress.

He makes sure twins are wearing their hats as twins and taking responsibility for getting each other through, exactly as laid out in course materials.

A "double flunk" is given when a student flunks a Supervisor checkout on materials his twin has passed him on. "Double flunk" means the student and his twin are both flunked in such a case, as, if the twin has missed the student's goof, he must have misunderstoods of his own.

The Supervisor maintains high tech standards by adhering firmly to this system and when he must double flunk he makes sure *both* twins get handled on the goof.

A situation can occur where a student and his twin get into a "games condition," one with the other. This gives a no-progress, problem situation. The students who are twinned are not both working toward the same goal but one is in opposition to the other in some way. This gives no progress, no wins, no production, no demonstration of competence being permitted and low morale.

It is the responsibility of the Supervisor as well as the twinned students to not permit such a situation to occur. With any failure of a twin to be a twin and assume that responsibility, the Supervisor gets the student checked out on this bulletin and any other applicable course material and ensures the student is fully handled.

To keep the course morale high, Supervisors must insist on production and on the demonstration of competence on all materials by the student and his twin.

In a case where a student gets sent to Review or Ethics, the Supervisor must uphold the rule that his twin *always* gets sent as well. He ensures that any blown student is recovered by his twin. In all such cases the Supervisor keeps track of his students and ensures they're handled and gotten back on course rapidly.

A Supervisor who understands the WHY of twinning and sees it is carried out standardly is going to produce causative, responsible graduates who can apply what they have learned.

EMPHASIS ON NO VERBAL DATA

All students should be made aware, from the beginning of training, that the answers to their questions are in their course materials or other source references.

The issues on verbal tech, HCOB 9 Feb 79 HOW TO DEFEAT VERBAL TECH and HCOB 15 Feb 79 VERBAL TECH PENALTIES, should be well-known in the course room.

Even so, students, particularly when they are new, sometimes get into an exchange of verbal data or opinion while they are twinning. A Supervisor must be on the alert for this and step in to handle at once when he observes it happening. He uses study tech to straighten the scene out and always refers the students to the above mentioned HCOBs on verbal tech.

Twinned students, of course, bear a responsibility for not spreading verbal tech, neither between themselves nor to anyone else, for that matter. A twin always refers his fellow student to source materials.

HANDLING BUGS ON TWINNING

The main twinning bugs which could arise are those which were encountered earlier on the Saint Hill Special Briefing Course. One twin would get sent to Ethics or Cramming or Review and the other one then had no twin. Thus, twinning could get to be a little bit unpopular and could block somebody from finishing the course unless these factors are handled.

The remedy for this sort of thing is to send *both* twins to Ethics, *both* twins to Cramming, *both* twins to Review and if anybody blows, send his twin after him. In other words, we don't buy the idea that everybody is totally irresponsible for everybody else in this wonderful First Dynamic world. This is not a mere expediency. It takes only a good, straight look at the purpose and WHY of twinning to recognize the value of this system. Those who do recognize its value will enforce and maintain it.

There is another situation which could act as a bug in twinning. What happens when one twin actually does disappear from the scene totally, in spite of checkouts and crammings and ethics? What do you do with the remaining twin? Unhandled, it can stop a course for a student, so handled it must be and with no time wasted. You don't let the odd twin rattle around on his own for very long.

If he's not too far advanced into the course he can be twinned with an oncoming student. (A well-run course room will always have new students enrolling.) Every effort is then made to get the newcomer caught up with his twin as rapidly as possible.

But what of the more advanced student who loses a twin? If there's absolutely no other single terminal to team him up with, there is still a solution far preferable to having him continue on his own. You match him up with a set of twins of comparable ability and advancement to his and you turn that twinship into a trio. Once formed, you run that trio as tightly as you would any twinship. The turn-about system would then need to be adjusted to a "round robin." (Example: A coaches B. B coaches C, C coaches A.) And it would then reverse. This is more easily seen if it is diagrammed:

A coaches B on the 1st action (drill, definition, etc.)	B
B coaches C on the 1st action	C
C coaches A on the 1st action	A
And then it reverses.	
B	C coaches B on the 2nd action

A	B coaches A on the 2nd action
CAnd now it reverses back.	A coaches C on the 2nd action
A coaches B on the 3rd action	B
B coaches C on the 3rd action	C
C coaches A on the 3rd action	A

And now it would reverse back again (C coaches B. etc.) and so on through the drill, definition or M9 section.

All the rules of twinning then apply to these three. You "assign the trio in concrete" and you ensure they keep advancing. Again, the point here is that we operate on the Third Dynamic where one does take some responsibility for his fellow man.

HANDLING BOGGED STUDENTS AND THEIR TWINS

When a bogged student cannot be handled in the course room with standard Word Clearing and study tech and he is sent to Cramming, Review or, where indicated, to Ethics, his twin is also always sent.

The idea is not only to keep the twins together and taking responsibility for each other but to also correct and repair *both* of them as needed.

In other words, one twin doesn't simply sit there and observe the other twin being handled. The twin of a bogged student will also require handling in Review, Ethics, or Cramming himself. If a student has ended up on Review lines, it must be assumed that the twin has goofed as a twin and has misunderstoods on the course materials. This must be sorted out and resolved by the Dir Review when the twins route through Review.

The Dir Review determines, by interview, what the trouble is and how it should be resolved. This is done on an individual basis for each twin.

For example, the bogged student may need Word Clearing or a Word Clearing Correction List and his twin may need to restudy this twinning bulletin or other course materials.

In Ethics, for example, a student may be involved in some sort of out-ethics situation, such as continually being late for course. In any ethics situation one would look for the possibility of mutual rudiments between twins. Whether or not mutual ruds exist, the twin would always be given some handling in regard to his responsibility in the situation.

In the above example, the Ethics Officer might handle the student with an amends project. He would then go over with the twin the matter of *his* responsibility and what steps *he* could take to ensure the student gets to course on time. The twin would then get the student through his amends, get through his own handling, whatever its nature and the two of them would then go back to course.

The twin sees the student through his review, cramming or ethics cycle and, whenever possible, is used to help the student get through it. He also receives appropriate handling himself.

THE RULE IS: WHEN ONE STUDENT BECOMES BOGGED, HIS TWIN IS ALWAYS SENT WITH HIM TO CRAMMING, REVIEW OR ETHICS.

In the rare case where a student is going to require extensive handling in Review or Ethics, such as case handling or suspension from course where such would be truly warranted, the Dir Review or Ethics Officer may send the other twin back to course to be retwinned with another student.

The Supervisor always checks up on any students who have been routed off course temporarily. He must keep himself informed as to their whereabouts and progress on correction lines and see that they are returned to course corrected, as rapidly as possible. He does not allow any student or twin to simply drop off his lines with an incomplete course, unhandled or unaccounted for. Any twin has the responsibility of getting himself and his fellow student back onto the course as well.

Once students get the idea that their own progress on a course depends utterly on the quality of their twinning you will start to see some quite magical results. They're now out of the irresponsibility of it all and operating on the Third Dynamic.

It simply takes standard supervision plus REAL TWINNING.

That is the winning combination.

So enforce twinning.

It will show up in F/Ning students and high and genuine course completions, which any Supervisor, any org. any graduate can be proud of.

And I will be proud of you, too.

L. RON HUBBARD Founder

LRH:gal Copyright © 1979 by L. Ron Hubbard ALL RIGHTS RESERVED

HUBBARD COMMUNICATIONS OFFICE Saint Hill Manor, East Grinstead, Sussex

HCO BULLETIN OF 23 AUGUST 1979 Issue I

Remimeo Word Clearers Cram Officers Supervisors Estos

Word Clearing Series 65

Tech Qual

Product Debug Series 6

CRASHING MUS, BLOCKS TO FINDING THEM

Ref: HCOB 17 Jun 79 CRASHING MIS-Us: THE KEY

TO COMPLETED CYCLES OF ACTION AND PRODUCTS

HCOB 8 Sep 64 OVERTS. WHAT LIES BEHIND

THEM?

HCOB 7 Aug 79 FALSE DATA STRIPPING

HCOB 7 Jul 64 JUSTIFICATIONS HCOB 21 Jan 60 JUSTIFICATION

HCOB 5 Sep 78 ANATOMY OF A SERVICE FAC

SIMILE

HCOB 6 Sep 78II SERVICE FACSIMILES AND

ROCK SLAMS

HCOB 6 Sep 78III ROUTINE THREE SC-A FULL

SERVICE FACSIMILE HAND LING UPDATED WITH NEW ERA

DIANETICS

It may occur in Crashing MU finding that no Crashing MU can be found even though it is obvious from the person's inability to complete a cycle of action or get out a product that a Crashing MU must exist.

It is vital, in attempting to find someone's Crashing MUs, that one does not abandon the search simply because, on enquiry, the person is unable to come up with anything. It may take skill and hard work to uncover the Crashing MU but it must be found, no matter how arduous the search. The completion of the cycle of action and the accomplishment of the product depend on locating and clearing up the Crashing MU that is getting in the way.

Crashing MUs can be buried. They can be buried by

- A) Other MU words
- B) Overts or withholds
- C) False data
- D) Justifications
- E) Service facsimiles.

Any one of A, B. C, D or E above or a combination of these can prevent one from finding the Crashing MU. One handles by

- a) Clearing up the other MUs
- b) Pulling the overts or withholds

- c) Stripping off the false data
- d) Getting off the justifications
- e) Handling the service facsimile or sending the person to an auditor to get audited on it.

If the Word Clearer came across the situation where no Crashing MU could be found despite obvious indications that one existed, he would check for each of the above blocks in turn and handle anything there was to handle on each point. After handling one of the above blocks, he would recheck for the Crashing MU and if still not available to be found and cleared, he would proceed to check the next block and so on until the Crashing MU was found and cleared. One would check for the blocks in the sequence given (A-E) and only go so far as necessary to uncover the Crashing MU.

CRASHING MUs

The full handling of a Crashing MU itself will be found in:

HCOB 17 Jun 79	CRASHING MIS-Us: THE KEY TO COMPLETED
	CYCLES OF ACTION AND PRODUCTS
HCOB 18 Jun 79	THE CRASHING MIS-U REPAIR LIST—LC1
HCOB 16 Jul 79	THE "ELUSIVE" MIS-U OR CRASHING MIS-U
HCOB 26 Mar 79RA	MISUNDERSTOOD WORDS AND CYCLES OF
	ACTION—MU WORDS AND NO PRODUCTS
HCOB 7 Jul 79	CRASHING MIS-U DEFINITION

A. OTHER MISUNDERSTOODS Ref: Word Clearing Series

The person may have MUs and confusions which are obscuring the *Crashing* MU. In attempting to find the Crashing MU one might have to find and clear these other MUs before the person can locate the Crashing MU which has been buried by these other MUs and which is hanging up the cycle of action or the product.

A Crashing MU is a MU that crashes a subject and crashes a person. It is straight on the subject-line that is giving trouble and is totally blocking the person's comprehension of the subject. This is not to be confused with other MUs. These would include grammatical MUs, MUs on disrelated subjects or MUs on simple words. A Crashing MU is quite different. It is directly on the subject and it totally blocks the person's understanding of the subject and stops any cycles of action or products on that line.

HANDLING: Other MUs obscuring the Crashing MU are located and cleared using any of Word Clearing Methods 2-9 or a combination of these. One might have to do Method 2 and Method 4 on certain materials, for example, before the Crashing MU can then be located. Method 9 is a very thorough and fruitful method of word clearing materials. By whatever method, the MUs are found and cleared. Any MUs that come up during Crashing MU Finding are immediately cleared. This does not mean, however, that one has found the Crashing MU. One has simply unburdened it.

B. OVERTS AND WITHHOLDS Ref: Academy Class II Materials

As covered in HCOB 8 Sep 64 OVERTS, WHAT LIES BEHIND THEM?, overts and withholds can enter in after the person encounters a misunderstood word or symbol on the subject or in the area. Having committed the overt, the person may now be withholding so hard that it can become impossible to get his attention onto the MU word that comes earlier in time and is more basic than the withhold.

An example of this would be someone who had broken a machine as a result of trying to operate it over his MU on how it worked. His attention would become so caught up with withholding this overt that he might not be able to confront the area at all, let alone find the underlying Crashing MU.

The person's withholds on the subject of the area not only prevent him from talking about it sensibly to the person trying to find his Crashing MUs, but also tend to withhold him from the subject itself. He won't be able to think well on that subject because he is withholding data concerning it. The person might also be frightened of punishment or discipline if he did reveal his overt. Therefore, communication with the Crashing MU finder or the subject, also may block up his memory or his ability to think on the subject and so a Crashing MU can be buried totally out of sight.

HANDLING: The handling of O/Ws would depend on whether or not one was using a meter for the Crashing MU finding.

In metered Crashing MU finding one would ask:

"Concerning (subject under discussion) is there anything you are withholding?" and if it was reading one would handle per HCOB 11 Aug 78, I, RUDIMENTS, DEFINITIONS AND PATTER. Suppress and False could be used as needed.

One could also check and handle:

"Concerning (subject under discussion) have you committed any overt?"

"Concerning (subject under discussion) has a withhold been missed?"

In nonmetered Crashing MU finding one could ask the person if he had any overt or withhold concerning the subject under discussion. Very often, if one is in good communication with the person and there is no accusativeness or duress, he will say, "Well, actually, I didn't want to tell anyone but I lost all the ruddy rods," or whatever the withhold was. In nonmetered asking for overts or withholds one must get the person meter checked immediately afterwards to ensure nothing gets missed. It goes without saying that a person can get very misemotional or blow or get very angry with the Crashing MU finder if you miss a withhold on him. So don't be surprised if you get a sudden blow-up when you use unmetered overt or withhold questions.

C. FALSE DATA Ref: HCOB/PL 7 Aug 79 FALSE DATA STRIPPING

A person who has been given and has accepted false data or false definitions on a subject may become convinced that he "knows" the words when in fact the data and definitions may be entirely false. This may even prevent the misunderstoods from reading on the meter. It can certainly bury a Crashing MU because the person's certainty that he "knows" the data will prevent him from looking for the Crashing MU which is blocking him from getting products.

HANDLING: One handles false data by stripping it off exactly per HCOB/PL 7 Aug 79 FALSE DATA STRIPPING. This is a procedure which locates the false data and then blows it by recall. It is an extremely effective way of getting off the false data which is blocking the person's understanding of a subject by giving him a false understanding.

D. JUSTIFICATIONS
Ref: HCOB 21 Jan 60 JUSTIFICATION
HCOB 7 Jul 64 JUSTIFICATIONS

A person can have a defense mechanism whereby he justifies having a Crashing MU by giving reasons why it is OK not to understand the subject or area. He explains

why he doesn't have to understand and makes others wrong for trying to set him straight on it. Examples of this would be:

"I'm new and haven't been at it too long."

"I have to spend so much time on my post, I don't have time to learn about it."

"Only a professional could really understand this."

"No one really knows anything about that subject anyway."

"They keep changing the terminology so how could I learn it."

HANDLING: The handling of justifications is covered in HCOB 7 Aug 79 FALSE DATA STRIPPING which has several questions in the section on locating the false data which are designed to pull off the person's justifications for failure to understand a subject or inability to turn out professional products in an area. Basically the questions ask for anything that makes it OK not to know a particular subject or not to get results with that subject. When the justifications are located they are blown with recall, just as with false data in general.

If there are no justifications present or if the trouble does not resolve with pulling off justifications, then it will be handled with the next section—service facsimilies—since justifications as used here are really a specialized kind of self-serving service facsimile. Justifications and service facsimiles are actually cousins.

E. SERVICE FACSIMILIES

Ref: Academy Class IV Materials

HCOB 5 Sep 78 ANATOMY OF A SERVICE FACSIMILE
HCOB 6 Sep 78 II SERVICE FACSIMILES AND ROCK SLAMS
HCOB 6 Sep 78 III ROUTINE THREE SC-A FULL SERVICE

FACSIMILE HANDLING UPDATED WITH NEW ERA DIANETICS

A service facsimile is an idea someone uses to make himself right and others wrong. These ideas are held in by engrams. For the purposes of Crashing MU finding, they can be handled by recall.

If you are trying to find someone's Crashing MU and he has a service facsimile getting in the way, then his efforts will be taken up entirely with trying to make himself right and you and others wrong and you will not be able to get to the Crashing MU. He would even feel made wrong if a Crashing MU was found.

One person who was being checked for a Crashing MU in an area in which she was goofing could not even see her goofs, let alone a Crashing MU. Eventually she admitted that she had the idea that she could not be wrong regarding this particular subject. When this was spotted and cleared up the Crashing MU could be located and the whole area straightened out.

HANDLING: If the person is manifesting the symptoms of a service facsimile or if the failure to find a Crashing MU where one obviously must exist is not resolved with A-D above, then the Word Clearer would ask, "Is there some idea you are using which makes you right and others wrong?" and two-way comm with him about it without getting into listing for an item. Usually the person will give up the service facsimile and realize that he has been making himself right and others wrong. He will feel very relieved to have spotted it and will be able to look for and find his Crashing MU. If, however, the service facsimile does not come up on request and two-way comm, then the person should be sent for handling by an auditor on service facsimiles.

The remedies given in this HCOB must be understood to be remedies for inability to locate the Crashing MU—they are not substitutes for standard application of the tech of finding and clearing Crashing MUs.

One would always begin with the standard approach to finding the Crashing MU and, if none was found, only then would one check for and handle each of the blocks given above in the sequence given.

If one found something on any of A-E above, one would handle it and then check again for the Crashing MU. One does not automatically check all of A-E. The sole idea is to handle whatever is burying the Crashing MU and as soon as that has been achieved one returns to Crashing MU finding.

If half way through the False Data Stripping, for example, the person realizes he has had a Crashing MU on , then that's it. You wouldn't now continue the False Data Stripping. You would complete the step you were on and then end off.

The same goes for any of the remedies. As soon as the Crashing MU is found or findable, the purpose of the remedy has been achieved and that would be it.

As it is fatal to miss a withhold on someone, it is very important that any withhold pulling done is thorough and goes to real VGIs whether it is metered or unmetered. Withhold pulling off the meter must be followed by a meter check, whether anything is found or not.

Similarly in asking for a service facsimile it is possible to start the person listing and if he gets sick or caves in later one must assume that this has occurred and get the action repaired in session rapidly.

NOTE: Of course if the person is PTS and dramatizing creating problems, you may not be able to get anywhere at all until he has been run on Clay Table de-PTSing to full EP.

These cautions are not given here to make it look difficult or dangerous to do Crashing MU finding. It is usually very straightforward. However, if one is going to get results every time, he must be aware of the possible errors or barriers that he may run into and should know how to handle them.

SUMMARY

Sometimes Crashing MU finding draws a blank even though there is plenty of evidence that a Crashing MU exists.

Other misunderstoods, overts or withholds, false data, justifications and service facsimiles can bury the Crashing MU.

If one runs into this situation, one must not abandon the Crashing MU finding as the person will continue to have difficulty and will not get out his products.

The answer is to handle the blocks that are preventing the Crashing MU from being found and then find and clear the Crashing MU.

Then one can get the spectacular results of this miracle tech every time.

L. RON HUBBARD Founder

LRH:gal Copyright © 1979 by L. Ron Hubbard ALL RIGHTS RESERVED

HUBBARD COMMUNICATIONS OFFICE Saint Hill Manor, East Grinstead, Sussex

HCO BULLETIN OF 23 AUGUST 1979 Issue II

Remimeo Tech Qual C/Ses

Product Debug Series 10

PRODUCT DEBUG REPAIR LIST

Ref: HCO PL 23 Aug 791 Product Debug Series 1,

Esto Series 37

DEBUG TECH

HCO PL 23 Aug 79 II Product Debug Series 2,

Esto Series 38

DEBUG TECH CHECKLIST

Product Debug Series

The purpose of this list is to repair a messed up Product Debug (as covered in HCO PL 23 Aug 79 I Product Debug Series 1, Esto Series 37 DEBUG TECH and HCO PL 23 Aug 79 II Product Debug Series 2, Esto Series 38 DEBUG TECH CHECKLIST).

In the event of somebody getting messed up because of faulty debugging, use this list to clean up the BPC and then get the person back to complete the debug actions.

1150 0	not to clean up the BT c and then get the person back to complete the debug actions.		
	This list is done in session by an auditor and is assessed Method 3.		
	Preface each line with: "On your Product Debug handling"		
	Each reading line is taken to F/N per the instructions.		
	Any R/S turned on on this list must be immediately reported to the Ethics Office		
	Any such assessment sheet as this must be placed in the person's pc folder.		
PC's	NAME:DATE:		
AUD	OITOR:		
SEC	TION 1		
1A.	DID YOU HAVE AN OUT-LIST? (Handle per HCOB 11 Apr 77 LIST ERRORS CORRECTION OF, section on "Use of L4BRA.")		
1B.	WERE YOU GIVEN A WRONG ITEM? (Indicate and handle per HCOB 11 Apr 77 LIST ERRORS CORRECTION OF and C/S Series 78.)		
1C.	WERE YOU GIVEN A WRONG WHY? (Indicate and handle per HCOB 11 Apr 77 LIST ERRORS CORRECTION OF and C/S Series 78.)		
1D.	WERE YOU BEING DEBUGGED ON THE WRONG PRODUCT? (Indicate and handle per C/S Series 78.)		
1E.	WAS THE WRONG AREA ADDRESSED? (Indicate and handle per C/S Series 78.)		

1F.	WERE YOU ASSIGNED A WRONG CONDITION?	
	(Indicate and handle as a wrong item.)	
SEC	TION 2	
2A.	DID YOU HAVE AN ARC BREAK? (Fly the ARC break.)	
2B.	DID YOU HAVE A PROBLEM? (Fly the problem.)	
2C.	DID YOU HAVE A WITHHOLD? (Pull the withhold.)	
2D.	DID YOU HAVE AN OVERT? (Pull the overt.)	
2E.	DID THE PERSON DOING THE DEBUG MISS A WITHHOLD? (Pull the withhold.)	
2F.	WERE OVERTS OR WITHHOLDS RESTIMULATED BUT NOT BLOWN? (Pull the overts or withholds.)	
2G.	WAS THERE AN OVERT OR WITHHOLD THAT WAS GOTTEN OFF MORE THAN ONCE? (Indicate it and 2WC E/S to F/N.)	
2H.	DID SOMEBODY SAY YOU HAD AN OVERT OR WITHHOLD WHEN YOU DIDN'T? (Indicate it and 2WC E/S to F/N.)	
2I.	WAS THERE SOME OTHER KIND OF OUT-RUD? (Find out what and handle.)	
2J.	WERE YOU USING THE DEBUG AS AN EXCUSE NOT TO PRODUCE? (Handle as a withhold.)	
2K.	WAS THERE SOME KIND OF OUT-ETHICS? (Handle as a withhold.)	
2L.	DID YOU HAVE COUNTER-INTENTION? (Handle as a withhold.)	
2M.	DID YOU HAVE OTHER-INTENTION? (Handle as a withhold.)	
2N.	WAS THERE ANY INVALIDATION? (2WC E/S to F/N.)	
20.	WAS THERE ANY EVALUATION? (2WC E/S to F/N.)	
2P.	WERE THERE IGNORED ORIGINATIONS? (2WC E/S to F/N.)	
2Q.	WERE YOU PROTESTING? (Indicate and 2WC E/S to F/N.)	
2D	DID VOLUHAVE NO INTEDEST IN THE ACTION?	

(Find out if it's out-ruds, MUs or past failures and handle.) 2S. WAS THERE A FAILED PURPOSE? (2WC E/S to F/N.)SECTION 3 3A. DID YOU RESENT THE DEBUG ACTIONS? (Find out why and 2WC E/S to F/N putting in any out-ruds. If the debug was unnecessary indicate it and take it E/S to F/N.) 3B. WAS THERE NO INSPECTION DONE TO DETERMINE WHAT TO DEBUG? (Indicate and 2WC E/S to F/N. Program him to have the inspection done and then a proper debug.) 3C. WAS THE INSPECTION MISDONE IN SOME WAY? (Indicate and 2WC E/S to F/N. Program him to have the inspection done properly and then a proper debug. 3D. DID YOU FEEL THE PERSON DOING THE DEBUG WAS ACTING OUT OF REVENGE? (Quad ruds and overts on the terminal.) 3E. DID YOU FEEL THE PERSON DOING THE DEBUG WAS JUST TRYING TO GET EVEN WITH YOU? (Quad ruds and overts on the terminal.) SECTION 4 4A. DIDN'T YOU UNDERSTAND WHAT WAS BEING DONE? (Handle his MUs and questions.) 4B. WERE THERE WORD CLEARING ERRORS? (Assess and handle a WCCL.) 4C. WAS AN MU FOUND THAT WAS NOT CLEARED? (Fully clear the MU to F/N.) 4D. WAS THE WORD CLEARED NOT REALLY A MISUNDERSTOOD? (Indicate and 2WC E/S to F/N.) 4E. WERE YOU TOLD YOU HAD MUS WHEN YOU DIDN'T? (Indicate and 2WC E/S to F/N.) 4F. WAS YOUR CRASHING MIS-U FINDING MESSED UP? (Assess and handle a Crashing Mis-U Repair List.) 4G. WAS THE CRASHING MIS-U FOUND NOT FULLY CLEARED? (Clear it fully to F/N.) 4H. COULDN'T YOU FIND THE CRASHING MIS-U? (Assess and handle the Crashing Mis-U Repair List.) WERE YOU TOLD YOU HAD A CRASHING MIS-U WHEN YOU DIDN'T? (Indicate and take E/S to F/N. Do a Crashing Mis-U Repair List if necessary.) 4J. WAS YOUR CRASHING MIS-U FINDING MISDONE?

(Assess and handle a Crashing Mis-U Repair List.) 4K. COULDN'T COMPLETE SOME CYCLE OF ACTION? (2WC E/S to F/N. Send to the Word Clearer for handling with Crashing Mis-U tech.) SECTION 5 5A. WAS THERE FALSE DATA? (2WC E/S to F/N. Send to the debugger for False Data Stripping on the area.) 5B. WAS YOUR FALSE DATA HANDLING MESSED UP? (Assess and handle the False Data Stripping Repair List.) 5C. WAS THE "FALSE DATA" FOUND NOT REALLY FALSE DATA? (Indicate it and have him spot this. Take it E/S to F/N.) 5D. WAS SOME FALSE DATA UNCOVERED BUT NOT **BLOWN?** (Handle the false data to a blow with the False Data Stripping procedure.) 5E. DID THE PERSON DOING THE DEBUG GIVE YOU FALSE DATA? (Indicate and strip off the false data per HCOB 7 Aug 79 Product Debug Series 8, Esto Series 36 FALSE DATA STRIPPING.) 5F. WAS THE TRUE OR CORRECT DATA NEVER FOUND? (Indicate and 2WC E/S to F/N. Program him to have this handled with False Data Stripping.) 5G. DID SOMEBODY SAY YOU HAD FALSE DATA WHEN YOU DIDN'T? (Indicate and 2WC E/S to F/N.) 5H. HAD THE FALSE DATA ALREADY BEEN HANDLED? (Indicate and 2WC E/S to F/N.) WERE YOU GIVEN ANY VERBAL DATA? 5I. (2WC E/S to F/N. Program this to be handled with the "How to

	Defeat Verbal Tech Checklist.")	
5J.	ARE YOU OPERATING OFF FALSE OR VERBAL DATA? (Indicate and 2WC E/S to F/N. Program this to be handled with False Data Stripping and the "How to Defeat Verbal Tech Checklist.")	
5K.	HAVE YOU GIVEN OTHERS FALSE DATA? (Pull as a withhold. Then strip off any false data he has in the area.)	
5L.	HAVE YOU TOLERATED FALSE DATA BEING GIVEN YOU? (Pull as a withhold. Then strip off the false data.)	
5M.	HAVE YOU CONCLUDED SOMETHING WITHOUT CHECKING IT OUT TO OBTAIN THE FULL FACTS? (Handle as a withhold. Then strip off any false data he has on the area.)	
	394	

5N.	HAVE YOU FAILED TO DO YOUR HOMEWORK IN YOUR SUBJECT?	
	(Handle as a withhold. Then strip off any false data he has in the area.)	
50.	HAVE YOU JUST HOPED SOMETHING WAS OKAY AND PASSED IT ON AS OKAY WHEN YOU DIDN'T KNOW? (Handle as a withhold. Then strip off any false data he has in the area.)	
5P.	HAVE YOU PRETENDED KNOWLEDGE AND EXPERIENCE YOU DID NOT HAVE? (Handle as a withhold.)	
5Q.	HAVE YOU GIVEN FALSE DATA TO GET OUT OF SOMETHING? (Handle as a withhold.)	
5R.	HAVE YOU EVER LIED ABOUT ANYTHING IN THIS AREA? (Handle as a withhold.)	
SEC	TION 6	
6A.	WAS YOUR ETHICS HANDLING MESSED UP? (Indicate it and 2WC E/S to F/N. If necessary, assess the appropriate correction list to handle the BPC.)	
6B.	WERE YOU NOT HANDLED ON YOUR ETHICS WHEN YOU SHOULD HAVE BEEN? (Indicate and 2WC E/S to F/N. Program this ethics situation to be handled by the debugger.)	
6C.	WERE YOU TOLD YOU WERE OUT-ETHICS WHEN YOU WEREN'T? (Indicate and 2WC E/S to F/N.)	
6D.	WAS THERE SOME OUT-ETHICS SITUATION THAT WAS NOT DETECTED? (Pull this as a withhold. Then program for handling according to what comes up.)	
SEC	TION 7	
7A.	WERE YOU TRYING TO JUSTIFY YOUR ACTIONS? (2WC the justifications E/S to F/N. Then check for and pull any O/Ws in the area of the justifications.)	
7B.	WERE YOU TRYING TO JUSTIFY AN OVERT? (2WC the justifications E/S to F/N. Then pull the overt.)	
7C.	WERE YOU TRYING TO LESSEN AN OVERT? (2WC this E/S to F/N. Pull the overt.)	
7D.	IS THERE SOMETHING THAT MAKES IT OK FOR YOU NOT TO GET YOUR PRODUCT OUT? (Have him tell you about it E/S to F/N. Then strip off the justification per HCOB 7 Aug 79 Product Debug Series 8, Esto Series 36 FALSE DATA STRIPPING.)	
7E.	IS THERE SOME REASON WHY PRODUCING AN OVERT	

Aug 79 Product Debug Series 8, Esto Series 36 FALSE DATA STRIPPING.) 7F. IS THERE SOMETHING THAT MAKES IT OK FOR YOU NOT TO BE COMPETENT ON YOUR POST? (2WC it E/S to F/N. Then strip off the justification per HCOB 7 Aug 79 Product Debug Series 8, Esto Series 36 FALSE DATA STRIPPING.) SECTION 8 8A. IS THERE SOME IDEA YOU WERE USING TO MAKE YOURSELF RIGHT AND OTHERS WRONG? (2WC him on this and get him to spot and tell you the service facsimile without getting into listing for it. What you are trying to do is get him to find and blow the service facsimile by recall. If he does not come up with the service facsimile complete the 2WC to F/N and program him for full service facsimile handling.) 8B. WERE YOU TRYING TO MAKE YOURSELF RIGHT AND OTHERS WRONG? (Handle this as in 8A above.) 8C. IS THERE SOMETHING YOU ARE DOING TO MAKE YOUR-SELF RIGHT? (Handle as in 8A above.) 8D. IS THERE A METHOD OF MAKING OTHERS WRONG? (Handle as in 8A above.) 8E. ARE YOU CONCERNED ABOUT BEING RIGHT OR WRONG? (2WC this E/S to F/N. Program him for full service facsimile handling.) 8F. WAS YOUR SERVICE FACSIMILE HANDLING MESSED (Determine if it is an L&N error or an incomplete list and if so, handle per HCOB 11 Apr 77 LIST ERRORS CORRECTION OF and C/S Series 78. Otherwise clean up the BPC with an L1C and program him to have any incomplete handling on service facsimiles completed.) SECTION 9 9A. WAS THERE BAD CRAMMING? (Assess and handle a Cramming Repair List.) 9B. WERE YOU NOT CRAMMED WHEN YOU SHOULD HAVE BEEN? (2WC E/S to F/N. Program him to get the needed cramming done.) 9C. WAS THERE SOMETHING ELSE WRONG WITH YOUR **CRAMMING?** (Assess and handle a Cramming Repair List.) 9D. FAILED TO LOOK OVER THE MATERIALS OF WHICH YOU HAD FALSE DATA OR MUS ON AFTER YOU WERE

(2WC it E/S to F/N. Then strip off the justification per HCOB 7

CLEANED UP AND WERE STILL BLANK ON THE

	MATERIALS BECAUSE YOU HADN'T GONE THROUGH THEM AGAIN? (2WC E/S to F/N. Program him to re-cover and restudy the	
	materials and send the Cramming Officer to Ethics.)	
9E.	DID THE CRAMMING OFFICER JUST SYMPATHIZE WITH YOU?	
	(2WC E/S to F/N. Send the Cramming Officer to Ethics.)	
SEC	TION 10	
10A	WAS THERE SOME PERSONNEL BUG THAT WAS NOT HANDLED?	
	(2WC E/S to F/N. Program this to be handled with debug tech.)	
10B	WAS THERE SOME SORT OF TROUBLE WITH PERSONNEL THAT WAS NOT FOUND?	
	(Indicate and 2WC E/S to F/N. Program for handling according to what comes up.)	
SEC	TION 11	
11A	IS THERE SOME PROBLEM WITH YOUR COMM LINES?	
	(2WC E/S to F/N. Note for further handling with debug tech.)	
11B	NO ORDERS? (2WC E/S to F/N. Note for handling with debug tech.)	
11C	CROSS-ORDERS? (2WC E/S to F/N. Note for handling with debug tech.)	
11D	ILLEGAL ORDERS? (2WC E/S to F/N. Note for handling with debug tech.)	
11E	SOME OTHER TROUBLE WITH ORDERS? (2WC E/S to F/N. Note for handling with debug tech.)	
SEC	TION 12	
12A	ARE YOU UNABLE TO STUDY?	
	(2WC E/S to F/N. Program him for the M8 and M9 program and PCRD if necessary.)	
12B	WAS THERE SOME DIFFICULTY WITH HATTING THAT WAS NOT FOUND?	
	(2WC E/S to F/N. Program for handling with debug tech.)	
12C	WERE YOU PREVENTED FROM GETTING HATTED? (Indicate and 2WC E/S to F/N. Program for handling with debug tech.)	
12D	WAS THERE SOME OTHER PROBLEM WITH HATTING OR	
	STUDY? (2WC E/S to F/N. Program for handling with debug tech.)	
12E	IS THERE NO HATTING COURSE? (2WC E/S to F/N. See that a hatting course is established and that he studies meanwhile.)	
12F	ARE THERE NO HATS?	
	(2WC E/S to F/N. Program him to compile his A-I Hat.)	

13A	WAS YOUR PRODUCT CLEARING MESSED UP? (Assess and handle a Product Clearing Correction List.)		
13B	WAS YOUR PRODUCT INVALIDATED? (2WC E/S to F/N.)		
13C	DIDN'T YOU KNOW WHAT YOUR PRODUCT WAS? (2WC E/S to F/N. Program for Product Clearing.)		
13D	WAS PRODUCT CLEARING NOT DONE? (2WC E/S to F/N. Program for Product Clearing.)		
SEC.	TION 14		
14A	WAS YOUR CLAY TABLE PTS HANDLING MESSED UP? (Assess and handle the PTS Clay Table Repair List.)		
14B	ARE YOU CONNECTED TO SOMEONE WHO IS ANTAGON-ISTIC TO YOU? (2WC E/S to F/N. Send him to get routine PTS handling and program him for PTS Clay Table Handling.)		
14C	ARE YOU CONNECTED TO SOMEONE OR SOMETHING THAT IS SUPPRESSIVE TO YOU? (2WC E/S to F/N. Send him to get routine PTS handling and program him for PTS Clay Table Handling.)		
14D	DID SOMEONE SAY YOU WERE PTS WHEN YOU WEREN'T? (Indicate and 2WC E/S to F/N.)		
14E	ACCIDENTS? (2WC E/S to F/N. Send him to get routine PTS handling and program him for PTS Clay Table Handling.)		
14F	ARE THERE LOTS OF PROBLEMS IN YOUR AREA? (2WC E/S to F/N. Program him and any other PTS personnel in his area for PTS handling including Clay Table De-PTSing.)		
SEC.	TION 15		
15A	WAS THERE SOME EXTERIOR INFLUENCE THAT WAS NOT HANDLED? (2WC E/S to F/N. Program for handling with debug tech.)		
15B	IS THERE SOMETHING STOPPING YOUR PRODUCTION WHICH IS OUT OF YOUR CONTROL? (2WC E/S to F/N. Program for handling with debug tech.)		
SEC.	SECTION 16		
16A	WAS THERE SOME SORT OF ORGANIZATIONAL PROBLEM?		
16B	(2WC E/S to F/N. Program for handling with debug tech.) WAS THERE SOME ORGANIZATIONAL TROUBLE THAT WAS NOT LOCATED? (2WC E/S to F/N. Program for handling with debug tech.)		

17A	WERE THERE FALSE READS?	
	(Indicate and take E/S to F/N.)	
17B	WERE THERE MISSED READS? (Indicate and take E/S to F/N. Program him to get what was missed handled with debug tech.)	
17C	WERE YOU HANDLED ON SOMETHING THAT DIDN'T NEED HANDLING? (Get what and indicate the unnecessary action. Take it E/S to	
	F/N.)	
17D	WAS THERE SOMETHING WHICH SHOULD HAVE BEEN TAKEN UP THAT WASN'T? (2WC E/S to F/N. Program for handling with debug tech.)	
17E	WAS SOMETHING QUICKIED?	
172	(Indicate and 2WC E/S to F/N. Note for handling with debug tech.)	
17F	WAS SOMETHING LEFT INCOMPLETE? (2WC E/S to F/N. Program this to be completed per debug tech.)	
17G	WAS SOME PART OF THE DEBUG OVERRUN? (Indicate and rehab to F/N.)	
17H	WAS SOMETHING MISSED? (Find out what and 2WC E/S to F/N. Pull any M/W/Hs.)	
SEC.	TION 18	
18A	WAS SOME PART OF THE DEBUG UNNECESSARY? (Indicate and 2WC E/S to F/N.)	
18B	WERE YOU NOT HAVING ANY TROUBLE GETTING OUT YOUR PRODUCTS IN THE FIRST PLACE?	
	(If this is actually the case indicate to him that trying to debug his products when he was already getting them out was an unnecessary action. If necessary take it E/S to F/N.)	
18C	WERE YOUR PRODUCTS ACTUALLY BEING GOTTEN OUT?	
	(If this is actually the case indicate to him that trying to debug his products when he was already getting them out was an unnecessary action. If necessary take it E/S to F/N.)	
SEC.	TION 19	
19A	WAS THERE SOMETHING ELSE WRONG? (Find out what and handle with the appropriate correction list.)	
19B	WERE YOU IN SOME SORT OF CASE TROUBLE? (Assess and handle a C/S 53.)	

L. RON HUBBARD Founder

LRH:gal Copyright © 1979 by L. Ron Hubbard ALL RIGHTS RESERVED

HUBBARD COMMUNICATIONS OFFICE Saint Hill Manor, East Grinstead, Sussex

HCO POLICY LETTER OF 23 AUGUST 1979 Issue I

Remimeo Product Officers Org Officers Execs All Staff Programs Chiefs Project Operators Mission Operators Missionaires Assistant Guardians

Product Debug Series 1

Flag Representatives LRH Communicators

Cramming Officers Esto Series 37

Review

DEBUG TECH

Ref: LRH ED 302 INT DEBUG TECH BREAKTHROUGH HCO PL 23 Aug 79 II DEBUG TECH CHECKLIST HCOB 23 Aug 79 II PRODUCT DEBUG REPAIR LIST HCOB 17 fun 79 URGENT. IMPORTANT—CRASHING MIS-Us: THE KEY TO COMPLETED CYCLES OF ACTION AND PRODUCTS FALSE DATA STRIPPING HCOB 7 Aug 79 MISUNDERSTOOD WORDS AND HCO PL 26 Mar 79RA CYCLES OF ACTION-MU WORDS AND NO PRODUCTS

HCOB 23 Aug 79 I CRASHING Mu's BLOCKS TO

FINDING THEM

When I wrote LRH ED 302 DEBUG TECH BREAKTHROUGH in February of this year I promised that there would be a policy letter issued covering the tech more fully. Well, there have been further breakthroughs in the area of debugging production. The tech given in that LRH ED has been acclaimed by hundreds to be miraculous. This policy reissues that tech and brings it up to date with the new discoveries.

HISTORY

Recently I noticed quite a few programs were not progressing rapidly. I found many targets bugged. Project Operators did not seem to know what to do and were getting losses and becoming frustrated. Their targets were "bugged."

"Bugged" is slang for snarled up or halted.

"Debug" means to get the snarls or stops out of something.

I had always been given to believe somebody had developed and written up debug tech. People would often tell me they had debugged this or that, so of course I assumed that the tech existed and that issues and checksheets existed and were in use. Yet here were people operating projects who couldn't get the targets done by themselves or others.

I didn't recall ever having written any policy letter containing the tech of debugging programs or targets.

So I called for the various "Debug Checksheets" and "Debug Issues" they were using and found something very astonishing. None had any real tech on them to debug something. They just had various quotes that did not necessarily apply.

I did a study of the subject based on what people trying to debug should be doing and what they were not doing and developed a fast, relatively simple system. Some Project Operators were located in very bugged areas which had brought them to apathy and even tears of frustration. The new debug tech was put into their hands and they came streaming back in wild excitement. It worked! Their areas were rolling!

I am releasing this tech to you as it is vital that programs are quickly executed and that production occurs.

This debug tech is tested, fully valid and for immediate use.

Debug tech is a vital executive tool. Anyone who is responsible for getting targets and programs executed, getting production out, turning insolvency into solvency and generally making a better world frankly can't live without it.

Debug tech is used to debug program targets, programs, a lack of completion of the cycles of action which lead to production and in short, whenever there is *any* insufficiency of viable products coming from an area, org or individual.

THE TECH

1. INSPECTION

The first action in debugging an area is an inspection to see what is going on in terms of production. In inspecting the area you do the following:

- 1. You look for what products have been gotten out in the past.
- 2. You look for products that are there completed.
- 3. You look for what products can be attained in the immediate future.
- 4. You look for the value of the products produced as compared to the overall cost of the production organization.
- 5. You look for overt products or cycles where products continuously have to be redone, resulting in no or few products.

The full volume of data on how to do an investigation is given in the Investigations Checksheet on page 175 of *The Volunteer Minister's Handbook*.

When you first inspect an area for products you just look. Policies on "Look Don't Listen" apply (HCO PL 16 Mar 72, Esto Series 8, LOOK DON'T LISTEN). Don't listen to how they are going to get 150 products, just look and walk around with a clipboard.

If you don't see 150 products waiting to be shipped or invoices showing they have been, they don't exist. If you don't see receipts for 150 shipped products, they don't exist and never have. The product is either there or there is ample shipping or departure or finance evidence that they have just left or been shipped. Products that are only in people's heads don't exist.

Dreams are nice—in fact they are essential in life but they have to be materialized into the physical universe before they exist as *products*.

The most wide trap the debugger can fall into is, "But next week . . . ," since experience will tell you that next week's production may never arrive. The definition of product is something that can be exchanged for a valuable product or currency. They have subproducts. These are necessary. A subproduct can also be an overt product and block final products.

When you have done your product inspection, you then look over the period of time from a viewpoint of time and motion. This is to answer the question, "Are things arranged so that there is no time wasted in useless motions which are unnecessary?" This includes poor placement of materiel on a flow line or tool sheds five miles from the site of work so that one has to go there every time one wants a hammer, out-of-sequence flows or waits.

One counts up the amount of wasted time simply because of the disorganization of a place. It isn't enough to say a place is disorganized. How is this disorganization consuming time and motion which is not resulting in a higher quantity of production? Examples of this are quite gross.

When you have done this study, during which of course you have made notes, you will have the raw materials necessary to make an estimation of the area.

If there is not an adequate and even spectacular record of products getting out and if products have to be redone or if no products are coming out, you proceed as follows:

II. PERSONAL HANDLING

Find a product that *can* be gotten out, any product, and insist that it and products like it or similar cycles be gotten out flat out by the existing personnel.

Do not let this debug act as an excuse for them not to produce. The first step of this handling is to demand production.

When you have gotten them on that, you enter in upon a second stage of debug. This consists essentially of finding if the place is knowledgeable enough and able enough to produce what is actually required and what is actually valuable or being needed from it.

This is accomplished as follows:

(Note: You should not attempt to find Crashing MUs, etc. until the above inspection and the Steps A to H below have been done.)

A. Where are the orders relating to this target (or project or production area)? (Can include policies, directives, orders, bulletins, issues, despatches, tapes, valid texts and previous debugs and any and all files.)

Handling: Collect up all of the orders relating to this target (or project or production area). This includes the orders and policies the person is operating off of as well as all those he should be operating off of. At this point you may need to employ the "How to Defeat Verbal Tech Checklist":

- 1. If it isn't written it isn't true.
- 2. If it's written, read it.
- 3. Did the person who wrote it have the authority or know how to order it?
- 4. If you can't understand it, clarify it.
- 5. If you can't clarify it, clear the MUs.
- 6. If the MUs won't clear, query it.

- 7. Has it been altered from the original?
- 8. Get it validated as a correct, on-channel, on-policy, in-tech order.
- 9. Only if it holds up this far, force others to read it and follow it.

IF IT CAN'T BE RUN THROUGH AS ABOVE *IT'S FALSE!* CANCEL IT! And use HCOB 7 Aug 79 FALSE DATA STRIPPING as needed.

B. Have you read the orders?

Handling: If he has not read them then have him read, word clear and starrate them.

Ca. Do you have MUs on these orders?

Handling: Get the orders word cleared using M4, M9 or M2 Word Clearing—whatever Word Clearing is needed to fully clear any MUs he has.

Cb. Do you have false data on these orders?

Handling: Strip off the false data per HCOB/PL 7 Aug 79 FALSE DATA STRIPPING.

Handle this step (Ca and Cb) until the person has duplicated the orders and issues relating to this production area.

D. Are there financial or logistics problems on them?

Handling: Debug using HCO PL 14 Mar 72, Issue II, Esto Series 7, FOLLOW POLICY AND LINES and Flag Divisional Directive of 25 Aug 76 FINANCIAL PLANNING MEMBER HAT CHECKSHEET. Debugging this may require getting the whole FP Committee through the FP pack.

E. Are there personnel problems?

Handling: Debug this using HCO PL 16 Mar 71 Org Series 25, Personnel Series 19, LINES AND HATS and the Personnel Series, as given in *The Management Series*.

It may be necessary to do this debug on the HAS or any person responsible for getting the products of staff members who produce.

F. Are there hatting problems?

Handling: Handle this using full Word Clearing and False Data Stripping and get the scene debugged using HCO PL 29 Jul 71 Personnel Series 21, Org Series 28, WHY HATTING? and HCO PL 22 Sep 70 Personnel Series 9, Org Series 4, HATS and HCO PL 27 Dec 70, Personnel Series 16, HATS PROGRAM PITFALLS.

Hatting problems may include the total and utter lack of a hatting course for the staff or a hatting course where WHAT IS A COURSE? PL is flagrantly not in and if you find this you have gotten to the root of why you are working hard debugging all over the place and it had better be handled quick.

It may also be that the area senior doesn't make sure his staff puts in study time off production hours and in this you may find the senior is a failed student himself and this you would also have to handle.

Note: A person who cannot be hatted at all has false data. The handling would be to strip off the false data.

G. Is there exterior influence stopping the production which cannot be handled in the production area?

Handling: Handle using HCO PL 31 Jan 72, Data Series 22, THE WHY IS GOD and HCO PL 25 May 73 Data Series 27, SUPPLEMENTARY EVALUATIONS and HCO PL 30 Dec 70, Org Series 20, ENVIRONMENTAL CONTROL.

When told that these exterior influences exist the wise debugger immediately verifies. The simplest way to verify is to ask the person who is supposed to be putting stops on the line if he has issued such orders. You commonly find out he hasn't. But if he has, then you have started to locate your area to handle.

You commonly run into verbal tech at which moment you use the "How to Defeat Verbal Tech Checklist."

H. What other excuses exist?

Handling: As per HCO PL THE WHY IS GOD, HCO PL 19 May 70, Data Series 8, SANITY, HCO PL 30 Sep 73, Data Series 30, SITUATION HANDLING and HCOB 19 Aug 67, THE SUPREME TEST.

And once any obvious ones in the above have been handled, and production *still* isn't rolling, you have:

- I. Routine finding of MUs per Word Clearing Series.
- J. Crashing MU tech per HCOB 17 Jun 79 CRASHING MIS-Us: THE KEY TO COMPLETED CYCLES OF ACTION AND PRODUCTS. Crashing MU finding is done exactly per this HCOB. Crashing MUs can be buried or suppressed as covered in HCOB 23 Aug 79, CRASHING MUs, BLOCKS TO FINDING THEM. The factors as listed in that HCOB which can cause a Crashing MU to remain hidden and unknown may have to be handled before the Crashing MU appears.
- K. Do they have any idea at all that they should be getting out any products? Or do they pretend to but don't?

Handling: Simply two-way comm of why the guy was there. It might come as a startling realization that he is supposed to get out products. This can be backed up with Exchange by Dynamics, HCO PL 4 Apr 72, Esto Series 14, ETHICS and Short Form Product Clearing, HCO PL 13 Mar 72, Esto Series 5, PRODUCTION AND ESTABLISHMENT ORDERS AND PRODUCTS or HCO PL 23 Mar 72, Esto Series 11, FULL PRODUCT CLEARING LONG FORM.

There is also such a thing as a person who will not complete a cycle of action. This is normally true of what we call a "suppressive person" or even an insane person.

Handling: Get the person's case looked into by a competent C/S and also by the Ethics Officer for background.

But as PTS people are in suppressive persons' valences he may only be PTS.

Handling: See Section P below for de-PTSing.

L. Wrong stat. The person has been given a stat that has nothing to do with what he is supposed to produce.

Handling: get the right stat figured out so that it agrees with what he is supposed to produce and actually measures his actual production.

M. Wrong VFP or wrong product? Do they have the idea of VFP right? (or does the org think it's the award rather than the product, i.e. GI rather than an audited paying pc or a trained paying student?).

It of course can occur, amazingly, that the person or department, etc. is trying to turn out a product that has no exchange value. This can occur because what they do produce is so flubby as to be called "an overt product" which nobody can use further on up the line or even at the end of the line. You handle this by coming down on their sense of fitness of things. Overt products waste resources and time and personnel and are actually more destructive than on first glance. They cannot be exchanged but they also waste resources as well as lose any expected return. You can remedy this sort of thing by improving their tech so they do turn out something decent and useful.

They can also be turning out a type of product nobody wants—such as 1819 buggy whips in a Space Age. They may be great buggy whips but they won't exchange because nobody wants them.

They may also be getting out products of excellent quality but never tell anybody they have or do them. This can apply as narrowly as one worker who doesn't tell anybody he is having or doing them or a whole organization which, with complete asininity, never markets or advertises their products.

It is also possible that a combination of all three things above may be found.

It also may be they have all sorts of products they could get out but they never dreamed of getting them out yet their life blood may depend upon it.

Handling: HCO PL 24 Jul 78, SUBPRODUCTS, which tells how to compile a subproducts list and attain VFPs. Exchange by Dynamics per HCO PL 4 Apr 72, Esto Series 14 ETHICS and Full Product Clearing Long Form on the correct and actual VFP (as well as any other products the person or area may have), as well as marketing and PR tech.

N. Never figured out what they would have to do to get a product?

Handling: Handle this using HCO PL 7 Aug 76, Issue I, II and III, Admin Know-How Series 33, NAME YOUR PRODUCT, Admin Know-How Series 34, WANT YOUR PRODUCT, Admin Know-How Series 35, TO GET YOU HAVE TO KNOW HOW TO ORGANIZE, HCO PL 24 Jul 78, SUBPRODUCTS and HCO PL 14 Jan 69, OT ORGS.

O. Out-ethics?

Handling: Determine the situation and handle with O/W write-ups or auditing and ethics conditions or correction of past conditions and the ethics policies that apply.

P. Is the area or individual creating problems and demanding solutions to them?

Handling: Give the person PTS handling as per ethics policies. If and when available, get the personnel de-PTSed using Clay Table De-PTSing as per HCOB CLAY TABLE DE-PTSing—THEORY AND ADMINISTRATION. (Note: Clay Table De-PTSing can only be done on someone by a person who has had the step himself.)

Q. Total organize? (Is the area organizing only?)

Handling: This is an indicator of many misunderstoods in the area, especially on the part of its senior. The senior and the personnel in the area need full Word Clearing on the materials to do with the production area, including Crashing MU

finding as in J (ref: HCO PL 26 Mar 79RA MISUNDERSTOOD WORDS AND CYCLES OF ACTION—MU WORDS AND NO PRODUCTS) off production hours and meanwhile make them produce what they can.

R. Organization adequate to get the product?

Inadequate organization:

Handling: Debug the organization per HCO PL 13 Sep 70, Org Series 1, BASIC ORGANIZATION, HCO PL 14 Sep 70, Org Series 2, COPE AND ORGANIZE, HCO PL 14 Sep 70, Org Series 3, HOW TO ORGANIZE AN ORG, HCO PL 8 Oct 70, Org Series 8, ORGANIZING AND PRODUCT, HCO PL 29 Oct 70, Org Series 10, THE ANALYSIS OF ORGANIZATION BY PRODUCT.

No organization:

Handling: This is the situation where someone does not organize any corner of his area or work or organizations or lines. This manifests itself by irrational demands to only produce and to prevent any organization so that production can occur. The handling is to clear the misunderstoods (including Crashing MUs) in the area, particularly on the purpose of the production and why one is producing.

Lacking a sense of organization?

Handling: Lack of a sense of organization lies below the level of MUs, overts and withholds and PTSness—and you have to go north through PTSness and overts and withholds to even get to the MUs.

The handling would be de-PTSing as in Step P. Then handle any overts and withholds and then clear the MUs in the area being addressed (including Crashing MUs.)

Debug tech is laid out as a checklist in HCO PL 23 Aug 79, Issue II, DEBUG TECH CHECKLIST. It is a very useful checklist as the points of debug can be assessed on a meter by an auditor (or any person trained to use an E-Meter) or be administratively used by anyone wishing to debug an area.

HCOB 23 Aug 79, Issue IIs PRODUCT DEBUG REPAIR LIST is for use by an auditor to repair someone who has been messed up by somebody trying to debug his area. As faulty debugging can mess a person up, this repair list has been written to remedy that, should it occur.

Normally, in an area that is very bogged and not producing, the first question or two will deliver the reasons right into your hands. They are trying to produce blue ruddy rods but the order they finally dig up after a fifteen minute search says specifically and directly that green finglebums are what are wanted here and that blue ruddy rods are forbidden. It is usually outrageous and large. As you go down the list you will find out that you are running into things which open the door to justification. So you take very good care to notice the justifications which are being used. The handling of justifications is indicated in HCOB 23 Aug 79, Issue I, CRASHING MUs, BLOCKS TO FINDING THEM and the HCOB of JUSTIFICATIONS 21 Jan AD10.

WHAT TO HANDLE

Handling of course is indicated by what you find and the above references. But handling must always be in the direction of at least 50% production. Even while debugging do not go for an all-organize handling. Also do not go for an all-production handling.

A person, once trained on the data as contained in this PL, Crashing MU tech, False Data Stripping and Product Clearing, will be able to get almost any area debugged

and producing. It is important to remember that debug tech applies from the very small expected action to the huge expected project.

THE EP OF DEBUG

The above debug actions are never carried on past the point where the target or area or individual or org has been debugged.

Once production has been debugged and desirable products are now being gotten for real in adequate quantity, the debug has been accomplished.

This could occur at any one of the above steps. And when it does you let the area get on with producing the products they are now able to produce.

EVALUATION AND PROGRAMMING

There is a whole different technology called Evaluation. The full tech on how to execute and program is contained in the Data Series and the Data Series Evaluator's Course and BPL 4 Jul 78 ELEMENTARY EVALUATOR'S COURSE and the Target Series HCO PLs: 14 Jan 69 OT ORGS, 16 Jan 69 TARGETS, TYPES OF, 18 Jan 69, Issue II, PLANNING AND TARGETS, 24 Jan 69, TARGET TYPES, 24 Jan 69, Issue II, PURPOSE AND TARGETS and HCO PL 4 Dec 73, Data Series 32, TARGET TROUBLE. One is expected to know how to evaluate. But even after you have evaluated, evaluations contain targets. And targets get bugged. So you will need debug tech even when you are an accomplished evaluator.

With the debug tech and the added steps of Crashing MU finding, overts and withholds, False' Data Stripping, Product Clearing, etc. you will be able to crack the back of the most resistive nonproducing areas and get them into roaring, high-morale production.

Between February 79 and 23 August 79 I have spent a great deal of development time on the technology needed to completely debug people, projects, targets and production. A very large number of missions researches and pilots were undertaken to discover and polish up this tech. It can now be considered a completed development cycle.

The above IS the tech.

USE IT!

L. RON HUBBARD Founder

LRH:kjm Copyright © 1979 by L. Ron Hubbard ALL RIGHTS RESERVED

HUBBARD COMMUNICATIONS OFFICE Saint Hill Manor, East Grinstead, Sussex

HCO POLICY LETTER OF 23 AUGUST 1979 Issue II

Remimeo Tech Qual All Execs Programs Chiefs Project Operators Mission Operators Missionaires AGs LRH Comms

FRs

Esto Series 38

Product Debug Series 2

DEBUG TECH CHECKLIST

Ref: HCO PL 23 Aug 79

DEBUG TECH

Issue I

HCOB 23 Aug 79

PRODUCT DEBUG REPAIR LIST

Issue 11

The Product Debug Series

(This checklist is clarified by HCO PL 23 August 79, Issue I, DEBUG TECH, and is used in conjunction with that PL.)

Production is the basis of morale. People who don't get products have low morale.

Executives and responsible people have the task of getting out products. When they don't get them out, the unit or organization fails.

It is extremely upsetting and puzzling to a staff member and to his seniors when he can't get out the products expected of him. I have seen an executive going around in circles for weeks trying to guess why such and such a staff member couldn't get out the products of his post area. I have seen staff members actually in tears because they were unable to achieve the products of their post. I have also seen people busy, busy, and totally unaware of the fact that they were producing absolutely nothing.

LRH ED 302 was a breakthrough. It has now been written into HCO PL 10 June 79, DEBUG TECH and contains a considerably expanded tech on how to debug products. People have had very great success in applying it.

To give them even greater successes, I have rewritten LRH ED 302-1 into this PL. The whole object of this checklist is to debug a lack of products and accomplishments of an org or post.

This Debug Checklist is used in conjunction with HCO PL DEBUG TECH. It gives the person doing the debug a list of things that could be standing in the way of production. The sequence of handling is as laid out in the debug tech PL. The first action is an inspection of the area. Then come the personal handling steps.

This sequence must be followed in any debug action. For instance, if you haven't done the inspection then how would you know what it is you are trying to debug?

This checklist can be assessed on a meter or be administratively used (off the meter) by Mission Operators, Program Operators, Project Operators, evaluators, executives and anyone else needing to debug a cycle of action or lack of products, including any staff member or student himself.

When assessed on a meter, each reading line would be taken to F/N by doing the handling given for that line.

When doing this checklist the individual should have the issues and references he may need to carry out the handlings along with him.

THE EP OF DEBUG

Debug actions are never carried on past the point where the target or area or individual or org has been debugged.

Once production has been debugged and desirable products are now being gotten for real in adequate quantity, the debug has been accomplished.

This could occur at any one of the steps. And when it does you let the area get on with producing the products they are now able to produce.

PRODUCT DEBUG REPAIR LIST

In case of a bog or trouble on the following checklist use HCOB 23 Aug 79, Issue II, Product Debug Series 10, PRODUCT DEBUG REPAIR LIST to repair the person so he can continue with the debug actions.

INSPECTION

- 00. The first action in debugging an area is an inspection to see what is going on in terms of production. In inspecting the area you do the following:
 - 1) You look for what products have been gotten out in the past.
 - 2) You look for products that are there completed.
 - 3) You look for what products can be attained in the immediate future.
 - 4) You look for the value of the products produced as compared to the overall cost of the production organization.
 - 5) You look for overt products or cycles where products continuously have to be redone, resulting in no or few products.

Full data on how to do this inspection is given in HCO PL 23 Aug 79, Issue I, DEBUG TECH.

0. Find a product that *can* be gotten out, any product, and insist that it and products like it or similar cycles be gotten out flat out by the existing personnel.

THE CHECKLIST

Secti	ion A:
A1.	NO ORDERS? (Find out if (a) he's needing orders due to not knowing his hat or if (b) he's not getting any direction or guidance from his senior. Handle (a) by getting him hatted, or (b) by doing this checklist on his senior.)
A2.	NEVER RECEIVED THE ORDERS?

	(Have him get the orders and handle any cut line that isn't relaying the orders.)	
A3.	CROSS-ORDERS? (Find out what and handle per HCO PL 13 Jan AD29, ORDERS, ILLEGAL AND CROSS.)	
A4.	ILLEGAL ORDERS? (Find out what and handle per HCO PL 13 Jan AD29, ORDERS, ILLEGAL AND CROSS.)	
A5.	VERBAL TECH? (Find out what and handle per the "How to Defeat Verbal Tech Checklist" and HCO PL 7 Aug 79, FALSE DATA STRIPPING.)	
Sect	ion B.:	
B1.	HASN'T READ THE ORDERS? (Have him read, word clear and starrate the orders.)	
B2.	AVOIDANCE OR NEGATION OF POLICY? (Pull the O/Ws per W/H system. Then clear up his MUs on the relevant policy.)	
В3.	POLICY UNKNOWN? (Determine what applicable policy is unknown to him and have him read, word clear and starrate it.)	
B4.	NO POLICY? (Have him work out what the policy should be and submit it for approval.)	
B5.	LACK OF TECH? (Have him get familiar with the exact problem he's encountering and make him work out a solution that will handle it.)	
Secti	ion C:	
C1.	MISUNDERSTOODS? (Find and clear the MUs.)	
C2.	MISUNDERSTOODS ON THE ORDERS? (Find and clear the MUs.)	
C3.	DOESN'T UNDERSTAND THE ORDERS? (Handle with Word Clearing and False Data Stripping.)	
C4.	FALSE DATA ON THE ORDERS? (Handle with HCO PL 7 Aug 79, FALSE DATA STRIPPING.)	
C5.	OUT OF AGREEMENT WITH THE ORDERS? (Handle any out-ruds. Then handle with Word Clearing and False Data Stripping.)	
C6.	LACK OF INTEREST? (Find out if it's out-ruds or MUs or past failures and handle accordingly.)	
C7.	NO INTEREST? (Find out if it's out-ruds or MUs or past failures and handle accordingly.)	

Co.	LACK OF VALUE OF THE CICLE OF ACTION HISELY!	
	(Find his MUs and handle. Have him demo out the cycle of action.)	
Secti	ion D:	
D1.	FINANCE BUGS? (Find out what and get it debugged and also if it amounts to that, get the whole FP Committee through the FP pack.)	
D2.	LOGISTICS PROBLEMS? (Find out what it is and handle with HCO PL 14 Mar 72, Issue II, Esto Series 7, FOLLOW POLICY AND LINES, and any other debug tech needed.)	
D3.	NO EQUIPMENT? (Find out what is needed, if it is really needed, and if so debug it per Do and D2 above so it is gotten. Remember that there are enormous percentages of people who absolutely have to have before they can possibly do and use that usually as an excuse not to produce.)	
Secti	ion E:	
E1.	SCARCITY OF PERSONNEL? (Indicate it and then investigate and handle HCO which is usually up to its ears in personnel requests and busy on them instead of putting an HCO there that properly recruits, hats, and utilizes personnel. This may mean doing this Debug Checklist on the HAS or any person responsible for that division or activity because they aren't getting the products of staff members who produce .)	
E2.	SOME OTHER PROBLEM WITH PERSONNEL? (Debug this using HCO PL 16 Mar 71, Org Series 25, Personnel Series 19, LINES AND HATS and the Personnel Series as given in <i>The Management Series</i> .)	
Sect	ion F.:	
F1.	ABSENCE OF HATTING? (Find out if it's (a) lack of a hatting course for the staff, (b) a hatting course where WHAT IS A COURSE? PL is flagrantly not in, (c) the area senior doesn't make sure his staff put in study time off production hours or (d) some other reason why he does not go to study. Handle according to what comes up and HCO PL 23 Aug 79, Issue I, DEBUG TECH.)	
F2.	DOESN'T ATTEND STUDY? (Find out if it's (a) lack of a hatting course for the staff, (b) a hatting course where WHAT IS A COURSE? PL is flagrantly not in, (c) the area senior doesn't make sure his staff put in study time off production hours or (d) some other reason why he does not go to study. Handle according to what comes up and HCO PL 23 Aug 79, Issue I, DEBUG TECH.)	
F3.	ABSENCE OF DRILLING? (Get any needed drilling on equipment and actions done.)	
F4.	ABSENCE OF CRAMMING? (Get the subject cramming is needed on and send him to Cramming.)	

F5.	FALSE CRAMMING?	
	(Handle per HCO PL 7 Aug 79, FALSE DATA STRIPPING. Assess and handle a Cramming Repair List if necessary.)	
F6.	A DISASSOCIATION BETWEEN THE DEFINITION AND THE PHYSICAL UNIVERSE?	
	(Have him demonstrate—in clay if necessary—and give real examples of the definition. Program him for M8 and M9 program and the Disassociation Rundown.)	
F7.	FALSE DATA ON THE HATTING MATERIALS? (Handle with False Data Stripping.)	
F8.	LACK OF TECHNICAL KNOW-HOW? (Locate the area of technical know-how he is lacking in and get him studying and drilling the tech on it.)	
F9.	UNABLE TO BE HATTED? (Strip off the false data in the area with False Data Stripping.)	
Secti	on C:	
G1.	EXTERIOR INFLUENCE STOPPING THE PRODUCTION WHICH CANNOT BE HANDLED IN THE PRODUCTION AREA?	
	(Handle per Section G of HCO PL 23 Aug 79, Issue I, DEBUG TECH.)	_
Secti	ion H:	
H1.	OTHER EVENTS? (Find out what and handle per HCO PL 23 Aug 79, Issue I, DEBUG TECH.)	
H2.		
	(Find out what and handle per HCO PL 23 Aug 79, Issue I, DEBUG TECH.)	
Н3.	HUGE PRODUCTION BUG? (Find out what and use full debug tech to handle.)	
H4.	TIME? (Find out if there's just NOT ENOUGH time to do what he has to	_
	do or if he's wasting time by not being organized or is being Dev-Ted and handle.)	
H5.	LACK OF PROXIMITY TO THE SCENE? (Have him get on the correct comm lines and get in ARC with the	_
	scene. Handle ruds if necessary.)	
Н6.	NO COMM LINES? (Determine whether this is from W/Hs or MUs and handle	
Ц7	accordingly.) INABILITY TO COMMUNICATE?	
117.	(Pull his W/Hs. Make him do Reach and Withdraw on the people and objects of his area. Program him for the M8 and M9 program course.)	
Н8.	ABSENCE OF ALTITUDE? (Have him read HCO PL 4 Oct 68, ETHICS PRESENCE and Exec Series 1 and 2 and have him demo how he can use them.)	
	,	

H9.	BAD HEALTH?	
	(Send him to the MO on an MO Routing Form and get it handled. Get any needed PTS handling done.)	
H10.	LUCK? (2WC his considerations on it and bring his cause level up by getting him to look at what <i>he</i> can do about it.)	
Section	on I:	
I1.	MISUNDERSTOODS IN THE PRODUCTION AREA? (Routine Word Clearing per the Word Clearing Series.)	
I2.	MISUNDERSTOODS ON WHAT IS SUPPOSED TO BE DONE? (Positing Word Cleaning part the Word Cleaning Series)	
I3.	(Routine Word Clearing per the Word Clearing Series.) CONFUSIONS IN THE AREA?	
	(Routine Word Clearing per the Word Clearing Series.)	
Section	on J:	
J1.	CRASHING MISUNDERSTOOD? (Crashing MU finding per HCOB 17 June 79, CRASHING MIS-Us: THE KEY TO COMPLETED CYCLES OF ACTION AND PRODUCTS.)	
J2.	TROUBLE COMPLETING CYCLES OF ACTION IN THE PRODUCTION AREA?	
	(Crashing MU finding per HCOB 17 June 79 CRASHING MIS-Us: THE KEY TO COMPLETED CYCLES OF ACTION AND PRODUCTS.)	
Secti	fon K:	
K1.	NO IDEA AT ALL THAT PRODUCTS SHOULD BE GOTTEN OUT?	
	(Simple two-way comm of why the guy is there. It might come as a startling realization that he is supposed to get out any products. This can be backed up by Exchange by Dynamics—HCO PL 4 Apr 72, Esto Series 14, ETHICS and Short Form Product Clearing per HCO PL 13 Mar 72, Esto Series 5, PRODUCTION AND ESTABLISHMENT ORDERS AND PRODUCTS or HCO PL 23 Mar 72, Esto Series 11, FULL PRODUCT CLEARING LONG FORM.)	
K2.	PRETENDING TO KNOW THAT PRODUCTS SHOULD BE GOTTEN OUT BUT DON'T?	
	(Simple two-way comm of why the guy is there. It might come as a startling realization that he is supposed to get out any products. This can be backed up by Exchange by Dynamics— HCO PL 4 Apr 72, Esto Series 14, ETHICS and Short Form Product Clearing per HCO PL 13 Mar 72, Esto Series 5, PRODUCTION AND ESTABLISHMENT ORDERS AND PRODUCTS or HCO PL 23 Mar 72, Esto Series 11, FULL PRODUCT CLEARING LONG FORM.)	
K3.	WON'T COMPLETE A CYCLE OF ACTION? (Get the person's case looked into by a competent C/S and an	
	Ethics Officer for background. If you are dealing with a suppressive or insane person, handle per ethics policies. If it is PTSness, get the person de-PTSed.)	

L1.	WRONG STAT? (Get the right stat figured out so that it agrees with what he is supposed to produce and actually measures his actual production.)	
L2.	DOES THE STAT HAVE NOTHING TO DO WITH WHAT IS SUPPOSED TO BE BEING PRODUCED? (Get the right stat figured out so that it agrees with what he is supposed to produce and actually measures his actual production.)	
Secti	on M:	
M1.	WRONG VFP? (Use HCO PL 24 July 78, SUB PRODUCTS and Exchange by Dynamics and Full Product Clearing Long Form on the correct and actual VFP—as well as any other products the person or area might have.)	
M2.	WRONG PRODUCT? (Use HCO PL 24 July 78, SUBPRODUCTS and Exchange by Dynamics and Full Product Clearing Long Form on the correct and actual VFP—as well as any other products the person or area might have.)	
M3.	NO IDEA OF THE PRODUCT? (Get a complete and accurate statement of the correct product and Product Clear him on it. See also HCO PL 7 Aug 76, Issue I, Esto Series 31, PRODUCT/ORG OFFICER SYSTEM, NAME YOUR PRODUCT.)	
M4.	UNSURE OF WHAT THE PRODUCT IS? (Get a complete and accurate statement of the correct product and Product Clear him on it. See also HCO PL 7 Aug 76, Issue I, Esto Series 31, PRODUCT/ORG OFFICER SYSTEM, NAME YOUR PRODUCT.)	
M5.	THINKING IT'S THE AWARD RATHER THAN THE PRODUCT? (Use HCO PL 24 July 78, SUBPRODUCTS and Exchange by Dynamics and Full Product Clearing Long Form on the correct and actual VFP—as well as any other products the person or area might have.)	
M6.	DOES THE PRODUCT HAVE NO EXCHANGE VALUE? (Use HCO PL 24 July 78, SUB PRODUCTS and Exchange by Dynamics and Full Product Clearing Long Form on the correct actual VFP—as well as any other products the person or area might have, and per HCO PL 23 Aug 79, Issue I, DEBUG TECH, Section M.)	
M7.	OVERT PRODUCTS? (Handle any W/Hs connected with this. Then handle per HCO PL DEBUG TECH, Section M.)	
M8.	IS THE PRODUCT A PRODUCT THAT NOBODY WANTS? (Handle any W/Hs connected with this. Then handle per HCO PL DEBUG TECH, Section M.)	
M9.	NO MARKETING OR ADVERTISING OF THE PRODUCT? (Handle any W/Hs connected with this. Then handle per HCO PL DEBUG TECH, Section M.	

Section N:

N1.	NEVER FIGURED OUT WHAT WOULD HAVE TO BE DONE TO GET A PRODUCT? (Handle per HCO PL DEBUG TECH, Section N.)	
Secti	ion O:	
O1.	OUT-ETHICS? (Determine the situation and handle with O/W write-ups or auditing and ethics conditions or correction of past ethics conditions and the ethics policies that apply.)	
O2.	ACTIVE COUNTER-INTENTION? (Pull the O/Ws and then locate the MUs. Then watch him and remove him if he remains CI.)	
O3.	ACTIVE COUNTER-INTENTION ON THE PART OF OTHERS? (Find out who. Handle any agreement he has with their CI as a W/H. Get the person or persons who have CI handled on their O/Ws and get their MUs found. Remove if the person or persons remain CI.)	
O4.	OTHER- INTENTIONEDNESS? (Pull the O/Ws and then locate the MUs. Then watch him and remove him if he remains other-intentioned.)	
O5.	OTHER-INTENTIONEDNESS ON THE PART OF OTHERS? (Find out who. Handle any agreement he has with their other-intention as a W/H. Get the person or persons who have other-intention handled on their O/Ws and get their MUs found. Remove if the person or persons remain other-intentioned.)	
Secti	tion P.:	
P1.	CREATING PROBLEMS AND DEMANDING SOLUTIONS TO THEM? (Give the person PTS handling as per ethics policies. If and when available get the personnel de-PTSed with Clay Table De-PTSing, as covered in HCOB 28 Aug 79, CLAY TABLE DE-PTSING—THEORY AND ADMINISTRATION.)	
P2.	LOTS OF UNSOLVABLE PROBLEMS IN THE AREA? (Give the person PTS handling as per ethics policies. If and when available get the personnel de-PTSed with Clay Table De-PTSing, as covered in HCOB 28 Aug 79, CLAY TABLE DE-PTSING—THEORY AND ADMINISTRATION.)	
P3.	CONNECTED TO SOMEONE OR SOMETHING ANTAGONISTIC? (Give the person PTS handling as per ethics policies. If and when available get the personnel de-PTSed with Clay Table De-PTSing as severed in HCOP 28 Aug 70. CLAY TABLE DE PTSING	
P4.	as covered in HCOB 28 Aug 79, CLAY TABLE DE-PTSING—THEORY AND ADMINISTRATION.) PTS?	
-	(Give the person PTS handling as per ethics policies. If and when available get the personnel de-PTSed with Clay Table De-PTSing, as covered in HCOB 28 Aug 79, CLAY TABLE DE-PTSING—THEORY AND ADMINISTRATION.)	

P5.	ACCIDENTS?	
	(Give the person PTS handling as per ethics policies. If and when available get the personnel de-PTSed with Clay Table De-PTSing, as covered in HCOB 28 Aug 79, CLAY TABLE DE-PTSING—THEORY AND ADMINISTRATION.)	
Secti	on Q:	
Q1.	ORGANIZING ONLY? (Handle his MUs in the area including any Crashing MUs.)	
Q2.	TOTAL ORGANIZATION? (Handle his MUs in the area including any Crashing MUs.)	
Secti	fon R.:	
R1.	ORGANIZATION INADEQUATE TO GET THE PRODUCT? (Handle per Section R of HCO PL 23 Aug 79, DEBUG TECH.)	
R2.	LACK OF ORGANIZATION? (Handle per Section R of HCO PL 23 Aug 79, DEBUG TECH.)	
R3.	NO ORGANIZING? (Clear the misunderstood including Crashing MUs, in the production area, particularly on the purpose of the production and why one is producing.)	
R4.	LACK OF A SENSE OF ORGANIZATION? (De-PTSing as covered in Section P. Then handle any overts and withholds and then clear the MUs in the area, including Crashing MUs.)	
R5.	NO GRASP OF THE CONCEPT OF ORGANIZATION? (De-PTSing as covered in Section P. Then handle any overts and withholds and then clear the MUs in the area, including Crashing MUs.)	

L. RON HUBBARD Founder

LRH:nc Copyright © 1979 by L. Ron Hubbard ALL RIGHTS RESERVED

HUBBARD COMMUNICATIONS OFFICE Saint Hill Manor, East Grinstead, Sussex

HCO BULLETIN OF 23 SEPTEMBER 1979

Remimeo TR Course TR Supervisors Cramming Officers **Auditors** C/Ses

(Also issued as HCO PL 23 Sep 79 same title.)

CANCELLATION OF DESTRUCTIVE BTBs AND BPLs ON TRs

There are many valid issues on TRs, all of which remain in full force.

The following issues are hereby canceled for the reasons stated in this issue:

TR COURSE BUGS HANDLING BTB 15 Aug 71R

Rev. & Reiss. 3.7.74 as BTB

BTB 16 Aug 71R

Rev. & Reiss. 31.7.74 as BTB

BTB 18 Aug 71R

Rev. & Reiss. 24.8.74 as BTB

HCO PL 4 Nov 71 II (not by LRH)

BTB 5 Nov 71R Rev. 24.4.78

HCO PL 6 Nov 71 III

HCOB 7 Apr 73RA

Rev. 22.2.79 HCOB 8 Dec 74

BTB 8 Mar 75 IV

BTB 20 Sep 72

Reiss. 20.9.74 as BTB BTB 13 Mar 75R

Rev. 30.4.75

FDD 32 DIV IX INT

7 Jun 71

BREAKTHROUGH, TR COURSE

TR COURSE—HOW TO RUN

ACADEMY PREREQUISITES

TR COURSE DEBUG DRILL

INTERNSHIPS LINEUP, AUDITOR

INTERNSHIPS

GRADIENTS IN TRs

TR 0—NOTES ON BLINKING

Cramming Series 5RB TRs IN CRAMMING

TR TRAINING UNDER LRH

TRs TRAINING BREAKTHROUGH

TRs THE HARD WAY

REASONS FOR CANCELLATION

The only source of technical data is LRH HCOBs, books and tapes.

The issues listed above have introduced false data, verbal data and technical alter-is. See HCOB 23 Oct 75 TECHNICAL QUERIES, HCOB/HCO PL 9 Feb 79 HOW TO DEFEAT VERBAL TECH, HCOB/HCO PL 15 Feb 79 VERBAL TECH PENALTIES.

The specific points of out-tech introduced by these canceled issues are given here, so that all will know what the specific out-tech is that is being canceled.

BTB 15 Aug 71R, Rev. & Reiss. 3. 7. 74 as BTB, TR COURSE BUGS 1. HANDLING.

This BTB is canceled because it states that if the student reads on "overrun?" that he is passed on the TR. This has given rise to false passes and the idea that the TR student has a case on course.

TRs are not processes, they are drills. The student passes the TR when he can do it competently.

2. BTB 16 Aug 71R, Rev. & Reiss. 31.7.74 as BTB. BREAKTHROUGH, TR COURSE.

This BTB is canceled because it introduces the idea of a "Major Stable Win," stressed that the 2 hour confront had been lifted and not to overrun a person on TRs. It also states "It may take minutes to hours to a hundred hours to achieve the major win."

Of course wins are gotten on doing TRs. But TRs are drilled until the student does the TR competently and passes. The idea that TRs could take "hundreds of hours" to get in is completely false. A competent Supervisor, using LRH tech and not omitting any of it, should be able to get students through the TR Course in a couple weeks at the most.

3. BTB 18 Aug 71R. Rev. & Reiss. 24.8.74 as BTB. TR COURSE—HOW TO RUN.

This BTB gives the idea that wriggling around, moving, fidgeting, watering red eyes and blinking and swallowing are OK.

These manifestations show that a person is not confronting, is nervous, afraid, flinching, or in grief. Of course the coach never insists that the student mustn't blink, nor that he mustn't ever swallow. He coaches the student to do the TRs until he can do them comfortably and competently, at which point those manifestations of nonconfront are no longer present. A good auditor can be there comfortably and would never distract a pc.

4. HCO PL 4 Nov 71 II. ACADEMY PREREQUISITE.

This issue omitted mention of the Hard TRs Course as an Academy prerequisite, as a result of which the Hard TRs Course was dropped out of the training for auditors.

A Hard TRs Course is essential to the ability to audit at any level of auditing.

"Pat-a-cake" (meaning child's game) TRs were originally used in Div 6 for raw public to get them on a co-audit in London in the '50s and still might be of some small value for raw public that never intended to be auditors. But they sure won't pass or make a real auditor. In this era of permissive education, forget the permissiveness. The day we dropped out hard TRs, we entered an era of less case gain for pcs.

5. BTB 5 Nov OR. Rev. 24.4. 78, TR COURSE DEBUG DRILL.

This issue stresses the same points covered in No. I and No. 2 above and gave rise to false passes and quickying.

6. HCO PL 6 Nov 71 III, INTERNSHIPS LINEUP. AUDITOR INTERNSHIPS.

This issue states that interns and auditors do daily TRs and gave rise to the false idea that one's TRs could go out overnight and you'd have to get them in again the next morning!

Once an auditor's TRs are in, they are IN. The way to get your TRs in is to do the TRs Course. This doesn't mean that you can't do TRs again; it is usual to check an auditor's TRs in Cramming and handle any outnesses. But once TRs have been done fully and honestly, they are in! And they stay in from there on out.

7. HCOB 7 Apr BRA, Rev. 22.2. 79. GRADIENTS IN TRs.

The earlier system, the one I originally used was successful. The trouble was that others added in the idea "it takes a hundred hours," and actually thought it would take them months to get through a TRs Course and were sticking students in on one TR.

Cycling through the TRs remedies that but one must ask what it is remedying? It's remedying a bunch of knuckle-headedness and invalidation in the first place!

Cycling through the TRs has been given a new definition and action. The student goes up through the TRs until he or she sticks, and then starts back at the beginning of the TRs. It is a technical fact, that when one cannot do a lower level TR, one is not likely to do an upper level TR. Get the student through the TRs the Hard Way, each one to a pass, one at a time. If the student hangs up or fails on a later TR, start him or her from the beginning of the TRs again.

8. HCOB 8 Dec 74. TR 0—NOTES ON BLINKING.

This issue has been misinterpreted by some who figured that because the coach doesn't flunk the student for a blink, that it was then OK for the student to blink excessively in a distracting manner. This issue also points out that the person is a thetan and not a body, but that doesn't mean that it is OK for the student to writhe nervously in the chair and call that TR 0.

The coach does not flunk a person because he blinked, nor does he flunk the person because he breathed! But there's a big difference between someone who can't confront who blinks excessively and squirms around nervously and an auditor who can comfortably be there without flinching or being distractive in any way to the preclear—which would be an Auditor Code break. A good auditor is never distractive to a pc. And a person who can confront doesn't have excessive body motion of any kind, he can be there comfortably confronting.

"Blinkless TR 0" needs to be defined. It means that when a person's TR 0 is in he doesn't exhibit any manifestation of inability to confront including blinking nervously, flinchingly or doing anything else that shows a nonconfront.

Automatic body functions don't have anything to do with TRs and are not taken up by the coach or Supervisor.

Nor do you do "pat-a-cake" TRs and you never pass someone who makes reactive body motions. Get the student able to confront. Any good auditor or Scientologist takes this ability for granted.

Totally blinkless wide open staring-eyed TR 0 and TR 0 Bullbait are not a requirement for pass but any truly competent auditor can do it.

9. BTB 8 Mar 75 IV. Cramming Series 5RB, TRs IN CRAMMING.

This issue called for "daily TRs," the same error as is covered above in No. 6.

10. BTB 20 Sep 72. Reiss. 20. 9. 74 as BTB. TR TRAINING UNDER LRH and BTB 13 Mar 75R. Rev. 30.4. 75 TRs TRAINING BREAKTHROUGH.

Both these issues introduced the false idea that an auditor should make a question sound like a statement when assessing. This is incorrect as a statement can be accusative or evaluative. This idea was a misinterpretation of the fact that an assessment should have impingement.

The correct way to do assessments is covered in HCOB 22 Jul 78 ASSESSMENT TRs.

11. FDD 32 DIV IX INT (7 JUNE 71) TRs THE HARD WAY.

This issue stated "It may take weeks to get through plain TR 0." That false idea gave TR Course students and Supervisors the idea that a TR Course could take a long time and set everybody up for a lose.

Honestly, TRs the Hard Way can be done fully, thoroughly and to a result of excellent TRs in a very short time. I can get somebody through TRs in three days, and often have.

SUMMARY

False data on TRs, and how "difficult" they are to do, were entered into the original tech. The tech then got dropped out of use and "permissive TRs" crept in and then the TRs Course the Hard Way got dropped out of the training of an auditor. There's no such thing as an *auditor* who can't do TRs. Excellent TRs are the hallmark of a good auditor. Scientologists are known for their TRs. But an auditor can't get results without TRs and a good auditor gets case gain on a pc on his TRs and comm cycle alone.

All the tech on TRs and TR training is available. Use it and make real professional auditors who get results on every pc, every time.

L. RON HUBBARD Founder

LRH:dm.gal Copyright © 1979 by L. Ron Hubbard ALL RIGHTS RESERVED

HUBBARD COMMUNICATIONS OFFICE Saint Hill Manor, East Grinstead, Sussex

HCO BULLETIN OF 24 SEPTEMBER 1979

Remimeo All Tech/Qual Cramming Hat

Cramming Series 19

FLYING RUDS IN CRAMMING

(Ref: HCOB 15 Oct 74 Cramming Series 15

CRAMMING OVER OUT-RUDS

HCOB 2 Jun 78R Cramming Series 18R

Rev. 14.6.78 CRAMMING REPAIR ASSESSMENT LIST)

Per HCOB 15 Oct 74 CRAMMING OVER OUT-RUDS, a Cramming Officer must not try to cram over out-ruds. Despite this, there still have been instances of persons being "handled" in cramming without the ruds having been gotten in, so no handling got done at all.

HOW TO FLY RUDS IN CRAMMING

TO BEGIN ANY CRAMMING OF ANYONE, ASSESS THE RUDS INCLUDING OVERTS, INVALIDATION AND EVALUATION AND FLY ANY THAT READ. THEN WHEN YOU HAVE CLEARED UP THE READS TO F/Ns AND HAVE AN F/N, BEGIN THE EXACT CRAMMING ORDERS INDICATED.

You can mimeo a small form on which to assess these and mark reads which will save time. The form would look like this:

"Do you have	
or,	
"On (subject), do you have	
an ARC break?" a present time problem?" a withhold?" an overt?"	
"Has there been any	
invalidation?" evaluation?"	

The Cramming Officer would assess on the form above and clip it to the worksheets.

PREVIOUSLY MISDONE CRAMMING

Misdone crammings and failure to fly the ruds in cramming will mess up staff members, and undisclosed overts and withholds will prevent any gain, not just in auditing but in Word Clearing or cramming or other Qual corrective actions.

Resistance to cramming, protest of cramming or natter about cramming, or other Qual corrective actions are indicative of out-ruds, especially overts and withholds against cramming or Qual or on the subject on which the cramming order was written.

These symptoms of resistance or natter can also stem from having been crammed over out-ruds in the past, or having been mishandled in cramming.

The way to handle someone who has been crammed over out-ruds in the past is to assess the following and fly each reading line to F/N:

an ARC break?"

a present time problem?"

a withhold?"

"Have you been crammed over

an overt?" any invalidation?" any evaluation?"

If someone is nattery about Cramming, Qual correction actions, or Qual, use the assessment above on the subject of their complaint. E.g. you could assess: "Have you been *Word Cleared* over?"

If the above does not resolve the matter fully, use the Cramming Repair Assessment List (HCOB 2 Jun 78R), or other specific list such as the Word Clearing Correction List (WCCL).

CRAMMING OFFICER QUALIFICATIONS

Because the Cramming Officer is required to do these actions, he or she must get checked out on how to do them. Possibly a reason why some did not fly the ruds despite HCOB 15 Oct 74 CRAMMING OVER OUT-RUDS, is that the Cramming Officer did not know how to fly ruds and had not gotten himself trained to do so, then either didn't fly ruds before he attempted to do the cramming order, or did not do the cramming order at all "because the ruds were out." Both of these errors show an effect attitude that no real Cramming Officer (or Scientologist for that matter), would be guilty of. Cramming Officers get tech in and being applied, staff members successful and winning on their post and are therefore very causative.

A CRAMMING OFFICER MUST GET CHECKED OUT ON FLYING RUDS AND OVERTS AS THESE ARE VITAL TECH OF THE CRAMMING HAT. IF A CLASSED AUDITOR, HE MUST GET CHECKED OUT ON USE OF CORRECTION LISTS SUCH AS THE CRAMMING REPAIR ASSESSMENT LIST, WCCL, ETC. FAILURE TO CHECK OUT ON AND USE THE TECH OF THE POST IS AN ETHICS MATTER.

WORKSHEETS

The worksheets (W/Ses) of all such actions (i.e. ruds, Word Clearing, crammings, Cramming Repair Lists, Product Debug Assessments and any other Qual corrective action), are put in the pc folder and sent to the Case Supervisor (C/S). The C/S will correct any out-tech or failure to fully handle, and in the case of no F/N at Exams or other out-tech, red tags the folder, until the matter is fully repaired.

These worksheets must be complete, accurate and legible. In the case of a non F/N exam or other bad indicator, these have rush priority and must be handled fast. All the rules regarding worksheets apply to cramming and any other Qual corrective actions.

IS A C/S NEEDED BEFORE FLYING RUDS IN CRAMMING?

Someone may wonder if he needs to get a C/S to fly the ruds before doing so in a cramming action. The answer is: no. You do not need to get the pc's folder to the C/S

before you fly the ruds in cramming. To do so would make an unnecessary delay, and you don't need a C/S to fly somebody's ruds.

The C/S (Case Supervisor instruction) is contained in this issue, and that is what you do.

FOLDER CHECK BEFORE CRAMMING

Sometimes a staff member has been known to have been started on and left incomplete on several different actions. E.g. the staff member is started on a cramming order, but before this is complete, someone starts doing a Crashing Misunderstood handling on him, they end for lunch and after lunch someone tries to start yet another action on the staff member. This is a serious situation indeed and it could be enough to spin somebody. So it is mandatory that before starting an action, you must check the folder first. Cramming orders and flying ruds in cramming and other Qual corrective actions do not require C/S OK before doing them as this would put an unnecessary and arbitrary delay on the line, and could be used as an excuse not to do the action. (E.g. "I couldn't fly his ruds because I didn't have a C/S to 'fly the ruds', so I didn't do anything.") But since one would not start a new cycle in the middle of another incomplete cycle, and would not try to fly ruds or word clear over mutant or out-lists (provided these really were out and not just a false or protest read), the folder must be checked by the person who is going to do the action (this only takes a minute to do).

BEFORE STARTING A CRAMMING OR OTHER QUAL CORRECTIVE ACTION, LOOK IN THE FOLDER TO ENSURE THE PERSON ISN'T IN THE MIDDLE OF ANOTHER QUAL CORRECTIVE ACTION, OR C/SED TO GET A FLUBBED ACTION REPAIRED. AFTER THE CRAMMING OR OTHER QUAL CORRECTIVE ACTION, SEND THE FOLDER TO THE CASE SUPERVISOR WITH LEGIBLE WORKSHEETS ON WHAT YOU DID AND THE EXAM FORM.

FESing

If a person has been "crammed" or has had other Qual corrective actions and has gotten worse, or made no improvement, then get all Qual corrective actions done on the person FESed by the Case Supervisor, and a program and C/S to repair these, and get that program done. Comm Ev anyone who interrupts or cross-orders or prevents such a program from being done, as that would be suppressive. Such a program has the priority of repairing a flubbed session and the folder is red tagged, until handled.

USE THE TECH

There are several new Qual corrective actions as well as all the earlier tools of cramming. These produce spectacular results when done correctly. Use this tech to make greatly enhanced staff members.

YOUR CRAMMING WILL BE MANY TIMES MORE EFFECTIVE AND POPULAR IF YOU DO IT WITH THE CORRECT TECH.

L. RON HUBBARD Founder

As assisted by Snr C/S Int

LRH:DM:gal Copyright © 1979 by L. Ron Hubbard ALL RIGHTS RESERVED

HCOB 24.9.79 ATTACHMENT 1

You can mimeo a s	mall form on w	vhich to ass	sess these and	mark reads	which wil
save time. The form would	d look like this	s:			

"Do you have	
or,	
"On (subject) . do you have	e
an ARC break?"	
a present time problem	n?"
a withhold?"	
an overt?"	
"Has there been any	
invalidation?"	
evaluation?"	
The Cramming Officer wo sheets.	ould assess on the form above and clip it to the work-
SHEELS.	
HCOP 24 0 70	
HCOB 24.9.79 ATTACHMENT 2	
The way to handle someone assess the following and fly each	e who has been crammed over out-ruds in the past is to reading line to F/N:
"Have you been crammed	over
an ARC break?"	
a present time problen	n?"
a withhold?"	
an overt?"	
any invalidation?"	
any evaluation?"	
·	Cramming, Qual Correction actions, or Qual, use the
	of their complaint. E.g. you could assess: "Have you

If the above does not resolve the matter fully, use the Cramming Repair Assessment List (HCOB 2 Jun 78R), or other specific list such as the Word Clearing Correction List (WCCL).

HUBBARD COMMUNICATIONS OFFICE Saint Hill Manor, East Grinstead, Sussex

HCO BULLETIN OF 13 OCTOBER 1979

Remimeo

Word Clearing Series 66

CONCEPTUAL UNDERSTANDING

People who have no idea of concept get bogged into terms and mechanics. They can't operate at the level of concept and are extremely literal.

If anybody did this he couldn't do otherwise than find himself mixed up in tangle-foot. It does a lot of good to clean up his tanglefoot and meanings of words but unless this gets him up to conceptual thinking he'll just continue to get in more and more tanglefoot.

Understanding is conceptual. You could handle things, objects and symbols endlessly without achieving understanding or real communication unless one finally was able to graduate up to conceptual comprehension.

People who are literal rather than literate simply haven't achieved conceptual understanding.

L. RON HUBBARD Founder

LRH:gal Copyright © 1979 by L. Ron Hubbard ALL RIGHTS RESERVED

HUBBARD COMMUNICATIONS OFFICE Saint Hill Manor, East Grinstead, Sussex

HCO POLICY LETTER OF 29 OCTOBER 1979

Remimeo Staff Section Officer Staff Section Hat Quad All Execs All Staff

SSO RESPONSIBILITY FOR STANDARD STAFF COURSES

(Ref: HCO PL 7 Feb 65 KEEPING SCIENTOLOGY WORKING

Reiss. 15.6.70

HCO PL 22 May 76 STAFF SECTION OFFICER HAT

HCO PL 30 Nov 76R ONLY SSO CAN TIP

Rev. 25.4.79

HCO PL 2 Aug 71 STUDY TIME

HCO PL 16 Mar 71R WHAT IS A COURSE?

Rev. 29.1.75

HCO PL 16 Mar 72 WHAT IS A COURSE, HIGH CRIME HCO PL 30 Oct 78 COURSES—THEIR IDEAL SCENE HCO PL 24 Oct 68 SUPERVISOR KNOW-HOW, RUNNING

THE CLASS

HCOB 21 Aug 79 TWINNING

HCO PL 15 Sep 70R
Rev. 25.4.79
BPL 11 Dec 71 RB 11
ETHICS, IMPORTANT, EXECUTIVE
RESPONSIBILITY FOR TRAINING STAFF
HUBBARD MINI COURSE SUPERVISOR

Rev. 22.9.77 COURSE)

If staff are to be correctly hatted and trained, standard staff courses must actually exist in the Staff Section in Qual to get this done

The purpose of the Staff Section Officer is to help Ron make real staff members. It is not accomplished haphazardly.

Therefore, STANDARD STAFF COURSES ARE MANDATORY.

With this policy letter, it becomes a responsibility of the ED to make sure that an SSO (Staff Section Officer) is posted (whether full or part time as an additional duty) and it becomes a responsibility of any SSO already posted or so posted to ensure that:

- 1. Staff courses are provided and running.
- 2. Staff courses are attended.
- 3. WHAT IS A COURSE? PL is in on all staff courses.
- 4. Staff courses must approach an ideal scene, per HCO PL 10 Oct 78 COURSES—THEIR IDEAL SCENE.

This requires manning up the Staff Section accordingly and it requires getting the necessary study materials there.

An org that pleads "not enough personnel" to post an SSO and a Staff Study Supervisor, or "no funds" for course materials is simply not going to expand because they won't have the trained, hatted staff they need to expand with.

PUTTING STAFF COURSES THERE

It has been demonstrated time and again over the years that tightly scheduled, tightly run, well-supervised courses fill up and turn into expanding courses. This is as true of staff courses as it is of courses offered to the public.

Sloppy staff scheduling, no enforcement of study schedules, missing course materials, lack of proper supervision are all contributory to staff not studying. Under these conditions staff members stay away in droves. Such conditions provide an excuse for the staff member who tries to avoid study anyway (due to his misunderstoods) and they make it difficult for the staff member who is honestly trying to get through his study TIP.

There is no valid excuse for any org not providing standard Scientology study courses for its staff. Staff members are the most on-purpose Scientologists around. They need and deserve to study on standard Scientology courses and by that is meant courses with WHAT IS A COURSE? PL fully in.

So the order for the SSO to "Put staff courses there" means WHAT IS A COURSE? PL put in, in full force.

That requires a trained Staff Course Supervisor in there *supervising* during scheduled staff study periods and doing it by the book. He has a roll book and he calls the roll for each scheduled course period. He targets his students, he enforces twinning, he ensures that misunderstoods are being picked up and handled, he sees that checkouts get properly done, he directs students with questions to the correct source reference and he ensures slow or bogged students are debugged and gotten moving, using all the new and current debugging tech.

It requires that checksheets exist for staff courses with the bulletins, policy letters, tapes, mimeo issues and reference books called for on the checksheet, available in the staff course room.

It means that materials such as clay, tape players, routing forms, bulletin boards, student files, stat graphs, progress boards and other items required in a standard course room are there for use and are *used*.

For a large staff a Staff Course Admin will be needed.

And there's got to be space provided so staff courses *can* be put in. Ideally this would be in the Staff Section in Qual, not mixed in with public courses.

Schedules are handled by working out three or four regular staff course periods a day, morning, afternoon and evening. Each period would be 2/2 hours long, which is the amount of time each staff member is entitled to daily. A staff member then gets assigned to the specific period which best fits with his particular post or post time. He gets enrolled for that period and he does his study during that period on a standard staff course.

Day staff would ordinarily study on Foundation hours and Foundation staff would study during the day.

GETTING STAFF COURSES ATTENDED

The final and essential part of a course, per WHAT IS A COURSE? PL, is STUDENTS.

The SSO is responsible for seeing to it that staff courses are attended. One-half this battle is won by putting complete, standard, snap-and-pop staff courses there. Such courses are inviting and students gravitate to them.

EXECUTIVE SUPPORT

The other half of the battle is won by the SSO getting in firm liaison lines with execs and seniors for their support in maintaining regular staff study. Executives and seniors are also responsible for ensuring their juniors are studying and getting hatted and trained. (Ref: HCO PL 15 Sep 70R, Rev. 25.4.79 ETHICS, IMPORTANT, EXECUTIVE RESPONSIBILITY FOR TRAINING STAFF.)

Any executive worthy of the post will see to it that his staff are being enhanced. That is actually one of the attributes of a successful executive. Such a person demonstrates that he is aware of what it takes to expand, that he's capable of that much planning and prediction and that he's aware of the consequences of trying to maintain any kind of production with untrained staff.

Too often seniors don't make their juniors study. The common plea will be "production demands" or "we need to get this job done now and staff can make up their study time later . . . ," etc., etc. But "later" never comes. This is simply an indication of out-planning, out-targetting and the inability to get in routine, organized actions. Such an exec is walking a downhill road into a deeper and deeper mire of cope. He'll never get out of cope with untrained, unhatted staff.

His only hope is to get in proper planning of the work load, with a scheduled study time set up for each of his juniors and that schedule enforced.

And here the SSO can be of real assistance to him.

PEOPLE WHO DON'T STUDY

The REAL underlying reason for people not studying is always misunderstoods.

It will be found that executives and seniors who don't push study or don't demand their juniors study, are very often bugged students themselves.

It will also be found that those areas where staff aren't studying regularly are, in most cases, the bugged and non-producing areas or areas that are having a lot of difficulty.

These are actually both old known and proven facts that have been proven time and time again.

The SSO must get the staff study Sups to debug those bugged students, executives and staff alike, as behind every staff member or any student who does not study is solely misunderstood words. It is not post problems or other excuses. It will just be misunderstoods. Getting these cleaned up will get the student winning on course and working to get himself or herself to study daily.

Areas and people that study are in turn organized, upstat and productive.

SSO AUTHORITY

With the SSO given the responsibility and the job of getting staff hatted and trained, he or she must also be given the authority to get that responsibility carried out and the job done.

THEREFORE, WITH THIS POLICY LETTER THE SSO IS EMPOWERED TO ASSIGN PENALTIES AND TAKE ETHICS ACTION ON ANY EXECUTIVE OR SENIOR WHO DOES NOT REGULARLY SEND HIS STAFF TO THE STAFF HATTING COURSE.

Such actions would range from a beginning warning or caution to ethics chits or the calling of an Executive Court of Ethics on the offending exec or senior. In the latter case, any amends assigned as the result of such a Court would be done for the SSO in the SSO area or in the Staff Course Section at the discretion of the SSO. In the case of continued omission or refusal to get or support actions to get his juniors hatted and trained, the executive or senior is subject to a Committee of Evidence on the charge of treasonable neglect. (Ref: HCO PL 15 Sep 70R, Rev. 25.4.79 ETHICS, IMPORTANT, EXECUTIVE RESPONSIBILITY FOR TRAINING STAFF.)

In situations where it becomes necessary for the SSO to issue chits or take other action, per the above, on *any* executive, whether posted higher on the org board or not, the SSO must be given ethics protection. No executive or staff member has the right to prevent the SSO from doing his job, to penalize him for such or to attempt to intimidate an SSO who is validly carrying out the responsibilities of his post.

In any of the above justice actions initiated by the SSO, upstats would always be taken into account, per the Justice PLs. An additional factor to be considered. however, is that rising statistics do not continue rising for long in the face of neglected hatting and training. Even upstats are required to study and enforce study. "Upstats" is no excuse to not study or for an exec to not push study.

SOME ADVICE FOR SSOs

If I were an SSO I'd grab this policy letter and run with it. I'd get a real gung-ho campaign going for staff hatting and training. I'd get it all handled *before* it became any kind of ethics situation.

I'd call a meeting of all the execs and Div Heads from the top down and get their support and solid agreement on getting staff courses in and maintained. That would have to include some finance personnel as well, as *their* support and assistance and know-how will be needed when it comes to obtaining the materials needed to comply with WHAT IS A COURSE? PL. I'd make this policy letter as well as WIAC PL well known to each and every one of them.

I'd do a survey on staff and execs and from it work out the three or four best daily study times of 2t/2 hours each. I'd dispatch every senior individually and meet with him personally if needed to get each of his juniors assigned to a specific study period and make sure, from an org crew list, that every single staff member was accounted for, schedule-wise. And that every single one of them was there, at the assigned time, studying.

I'd demand a Staff Courses Supervisor and get recruitment actions going, recruitment letters being written, to beef-up the Staff Section.

I'd make sure the Supervisor ran tight, snap-and-pop, absolutely standard, intech, on-policy staff courses and I'd be in there checking routinely to make sure it was happening.

I'd take a hard, cold, honest look at and inventory of training materials and I'd work out a sound plan for getting the most needed items first and start accumulating the rest as fast as possible. I'd have my POs in to the FP Committee every week.

I'd promote training and hatting to the staff loud and clear in the org newspaper, at musters and make sure they heard of staff course wins and successes at every opportunity.

I'd just push relentlessly until I had every point of WHAT IS A COURSE? PL soundly *in*.

And if I were an executive in an org I'd back up an SSO who did that, 100%.

Before long, staff courses would be humming along smoothly and routinely and getting even bigger and better attended with word of mouth promotion from satisfied staff members.

Production will increase, morale will shoot up, stats will rise and with that staff pay will be higher and conditions improved. The whole scene will be one of bustling, expanding activity, with staff enhanced.

There's a little work to it. It's not accomplished haphazardly or by one person alone. But it can be done.

I'm counting on SSOs to get it done. And I'm counting on the executives of every org to back up the SSO in getting it done.

Staff courses are not a luxury. They're a vital ingredient for the sound future of your org.

So make staff courses well known and well thought of.

PUT STANDARD STAFF COURSES THERE.

L. RON HUBBARD Founder

LRH:gal Copyright © 1979 by L. Ron Hubbard ALL RIGHTS RESERVED

HUBBARD COMMUNICATIONS OFFICE Saint Hill Manor, East Grinstead, Sussex

HCO BULLETIN OF 21 DECEMBER 1979

Remimeo
Case Supervisors
Cramming Officers
Ds of P
Ds of T
Dir Correction
Tech/Qual

C/S Series 107 Cramming Series 20 Qual Corrective Actions on OTs Series 1

AUDITOR ASSIGNMENT POLICIES, CRAMMING ASSIGNMENT POLICIES

(Ref: HCOB 23 Jul AD19 AUDITOR ASSIGNMENT POLICIES)

We have long had the rule that auditor-pc assignments must be by comparable grade and class. Reasons for this are given in HCOB 23 Jul AD19, which also sets the policy: "Therefore it is policy not to assign an auditor whose grade and class is less than that of the pc."

This policy becomes even more important when handling assignments on pre-OTs, because if the auditor were of lower case grade it would prevent the pre-OT from communicating to the auditor and the auditor not being aware of or trained on the materials of the level of case of the pre-OT, would not be able to audit that pre-OT and would risk disaster for the pre-OT as well as himself.

As Cramming Officers fly ruds in Cramming and as some of the Cramming and Qual corrective actions can get into a person's case, this policy is extended to apply to Cramming Officers, as well as auditors.

Therefore the following policies apply:

- 1. IT IS POLICY NOT TO ASSIGN AN AUDITOR WHOSE GRADE AND CLASS IS LESS THAN THAT OF THE PC. (HCOB 23 Jul AD19)
- 2. IT IS POLICY TO ASSIGN ONLY GOOD PROVEN AUDITORS TO GOOD AUDITORS. (HCOB 23 Jul AD19)
- 3. IT IS POLICY NOT TO ASSIGN NON-OT CRAMMING OFFICERS TO OTS AND THE CRAMMING OFFICER MUST NOT BE OF LOWER CASE LEVEL THAN THE OT.
- 4. A PERSON WHO HAS BEEN AUDITED ON NED FOR OTS, MAY ONLY BE AUDITED OR CRAMMED BY A NED FOR OTS AUDITOR.

The terms "auditor" and "Cramming Officer" in these policies above are intended to include anyone acting in the capacity of an auditor or Cramming Officer and the fact that one is not a trained or posted auditor or Cramming Officer does not permit one to do auditing or Qual corrective actions in violation of the policies above.

These policies apply to any auditing actions and to Qual corrective actions such as Why Finding, metered debug actions, False Data Stripping, Confessionals (whether done in Qual or HCO), Clay Table auditing and these policies are intended to apply to any new Qual corrective actions released in the future.

Subjective questions and metered actions which lead into a person's case are not OK on OTs. Such actions are not advised on lower level cases either, unless these have

been C/Sed for and are part of standard tech. Otherwise this type of action is only a covert way of auditing the person while not calling it auditing and is forbidden in C/S Series 29 CASE ACTIONS, OFFLINE. Nonstandard actions or interviews done by untrained persons whose TRs and metering are out are especially forbidden, as detrimental to cases. Definition of "subjective": "Consultation with the preclear's own universe, with his mock ups, and with his own thoughts and considerations." (COHA, page 167) "Recall, think, remember or return on the time track processes are subjective." (HCOB 2 Nov 57RA)

There are actions which are OK to do in Cramming. These are not related to the person's case. They relate to his post and performance. These are *objective* questions or actions. Definition of "objective": "Of or having to do with a material object as distinguished from a mental concept, idea or belief." (Dictionary) "Means here and now objects in PT as opposed to 'subjective'." (HCOB 2 Nov 57RA) Questions or actions by the Cramming Officer which are objective and pertain to the person's post, the materials which cover his post or that he is studying, clearing words misunderstood, hatting actions and post or Product Debugs (provided subjective questions are not asked on OTs) are all OK. The most usual and successful cramming action is simply to take the materials or text that covers the subject of the cramming order and word clear and cram those materials. This is always safe and OK to do. (The only other caution is not to give verbal data, nor to evaluate or invalidate or throw the person's ruds out while doing the cram!)

It is not that OTs are difficult to handle. To the contrary OTs are far easier and faster to handle than non-OTs. But OT cases must be handled as OT cases or the person doing the handling risks invalidation of case level of the OT and could get into aspects of the case that he/she knows nothing about and is thus incapable of handling or repairing. OTs when handled on the appropriate auditing and Qual corrective actions for their state of case by auditors, Cramming Officers and C/Ses who are qualified to do so, make very fast and spectacular gains.

L. RON HUBBARD Founder

As assisted by Senior C/S Int

LRH:DM:kim Copyright © 1979 by L. Ron Hubbard ALL RIGHTS RESERVED

HUBBARD COMMUNICATIONS OFFICE Saint Hill Manor, East Grinstead, Sussex

HCO BULLETIN OF 24 DECEMBER 1979

Remimeo TR Course TR Super visors Cramming Officers Auditors C/Ses

TRS BASICS RESURRECTED

Refs: HCOB 16 Aug 71 II TRAINING DRILLS REMODERNIZED

Rev. 5.7.78

HCOB 23 Sep 79 CANCELLATION OF DESTRUCTIVE

BTBs and BPLs ON TRs

HCOB 5 Apr 73 AXIOM 28 AMENDED

BOOK: DIANETICS '55!

Chapter VII: COMMUNICATION

BOOK: PROBLEMS OF WORK

Chapter 6: AFFINITY, REALITY AND COMMUNICATION

BOOK: FUNDAMENTALS OF THOUGHT

Chapter 5: THE A-R-C TRIANGLE
HCO PL 7 Aug 79 Product Debug Series 8

Esto Series 36

FALSE DATA STRIPPING

HCO PL 9 Feb 79 II HOW TO DEFEAT VERBAL TECH

TRs have been under study and pilot for the past year as, just about this time last year it became all too obvious, through review of the video-taped TRs of special corps of auditors as well as those from piloted TRs Courses, that students seemed to have become incapable of mastering the TRs.

This presented a mystery, as I have always been able to teach TRs effectively in about a week's time, give or take a few days. Once the student has his basics in it's done by simply getting the student to DO it, as TRs are not a "think" action nor a subjective action. They're practical drills on the comm cycle. There's nothing subjective about them. TRs are a doingness.

But we suddenly had entire corps of student auditors unable to master these drills.

What had happened to the teaching of TRs?

A good many months were spent in isolating exactly what had gone wrong, and it has now all been boiled down to a very few factors:

- 1. Hard TRs had been dropped out.
- 2. Doing the communication formula in clay had been omitted.

Those were the two major points of change and when these two were omitted, that was it. That was the end of anybody being able to do TRs. One can't master TRs without familiarity with the comm cycle. One can't master TRs with permissive, pata-cake drilling. TRs are gotten in by drilling them HARD.

It is one thing to try to teach Hard TRs to raw public and it is quite another to make an auditor. People studying to become auditors have to be made into auditors.

It's all right to teach a mild TRs Course in Division 6 and one should, but when it comes to making auditors, there is no substitute for Hard TRs.

Somewhere along the line doing the communication formula in clay as the beginning part of the TRs Course was dropped out. This left the student with no slightest concept of why he was doing TRs. The communication formula is a Scientology discovery and when you omit teaching it, the student suffers from out-basics. So the omission of doing the communication formula in clay on a TRs Course was fatal.

There were also three additional factors found to be further influencing the scene:

- 3. Student auditors had no real understanding of the ARC triangle. Thus, their Communication was stuck because their Affinity and Reality and, therefore, their Understanding, were deficient.
- 4. The lack of a bona fide TRs checksheet had opened the way for all kinds of false data to be entered into the subject.
- 5. Ignorance of the end phenomena of a TRs Course or why they were doing TRs.

The result of this past year's study and piloting and the isolation of these factors has now culminated in a full and final TRs Course which will be issued very soon in unalterable book form.

Meantime, this bulletin is being issued as a holding action to make these errors and omissions in the teaching and drilling of TRs broadly known so that they can be remedied at once wherever auditor TRs are being taught.

OMITTED CHECKSHEET AND FALSE DATA

Since the cancellation of HCO PL 24 May 71 THE PROFESSIONAL TR COURSE, there has been no real TRs checksheet, complete with the basics of communication and the theory of communication which underlie the TRs. That was a huge out-basic right there. TRs as drills appeared on various checksheets, sometimes with several accompanying bulletins, but omitted was any thorough preliminary insequence study of the theory upon which the TRs are based.

Here we had a course without a checksheet, which made it possible for false data to spring in from various quarters. And so it did. It wasn't that people were willfully entering false data into the subject. It was simply that there was no standard checksheet which took the student through the true data, and *only* the true data, on the simple basics (the ARC triangle and the communication formula) underlying the TRs and then the TRs drills themselves. With that situation you can get all kinds of false data coming into an area. And that is exactly what was found. Almost one for one the students coming onto the special piloted courses conducted this past year were ridden with false data, various types of "think" and figure-figure and alter-is of the tech of the TRs.

A number of BTBs and BPLs on the subject contributed to this scene and actually perpetrated out-tech in the area, and these have now been canceled, by specific title, by HCOB 23 Sep 79, CANCELLATION OF DESTRUCTIVE BTBs AND BPLs ON TRs, which lists and corrects the outnesses these issues introduced.

A further handling is to give the student the true data on communication and TRs, as covered in the chapters on ARC in *Problems of Work* and *Fundamentals of Thought*. the chapters on communication in *Dianetics* •55!, and HCOB 16 Aug 71R, TRs REMODERNIZED. As he studies this, one then digs up and strips off the false data accumulated on the subject or drill, using HCO PL 7 Aug 79, FALSE DATA STRIPPING.

Where false data on a subject exists it hits immediately and directly up against the true data, and until this conflict is blown by False Data Stripping the person can be untrainable on the subject.

Thus this brand new tech tool, False Data Stripping, is and has been tremendously useful in correcting TR outnesses and ensuring correct training on the TRs.

It might be noted in passing that the most false subject on the planet at this time is psychology because the mission of a psychologist is a government one—to make the population into controllable zombies—the subject is being taught earlier and earlier in schools and a lot of your students and even Supervisors have been subjected to this propaganda and false data about Man and the mind. I recall that the people it took longest to get through TRs Courses were professional psychologists. The basis of this is false data—they are loaded with it. It is not that psychology teaches anything about communication (they never heard of the subject until we came along) but that they simply have so many false data about life that they actually can't study or drill in a life subject such as Scientology. And you may find it necessary to clean this up. This prevents horrible slows on TRs Courses. It's not an action that would be done in the course, of course, but would be done in Review.

THE COMMUNICATION FORMULA IN CLAY

The TRs are drills on the various parts of the communication formula.

This basic datum seems to have become obscured in recent years. It appeared that, to many, TRs were considered to be drills that were done for the sake of doing drills, with only some vague accompanying idea of their actual use or application or how they related to auditing and an auditing session.

The truth of the matter is that TRs are simply the drills that enable a person to polish and perfect his comm cycle.

But if one doesn't know what the cycle of communication is to begin with, if one isn't totally familiar with the various parts of the communication formula, the TRs as drills are not going to make much sense to him. Drilling becomes a struggle because he doesn't even know what it is he's trying to handle.

So one of the first things a TRs student needs is a sound understanding of the communication formula.

The way to learn the communication formula is to do it in clay. That defines it, puts it there in the physical universe for him. By demonstrating the communication formula, all of its parts, in clay, he will actually *see* how it works. It becomes real to him. Now he knows what it is he's drilling.

Unfortunately, with the cancellation of the 24 May 71 TRs Checksheet the basic action of demonstrating the communication formula in clay was dropped out and with that a real understanding of the use of TRs was obscured for many.

Representing the comm formula in clay is now reinstated firmly as a vital preliminary step to drilling TRs.

USE OF THE ARC TRIANGLE

Even below an understanding of the communication formula comes an understanding of the ARC triangle. Now we are getting more basic.

This turned up as a very interesting technical factor in reviewing countless TR video tapes this past year. It was actually a very interesting technical bug. I studied and studied these flunked video TR sessions to find the common denominator of all of them, and I finally nailed it. What I found was that they were specializing in "C," communication, on the ARC triangle. They were specializing in "C" but what was out was their "A" (affinity) and "R" (reality) and their "C" was being pegged—it would go up just so far—because they weren't anywhere up the line on their "A" and "R. "

As a result they couldn't *understand* anything the other guy was saying. Most of the flubs were on this basis. They didn't have any pc there, they weren't listening to what the pc said, the ARC was out the bottom.

The person gets stuck without full use of the ARC triangle. You can raise the communication level but then you have to raise the reality and then you have to raise the affinity and then you get some understanding. Only then can you continue to improve each point of the triangle.

On most of those videos they were stuck with the communication being raised just a bit, and that was that, because they weren't raising the affinity and reality levels along with it. So they did not advance or improve.

A handling is to make sure the student gets a very sound understanding of the ARC triangle and its use before he tackles the TRs.

This can be accomplished by having him represent it in clay, using the chapters on ARC in *Fundamentals of Thought* and *Problems of Work* and Chapter VII of *Dianetics 55!*.

When he knows how A and R and C interrelate and how they're used to bring about Understanding, he's then prepared to really grasp the communication formula. And when he has a good familiarity with the communication formula he can drill the TRs and polish up his own communication cycle and improve with comparative ease.

TRs THE HARD WAY

When TRs the Hard Way slipped out of use and permissive TRs entered the picture. the results were less competent auditors and less case gain for pcs.

Auditor TRs must be taught rough, tough and hard. This does not mean invalidative drilling or coaching or supervision. It does mean you get the student to DO the TRs. He's got to drill the TRs, not figure-figure on them or dive into his case to avoid them.

TRs the Hard Way means stringent, spot-on coaching and supervision on the proper gradient. Each button found on the student is flattened before it is left. Flunks are given when the student flunks. And when he flunks he goes right back in again and he drills it until he's got it.

The TRs are taught and drilled per the 16 Aug 71R bulletin, TRAINING DRILLS REMODERNIZED, and per the advices in HCOB 23 Sep 79, CANCELLATION OF DESTRUCTIVE BTBs AND BPLs ON TRs. The student is coached to wins, not losses. You make sure he understands the drill and after that it's a matter of his DOING it. It's a matter of keeping him at it, getting him through it, regardless of what buttons crop up to be flattened, until he's mastered each TR and can handle any comm cycle with ease.

Permissive, namby-pamby, pat-a-cake TRs have no place in the training of an auditor or on a bona fide TRs Course. A student who hasn't mastered his TRs won't master any of the training that follows them. The way to master TRs is to drill them the hard way.

It is Hard TRs that make an auditor. (A more gradient approach to TRs would be taken on the HAS Course where the new Scientologist is getting his first taste of how to handle communication in his everyday life and livingness.)

Given sound training on the basics, ARCU and the formula of communication with any false data stripped off, and the student then drilled on TRs the Hard Way, to perfection, you'll find he comes through with flying colors to a smooth, flubless comm cycle. And it doesn't take a year or even months to accomplish it.

END PHENOMENON OF TRS

As the students really had no idea of the communication formula as such due to the omission of the requirement that they do it in clay and learn it, they of course didn't know where they were going. A surprising number of students were heard making stupid remarks like, "I would never use the TRs in auditing" which is about the same as saying "I would never use food when I eat."

Practically no students on TRs Courses had any idea why they were doing TRs or what had to be achieved in order to be a finished product on a TRs Course. This unfortunately included the Supervisors and of course the coaches. So one got all sorts of silly, invalidative, evaluative teaching and coaching.

If they didn't know where they were going and what the end phenomenon of a TRs Course was, of course they couldn't train a student toward it and so TRs Courses which would only involve a week or two turned into months and months of floundering around due to miscoaching and mainly destructive criticism which had no purpose.

Instruction and coaching are not based on opinion. They should be based on producing the end phenomenon.

The PRIMARY VALUABLE FINAL PRODUCT of TRs is:

A professional auditor who with comm handling alone can keep a pc interested in his own case and willing to talk to the auditor.

The SECONDARY VALUABLE FINAL PRODUCT of TRs is:

A person with the session and social presence of a professional auditor and that presence can be summed up as a being who can handle anyone with communication alone and whose communication can stand up faultlessly to any session or social situation no matter how rough.

The END PHENOMENON of TRs is:

A being who knows he can achieve both of the above flawlessly and from here on out.

That's the EP and that's the direction all instruction and coaching must take. Each TR must be in against the standard above.

As we know the communication formula and as the TRs are parts of it, the end phenomenon can be achieved relatively rapidly. It is that we know, for the first time in man's history, the communication formula that makes it possible to drill people on it and produce the above end phenomenon. This was a major point that was being missed—that one was trying to produce something. If you don't know what you're trying to produce it can take forever, can't it?

PREREQUISITE

There is one factor that would effectively block a smooth run through this training, basics or no basics. You're not going to get a person who has been loaded up with drugs to grasp this data and come out the other end as any kind of product until he's had his drugs handled.

You now have the Purification Rundown to handle that, along with Objectives and the Drug Rundown. With this fantastic new rundown, which is an undercut to all training and processing, we have the means to make even the seemingly untrainable trainable.

SUMMARY

I wanted to let you know what has been happening in regard to TRs study and training over the past year, and what bugs have now been uncovered. Each of the points taken up in this bulletin have now been solved. You will have a very complete professional TRs Course released in book form in the near future.

Meantime, the materials exist and are available on which to train students in TRs and do so very effectively.

Therefore, this issue is your license to include on any current checksheet which calls for auditor TRs the materials and actions covered herein.

The data is being given you for your immediate use.

So I'll expect to see you turning out crops of auditors with flawless TRs!

It *can* be accomplished by getting in the five points covered in this bulletin alone.

L. RON HUBBARD Founder

LRH:dr Copyright © 1979 by L. Ron Hubbard ALL RIGHTS RESERVED

HUBBARD COMMUNICATIONS OFFICE Saint Hill Manor, East Grinstead, Sussex

HCO BULLETIN OF 30 DECEMBER 1979

Remimeo

HOW TO BUILD A SAUNA

Refs: HCOB 6 Feb 78RA THE PURIFICATION RUNDOWN REV. 4.12.79 REPLACES THE SWEAT PROGRAM HCOB 6 Feb 78RA-1 HE PURIFICATION RUNDOWN—

Addition of 20.12.79 ERRATA AND ADDITIONS

ANYONE BUILDING A SAUNA SHOULD BE WARNED THAT IT HAS TO BE PROPERLY BUILT SO AS NOT TO CAUSE INJURY OR CASUALTY TO PERSONS USING IT.

The Purification Rundown is not only the initial necessary preliminary undercut to the majority of cases planet-wide, but orgs will find it in great popular demand in the immediate future as news of its remarkable results have already spread rapidly through word-of-mouth.

Every org must be able to deliver the Purification Rundown. In order to deliver the rundown an org will need the use of a sauna, and in order to deliver it most efficiently an org would have its *own* sauna.

The major part of the 5-hour daily period on the Purification Rundown is spent in the sauna bath, after working up the circulation by a period of running.

Thus, if the sauna bath is situated right on the org premises or adjoining or very close to the org premises, and operated under the org's jurisdiction, it will not only be more convenient and more workable but more economical as well.

This issue is written to provide the basic data on how an org can equip itself to deliver the rundown most ideally—via its own sauna bath.

SAUNA: DEFINITION OF

The word "SAUNA" is a Finnish word which describes the Finnish custom of bathing or deep cleansing by intense heat which induces perspiration.

Technically, the term "sauna bath" refers to a specially constructed wooden room, properly insulated, and heated to temperatures of between 140° and 200°F (or approximately 71° to 93°C) to induce profuse sweating.

It is equipped with wooden benches at different height levels on which the bathers sit or recline. As heat rises, the air is hotter around the higher benches and somewhat cooler around the lower benches, so one can take his choice, depending upon his heat tolerance.

The sauna room is also, necessarily, equipped with its own heat source.

BUILDING A SAUNA

In building a sauna, the two main factors to be taken into consideration are: (a) location of the sauna room and (b) the type of heat source to be used.

The choice of location of the room can depend upon what type of heat is available and most economical, and the location of the main source of heat.

With these two factors determined, one can then get into the other aspects of sauna installation which include size of the room, foundation and flooring, wiring, walls, ventilation, insulation, exterior finishes, safety measures and any accessories needed.

COST ANALYSIS: Before undertaking the building of a sauna, all of the following data will need to be taken into consideration and a cost analysis must be done, based on building codes and local prices and accessibility of materials and equipment.

In other words, cost analysis and planning is done first so that all the aspects of an effective, operational sauna are considered and provided for in advance. A properly targetted construction program can then be carried out rapidly.

In the PAC area a very workable sauna was constructed for approximately \$1600 —\$1200 of which was for construction and construction materials, \$400 of which was for sauna unit heaters. With good planning, it is possible for any org to equip itself with a standard sauna room, vital to the delivery of the Purification Rundown. Its construction and maintenance should then more than pay for itself as the rundown is sold and delivered.

BUILDING CODES AND PERMITS: It will be necessary to check with your building department to determine what permits are needed for sauna installation, and what the local building codes require in the way of structural design and construction materials. Most building codes in the United States set standards similar to or based on those of the Uniform Building Code and the National Electric Code for foundations, framing and wiring.

Zoning laws may enter into it. However, as you will not be in the business of operating a commercial sauna and as many home owners and even business executives now install their own private home or office saunas, there should be no difficulty in obtaining the necessary permit for installation.

Building codes and building permit requirements must be complied with, for both safety and legal reasons. It would be foolish for an org to endanger its tenancy of a building by any infraction of such regulations.

LOCATION OF THE SAUNA: A sauna room can be built inside another room. In other words, one could use a fairly small room for this purpose by insulating and paneling it properly, or one could partition off a part of a large room, with proper wall construction, insulation and interior finishing.

An ideal selection for a sauna would be a room with a drain in the floor or one where a drain could be easily installed. It should be located near a shower (which may also need to be installed), as cooling showers may be necessary for a large majority of people during the hours of sweat out. In any case, a nearby source of running water is a must, as sweaters should drink plenty of water to prevent dehydration and this must be easily available. It is also needed for convenience in taking salt or potassium gluconate tablets and vitamins.

Ideally, two showers and two locker rooms, one each for men and women, would be located conveniently near the sauna.

Depending upon the type of heat to be used, it may be advantageous to select a room fairly close to the heat source to prevent the necessity for extensive additional wiring or piping. For example, if steam heat is used, the closer the room is to the steam furnace or boiler the better, as steam pipes, all well and properly insulated, would need to be run from the heat source to the sauna steam heaters. The more such piping is

needed the greater the cost, naturally, and there is also the additional factor of it taking longer to get the steam actually coming through to the sauna heaters.

Choosing a room with the least outside wall or window surface is also desirable.

This is due to the fact that the more outside wall surface there is involved, the more insulation and heat is required to maintain proper sauna room temperatures.

It may be necessary to select the sauna room according to local building code and permit regulations.

Where an org simply does not have the space for building a sauna right on the org premises, it may be necessary to rent or purchase additional space in a nearby or adjoining building for the installation of its sauna.

SIZE OF SAUNA ROOM: A sauna room must not be too large, for the sake of economy. Too large a room is too expensive and too difficult to heat.

An org. however, will want a sauna room that can accommodate between 10 and 15 people at once, as the traffic will require it. Some suggested sizes are: 12 x 10 x 7 feet; 14 x 14 x 7 feet; or 12 x 16 x 9 feet. The height of the room is never more than 9 feet, and most often 7 feet is best, as a high ceiling simply results in loss of heat, because heat rises. Thus a low ceiling prevents the heat from rising into space where it won't be used.

The size of the room should be determined by the number of people you expect to be using it at any one time. It is usual to allow 65 cubic feet of space for each person.

A rectangular or square-shaped room provides the optimum shape space for arrangement of the tiered benches.

It should be kept in mind that the size and power of the sauna stove required to heat the room will depend directly upon the size of the room.

SOURCES OF HEAT

By far the biggest single factor to be taken into consideration in installing a sauna is the source of heat to be used.

The types of sauna stoves available are:

- 1. Gas
- 2. Electric
- 3. Wood burning (which would not be practical for an org), and
- 4. Steam heaters can also be used, where the org has a year-round supply of steam, such as would be routinely supplied for dish-washers, laundry or hot water heating. Otherwise, where steam is used only for central heating of the building, it would be far too expensive to run a steam boiler in the summer for sauna use only. Additionally, there would be heat loss, even with shut-offs to different areas. In a large building, however, where steam is required all the time for other purposes, steam would probably be the most economical. Or, it might be practical to purchase a small steam generator for sauna heating purposes only.

The choice of the type of heater to be used should be determined by the most economical heat available to the org. Cost comparisons should be made locally to determine installation costs and operating costs of different heating systems.

ELECTRIC STOVES: Electric sauna stoves are by far the easiest to install and the cleanest. They are efficient but they may not be the most economical to operate, depending upon the cost of electricity in the area.

With an electric stove, you will need at least a 220 volt supply of electrical power to the sauna. This is the same voltage that operates a kitchen stove or a clothes dryer, but it must be determined that the existing power supply in the org can safely support the *additional* power required for the sauna heater. If not, you may need to install an additional power supply.

The size of the stove is important—it must be the correct size, power-wise, to produce the required sauna temperatures. The size will depend upon the size of the room and the location of the room. Less power, for example, would be required for a small room or a room with no outside wall exposure.

The power of an electric stove is measured by the number of kilowatts needed to heat the stove elements. One kilowatt (kw) = 1000 watts. Prefabricated electric sauna stoves come anywhere from 2.2 kilowatts to 18 kilowatts in power.

To compute the size electric stove needed, allow I kilowatt for every 45 cubic feet of room space.

Find the number of cubic feet of room space by multiplying the length by the width by the height of the room. This gives you the total cubic feet, or *volume*. of the room.

Divide the volume by 45 to get the number of kilowatts needed to heat that room.

Example: The volume of a $12 \times 10 \times 7$ foot room = 840 cubic feet.

$$\frac{840}{45}$$
 = 18.44 kilowatts

18.44 kilowatts is the power required to heat a 12 x 10 x 7 foot room to proper sauna temperatures.

The above is the formula that would be used in temperate climates. In a colder climate, a stronger stove would probably be required.

Prefabricated electric sauna stoves have a control unit that is always installed *outside* the sauna room, as the controls are not built to withstand high temperatures. These stoves usually also include a safety device that cuts off the electrical current should there be a malfunction of any kind.

GAS STOVES: The power of a gas stove is measured by the number of British Thermal Units (BTUs) of heat the stove generates. (A British Thermal Unit is the amount of heat necessary to raise I pound of water I degree Fahrenheit.) Gas heaters are graded according to the number of BTUs they provide in one hour.

To compute the size gas stove required, allow 1000 BTUs for every 15 cubic feet of sauna room volume.

Example: The volume of a $12 \times 10 \times 7$ foot room = 840 cubic feet.

840 cubic feet divided by 15 cubic feet ((81450)) = 56.

Multiply $56 \times 1000 \text{ BTUs} = 56,000 \text{ BTUs}$ needed from a gas heater to heat a 12 x 10 x 7 foot sauna room.

Gas heaters usually cost less to operate than electric heaters. They are a bit more complicated (but not necessarily more expensive) to install. The heater would need to be connected to the building's gas supply line by approved gas piping. Standard

approved galvanized steel pipe with threaded ends and standard galvanized steel fittings for any bends (elbows) in the pipe, with approved thread sealout, would be required. Such piping would need to be done professionally, possibly contracted, or inspected professionally when completed.

Old gas heaters, however well-renovated they might be, are *not* permitted for this purpose. Modern gas heaters for sauna use are built with special safety shut-off valves and safety pilot flame, designed to cut the gas supply off should the pilot light go out. If an org is to use gas heat in the sauna, *on/v* a modern gas heater with these safety features is permissible for org installation.

With a modern gas heater, the gas is piped in to a small burner in a sealed combustion chamber in the stove. Air is drawn into the chamber from outside the sauna and expelled through the flue.

Gas heaters, especially, require an adequate air supply and suitable venting.

SOAP BUBBLE TEST FOR LEAKS IN GAS LINES: The following test can be done to detect leaks in a gas pipe line, particularly at the elbow joints or any place where two pieces of pipe are spliced together with threaded ends. Mix I part liquid detergent with 4 parts water, in a cup or can.

Pressurize the line by opening the gas line valve. With a soft brush, mix up the soap solution and daub it well around any joints of pipe. If there is the slightest leak, it will show up in big soap bubbles. If any such leaks are found, the pipe connections would need to be redone, and then thoroughly reinspected.

Both gas and electric prefabricated sauna stoves are metal-encased, usually with two or even three layers of noncorrosive metal with air between them. The outermost layer of metal, which is usually of stainless steel or baked enamel, prevents the surface from becoming too hot and inhibits the loss of heat from the front and sides of the stove. Both the gas and electric type stoves are thermostatically controlled.

SAUNA STONES

Prefabricated sauna stoves are designed with a metal tray at the top to hold and heat a pile of stones or rocks called konno rocks. Konno rocks, technically known as peridotite maim, are quarried in Finland. They are ideal for the sauna as they store heat well, help to distribute a soft heat evenly throughout the sauna room and help to maintain the required sauna temperature. Another virtue of these stones is that they can withstand high temperatures and do not crack or explode when subjected to high heat pressure.

To allow for good air circulation, the stones should be loosely packed in the tray. If one wishes to add steam to the sauna, a long-handled ladle is used to pour water on the hot stones, resulting in bursts of steam which fill the sauna room.

A supply of konno rocks or stones is usually included with the purchase of a prefabricated sauna stove. The stones will usually last through five years of routine use. They may also be purchased separately, commercially.

WOOD BURNING STOVES: Although the wood burning stove is in the best Finnish sauna tradition, it is highly impractical for org use. It takes a good quantity of wood to heat a sauna adequately and routine stoking would be required, as well as a convenient storage space for the wood supply. Further, the cost of wood as fuel can be high, and there is a wide variance in the heat-producing qualities of different woods. It takes considerable time to heat a sauna room to the required temperature with a wood burning stove, and the ashes from a wood fire must be removed periodically.

For all of the above reasons, a wood burning sauna stove is not recommended.

STEAM HEATERS: Where steam is available the year round, steam "unit heaters" can be used, as was done in the sauna built in PAC, and this is probably the most economical method of heating the sauna.

A unit heater is a combination heater and fan, so arranged that the fan blows air through the heater, thus speeding the transfer of heat from the heater to the room air.

Steam unit heaters are rated according to the number of BTUs they will produce when supplied with 60 degree F. entering air and 2 pounds per square inch steam pressure. As entering air becomes hotter, the heater puts out fewer BTUs. But by increasing the steam pressure to the unit heater you can increase the amount of BTUs it puts out. Check the steam capacity of the unit (which is probably 150 pounds per square inch). By adjusting the pressure reduction valve and so admitting more or less steam pressure to the unit heater, you can raise or lower the temperature of the sauna. A safety valve is used to protect the unit heater in the event that the pressure reduction valve should fail (though this is quite unusual). One should insist on clear instructions on how to mount any safety valve that is purchased.

Actually, the unit heater can be heated by electricity, gas, steam or hot water. An electric unit heater is the easiest to install (depending upon the existing voltage supply, as described earlier) but an electric heater will use around 1/3 of a watt to put out one BTU per hour. To heat a room $14 \times 14 \times 9$ feet high, this would require upwards of 18,000 watts per hour which, depending upon the geographical location, can be quite an expensive operation.

Hot water heaters require high water temperatures, around 180 degrees F. minimum. Gas or oil heaters, depending upon local availability of fuel, can be fairly inexpensive to purchase and use, but they require sufficient air supply and the proper venting to be safe.

REMEMBER THAT ANY COMBUSTION INCLUDING ELECTRICAL COMBUSTION CONSUMES OXYGEN AND AS OXYGEN DIMINISHES IT WILL GIVE OFF CARBON MONOXIDE, WHICH IS QUITE A DEADLY POISON.

Perhaps your best bet, from the standpoint of safety and economy, would be a small steam generator, external to the sauna and well vented, providing steam to a unit heater in the sauna.

SPECIFICATIONS FOR STEAM FITTINGS: If steam is used, the following specifications might be used as a guide in the selection of steam fittings:

For Steam Piping, maximum pressure 150 pounds per square inch, use standard weight black steel pipe, ASTM A53 or A-120, Grade A or B. Use screwed fittings of 150 pound black malleable iron. Use unions of 250 pound malleable iron, ground iron to bronze seat. Use RP 8 C shut-off valves, 30 ITF, bronze body ball types with Teflon seats. For pressure reduction valves and safety valves use C.M. Bailey.

For Condensate Return. use seamless copper tubing, drawn temper, ASTM B88, Type "L," fittings of wrought copper solder joint ASA B16 22; unions wrought copper screwed Nibco No. 633; shut-off valves Nibco-Scott S-595-Y bronze body, solder end, ball type with teflon seats; check valves Nibco Y-type brass body screwed. Solder, Easy Flo or equivalent with melting point higher than 1000 degrees F., suitable flux.

The basic hook-up is: steam main to higher elbow (for drainage), to shut-off valve, to strainer, to union, to pressure reduction valve, to union, to shut-off valve, to safety valve, to elbow, down to union, to elbow, to unit heater. From unit heater to scale pocket (a short capped length of vertical pipe same size as exit hole from unit heater into which scale from the heater can fall), to union, to strainer, to "Float & Thermostatic Trap," to shut-off valve, to check valve, to elbow, to condensate return pipe.

Again, the foregoing should be considered a guide only, as installation instructions for your heating system should be available from the manufacturer.

The unit heaters described above, whether heated by steam, gas, electricity or hot water, provide a dry heat sauna of a less sophisticated type than the specially designed prefabricated gas or electric sauna stoves.

You will need to check the various systems and costs with your local dealer to determine the most suitable sauna heater for your area.

CONSTRUCTION OF THE SAUNA

FOUNDATION AND FLOORING: The floor of the room you are converting into a sauna serves as the foundation.

If it's a concrete floor, all you would then need to do would be to add wooden slats, in a duckboard construction. Duckboards are easy to remove for cleaning purposes. Or you could cover the floor with ceramic tile.

If the original floor is wood, the handling would be to install a wood frame, made of 2 by 4 sleepers, add some good thermal insulating material (*not* fiberglass), and put down a subfloor of plywood over that, The plywood floor could then be covered with ceramic tile or seamless sheet vinyl, for waterproofing.

Only waterproof adhesives would be used. Ideally the floor would be slightly sloped toward a drain, as it will need to be scrubbed down routinely to be kept clean.

FRAMING: The first walls put up can be sheets of sheet rock.

The room is then framed with 2 x 4 studs, spaced to permit insertion of 3-inch thick insulation batts. The studs are nailed to the wooden 2 x 4 sleepers below the subfloor. If the floor is concrete they are attached with anchor bolts or concrete nails. The studs may be 16 or 24 inches apart, according to building codes.

The ceiling, lowered to 7 or 9 feet, is constructed exactly as the walls are, with the rafters spaced for insertion of insulation batts.

NOTE: At this point, although the wall construction is not yet complete, any needed holes for conduits for electricity or other heat should be drilled in the sheet rock and studs.

INSULATION: Good insulation is important in a sauna, as-it helps retain the heat and keeps the cost of heating down. The best insulation is expanded polyurethene. The insulation batts, 3 inches thick, come in strips, with flanges which can be stapled (do not use glue) to the framing studs. The 3-inch thick part of the insulation batt is inserted between the studs.

FINISHING OF THE WALLS: With the insulation installed, a vapor barrier (of construction plastic) is then nailed or stapled to the studs. The vapor barrier prevents moisture from collecting inside the walls.

The same insulation and vapor barrier is also installed in the ceiling.

Walls and ceiling are then covered with one-half inch gypsum board.

For the final covering, walls and ceiling are paneled with saw textured l-inch by 6-inch wood paneling, with the smooth face exposed inside the sauna. Kiln-dried redwood is commonly used for such paneling, where it is easily available. This and cedar are especially popular because of their high insulation factor. They make the sauna easier to heat and remain cooler to the touch. Other low-density softwoods which

resist heat can also be used, such as white pine, sugar pine, ponderosa pine, spruce and hemlock.

Care should be taken to select finished, vertical-grain woods, as free of knotholes and resin pockets as possible. Any knotholes or resin pockets must be placed near the floor, never on the ceiling or high on the walls, as the melting resin could drip and burn the bathers.

Any nails or staples used in the construction should be of rust-resistant, hotdipped galvanized finish.

VENTILATION: The sauna needs to be properly ventilated to provide enough oxygen, a free flow of air and an escape for the bad air, while still retaining the room heat. Poor ventilation in the sauna can cause dizziness or even asphyxiation.

Building requirements usually call for a vent area of 1/20 the floor area, but not less than 1 1/2 square feet, but this must be checked with your building department.

The intake vent is located near the floor and can be approximately a 1/2-inch slit under the door. The outlet vent would be on the opposite wall, near the ceiling, and could be a vent of about 4 inches in diameter. With this arrangement, the good air is pulled in low in the room and can circulate, while the bad air leaves through the vent near the ceiling. It is a good idea to provide a slide cover for the outlet vent so it can be adjusted to control the amount of air leaving the room.

WIRING: Any wiring to be done will have to meet very strict electrical standards for complete safety. The installation of wiring and electrical circuits to handle an electric stove (should your sauna have one), control panel, thermostat and lighting for the room, will probably be required to be done professionally. In a sauna wiring must be used that can hold up under 200 degree F. or higher temperatures and also withstand moisture. Also, the wiring must be located in the dry areas behind the insulation. All switches and controls are installed outside the sauna, as these do not withstand high heat.

SAUNA DOOR: The recommended door is a solid-core Philippine mahogany slab door. This is not a true mahogany and should not be too costly. It should be solidly mounted with 4 hinges and not too tight in the frame, as it will expand slightly, (or shrink), with changes in temperature.

When a solid core door is used, you would also add a frame, insulation and paneling to it.

CAUTION: Sauna doors should always open out and must *never* be fitted with any type of latch that could get caught or stuck and lock you in. Ball or roller catches are probably best for this purpose. There is never an outside lock installed on the door.

Wooden handles must be used on the door, never metal as it becomes too hot to touch.

One should avoid using any metal frames or hardware in the sauna wherever possible, for the same reason. Any metal fasteners or lighting fixtures which must be used should be noncorrosive and placed well away from where bathers could touch or brush against them accidentally, as they could cause burns.

SAUNA BENCHES: The sauna benches are preferably made of redwood, 2 x 2 and 2 x 4, as other materials can leak hot pitch or give off toxic fumes when heated.

Bench sizes vary but the best approximate size is about 15 3/4 inches wide, 32 inches high with an 8 inch step. Benches are installed in tiers at various levels in the room. The lower benches should be a bit wider than the upper ones to provide room for people's feet.

Benches can be located on three sides of the room, but would never be placed against the wall where the stove is located.

ADDITIONAL SAFETY MEASURES: Whatever the choice of a sauna stove, it must be mounted according to building department regulations, whatever distance from the wall is required and with whatever type wall insulation behind it that is required.

A wooden railing is placed around the front and sides of the stove for bathers' protection.

ACCESSORIES: You will need a thermometer that reads at least up to 200 degrees Fahrenheit, and you will probably want to install a clock in the sauna. These accessories should be of the type that are manufactured for sauna use.

CURING THE SAUNA: Curing the sauna means preparing it for its first use. When your sauna is complete, sweep down and vacuum all walls, ceilings, floor, benches, corners. Next wipe all walls, ceiling, benches, fixtures, stove, accessories, etc. with a damp cloth and warm water. With the sauna door propped open, turn the heater on for about half an hour. (The stove may smoke a bit if it is burning off its protective coating.) Finally, close the sauna door, bring the room temperature up to 200 degrees F. for about 5 or 6 hours. Your sauna will then be ready for use.

HYGIENE: The sauna must be scrubbed down routinely to keep it sanitary and free from perspiration odors. Any duckboards on the floor should be removed and scrubbed and then replaced. It is also a good idea to routinely fully ventilate the room, particularly after heavy use, so wood surfaces can be given a chance to dry.

HOW TO TAKE A SAUNA: Before going into the sauna, all jewelry, wristwatches, eye glasses or contact lenses should be removed, as these could become uncomfortably hot or be damaged by the heat.

It is best to shower briefly with warm water just before going into the sauna and after the running period which has brought up the circulation.

The period of sweat out in the sauna would then be followed by another cleansing shower.

In an org sauna, used by all, swim wear (not too tight-fitting) or loose shorts and a tank top, for women, would be worn. Ideally, an org would have two saunas for its public, one for men and one for women. The same dress could be worn in this case, if preferred, or the bather could simply sauna in a large towel.

Complete, prefabricated saunas are available on the market, and possibly these should be priced, but an org in any area will probably find it more economical to build its own.

With careful planning and costing, economical use of materials, but without stinting on safety measures, a very workable, pleasant sauna can be built for the org's use in delivering the Purification Rundown.

As saunas are becoming more popular by the day, there are numerous reference books or magazines which can be found in the library or on newsstands which would give you further data on saunas.

Two of these are:

HOW TO BUILD A SAUNA. by Carlton Hollander, a Drake Publication of Sterling Publishing Co., Inc.. New York.

HOT TUBS. SPAS & HOME SAUNAS. by the Editors of Sunset Books, Lane Publishing Co., Menlo Park, California.

And the 3-volume *HEATING*. *VENTILATION* & *AIR CONDITIONING*. *by* James E. Brumbaugh, published by Theodore Audel & Co., a division of Howard W. Sams & Co.. Inc., 4300 West 62nd Street, Indianapolis, Indiana, 46268" (catalog 23227) will provide valuable data on routine heating and determining heat requirements.

With the issue of this bulletin as a guide, each org should now get busy and acquire its own sauna in very short order—to be able to deliver the Purification Rundown!

L. RON HUBBARD Founder

As assisted by Captain William B. Robertson George Smith and Mats Markowicz who piloted this construction in the PAC area.

LRH:WBR:GS:MM:dr Copyright © 1979 by L. Ron Hubbard ALL RIGHTS RESERVED

SUBJECT INDEX

1978-1979

	agree(ment)(s),
${f A}$	agreed upon out-ethics, 223
	group agreement in an out-ethics course room, 223
A=A=A is the way most people handle data, 326	alcohol,
aberration(s), aberrate(d), making others wrong, the most universally present	compulsion to still drink, lessening of, 23 definition, 74
aberration, 307	high TA on alcohol case, 22
no humanoid is free while aberrated in the body cycle,	is included as a drug and receives the same treatment
12	in auditing, 74
one would have to de-aberrate a man before his whole	pc not making it in auditing, check for drug or alcohol
social structure could be de-aberrated, 12	history, 75
aberree vs. Clear on the meter, 1 ability, abilities,	pc who has drunk alcohol, handling, 65 prior assessment and, 22
cycle of deterioration of ability to confront, 311	reason person took up drugs or, 22, 311
evaluating for pc by asking what his abilities are in	resistive case and, 75
relation to his mental image pictures, 338	somatic shut-off due to, 22
inability to think with data, reason for, 368	taking heavy drugs and alcohol because he had with
increasing the ability of individuals and the human	holds and could not confront, 311
race, 374 judging oneself by one s successes breeds confidence	Vitamin B1 vs., 171 Alice in Wonderland, 305
in one s ability, 15	"All Blend" oil, 169
why ability to get things done in an area dwindles, 330	allergy, allergies,
Academy, Hard TRs Course as an Academy prerequisite,	run out by niacin, 173
418	to a certain antibiotic, handling, 159
accidents, handling person who has, 415	to antibiotics or other medicines, 74
accusative or challenging attitude, 353 aches, standard C/S for, 33	altering,
acknowledge(ment)(s); see also TR 2	altering the content of HCOBs or P/Ls, 318 crime to alter and pervert tech or procedure to prevent
confession and, 225, 227	discovery of withholds, 303
giving pc an appropriate acknowledgement on his win,	altitude, handling absence of, 412
258	amends project, 384
unacknowledged Dianetic Clears, recognition of, 243,	anarchy, war only brings, 14
256 working only to be thanked or admired 15	anemic, Purification Rundown and, 167, 177
working only to be thanked or admired, 15 action(s),	Angel Dust, can lodge in the tissues, 165
indicating an unnecessary action, 81	developed by crooked gamblers. 267
low TA caused by incomplete actions, 149, 152	LSD and Angel Dust are the worst, 74
major actions; see major actions	remaining in the body, 267
most important single auditing actions an auditor can	animal, fact which disproved that Man was an, 211
do, 189	answer(s)(ed),
offline case actions forbidden, 432 subjective vs. objective questions or actions, 432	getting one auditing question answered before you ask a second question, 248
action, cycle of; see cycle of action	pc volunteers some answer to an unreading prepared
additives, curing him of his additives, complexities, apa-	list question, handling, 71
thy and apparent stupidity on a subject, 370	antagonism, antagonistic; see also hostilities
administration,	definition, 298
auditor admin; see auditor admin	good roads, good weather approach to the antagonistic
orders; <i>see</i> orders responsibilities of leaders, 11	terminal, 290 how pc goes the effect of the antagonistic terminal, 276
seven things about power, 19	others antagonistic to what pc is doing, handling, 63
admire(d),	pc connected to someone hostile or antagonistic to
one is what one is, not what one is admired or hated	Scientology, handling, 63
for, 15	sending a copy of What Is Scientology? to antagonistic
working only to be thanked or admired, 15	person, 291 Suppressed Person RD handling of an antagonistic
advance; see case gain Advanced Organization(s),	Suppressed Person RD handling of an antagonistic terminal, 276
always bring your own folder or get it sent to the AO if	antibiotics,
you are going, 272	administering of, 156
services given at, 272	allergy to, 74, 159
set-ups and, 272	blood leveling time and, 156
Solo Auditors Course and, 272	definition, 156
where they are located. 272 advertising, false data and, 368	disease cycles vs., 159 getting the temperature subnormal with, 156
AESPs, Int RD and, 104,199	given too irregularly, 157
affinity,	intestinal bacteria and, 161
definition, 296	not enough, 157
importance of knowing how A and R and C interrelate,	oral antibiotics, side effects of, 159
436	penicillin, 160

antibiotics (cont.)	assess(ment)(s),
penicillin taken orally, 160	asking pc not to say a word throughout the, 2
side effects, 159	Auditing by Lists procedure, 70
stopped too soon, 157	auditor s assessment is dull or monotonous, handling 306
sulfadrugs. 159 temperature and, 157	bad metering giving wrong assessments, 194
toxicity, 157	call prepared list questions without looking at the pc,
virus diseases respond badly to, 156	70
Vitamin B1 and, 161	do not take up things that don t read, 71
vitamins given before session to person on, 158	F/Ning assessment on C/S 53, procedure, 221
what antibiotics are effective against, 156	F/Ning prepared lists, 144, 254
wrongkind, 157	F/N packs up during assessment of prepared list,
yoghurt and, 161	handling, 254
antithesis, definition, 369	getting a suppressed read by not being able to read
AO; see Advanced Organization apathy, curing him of his additives, complexities. apathy	through an F/N, 145 Joburg assessment procedure, 3
and apparent stupidity on a subject, 370	maximum time between questions, 2
application, applying,	Method 3; see Method 3
exact application depends on complete understanding.	Method 5; see Method 5
376	mistaking an F/N right swing for a read, 149,152
how standard tech slips down to some of the tech	nulling and F/Ning prepared lists, 144
being applied when we can, 223	Prehav Scale assessment procedure, 2
how you get auditors who misapply tech, 223	prior assessment; see prior assessment
inability to learn and apply, handling, 374	reading through an F/N, 145, 254
person backing off from applying data he is studying despite standard Word Clearing, handling, 371	Resistive Cases Assessment, 30, 60 slow assessments, reason for, 2
person must be at cause when he is expected to apply	statement (in assessing) can be accusative or evalua
knowledge or skills, 379	tive, 419
producing causative, responsible graduates who can	twinning on such actions as assessment drilling, 379
apply what they have learned, 382	why assessments are wrong sometimes, 1
when he can t seem to apply what he has learned,	assignment, auditor-pc assignment policies, 431
suspect false data, 368	atmospheric poisons, 164
when person comes to apply the tech, he is already able	
to outflow if he was trained using twinning, 379	attempting to attest to Dianetic Clear in order to save
ARC, books with chapters on, 434, 436	money or for status reasons, 256 Dianetic Clear attests, 243
importance of knowing how A and R and C interrelate,	Dianetic Clear attests, 243 Dianetic Clear attests—additional data, 256
436	letting pc attest to a state he achieved, 258
triangle; see ARC triangle	person has attested to Dianetic Clear but hasn t made
TRs and, 435, 436	it, handling, 257
ARC break(s); see also rudiments	person wanting to attest to Dianetic Clear but clearly
ARC broke meter that won t record a read, 7	hasn t made it, handling, 257
audited over ARC break, handling, 61	suppressive act to send pc through to attest to Dianetic Clear when he hasn t truly made it, 244
auditing over ARC break, effect of, 220 definition, 297	who can send pc through to attest to Dianetic Clear,
L1C used for, 70	244
only ARC breaks will worsen a case, 276	attitude(s),
persisting ARC breaks, handling, 69	auditor attitude and TRs during a Confessional, 250
ARC break long duration, Feel Sad equals, 148, 152	challenging or accusative attitude, 353
ARC broke meter with Bls vs, free needle, 7	drugs changing the attitude of a person, 164
ARC triangle,	attraction, what obsessive attraction is based on, 93
communication formula and, 435	audience, what separates a member of the audience from
improving each point of the, 436 TRs and, 435	a professional, 346 audit(ed)(ing),
TRs Course and, 434	actions; see actions
use of, 436	ARC break, effect of auditing over an, 220
art,	audited over exterior, symptoms of, 32
art in its basics, 326	auditing past exterior, effects of, 34, 43, 98
fine arts vs, illustrations, 331	auditor-pc assignment policies, 431
how the distance between amateured junk and an effec-	becoming inactive as a Scientologist due to being au
tive product is accomplished, 326	dited past Dianetic Clear, 243
professionals and, 326, 346	bringing the person up to the level where he is now
why we follow the rules, 326	ready for processing, 179
as-is(ness); see also blowing; erasure bringing about an as-isness, 228	by lists; <i>see</i> Auditing by Lists cannot audit over anything else if Int or L & N are out,
how to get any unwanted persisting thing to vanish,	334
228	can't audit a case on anything if Int is out, 220
that which is viewed in its own time, place, form and	Confessional done for justice reasons is not auditing,
event can be as-ised, 228	246
truth and, 228	consistently not making the expected gains from his
aspirin, do not audit a pc who has taken, 27	processing, 166

<pre>audit(ed)(ing) (cont,)</pre>	audit(ed)(ing) (cont,)
C/S-1 isn t auditing, 100	why you cannot run anything not charged (reading),
Data Series auditing, 56	190
delivery; see delivery	why you run what reacts on the meter, 1, 253
discoveries and advancements in tech in 1978, 266	withhold, effect of auditing over a, 220
	Auditing by List(s),
do not try to fly ruds or word clear over out-Int or out-	pc volunteers some answer to an unreading question,
lists, 423	71
don t audit things that don t read, 42	procedure, 70
	auditing room, auditor seated closer to the door, 246 auditor(s),
getting one auditing question answered before you ask	assigning only good proven auditors to good auditors,
a second question, 248	431
getting processing cheaply, 271	assignment policies, 431
has not had auditing, handling, 64	attitude and TRs during a Confessional, 250
hours; see hours	audited pc past exterior, correcting the auditor, 100
how fast and thorough NED is, 265	backing off from having to F/N a list, reason, 146, 255
how to get any unwanted persisting thing to vanish, 228	building pc's confidence in the, 250
how uncharged areas are run and charged ones are	by the skill of his auditors you know the C/S, 106
missed, 155, 254	cannot make a prepared list read, handling, 145
husband/wife teams, possible reason they often fail,	can't F/N a C/S 53, handling, 222
242	can't get results without TRs, 420
intensive; see intensive	can't smoothly audit Int RD, handling, 106
major actions; see major actions	communication formula done in clay, 433-435
mental actions do not work in the presence of drugs,	C/S must be very sure auditors are fully checked out
164 microphysical actions and the properties of	on things they are to run before running them, 106
misunderstoods caused pc trouble in auditing, hand- ling, 69	Dianetic auditors; see Dianetic auditors errors; see errors
misunderstoods in auditing, handling, 69	evidence that auditor's eyesight is bad, 145
most important single auditing actions an auditor can	failing auditors, handling, 309
do, 189	flubbing auditors, handling, 52
must be very limited if a list is out, 220	getting an honest TRs tape passed by competent au
must not be continued over an unhandled PTS situa-	thority before he audits anybody, 302
tion, 290	good auditor gets case gain on a pc on his TRs and
no auditor may audit in an HGC who has not done a	comm cycle alone, 420
Hard TRs Course, 302	good auditor is never distractive to a pc, 419
offline case actions forbidden, 432	Group Auditors Handbook, description, 325
OTs are easier and faster to handle than non-OTs, 432	handling fixed, uncontrolled or unsuitable tone levels
out-lnt, do not audit over, 190,192, 217, 220, 334	in an, 305
out-lists and, 220, 334	Hard TRs and, 433
out-tech to try to audit or rehab in an interview, 333 overwhelmed by auditing, handling, 62	Hard TRs make an auditor, 436 has more control over pc s reactive mind than the pc, 2
pc has been audited in an earlier life, handling, 64	how you get auditors who misapply tech, fail to handle
pc not making it in auditing, check for drug or alcohol	their pcs' ethics, give and accept verbal data, have
history, 75	nonstandard admin, etc, etc, 223
persistent F/N in auditing, handling, 277, 280	mechanical sounding auditor, handling, 306
power of, 244	missing a withhold, what it stems from, 242
preparing the majority of pcs for making optimum	missingwithholds, penaltyfor, 242
case gain, 164	mood of auditor fixed or chronic, effects of, 305
prices; see prices	most important single auditing actions an auditor can
problem, effect of auditing over a, 220	do, 189
processing or study under the duress of suppression	must be checked out and drilled on new materials, 52
will not produce results, 290	no auditor may audit in an HGC who has not done a
processing results attained on person who has been on	Hard TRs Course, 302
heavy drugs vs, non-drug person, 165 protesting auditing, 61	no auditor may audit materials or apply HCOBs on which he has not been starrated, 52
Purification Rundown is not a substitute for, 164	no read auditors, reasons for, 145
Purification Rundown is not done concurrently with,	not required to "drill TRs" in the morning or evening
167	as TRs do not fall out, 309
purpose of, 253	offline case actions forbidden, 432
reactivity, auditing is aimed at, 253	once an auditor s TRs are in, they are in, 418
refusing auditing, handling, 61	once an auditor s TRs are 'IN' they don t go out, 302
rough auditing, handling, 264, 335	out-ethics and, 224
subjective vs, objective questions or actions, 432	pc dislikes talking to an auditor, handling, 61
undercut to all training and processing, 437	pc had trouble understanding an auditor, handling, 69
unreading flows or items are not run, 253	placing his meter in the wrong position, 145
what happens if you only run the end of incidents, 44	rabbiting, cause of, 145
what really happens to a thetan who is not salvaged or	requirements before being allowed to do any two-way
processed and goes on down the route, 275	comm, 104
why the person has to learn to audit himself on OT	requirements to deliver Dianetic Clear Special Inten
auditing, 272	sive, 344

uditor(s) (cont,)	biochemistry and fluid balance of the body probably dis
requirements to do Confessionals, 246	arranged by drugs, 165
requirements to do Date/Locate, 374	Biolactyl, 161
requirements to do Int RD, 99,100,189	biophysical, definition, 164
requirements to do Int RD correction, 80 seated closer to the door, 246	biophysical processes, 165 birth, interiorization and, 44
session and social presence of a professional auditor,	BIs; see bad indicators
437	blame, still stuck in the shame, blame and regret of the
TRs are out, handling, 302	unconfessed overt or withhold, handling, 227
TRs Course before correcting other auditor or admin	blank(ness),
errors, 309	drug case and blank periods, 74
TRs should sound live and interested and natural, 305 uneducated pcs require flawless topnotch auditors, 101	misunderstood words and, 366 person can go blank after he passes a word or symbol
unusual solutions and, 6	he doesn't understand, 130
which ones not to let near an Int pc, 197	blink(ing),
who can handle anyone with communication alone,	blinklessTR0, definition,419
437	TRs and, 419
why auditors of lower case level aren t assigned to pre-	blood, running to get the blood circulating, 167
OTs, 431 why the C/S can't be the auditor supervisor and pc	blood leveling, definition, 156 blood pressure, Purification Rundown and, 167,177
interviewer, 7	blow(s)(ing) (as-ising mass); see also as-is; erasure
why the individual practitioner breaks down, 7	a blow (in dating) is accompanied by a BD and F/N,
auditor admin,	230
Auditing by List procedure and admin, 70	Date to Blow—Locate to Blow steps, 81
auditors who have nonstandard admin, how you get	definition, 82, 229
them, 223 prepared list remains in the folder stapled to the work-	how the earliest session blows the later sessions, 58 no blow on pc giving the date or auditor meter dating
sheet, 70	it, handling, 231
reads, TA action, BDs and needle behavior noted	blow(s), blown (departures),
clearly in the worksheets, 335	auditing past exterior as a cause of, 34
Word Clearing worksheets, contents and handling of,	blown student is recovered by his twin, 381, 382
140	handling blown students and pcs with C/S 53, 220
Auditor Rundown, what it handles, 270 Auditor's Code,	if one twin should blow, the other twin must go and get him, 381
continuing a process that has ceased to produce change	missing a withhold and, 388
is a crime, 5	M/W/Hs and, 242
dirty needle caused by breaking the, 10	overts as a cause of, 34
False Data Stripping and, 374	blowdown,
'automatic," moods or emotions are usually, 305 ware, becoming more aware on the Purification Run-	blow (in dating) is accompanied by a BD and F/N, 230 marking what TA it blew down to, 220
down, 176	Board Technical Bulletin(s),
axiom(s),	cancellation of destructive BTBs and BPLs on TRs,
Axiom 30, 228	417
Axiom 38 excerpt, 228	issuing issues in BTB or BPL form that contain incor
	rect and misleading data, 303 body,
В	all people have some fatty tissue, 170
2	biochemistry and fluid balance probably disarranged
	by drugs, 165
packtrack; see whole track	cleaning up the fat tissue in the, 170
oad indicators, free needle vs, 7	drug deposits inside cells, 170
palance, 74, 159 pank; see reactive mind	drugs can lodge in the tissues, 165
pasic has to be run for the chain or incident to erase, 44	drugs staying in the body and releasing themselves now and then, 221
pasies,	endocrine system and minerals, 174
art in its basics, 326	exchanging good oil for bad fat in the, 170
TRs basics resurrected, 433	flushing poisons and chemical substances out of the,
TRs vs, out-basics, 434	168
BD; see blowdown be, SPs deny be and enforce unwanted be, 127	holding onto something it is short of, 170 LSD lodging in the tissues, 165
being(s); see also case; individual; Man; preclear; thetan	LSD or Angel Dust remaining in the, 267
death slide as a, 311	niacin breaks up and unleashes LSD, marijuana and
fixed or stuck in a chronic mood, 305	other drugs and poisons from the tissues and cells,
half dead as a, 311	172
peliefs, handling pc who has held Eastern beliefs, 66	no humanoid is free while aberrated in the body cycle,
petterment; <i>see</i> case gain pio, definition, 164	12 no such thing as a fat cell, 169
biochemical,	nutritional deficiencies created by toxins and drugs, 171
definition, 164	pc currently doing body practices, handling, 66
restoring the biochemical balance of the body, 179	pc has body parts missing, handling, 64
piochemical substances,	pc has had body parts removed, handling, 64
can prevent case gain 163 165	ne has physically damaged parts, handling 64

pody (cont,)	
proof that the individual is not a, 44, 211	C
reason we are handling drugs and drug deposits in the,	coloium
165 reconstructing itself from the damage done by drugs	calcium creating a deficiency in C by administering B and
and other biochemical substances, 179	calcium, 174
removal of life-hostile chemical substances from the,	deficiencyof, 174
166	has to have an acidic base to operate in, 174
replenishing body fluids, 168 restoring the biochemical balance of the, 179	healing and, 174 ineffective and inactive in an alkaline system, 175
standard C/S for body aches, 33	magnesium and, 174
tissues; see tissues	nervous system and, 174
toxic substances in the body causing restimulation,	spasmsand, 174
166	teeth problems due to Vitamin B1 taken without cal
toxic substances tend to lock up mainly in the fat tissue, 169	cium, 175 toxicsubstancesand, 174
TRs and reactive body motions, 419	vinegar and, 175
weight changes on the Purification Rundown, 170	calcium gluconate, 175
bog(s),	Cal-Mag,
handling bogged students and their twins, 383 primary reasons for case bogs, 189	formula, 175 making it correctly vs, making it incorrectly, 175
Bolivar, Simon, 11	Purification Rundown dosage, 171
bonded by HCO before given access to confidential Dia-	ratio of magnesium to calcium, 175
netic Clear HCOBs, 344	sore muscles prevented with, 175
B1; seeVitamin B1 bones, pc has broken bones, handling, 63	stays good for 2 days, 175 Vitamin B1 balanced out by, 175
bonuses, when a C/S would have to refund them, 304	what it is and what it does, 174
books, only source of technical data is LRH HCOBs,	can(s), electrode(s),
books and tapes, 417	can fiddle can fake or upset reads, 70
BPC; see bypassed charge	fiddling with cans, how to stop it, 249
prain, drug damage to the, 178 prayery, having the bravery needed to trust inferior minds	obtaining maximum skin contact, 314 obtaining the correct can size, 314
and stand by their often shocking blunders, 15	can squeeze,
break(s), session break(s),	convulsive or incorrect can squeeze, effects of, 154
Int RD and, 41	E-Meter Drill 5RA—Can Squeeze, 312
physical PTP and, 41 students taking unscheduled breaks, 224	how an incorrect can squeeze gives an inaccurate, unreliable needle reaction, 312
breakthroughs in tech in 1978, 265	how it can be done incorrectly, 312
Bridge,	how to determine the sensitivity setting, 312
not moving up the Bridge but remaining parked at	how to get a pc to do an accurate can squeeze, 312
some point due to being audited past Dianetic Clear, 243	incorrect can squeeze, examples, 313 noting accurately the distance the needle fell, 315
pc not continuing up the Bridge on his grades, 166	procedure for setting sensitivity, 319
Bright Think Rundown HCOBs withdrawn, 260	sensitivity is set for 1/3 of a dial drop on a correct can
BTB; see Board Technical Bulletin	squeeze, 4, 9, 70, 155, 312, 315, 316, 320
Buddhism, Int RD solves the total goal of, 42 bugged,	what a correct can squeeze is, 314 "can't have," definition, 94, 126
areas where staff aren t studying regularly are, in most	Can We Ever Be Friends?, use in PTS handling, 291
cases, the bugged and nonproducing areas, 428	carbon pot vs, wire wound pot, 323
definition, 400	case(s); see also being; preclear; thetan
Businessman's Intensive, what it handles, 270 button(s),	appearing to be no case gain, out-ethics case due to being audited past Dianetic Clear, 243
ensure nothing was suppressed, invalidated or mis-	becoming inactive as a Scientologist due to being
understood before leaving an unreading item, flow	audited past Dianetic Clear, 243
or question, 253	bogs, primary reasons for, 189
Int button read on an MU, handling, 79 Int buttons list, 46,193	drug case; <i>see</i> drug case drug, medicine and alcohol cases, 22
Int buttons must be assessed before clearing, 103	drug personality, 164
Int buttons, no reads on, 79	gain; see case gain
Invalidate button; see Invalidate button	getting an estimate of a, 261
Misunderstood Words button; see Misunderstood	harboring hostilities and hatreds, 164
Words button Protest; see protest	manifesting PTSness and illnesses due to being audited past Dianetic Clear, 243
putting in Suppress, Invalidation or Misunderstood	most thorough way to set up a, 264
Words on the prepared list, 145	no case gain; see case gain
rabbitbuttons, 145	not making it in auditing, check for drug or alcohol
Suppress button; see Suppress button bypassed charge,	history, 75 not moving up the Bridge but remaining parked at
changing process while TA shows good motion will	some point due to being audited past Dianetic Clear
leave pc with, 319	243
on improperly done or unnecessary prepared lists or	offline case actions forbidden, 432
repair actions, handling, 214	only a PTP will halt the progress of a, 276

case(s) (cont,)	case supervising, case supervision, C/Sing (cont,)
PTS RD remedies case conditions not previously reme-	Dianetic Clear Special Intensive, C/Sing of, 335, 336
died, 92 resistive case	Dianetic Clear state unacknowledged, recognition and handling of, 256
Resistive Cases Assessment, 30, 60	Dianetic Clear, who can send pc through to attest to,
rundown that undercuts every case, 164	244
still appears resistive after GF, handling, 261	Dianetic pc who has had drug handling omitted, hand
suppressed physical condition and person on drugs,	ling, 75
drink or medicine, 22	Dianetics is its own field of C/Sing, 55
untangling a, 261	discomfort, standard C/S for, 33
case analysis, C/S 53 and, 221	don t need a C/S to fly somebody s ruds, 422
case gain, gain(s),	getting an estimate of a case, 261
appearing to be no case gain, out-ethics case due to being audited past Dianetic Clear, 243	had Qual corrective actions and has gotten worse or made no improvement, handling, 423
audit over a problem and pc won t make case gain, 220	headaches, standard C/S for, 33
biochemical substances vs, 163	heavy pressures, standard C/S for, 33
drugs can prevent it, 165	high TA, standard C/S for, 33
drugs vs, 163,164,165,166	Int Correction Lists have been done and pc still has
EXGF 40RD and no change case, 92	headaches or other Int troubles, 100, 104
GF or EXGF 40RD handles no or slow case gain, 262	interiorization, when to order a check on it, 39
good auditor gets case gain on a pc on his TRs and	Int RD C/Sing, 104
comm cycle alone, 420	Int RD error is corrected as a first action, 98
how suppression results in no gain or deterioration of a case, 276	Int RD, if reading, is done before review auditing, ruds or anything else, 42
if pc s case is improving he becomes more independent	Int session bogged, handling, 217
of the meter, 229	Int troubles persisting, 100,104
only a PTP will halt the progress of a case, 276	mental actions do not work in the presence of drugs,
only ARC breaks will worsen a case, 276	164
OTs make very fast and spectacular gains, 432	never let a prepared list not read and not F/N without
pc consistently not making the expected gains from	findingwhat it is all about, 145
his processing, 166	no or slow case gain handled by GF or EXGF 40RD,
pc not making it in auditing, check for drug or alcohol	262
history, 75 pcs who do not hold their gains are PTS, 90	no read auditors, reasons for, 145 offline case actions forbidden, 432
permissive TRs vs, 436	OTs are easier and faster to handle than non-OTs, 432
poor case gain due to unacknowledged state of Dia-	out-Int despite having had Int RD and it has been re
neticClear, 256	paired, handling, 190
preparing the majority of pcs for making optimum	out-Int, handling, 190
case gain, 164	out-Int, must not audit pc on anything else if Int is out,
PTS RD EP is a pc who is getting and keeping case	190, 217, 220
gains and never again roller-coasters, 292 Purification RD and, 164	overrepaired pcs, usual cause of, 255 pc continuously not making the expected gains from
running Dianetics on a Dianetic Clear gives semblance	his processing, 166
of no case gain, 268	pc exteriorizes in session but hasn t had an Int RD,
slow gain, handling, 270	handling, 38, 80, 99, 105
why SP s case doesn t improve, 8	pc not continuing up the Bridge on his grades, 166
case level, why auditors of lower case level aren t assigned	pc not making it in auditing, check for drug or alcohol
to pre-OTs, 431	history, 75
case supervising, case supervision, C/Sing,	points a C/S should always look for in repairing cases,
audited past Dianetic Clear, manifestations of, 243 auditing must be very limited if a list is out, 220	38 preparing the majority of pcs for making optimum
auditor back-off or protest on F/Ning a list, cause of,	case gain, 164
146	programming; see programming
auditor cannot make a prepared list read, reasons, 145	PTS RD which does not work, handling, 124
auditor can't F/N a C/S 53, handling, 222	Purification Rundown and, 166, 177
auditor-pc assignment policies, 431	Purification Rundown is for anyone, 164
biophysical processes do not work in the presence of	Quad Dianetics C/Sing, 53, 55
drugs, 165	repair; see repair
body aches, standard C/S for, 33 bringing the person up to the level where he is now	set-ups; see set-ups still some other BPC or Bls after Crashing Mis-U
ready for processing, 179	Repair List done, handling, 357
case bogs, primary reasons for, 189	unreading flows or items are not run, 253
case still appears resistive after GF, handling, 261	unreading prepared list, handling, 164
Confessional worksheets, primary thing to inspect, 249	untangling a case, 261
correcting any adverse reaction to the Power to For-	unusual solutions, cause of, 7
give Proclamation, 227	Case Supervisor(s),
C/S Checklist of Int Errors, 217	assessing GF Method 5 and sending to C/S for pro
C/Sing for a level for which he has not been trained, penalties for, 304	gramming, 261 bonuses, deprivation of, 304
Dianetic Clear, adjudication and declare of the state	by the skill of his auditors you know the C/S, 106
of, 200	calling in suspected Dianetic Clears for confirmation,
Dianetic Clear, programming for his next step, 252	257

Case Supervisor(s) (cont,)	charge(d) (cont,)
C/S Checklist of Int Errors, 217	protesty because Int has been run or repaired when it
C/Sing for a level for which he has not been trained,	wasn t charged, 191
penalties for, 304	read means there is charge present and available to
definition, 270 doing the training and cramming because there is no	run, 253 reality and, 37
Qual Staff Training Officer or Cramming, 106	things that don t read won t run, 37
High Crime checkouts and, 375	what charge shows, 37
Ivory Tower and, 7, 258	why you cannot run anything not charged (reading), 191
must be very sure auditors are fully checked out on	why you run what reacts on the meter, 1, 253
things they are to run before running them, 106	checklist(s),
Purification Rundown and, 177	C/S Checklist of Int Errors, 217
Purification Rundown is always done under C/S supervision, 167	Debug Tech Checklist, 408 How to Defeat Verbal Tech Checklist, 402
qualifications, 304	checkout(s), starrate checkout(s),
requirements to deliver Dianetic Clear Special Inten-	auditors must be checked out and drilled on new
sive, 344	materials, 52
unusual solutions and, 7	C/S must be very sure auditors are fully checked out
where nearly all a C/S s hard work comes from, 104	on things they are to run before running them, 106
who can send pc through to attest to Dianetic Clear, 244	correct way to do a starrate checkout, 103 double flunk defined, 382
who doesn t get high or low TAs handled at once,	False Data Stripping, Crashing Mis-U tech, O/W
handling, 100	handling, and service facsimile tech must be em
why the C/S can't be the auditor supervisor and pc	ployed where needed in checkouts, 375
interviewer, 7	giving tough standard checkouts, 381
wins, how to have them as a C/S, 106	High Crime checkouts and Word Clearing, 375
cause, causative,	if a student flunks a Supervisor checkout on materials
person must be at cause when he is expected to apply knowledge or skills, 379	he s been passed on by his twin, both students get a flunk, 382
producing causative, responsible graduates who can	Int RD and, 103, 206
apply what they have learned, 382	no auditor may audit materials or apply HCOBs on
putting the PTS person at cause over his situation,	which he has not been starrated, 52
290, 296	turn-about system applied to, 380
training at cause vs, training at effect, 379	checksheets must exist for staff courses, 427 chemical(s),
cell(s), drug deposits inside cells, 170	chemical oriented society, 164
niacin breaks up and unleashes LSD, marijuana and	definition, 164
other drugs and poisons from the tissues and cells,	flushing poisons and chemical substances out of the
172	body, 168
certificate(s), certified,	removal of life-hostile chemical substances from the
certificate expiration if the person has not done the	body, 166
internship for the level he is certified for, 309 special certificate for those trained to administer Con-	chemists, belief that all life came from matter, 165 chicken and egg problem, 128
fessional procedure, 225	"children should be seen and not heard, —false data, 368
student may not be certified and may not be given a	chronic somatics, PTS RD handles, 92
course completion until he had completed his twin,	circulation,
381	LSD cuts off circulation, 165
suspension of certificates for missing a withhold, 242	running increases the, 167
suspensionofcertificateuntilauditorisretreaded,52 chain(s); see also engram running; Routine 3RA	running to work up circulation prior to going into sauna, 180
basic has to be run for the chain or incident to erase,	civilization; see culture
44	Class IV audltor, Int RD is done by a, 206
do not end Int RD session with a chain partially run,	Class IV Orgs, definition, 269
40	Class VI Org, how the Saint Hill Orgs came about and
sickness caused by engram chains, 24	what services they give, 271
what happens if you only run incidents late on the, 44 what has to be run for a chain or incident to erase, 212	Class VIII Course, standard tech and, 272
word chains, handling, 183	Class IX Course, what materials it contains, 272 clay demonstration(s),
challenging or accusative attitude, 353	communication formula done in clay, 433-435
change,	Int RD materials and, 103, 206
Change the Civilization Eval, 307	references, 103
continuing a process that has ceased to produce change	"clay table," handling the extensively mistrained glib
is a crime, 5	student with, 132
pc anxious about change, handling, 69 change of characteristic,	Clay Table audlting, auditor and Cramming assignment policies, 431
what a change of characteristic question is, 321	Clay Table De-PTSing,
when it is followed up, 323	for a person who is PTS and dramatizing creating
when it occurs, 320	problems, 390
charge(d),	who can do it, 405
how uncharged areas are run and charged ones are	clean,
missed, 155, 254 I never run a po on things that aren't charged, 253	do not leave prepared list questions merely clean, 71
I never run a pc on things that aren't charged, 253	That's clean or That reads is not said to pc, 70

Clear(s); see also Dianetic Clear,	cognition(s) (cont,)
aberree vs, Clear on the meter, 1	feeding or coaxing a, 200
a very few thetans have never been anything but Clear,	F/N and, 7, 9
328	when a pc is cogniting, look at the meter not the pc, 7
can be achieved on Dianetics, 200	cold, Vitamin C and, 161
comm-evable offense to coach pc with data about Clear in any way, 244	comm; <i>see</i> communication command(s), all Dianetics commands are used, 54
comm-evable offense to feed or coax pc to any cogni-	Committee of Evidence; see also penalties
tion to make a, 200	Confessional for person refusing to come clean on a,
C/S 53 reads and, 221	246
Date/Locate on the point he went Clear, 244	for coaching pc with data about Clear, 244
definition of DianeticClear, 200	for continued omission or refusal to get or support
Dianetic Clear is a, 200	actions to get juniors hatted and trained, 428
Dianetics not run on, 191, 198	for feeding or coaxing a pc to any cognition to make
End of Endless Drug Rundowns Repair List and, 187 Expanded Green Form 40RD and, 262	a Clear, 200 for missing a withhold, 242
failing to declare one who has made it is actionable,	offenses Course Supervisor may be comm-eved for, 224
328	communicate, communication(s), comm,
Green Formand, 262	being who can handle anyone with communication
has drugs reading on C/S 53, handling, 221	alone, 437
has not had Int RD but Int reads on C/S 53, handling,	communication grade is out, handling, 69
220	conceptual understanding and, 425
how fast we are making them, 266	definition, 296
in last life, 243	formula; see communication formula
Int RD and, 32, 43, 79, 191,197, 212 Int Rundown Correction List Revised and, 84	importance of knowing how A and R and C interrelate, 436
inval/eval and the state of Clear, 244	inability to communicate, handling, 412
Keyed-Out Clear, there is no such thing as, 200	lack of the ability to communicate probably underlies
L3RF reads and, 144, 221	the causes for the current drug culture, 130
New Grade IV and, 270	out of communication due to Mis-Us, 130
out-Int and, 213	putting him back into communication with his fellow
overrun on the Clearing Course, 256	man, his family and the world at large, 250
pc goes Clear on a grade, handling, 252	that can stand up faultlessly to any session or social
postulates of a Clear read as a surge, 257	situation no matter how rough, 437
processes a Clear wouldn t respond to, 256 PTS RD and, 91, 291	the true data on TRs and, 434 TRs course brings about ability to, 307
someone who has not made Clear will <i>not</i> make it on	twinning puts students into communication, into
the OT levels, 200	doingness and participation, 378
unhandled drugs on a Clear, handling, 262	two-way comm; see two-way communication
unresolving Int problems and, 32	when words are understood, communication can'take
went Clear before doing the Clearing Course, 256	place, 184
Clear cog, Dianetic Clear Special Intensive Assessment	communication cycle,
List and, 339, 343	cycle of action and cycle of communication, 348
clearing, biochemical substances vs. 163	good auditor gets case gain on a pc on his TRs and comm cycle alone, 420
drugs vs, 163	Mis-U interrupts cycle of communication or under
one would have to de-aberrate a man before his whole	standing, 348
social structure could be de-aberrated, 12	TRs and, 142, 433
what success in clearing this planet depends upon, 224	communication formula,
clearing commands,	ARC triangle and, 434
Confessionals and, 246	definition, 297
pc very upset and words of the Repair Correction List	doing it in clay, 433-435
have not yet been cleared, handling, 214	how to learn the, 435
Clearing Course, Dianetic Clears and, 252, 272	TRs and, 435 TRs are drills on the various parts of the, 435
for those who did not make Dianetic Clear, 272	TRs Course and, 434
went Clear before doing the, 256	communication lag, poor or comm lag TR 2 in a Con
coach(s)(ing),	fessional, effects of, 250
based on producing the EP not based on opinion, 437	competence,
giving tough standard coaching sessions, 381	morale is up when competence is demonstrated, 381
job of the coach and Supervisor is to make the student	reduced by false data, 374
right, 143	completion,
Mood Drills, coach s patter, 305	handling all the factors that prevent the completion
TRs and, 143, 418, 419, 436 TRs coached to wins, not losses, 436	of cycles of action and products, 330 high and genuine course completions, 385
co-audit, definition, 269	plummeting HGC Completion Statistic, 5
codeine, 165	student may not be certified and may not be given a
cognition(s),	course completion until he has completed his twin,
Clear cog and Dianetic Clear Special Intensive Assess-	381
ment List, 339, 343	complexity, complexities,
do not interrupt pc's cognition, 192	curing him of his additives, complexities, apathy and
don t be engrossed in looking at the pc during, 9	apparent stupidity on a subject, 370

complexity, complexities (cont,)	Confessional(s) (cont,)
Man is a complex being, 274	statement of forgiveness used at the end of a, 225
misunderstoods and, 329	still stuck in the shame, blame and regret of the un
complicate a subject, why a person has a tendency to, 311	confessed overt or withhold, handling, 227
conceptual understanding, 133,183, 425	thought of one overt, but told a different overt, 227
Confessional(s); see also Security Check	tick is always noted, 246
acknowledging the confession, 225, 227	trouble, handling, 248
adverse reaction to proclamation of forgiveness, hand-	TRs rough or choppy make pc feel accused, 250
ling, 227	unreading questions, handling, 247
auditor and Cramming assignment policies, 431	what a Confessional clears up, 245
auditor attitude and TRs during, 250	worksheets, routing of, 249
auditor requirements, 246	confidence, as a NED auditor, 210
auditors who miss withholds, penalty, 242	*
bad Exam Report after, handling, 250 clear the words backwards, 246	how to build pc s confidence in the auditor, 250 judging oneself by one s successes breeds confidence
command for earlier similar, 248	in one s ability, 15
commands for Suppress and Invalidate buttons, 247	confront(ing); see also TR 0
commands to periodically check for M/W/H, 248	confront tech has to be part of the TR checksheet, 311
confessing one s overt acts is the first step toward takin	
responsibility for them, 225	excessive blinking on TR 0, 419
C/Sing data, 249	how ability to confront is lessened, 311
dirty needles are followed up fully, 247	inability to confront, cause of, 311
do not take up unreading questions, 247	manifestations that show that a person is not confront
don't take a rise as a change of characteristic, 247	ing, 418
errors that cause an incomplete confession, 227	not confronting and duplicating in an area due to mis
ethics presence and, 242, 250	understoods, 330
every reading question is F/Ned, 246	person cannot be drilled into confronting, handling,
falls on his head after a Confessional, handling, 249	311
false read, handling, 247	taking heavy drugs and alcohol because he had with
false read, indicators of, 247	holds and could not confront, 311
F/Ning the original question, 246, 247, 248	the less a person can confront, the more false data he
forgiveness and, 225	has accumulated and will accumulate, 370
for person refusing to come clean on a Comm Ev,	TRsCoursebringsaboutabilityto, 307
B of 1, etc, 246	withholds causing inability to, 311
helping person end cycle on the bad things he has	confusion(s),
done, 225	misunderstoods and, 329
high or low TA at start, handling, 246 if any trouble, check for M/W/Hs, false reads and	MUs and confusions obscuring the Crashing MU, handling, 387
ARC breaks, in that order, 248	consequences starting to take on a new meaning during
if pc not in session you won t get the withholds, 250	Purification Rundown, 176
indicator that something has been missed, 227	context, how to clear a word when you don t know the,
is auditing and is kept confidential if not done for	183
justice reasons, 246	continuous overt(s),
is not a rote procedure, 247	committing continuous overts in life, handling, 63
is not auditing if done for justice reasons, 246	continuously committing overts on Scientology, hand
LCRC, when to use it, 248, 249	ling, 63
low responsibility causing person to F/N, 247	control, auditor has more control over pc s reactive mind
misdirections of the pc indicate he is withholding, 247	than the pc, 2
Now I m supposed to's, 245	correction lists; see prepared lists
pc consistently immediately dives whole track on Con-	cost; see price
fessional questions, handling, 248	couldn't have, definition, 94, 126
pc gives three or four overts at once, handling, 247	counter-, definition, 298
permits person to again feel a part of his group, 246	counter-Intention, handling, 415
person not being able to accept forgiveness or still	country, how to bring about a great political reform or
feeling bad, handling, 227	improve a failing country, 12
poor or comm lag TR 2, effects of, 250	course(s); see also study; training application; see application
power to forgive, 225, 227, 249 power to forgive proclamation patter, 225, 249	completions; see completions
procedure, 245	courses Class IV Orgs teach, 271
purpose of, 225	Dianetics Course; see Dianetics Course
reads and, 246	eating or smoking in course room not allowed, 224
rechecking the original question, 248	expanding courses, how to get, 427
references, 245	failures because twinning had fallen into misuse or
religion and, 225	fallen out completely, 377
repair list, when to use it, 248, 249	Flag courses, 274
R-Factor given to person, 246	group agreement in an out-ethics course room, 223
rock slams, reporting and noting of, 248	how a student or Supervisor goes into agreement with
ruds at the end of a, 249	and contributes to an out-ethics course room, 223
Sec Checking, Integrity Processing and Confessionals	how long it takes when I teach a, 307
are all the same procedure, 245	ideal scene of, 223
special certificate for those trained to administer Con-	incomplete course is not allowed by Supervisors, 385
fessional procedure, 225	in-ethics course defined, 223

course(s) (cont,)	Course Supervisor(s) (cont,)
items required in a standard course room, 427	why the C/S can't be the auditor supervisor and pc
keeping the course morale high, 382	interviewer, 7
late for course, 384	Court of Ethics,
mandatory twinning on all practical courses, 377	for using verbal tech, 318
mustering students, 224	SSO empowered to call an Executive Court of Ethics,
new TRs Course at the beginning of major courses, 309	428
not getting students through their course and gradu-	cramming; see also errors
ated, penalty for, 224	actions which are not OK and which are OK to do in
offenses Course Supervisor may be comm-eved for, 224	Cramming, 431
one is responsible for getting his twin through the, 381	assignment policies, 431
out-ethics course defined, 223	audited pc past exterior, correcting the auditor, 100
permitting persons to come into the course room and	auditor cannot make a prepared list read, reasons, 145
bother students for any reason is not allowed, 224	auditor can't F/N a C/S 53, handling, 222
prices; see prices	checking an auditor's TRs, 418
reduction in course costs, 269	crammed over out-ruds in the past, handling, 422
running it with totally standard tech and in-ethics, 223	C/S doing the training and cramming because there
Solo Auditors Course, 272	is no Qual Staff Training Officer or Cramming, 106
SSO responsibility for standard staff courses, 426	C/S who doesn't get high or low TAs handled at once,
staff courses; see staff courses	handling, 100
student may not be certified and may not be given a	don't need a C/S to fly somebody's ruds, 422
course completion until he has completed his twin,	failing auditors ordered to do a complete modern TRs
381	Course, 309
Supervisor checks up on any students who have been	flying ruds in, 421
routed off course, 385	folder check before, 423
TRs Course; see TRs Course	gotten worse or made no improvement after cramming,
twinning on practical courses, 378	handling, 423
twinning on practical sections of courses, 379	handling bogged students and their twins, 384
twinning reinstated, 377	High Crime checkouts and, 376
two ways a course can be run, 223	Method 9 Word Clearing and, 376
when to twin, 379	natter about, 421
course supervision,	no read auditors, 145
based on producing the EP not based on opinion, 437	offline case actions forbidden, 432
TRs the Hard Way, supervision of, 436	OTs are easier and faster to handle than non-OTs, 432
Course Supervisor(s),	out-ruds and, 421
answers to students' questions, 382	protest of, 421
assigning twins, 379, 382 checks up on any students who have been routed off	remedy for auditors who make errors on the PTS RD, 124
course, 385	resistance to, 421
directs students with questions to the correct source	subjective vs, objective questions or actions, 432
reference, 427	TRs Course as the only acceptable first cramming
"double flunk" given by the, 382	order, 309
Drug RD and Grade IV are prerequisites for, 309	TRs Course before correcting other auditor or admin
duties of the Staff Course Supervisor, 427	errors, 309
failure of a twin to be a twin, handling, 382	what the most usual and successful cramming action
High Crime checkouts and, 375	is, 432
how he goes into agreement with and contributes to an	when to retread an auditor, 52
out-ethics course room, 223	worksheets are put in pc folder and sent to C/S, 422
incomplete course is not allowed by, 385	Cramming Officer,
job of the coach and Supervisor is to make the student	assignment policies, 431
right, 143	correction lists he must get checked out on the use of,
keeping the course morale high, 382	422
letting students study without dictionaries and demo	must get checked out on flying ruds and overts, 422
kits, 224	policy not to assign non-OT Cramming Officers to
not fully applying study tech and using Word Clearing,	OTs, 431
224	qualifications of, 422
not getting students through their course and gradu-	Crashing Misunderstood(s); see also misunderstood word
ated, penalty for, 224	all methods of W/Cing utilized in Crashing Mis-U
not making all materials available, 224	finding, 349
offenses he may be comm-eved for, 224	ask for instances of practical usage from the person
producing causative, responsible graduates who can	you found a Crashing Mis-U on, 352
apply what they have learned, 382	blocks to finding them, 386
responsibility to enforce twinning, 382	bog or trouble during Crashing Mis-U finding, 357
roll book and, 427	cannot be found at all yet it obviously must be there,
staff courses, putting them there, 426	handling, 350
Staff Course Supervisor, 427	can't find a useful definition, handling, 354
standing around or sitting at his desk not actively	case histories to show how Crashing Mis-U finding
handling students who need help, penalty for, 224	goes, 353
Teacher or Supervisor Intensive, what it does, 270	cautions for Crashing Mis-U finding, 356
teaming up students of comparable case level and	cleared to F/N VGIs, 353
training and abilities, 378	clear this word fully to VGIs (on the meter it would
verbal data and, 382	F/N), 349

Cra	shing Misunderstood(s) (cont,)	Cra	ashing Misunderstood(s) (cont,)
	commands for finding the, 349, 353		procedure for finding, 348
	commands for pulling O/Ws, 350, 388		product and, 386, 387
	command to handle service facsimile that is getting in		pulling withholds in nonmetered Crashing Mis-U find
	the way of finding the, 389		ing, 350, 388, 390 Reach and Withdraw run after finding the 350
	cycle of action and, 347, 386, 387 cycle of understanding and, 348		Reach and Withdraw run after finding the, 350 red tagged exam, handling, 357
	debugging products with Crashing Mis-U tech, 348		references, 330, 361, 387
	debug tech and, 352		remedies for inability to locate the, 389
	defense mechanism which would make it impossible to		resistance to finding the Mis-U, examples of, 350
	find the, 351		results, how to get them every time, 390
	definition, 347, 360, 387		service facsimiles and, 389
	detecting if he's got it and if he hasn't got it cleared		shattered civilizations and, 348
	up, 352		still not getting out his products or completing cycles
	dynamics and, 360		of action in his area after Crashing Mis-U finding,
	effects of, 356 elusive or Crashing Mis-U, 361		handling, 357 supposing everyone else has the same Crashing Mis-U,
	EP of Crashing Mis-U finding, 350, 352		356
	example of using a meter to find a, 352		theory, 348
	example sof how to find a, 353		totally blocks person's understanding of the subject,
	false data burying a Crashing MU, handling, 388		387
	false data handled with two-way comm, 354		24-hour repair rule for bogged Crashing Mis-U find
	False Data Stripping, Crashing Mis-U tech, O/W		ing, 356
	handling and service facsimile tech must be em-		unmetered Crashing Mis-U finding, example, 355
	ployed where needed in checkouts, 375 finding Crashing Mis-Us is not a substitute for full		using the read to steer him to the area and find the Mis-U, 353
	W/Cing, 347		utilize all methods of W/Cing and whatever else it
	getting off the track and clearing up a whole subject		takes to find the, 362
	that has nothing to do with getting out his product,		what Crashing MUs can be buried by, 386, 390
	356		will not always show up for what it is in M9ing, 361
	handling, 387		Word Clearer's first action is to himself look up the
	having to do Method 2 and Method 4 on certain mate-		definition and derivation of the word, 351
	rials before the Crashing MU can'then be located,	,	you've done full Crashing Mis-U and product debug
	387		procedure and still haven't gotten the Crashing
	how Crashing Mis-U finding differs from regular W/Cing, 349	Cr	Mis-U, handling 361 ashing Mis-U Repair List (LC1),
	how it may not even read on the meter, 361	CI	form, 357
	how you can'tell someone has a, 356		Method 3 or Method 5 used, 357
	importance of the Word Clearer knowing the correct		still some other BPC or BIs after Crashing Mis-U Re
	definition of the word, 351		pair List done, handling, 357
	is not your ordinary common garden variety of Mis-U,		use of, 357
	361		eating,
	is straight on the subject-line that is giving trouble, 387	/	area or individual creating problems and demanding
	it must be found, no matter how arduous the search, 386		solutions to them, handling, 405
	justifications and, 388		engaged in creating problems, 347 person PTS and dramatizing creating problems during
	key to completed cycles of action and products, 347		Crashing MU finding, 390
	manifestation of a withhold in addition to a, 356	crlı	me, drugs and, 164
	marry up routine M9 with Crashing Mis-U finding and	crl	mes In Sclentology,
	all of its steps where the person isn't making it		changingorlosingissues, 303
	otherwise, 362		continuing a process that has ceased to produce change
	may be right there in plain view, 361		is a, 5
	may not be on the subject of the product itself but in an area related to the subject, 362		failing to report an unusual solution advised or used, 6 issuing issues in BTB or BPL form that contain incor
	meter check after pulling withholds in nonmetered		rect or misleading data, 303
	Crashing Mis-U finding, 351, 388		posting known criminals or incompetents to training
	metered and nonmetered Crashing Mis-U finding, 348		posts, 303
	MUs and confusions obscuring the Crashing MU,		references, 303
	handling, 387		suppressive acts, examples of, 303
	no Crashing Mis-Us can be found on a subject yet it		technical perversions, 303
	is obvious they exist, handling, 371, 386, 387 other MUs vs, 387		unusual solutions and, 5 verbal tech, 303
	overtproductsand,351	cri	minal, posting known criminals or incompetents to
	overts and withholds getting in the way of find the, 387	CII	training posts, 303
	O/W handling in metered and nonmetered Crashing	crit	tical, M/W/H and, 248
	MU finding, 387		MU; see Crashing Misunderstood
	O/W phenomenon during Crashing Mis-U finding, 350	C/S	S; see case supervision; Case Supervisor
	O/W pulling during Crashing Mis-U finding, 350, 388		S Checklist of Int Errors, 217
	person giving reasons why it is OK not to understand	C/S	S 53,
	the subject or area, handling, 388		as next action after Int RD or End of Endless Int RD,
	person PTS and dramatizing creating problems during Crashing MU finding, 390		197 assessing it and indicating the largest read, 220
	Crashing with imaling, 370		assessing it and moreating the largest read, 220

C/S 53 (cont,)	cycle of action,
auditor can't F/N a C/S 53, handling, 222	completed cycle of action normally results in a prod
blown students and pcs handled with, 220	uct, 347
case analysis and, 221	Crashing Mis-U and, 347, 386, 387
Clears, OTs, Dianetic Clears and, 221	cycle of communication and, 348
contains all the elements known to us that bring about	debugging a, 408
case foul-ups, 221	definition, 347
contains everything that can be wrong with a mind,	disease cycles of action, 159
220, 264, 270	handling all the factors that prevent the completion of,
determining whether Int is out, 190	330
drugs reading on a Clear, OT, or Dianetic Clear,	insane person and, 404
handling, 221	key to completed cycles of action and products, 347
"Endless C/S 53s," 222	major reason people don't complete cycles of action,
false TA pc and, 222	347
F/Ning a, 221, 264	Mis-U and, 329, 347, 348
form (long), 150	SP and, 404
form (short), 147	still not getting out his products or completing cycles
if high or low TA persists use LIX Hi-Lo TA List Re-	of action in his area after Crashing Mis-U finding,
vised, 107	handling, 357
instant F/Ns not taken up, 220	won't complete a cycle of action, handling, 413
Int reads, handling, 190, 220	cycle of communication; see communication cycle
LIX Hi-Lo TA List Revised vs, 107	cycle of understanding, Crashing Mis-U and, 348
long form vs, short form, 147, 150, 220	
major actions and, 264	
Method 5 and, 147, 150, 220, 221	D
object of the, 220	D
order in which reads are taken up, 149, 150, 153, 220	daily reports, Purification Rundown and, 177
pcs bugged by C/S 53s being done on them, handling,	data; see datum
222	Data Serles,
pc who does not require a C/S 53 to F/Ning list, 264	handling a student who cannot grasp or retain the data
primary purpose of, 221	of the, 56
programming and handling reads, 220	HC Out-Point-Plus-Point Lists cancelled, 56
rough auditing handled with, 335	date(s), dating,
set-up before major action must include C/S 53RL to	calling the date found back to the pc, 83, 231
F/Ning list, 264	Date to Blow—Locate to Blow steps, 81
set-ups and, 264	definition of dating, 228
short form questions are less limited, 220	implant dates vs, actual dates, 230
2WCing the C/S 53 itself, 222	locating and, 228
two ways of using a, 220	pc can be made more dependent or more independent
uneducated pcs and, 220	of the meter, 229
use of, 147,150, 220	purpose of, 230
using it in a D of P interview, 221	theory of, 228
verifying that you actually have a read on Int, 190	use the system of time measurement that the pc uses,
why it is written the way it is, 220	230
C/S-1; see Dianetic C/S-1; PTS C/S-1	why you date and locate, 228
culture(s), civilization(s), society; see also Man	wrong date for an incident, handling, 228
Change the Civilization Eval, 307	Date/Locate,
chemical oriented society, 164	accept the pc's data, 231
First Dynamic world, 383	auditor must not go past a blow, 233
how to bring about a great political reform or improve	auditor requirements before he attempts it, 374
a failing country, 12	blow defined, 229
linkage between drugs and breakdown of the social	blow is accompanied by a BD and F/N, 230
and industrial culture, 164	bogs, handling, 235
Man has not necessarily properly defined everything	BPC manifestations, 236
in his technical sphere or culture, 349	calling back a distance as an indication, 231
Method 9 is a great civilization saver, 141	calling the date found back to the pc, 83, 231
one would have to de-aberrate a man before his whole	calling the location back to the pc, 83
social structure could be de-aberrated, 12	changing from meter dating and meter locating to
shattered civilizations and Crashing Mis-Us, 348	accepting and taking the pc's data, 232
there is no field in all the society where false data is	correct date will blow, 236
not rampant, 367	correct location will blow, 236
we have drifted down in literacy to a point where the	Dating Drill 1, 233
culture can't read or hear, 128	Dating Drill 2, 233
what probably underlies the causes for the current	definitions of dating and locating, 228
drug culture, 130	Dianetic Clear Special Intensive and, 336, 338
why this technical culture is failing, 128	errors that result in no blow, 231
oura(s)	
cure(s),	essence of, 83, 236
almost anything which comes later is a cure for some-	essence of, 83, 236 False Data Stripping and, 374
almost anything which comes later is a cure for something earlier, 23	essence of, 83, 236 False Data Stripping and, 374 finding the data by metering, 234
almost anything which comes later is a cure for some-	essence of, 83, 236 False Data Stripping and, 374

Date/Locate (cont,)	death, dead (cont,)
implant dates vs, actual dates, 230	half dead as a being, 311
Int RD correction drill: Date to Blow/Locate to Blow,	proof that Man is a spiritual being, timeless and death 79
less, 211	
Locating Drill 1, 233	debate, Socratic equation and, 369
Locating Drill 2, 234	debug, debugging, debug tech,
locating is not done rotely, 232, 235	applies from the very small expected action to the huge
Natural Clear and 338	expected project, 407
never let pc struggie if he can't find the data, 232	area or individual creating problems and demanding
never resort to the meter if pc can find and give the	solutions to them, handling, 405
data, 232	auditor and Cramming assignment policies for metered
never use meter to challenge, 'correct' or invalidate	debug actions, 431
pc's data, 232	case histories to show how Crashing Mis-U finding goes, 353
no blow F/N when the full date is found, handling, 234 no blow occurs, handling, 81	Crashing Mis-U finding and, 347, 352
no blow or locating, handling, 234	Crashing Mis-U may not be on the subject of the prod
no blow on pc giving the date or auditor meter dating	uct itself but in an area related to the subject, 362
it, handling, 231	Crashing Mis-U tech is used in debugging products,
not a rote procedure, 229	348
not getting a blow on calling the location back to the	debugging a lack of products and accomplishments of
pc as an indication, 231	an org or post, 408
not getting a blow on finding the direction and dis-	Debug Tech Checklist, 408
tance, 231	definition, 400
on the point he went Dianetic Clear, 244, 256	do not go for an all-organize or an all-production
pc can be made more dependent or more independent	handling, 406
of the meter, 229	EP, 352, 407, 409
pc is out of PT fixed by both date and location, 236	evaluators and, 407
preliminary step, 232	executives and, 401
procedure, 81, 233	false data handled with two-way comm, 354
purpose of dating, 230	faulty debugging, handling, 391, 406
purpose of locating, 231	finding a product that can be gotten out, 409
reads of implant dates vs, actual dates, 230	first action in debugging an area, 401, 409
reference, 336	getting off the track and clearing up a whole subject
R-Factor to give to pc, 232, 233	that has nothing to do with getting out his product,
rule on metering, 229	356
situations that dating and locating handles, 228 summary, 236	gradient approach is used, 352 hatting problems, debug of, 403
systems of measurement of distance, 231	history of, 400
theory of, 228	how long to continue debugging, 352
two separate drills for dating and locating, 232	inadequate organization to get the product, handling,
understanding the mechanics of, 83	406
uses of, 228	inspecting his area as regards products, 349
use the system of time measurement that the pc uses,	inspecting the area, 401
230	inspection to see what is going on in terms of produc
while locating, pc starts running the incident or gives	tion, 409
too much "scene," handling, 236	list of things that could be standing in the way of pro
why you date and locate, 228	duction, 408
datum, data,	marry up routine M9 with Crashing Mis-U finding and
A=A=A is the way most people handle data, 326	all of its steps where the person isn't making it
accept the pc's data during dating, 231	otherwise, 362
collision of false data and true data, without the person	nonproducing areas, handling, 407
knowing which is which, 370	no organization, handling, 406
false data, see false data	no products are coming out, handling, 402
he cannot think with the data and it does not seem to	orders, debugging of, 402
apply, handling, 371	overt products, remedy of, 405
inability to think with data reason for, 368	personnel problems, debug of, 403
never resort to the meter if pc can find and give the	procedure, 401
data (in dating), 232	Product Clearing and, 352
true data vs, false data, 435 verbal data; <i>see</i> verbal data	Product Debug Repair List, 391 Product Debug Repair List, use of, 406
why trying to teach a correct datum over a false datum	production and, 400, 401
on the subject does not work, 369	purpose of debug tech, 352
dead horse list,	references, 400
definition, 36	things one might expect to come across and have to
don't extend a, 36	handle in order to debug a cycle or product, 353
handling, 36	turning insolvency into solvency, 401
deafness, misunderstoods can act as perception shut-	turning out a type of product nobody wants, handling,
offs, 329	405
death, dead,	use of, 401
death slide as a being, 311	use the whole debug tech procedure without trying to
exteriorization and, 44	short cut it, 352

debug, debugging, debug tech (cont,)	definition(s) fcont,)
wrong stat, debugging a, 404 wrong VFP or wrong product, debugging a, 404	spending a lot of time clearing words within definitions
you've done full Crashing Mis-U and product debug	of words, handling, 183 substitute definition, 365
procedure and still haven't gotten the Crashing Mis-	,
U, handling, 361	technical or specialized definitions, when to clear
Debug Tech Checkllst, EP of debug actions, 409	them, 133,182 types of misunderstoods, 129
form, 408	unsuitable definition, example, 364
handling a bogortrouble on, 409	verbal hatting is the main source of false definitions
use of, 406, 408 declare(s); see a/so attest	and false data, 367 which definition to clear first, 133
adjudication and declare of the state of Dianetic Clear,	Word Clearer's first action is to himself look up the
200	definition and derivation of the word, 351
Dianetic Clear false declares, 328	delerlum tremens, Vitamin B1 and, 171
evaluating for or feeding a pc data to persuade him to declare Dianetic Clear, 328	delivery, Advanced Org services, 272
false declares and Quickie Grades brought about by	Class IV Org services, 269
lack of Word Clearing, 375	Class VI Org (Saint Hill) services, 271
defense mechanlsm, Crashing Mis-U finding and, 351	courses Class IV Orgs teach, 271 Flag services, 273
person can have a defense mechanism whereby he jus-	miracle results of Word Clearing make all the differ
tifies having a Crashing MU, 388	ence in the world to the quality of technical delivery,
what it consists of, 351 deficiencies,	375 demo kits, Course Supervisor who lets students study
checking for vitamin and mineral deficiencies before	without dictionaries and, 224
Purification Rundown, 177	dental therapy, pc had dental therapy, handling, 65
nutritional deficiencies, 170	dental treatment, pc has tooth decay, handling, 64
why overdosing one vitamin can create a deficiency artificially of another vitamin, 173	depravity, freeing one from, 12 derivation,
definition(s),	clearingthe, 133,182
accurate definition for a word not given in any diction-	definition, 133,182
ary, 365 archaic definitions, when to clear them, 134, 182	looking up the, 351 despair, Relief RD to handle, 267
asking "What is the definition of?", 294	destimulation, illness and, 24
can't find a useful definition, handling, 354	devotion, what it requires, 20
clearing a word to conceptual understanding, 133, 183, 425	Dewey, John, false data and, 368 Dianazene is remarkably workable today, 172
disassociation between the definition and the physical	Dianetic(s), New Era Dianetics; see also engram running;
universe, 412	Routine 3RA
emotional reactions connected with a rejected defini-	all commands are used, 54
tion, 366 example of how to clear a word, 182	Clear, Dianetic Clear or OT not to be run on, 191,198 cost of 1950-1977 processing compared to NED, 265
false definition, 349, 363	description of NED, 265, 266
false definition defined, 363	Dianetic Clear is not run on, 191,198, 200, 266, 268
he is rejecting the material he is reading or the defini- tion of the word he is clearing, handling, 371	discoveries and advancements in tech in 1978, 266 "doesn't like Dianetics," handling, 74
homonymic definition, 129, 364	drugs are handled first, reason, 75
how long to use a word in sentences, 182	EP, 48, 203
how to clear a word, 133, 182 how to clear a word when you don't know the context,	errors must be repaired with an L3RF, 190 former therapy handling, 65
183	Full Flow Dianetics; see Full Flow Dianetics
idiomshavetobecleared, 134,182	handling somebody whose "lumbosis" has not sur
importance of the Word Clearer knowing the correct definition of the word, 351	rendered to, 26 how fast and thorough NED is, 265
incomplete definition, example, 364	illness handling, 24
incorrect definition, example, 363	
invented definition, example, 363 learn the full definition for a word as well as its syno-	is its own field of C/Sing, 55
nyms, 365	NED rule, 210
Man has not necessarily properly defined everything	NED rule, 210 pc run on Dianetics on the Int RD after Dianetic Clear,
	NED rule, 210 pc run on Dianetics on the Int RD after Dianetic Clear, handling, 191,198 people who don't go past track in Dianetics don't
in his technical sphere or culture, 349	NED rule, 210 pc run on Dianetics on the Int RD after Dianetic Clear, handling, 191,198 people who don't go past track in Dianetics don't recover, 91
in his technical sphere or culture, 349 missing from the dictionary, 349, 365	NED rule, 210 pc run on Dianetics on the Int RD after Dianetic Clear, handling, 191,198 people who don't go past track in Dianetics don't recover, 91 power of NED, 266
in his technical sphere or culture, 349 missing from the dictionary, 349, 365 misunderstood word or symbol in the definition, handling, 134,183	NED rule, 210 pc run on Dianetics on the Int RD after Dianetic Clear, handling, 191,198 people who don't go past track in Dianetics don't recover, 91 power of NED, 266 Prepared Assessment Form, what it handles, 267 Quadruple Dianetics; see Quadruple Dianetics
in his technical sphere or culture, 349 missing from the dictionary, 349, 365 misunderstood word or symbol in the definition, hand- ling, 134,183 no-definition, example, 365	NED rule, 210 pc run on Dianetics on the Int RD after Dianetic Clear, handling, 191,198 people who don't go past track in Dianetics don't recover, 91 power of NED, 266 Prepared Assessment Form, what it handles, 267 Quadruple Dianetics; see Quadruple Dianetics references to study and demo out what each R3RA
in his technical sphere or culture, 349 missing from the dictionary, 349, 365 misunderstood word or symbol in the definition, hand- ling, 134,183 no-definition, example, 365 notes in dictionary on word usage must be cleared,	NED rule, 210 pc run on Dianetics on the Int RD after Dianetic Clear, handling, 191,198 people who don't go past track in Dianetics don't recover, 91 power of NED, 266 Prepared Assessment Form, what it handles, 267 Quadruple Dianetics; see Quadruple Dianetics references to study and demo out what each R3RA commanddoes,210
in his technical sphere or culture, 349 missing from the dictionary, 349, 365 misunderstood word or symbol in the definition, handling, 134,183 no-definition, example, 365 notes in dictionary on word usage must be cleared, 134,183 obsolete definitions, when to clear them, 134, 182	NED rule, 210 pc run on Dianetics on the Int RD after Dianetic Clear, handling, 191,198 people who don't go past track in Dianetics don't recover, 91 power of NED, 266 Prepared Assessment Form, what it handles, 267 Quadruple Dianetics; see Quadruple Dianetics references to study and demo out what each R3RA
in his technical sphere or culture, 349 missing from the dictionary, 349, 365 misunderstood word or symbol in the definition, handling, 134,183 no-definition, example, 365 notes in dictionary on word usage must be cleared, 134,183 obsolete definitions, when to clear them, 134, 182 omitted definition, example, 365	NED rule, 210 pc run on Dianetics on the Int RD after Dianetic Clear, handling, 191,198 people who don't go past track in Dianetics don't recover, 91 power of NED, 266 Prepared Assessment Form, what it handles, 267 Quadruple Dianetics; see Quadruple Dianetics references to study and demo out what each R3RA commanddoes,210 remedies all remain in full use, 55 results of NED compared to old Dianetics, 269 results, what you have to know to get uniformly good
in his technical sphere or culture, 349 missing from the dictionary, 349, 365 misunderstood word or symbol in the definition, handling, 134,183 no-definition, example, 365 notes in dictionary on word usage must be cleared, 134,183 obsolete definitions, when to clear them, 134, 182	NED rule, 210 pc run on Dianetics on the Int RD after Dianetic Clear, handling, 191,198 people who don't go past track in Dianetics don't recover, 91 power of NED, 266 Prepared Assessment Form, what it handles, 267 Quadruple Dianetics; see Quadruple Dianetics references to study and demo out what each R3RA commanddoes,210 remedies all remain in full use, 55 results of NED compared to old Dianetics, 269

Dianetic(s), New Era Dlaneffcs; (cont,)	Dianetic Clear(s) (cont,)
runningthe missingflowsif reading, 57	individual thinks he might be Dianetic Clear, hand
Single Dianetics; see Single Dianetics	ling, 333
speed that NED pes are achieving, 265	Int is still out for some peeuliar reason, handling, 191
state of Clear ean be achieved on, 200 Triple Dianeties; see Triple Dianeties	Int RD and, 32, 43, 79, 191, 198, 211 Int Rundown Correction List Revised and, 84
understanding the function and purpose of each of the	invalidation by running certain processes that a Clear
R3RA commands in a Dianetic session, 210	wouldn't respond to, 256
unreading questions and items, 36	is a Clear, 200
Dianetic auditor(s), NEDauditor(s),	item stating pc has gone Dianetic Clear reads on a
can salvage a person in under 100 hours, 270	correction list, handling, 333
confidence as a, 210	Keyed-Out Clear vs, 257
must understand the function and purpose of each of	L3RF reads and, 144, 221
the R3RA commands in a Dianetic session, 210	manifesting PTSness and illnesses due to being audited
references to study and demo out what each R3RA command does, 210	past Dianetic Clear, 243 meter phenomena on a, 257
requirements to run Quad Dianetics, 55	NED for OTs can be given once he is OT III, 200
what you have to know to get uniformly good results,	not moving up the Bridge but remaining "parked"
210	at some point due to being audited past Dianetic
when to retread a, 52, 54	Clear, 243
Dianetic Clear(s); see also Clear	OT 1 and, 252, 272
adjudication and declare of the state, 200	out-Int and, 213
appearing to be no case gain, out-ethics case due to	Quickie Grades and, 332
being audited past Dianetic Clear, 243	past life Dianetic Clears, 243, 266, 268
attempting to attest in order to save money or for status reasons, 256	pc originates he has achieved Dianetie Clear, handling, 200 pe run on Dianeties on the Int RD after Dianetie Clear,
attested to Dianetie Clear and has not had a formal	handling, 190,192,198
auditing session toestablish it, handling, 333	person wanting to attest but clearly hasn't made it,
attests, 243	handling, 257
attests—additional data, 256	person who has attested but hasn't made it, handling,
audited past Dianetic Clear, manifestations of, 243	257
auditing the, 332	Power, R6EW, Clearing Course and, 252
becoming inactive as a Scientologist due to being	programming for his next step, 252
audited past Dianetic Clear, 243	PTS RD and, 91, 292
bonded by HCO before given access to confidential Dianetic Clear HCOBs, 344	references, 333 rehab of, 272
calling in suspected Dianetic Clears for confirmation,	R-Factor for person who has attested to but hasn't
257	attained Dianetic Clear, 257
checkouts to do before auditing Dianetic Clear or	R3RA audited over and beyond Dianetic Clear as a
Natural Clear on the grades, 332	primary reason for case bogs, 189
Clearing Course and, 252, 272	running Dianetics on Dianetic Clear gives semblance
C/S 53 reads and, 221	of no case gain, 268
Date/Locate on when the pc went Dianetic Clear, 256	Super Power and, 252, 271
declare of the state, 200	suppressive act to send pc through to attest to Dianetic
declaring a Dianetic Clear "achieved in other prac- tices," penalty for, 328	Clear whenhehasn't truly made it, 244 unacknowledged Dianetic Clear, handling, 256
definition, 200	unacknowledged Dianetic Clears, recognition of, 243,
Dianetic Clear Repair List and, 244	256
Dianetics is not run on, 191, 198, 200, 266, 268	unhandled drugs on a Dianetic Clear, handling, 262
D of P interviews and, 333, 334	went Dianetic Clear and never attested, 60
do not try to convince pc he has gone Dianetic Clear,	went Dianetic Clear in his past life, 243
244	what he can be audited on, 200
drugs reading on C/S 53, handling, 221 End of Endless Drug Rundowns Repair List and, 187	what he is not run on, 200
End of Endless Drug Rundowns Repair List and, 187 End of Endless Int Repair RD and, 190	who can send pc through to attest to, 244 who hasn't truly made it will not make it on the OT
establishing for the person who has not yet made Dia-	levels, 244
netic Clear that he hasn't, 334	why the state has to be verified, 272
ethics trouble, low OCA or poor case gain due to un-	Dianetic Clear Repair List, Dianetic Clear and, 244
acknowledged state of, 256	Dianetic Clear Routing Form, use of, 256
ethics warning, 244	Dianetic Clear Special Intensive,
evaluating for or feeding a pc data to persuade him to	alternative choices to the, 334
declare, 328	checking False and then Protest if necessary, 339
Expanded Grant Form 40RD and 262	C/Sing of, 335, 336 Date/Locate step, 336
Expanded Green Form 40RD and, 262 false declares, 328	Dianetic Clear Special Intensive Assessment List and,
feeding or coaxing pc to any cognition is a comm-evabl	
offense, 200	DTS stat for completion of a, 162
folders must be clearly marked "Dianetic Clear," 200	EP, 337
Green Form and, 261	establishing for the person who has not yet made Dia
incomplete on Grades 0-IV, handling, 252	netic Clear that he hasn't, 334
individual not doing well after an attempt to rehab the	evaluating for pc by asking what his abilities are in
state of Dianetic Clear, handling, 333	relation to his mental image pictures, 338

Dianetic Clear Special Intensive (cont,)	dictionary, dictionaries, (cont,)
FES is the first action, 334	misunderstood word or symbol in the definition, hand
floating TA and, 337	ling, 134, 183
folder study and, 334 HCOB on, 333	notes in dictionary on word usage must be cleared,
if he has gone Dianetic Clear and you have to handle	134, 183 obsolete definitions, when to clear them, 134,182
Int, lists or repair past auditing before doing the,	omitted definition, example, 365
335	Oxford English Dictionary, The, 182
item stating pc has gone Dianetic Clear reads on a	recommended dictionaries, 182
correctionlist,handling,333	Shorter Oxford Dictionary, 182
messed up Date/Locate, effects and handling of, 338	simpler dictionary, get a, 183
no interest and didn't go Clear in past auditing, hand-	spending a lot of time clearing words within definition
ling, 335	of words, handling, 183
Paid Completion points for, 162	synonyms, clearing of, 134,182
person hasn't yet attained Dianetic Clear, handling,	technical or specialized definitions, when to clear them
337	133, 182
procedure, 335 purchase of auditing for the, 334	what kinds to have available, 132 which definition to clear first, 133
references, 333	"word chains," handling, 183
requirements for C/Ses and auditors delivering the,	diet,
344	formula for finding the exact and proper diet, 169
situations it is designed to handle, 333	Purification Rundown and, 169
two-way comm and, 335	diet pills, 165
use of, 334	Director of Processing, auditor-pc assignment policies,
Dianetic Clear Special Intensive Assessment List,	431
EP, 339	Director of Revlew, handling bogged students and their
form, 339	twins, 384
Method 3 and, 337, 339	Director of Tech Senless, stat for completion of Dianetic
use of, 337, 339 what to do if it shows up that the person didn't actually	Clear Special Intensive, 162 dirty needle(s),
make Dianetic Clear, 339	bad TRs causing, 10
Dianetic C/S-1,	breaking Auditor's Code causing, 10
done on unindoctrinated pc before Int RD, 100	causes of, 10
Drug Rundown and, 76	Confessionals and, 247
isn't auditing, 100	needle goes dirty in a rehab session, handling, 10
Dianetic Debug and Repair, mention of, 274	persisting, what it means, 247
Dianeticlst, Clear in last life, 243	R/S vs, 247
Dianetic Item(s	will turn into an R/S or will fully clean, 247
do not check interest on drug items, 76	withholds causing, 10
Full Flow Table; see Full Flow Table	Disability Rundown, disability handled by, 267
multiple somatic items, do we Triple or Quad them, 58	disassociation between the definition and the physical universe, 412
unreading items are not run, 253	disciplining them for going past Mis-Us, 356
unreading questions and items, 36	discomfort, standard C/S for, 33
Dianetic List(s),	disconnect or handle, 290
listing and marking reads in prior assessment, 22	disease, pc has infectious diseases, handling, 64
reads and, 36	distance,
unreading questions and items, 36	calling back a distance (Date/Locate procedure), 231
Dianetics Course,	is basically a consideration, 231
NED Course takes 3 weeks for the able student, 266	systems of measurement of, 231
pc who goes Ext in auditing being made to do the Hubbard New Era Dianetic Course before further	distractive, good auditor is never distractive to a pc, 419 Division6, mild TRs Course in, 434
auditing, 101	divorce, out-ethics and, 224
Dianetics 55!, TRs data and, 434, 436	Dixie, waiting for the meter to play, 1
Dianetic Student Rescue Intensive, slow students han-	D/L; see Date/Locate
dled with, 267	Dn; see Dianetics
diarrhea, Vitamin C causing, 171	DN; see dirty needle
dictionary, dictionaries,	do, doingness, done(s),
accurate definition for a word not given in any diction-	not dones and half dones, reason for, 347
ary, 365	people who have to have before they can do, 411
archaic definitions, when to clear them, 134, 182	SPs deny do and enforce unwanted do, 127
Course Supervisor who lets students study without dictionaries and demo kits, 224	TRs are adoingness, 433 why ability to get things done in an area dwindles, 330
derivation of word is cleared, 182	doesn't want auditing, handling, 61
dinky dictionaries and omitted definitions, 365	D of P; see Director of Processing
dinky dictionary defined, 132	D of P Interview,
example of how to clear a word, 182	Dianetic Clears and, 333
Funk and Wagnalls Standard English Dictionary, 182	nonstandard actions or interviews forbidden, 432
how to clear a word, 133, 182	out-tech to try audit or rehab in an interview, 333
idioms have to be cleared, 134, 182	using a C/S 53 in a, 221
missing or false definition in the, 349	"double flunk" defined, 382

DRD; see Drug Rundown	drug(s) (cont,)
dreams are essential in life, 401	preventing widespread clearing, 163
drill(s\(ed)(ing),	prior assessment and, 22
auditors must be checked out and drilled on new mate-	Prior Assessment to Drugs is only a partial handling, 75
rials, 52 dummy drilling Auditing by Lists, 72	processing results attained on person who has been on heavy drugs vs, non-drug person, 165
E-Meter Drill 5RA—Can Squeeze, 312	production difficulties linked to, 164
E-Meter Drills, twinning on, 378	program execution difficulties linked to, 164
for reading through an F/N, 255	Purification Rundown mandatory to any person who
High Crime checkouts and, 375	has been on LSD or heavy drugs, 166
Mood Drills procedure, 305	reason person took drugs, 23
person cannot be drilled into confronting, handling, 311 TRs are, 418	reason we are handling drugs and drug deposits in the body, 165
TRs are gotten in by drilling them hard, 433	removal of life-hostile chemical substances from the
TRs, how they are taught and drilled, 436	body, 166
twinning on practical sections of courses is manda-	resistivecasesand, 73
tory, 379	restim of whatever the effects of the drug or medicine
two separate drills for dating and locating, 232	were, 175
when he can't get through a specific drill or exercise in	restimulation of a full-blown "trip," 168
his training materials suspect false data, 368 Why Finding Drill—Two, cancellation of, 304	seeking same thrill attained from drugs, handling, 64 somatic shut-off due to, 22
drug(s); see also medicine; poison	staying in the body and releasing themselves now and
abilities to concentrate or to balance are injured by, 74	then, 221
alcohol; see alcohol	sulfa drugs, 159
Angel Dust; see Angel Dust	taking heavy drugs and alcohol because he had with
antibiotics; see antibiotics	holds and could not confront, 311
aspirin, do not audit a pc who has taken, 27	wants to continue to take drugs, handling, 64
attitudeof apersonchangedby, 164 biochemistry and fluid balance of the body probably	what probably underlies the causes for the current drug culture, 13()
disarranged by, 165	whole track drugs m)t asked for on Drug RD, 76,186
biophysical processes do not work in the presence of,	whole track gictures turned on by, 74
165	why drugs are handled first, 75
breakdown of the social and industrial culture linked	drugcase(s),
to, 164	afraid of running engrams, 74
can lodge in the tissues, 165	blank periods and, 74
case gain prevented by, 163, 164, 165	"can't run engrams" means a, 92
Clear, OT or Dianetic Clear reading on drugs on C/S 53, handling, 221	description, 73 detecting a, 74
Clear, OT or Dianetic Clear with unhandled drugs,	does not make stable gains until the condition is han
handling, 262	dled, 74
compulsiontostill use drugs, lesseningof, 23	drug personality secretly harboring hostilities and
crimeand, 164	hatreds ,164
curious about drugs, handling, 65	prior assessing and, 22
damage is only successfully handled by auditing, 74	reason person took up drugs, 23
damage to the brain or nerves, 178 definition, 74	resistive cases and, 73, 74 seldom goes backtrack well, 73
deposits inside cells, 170	seldom runs on any other type of engram, 73
Dianetic pc who has had drug handling omitted, hand-	TRs Course and, 437
	drug personality, 164
*	Drug Rundown,
drug engrams, 74	cost of old DRD compared to NED DRDs, 265
endocrine system upset by, 174 flushing poisons and chemical substances out of the	do not check interest on drug items, 76
body, 167	endless Drug RD, reason for, 185 end of endless Drug RDs, 185
handling, 73	End of Endless Drug Rundowns Repair List and, 185,
high TA and drug case, 22	187
high TA caused by drug chain, 54	how fast and thorough NED is, 265
learning rate vs, 165	NED Drug RD requires only a few intensives, 186, 266
LSD; see LSD	old DRD, getting it handled terminatedly, 267
medical drugs are included, 74 medicinal drugs have gone into "restim" years after	prerequisite for Course Supervisor is Grade IV and, 309
they were taken, 165	prior assessment procedure, 77
memory vs, 165	procedure in full, 75
mental actions do not work in the presence of, 164	references, 73
names of, 74	steps in brief, 186
niacin deficiency created by LSD and street drugs, 171	Sweat Out Program and, 75
nutritional deficiencies created by, 171	TRs Course and, 437
Objective Processes do not work in the presence of, 165 overwhelm and, 74	whole track drugs not asked for, 76, 186
pc not making it in auditing, check for drug or alcohol	who the NED Drug RD is for, 186 why drugs are handled first, 75
history. 75	why drugs are handed first, 75 why it can't be run flat. 185

dull feeling due to Mis-U, 130	E-Meter(s), meter(s) (cont,)
duplicating, duplication,	cans; see cans
false data standing in the road of, 373	can squeeze; see can squeeze
Mis-U keeps a person from duplicating what the written materials actually say, 129	carbon pot vs, wire wound pot, 323 Clear's postulates read as a surge, 257
not confronting and duplicating in an area due to mis-	Clear vs, aberree on the, 1
understoods, 330	Dianetic Clear meter phenomena, 257
person is not duplicating the material he has studied	do not tell pc what meter is doing, 70
despite Word Clearing, handling, 371	electrical resistance of mental mass recorded on the,
dynamic(s); see also various dynamics by number	45
Conditions and Exchange by Dynamics, what it han-	electrodes; see cans
dles, 270	false data preventing misunderstoods from reading on
Crashing Mis-U crashes something across the, 360	the, 388
	getting a readable and workable meter, 316 how an incorrect can squeeze gives an inaccurate,
	unreliable needle reaction, 312
${f E}$	how to read through an F/N, 254
	if pc's case is improving he becomes more independent
	of the, 229
earlier beginning,	is right even when it seems to make the pc wrong,
command for R3RA, 48	except when it's a false read, 323
High TA and, 44	loose connection in the leads or meter causing R/S, 321
why ignoring the earlier beginning of an engram causes	Mark V and Mark VI, 275
TA to go up, 44 earlier Incident,	Mark VI E-Meter, why it was needed, 275 meter check after handling O/Ws in nonmetered Crash
command for asking for earlier incident in narrative	ing MU finding, 350, 388
handling on drugs, 76	metering; see metering
command for R3RA, 48	never resort to the meter if pc can find and give the
high TA and, 44	data (in dating), 232
earlier similar,	never tell pc that it read, 71
asking for an earlier similar in Auditing by Lists, 71	never use meter to challenge, 'correct' or invalidate
command for False Data Stripping, 372 command for running Int with R3RA, 48	pc's data when dating, 232 only the meter knows, 2
command for use in Confessionals, 248	person will not necessarily read on something that he
Earth,	believes to be true, 371
psychologist's mission to make the population into	position of, 70,145
controllable zombies, 435	pulling withholds off the, 390
psychology is the most false subject on the planet, 435	reacts only on the reactive mind, 1
what success in clearing this planet depends upon, 224	read means there is charge present and available to
Eastern beliefs, handling pc who has held or is currently	run, 253
holding Eastern beliefs, 66 Eastern rltes, handling pc who has taken part in earlier	responds instantly, 2 sensitivity; see sensitivity
Eastern rites, 67	speck of dust in the 'pot' causing R/S, 323
Eastman Kodak, 368	"That's clean" or "That reads" is not said to pc, 70
eating, students not permitted to eat or smoke in the	unmetered Crashing Mis-U finding, example, 355
course room, 224	waiting for the meter to play Dixie, I
EB; see earlier beginning	watching, I
economics, Lord Keynes treatises on, 368	what a read means, 253
educating, education; <i>see also</i> study; training educating the PTS, 293	when a pc is cogniting, look at the meter not the pc, 7 why a pc can have a broken leg, yet it might not read,
effect of having gone past many, many Mis-Us in read-	37
ing or education, 130	why assessments are wrong sometimes, 1
factors missing in modern permissive education, 378	why you cannot run anything not charged (reading),
John Dewey and, 368	191
uneducated pcs and C/S Series 53 Long Form, 220	why you only run what the meter says, 1
uneducated pcs require flawless topnotch auditors, 1 01	why you run what reacts on the meter, 1, 253
why trying to teach a correct datum over a false datum	word not reading on the meter because the person
on the subject does not work, 369 effect,	"thinks he knows," 367 E-Meter Drill 5RA—Can Squeeze, 312
how pc goes the effect of the antagonistic terminal,	E-Meter Drills, twinning on, 378
276	E-Meter Essentials, errata sheet, 319
training at cause vs, training at effect, 379	emotion(s),(al),
effectiveness reduced by false data, 374	emotional reactions connected with a rejected defini
Egyptian priests, 165	tion, 366
electrical resistance, mental mass and, 45	fixed or stuck in a chronic mood, 305
electrodes; <i>see</i> cans electronic practices, handling pc who has taken part in	Mood Drills procedure, 305 moods or emotions are usually "automatic," 305
earlierelectronic practices, 67	shut-off emotions reappearing on the Purification
E-Meter(s), meter(s); <i>see also</i> reads	Rundown, 175
all needle response is reactive, 2	encyclopedia(s),
ARC Broke meter that won't record a read, 7	Method 9 Word Clearing and, 132
believe your meter, 71	used to clear up a misunderstood, 366

endocrine system,	end phenomena fcont,)
drugs upsetting the, 174	Expanded Green Form 40RD EP, 262
minerals and, 174	False Data Stripping EP, 373
End of Endless Drug Rundowns Repair List,	F/N is one of the parts of, 322
Clears, OTs, Dianetic Clears and, 187	GIs always accompany a real F/N, 71
form, 187	Green Form EP, 262
Method 5 and, 187	Int RD EP, 48,195
old DRD handled terminatedly with, 266, 267	Int RD EP data, 213
prerequisite is C/S 53RL, 185, 187	Int RD EP vital data, 217
selling it as a rundown on the basis of one intensive, 26	
use of, 266, 267	Suppressed Person RD, 278, 280
what it resolves, 185	prepared list and, 222
who it is for, 185,187	PTS RD EP, 92, 292
End of Endless Int Repair Rundown,	Purification Rundown EP, 178
auditors who should not be let near an, 99	Suppressed Person RD EP, 276, 277, 278, 280, 292
cautions and C/S tips, 194	TRs EP, 437
Clears, OTs, Dianetic Clears and, 79, 212	two-way comm sessions EP, 41
commands for running an Int button, 193	when a pc is cogniting, look at the meter not the pc, 7
commands (Recall Quad Flows commands for Int	when pc exteriorizes in session it is the EP for that
buttons), 203	process or action, 80, 99,105
C/S 53 as next action after the, 197	enemy, don't leave an enemy financed and solvent while
description, 189	you let your friends starve, 14
Dianetic Clears and, 79, 190, 212	enforced have, definition, 94, 126
EP, 221	engram(s); see also incident; Routine 3RA
false read on assessment of the Int buttons, causes of,	"can't run engrams," what it means, 92
194	chains; see chains
for Clear or OT who has not had an Int RD, 220	doesn't want to be run on engrams, handling, 74
Int buttons list, 193	drug engrams, 74
Int RD and, 189	druggies and, 74
Int Rundown Correction List Revised and, 84	failing to erase, handling, 68
Int Rundown Table and, 191,198	incident; see incident
is one of the most important single auditing actions an	revivification of an, 259
auditor can do, 189	service facsimiles and, 389
Non-Interference Zone and, 190	sickness caused by engram chains, 24
not a substitute for Int RD or Int RD Correction List,	Straightwire overdone can key in underlying engrams,
190	370
not to be sold or passed off as a method of exteriorizing	
a pc, 105	afraid of running engrams, 74
one-week wait, reason for, 194	"can't run engrams," what it means, 92
pc has a large cog, F/N, Gls, handling, 192	check an item and flow for read before running, 37
pcs it can and can't be run on, 190	Dianetic Clear is not run on Dianetics, 192, 198, 200,
person run on End of Endless Int while on OT III,	266, 268
handling, 190	doesn't want to be run on engrams, handling, 74
procedure, 192	Drug Rundown procedure in full, 75
purpose of, 190	earlier beginning; see earlier beginning
reassessment of the buttons after the week wait, 194	earlier incident; see earlier incident
Recalls, liabilities and advantages of running Recalls	engrams fail to erase, handling, 68
on Int, 213	erasure; <i>see</i> erasure
revivification occurring during, 259	Flow Zero, how to put it in on a Single or Triple pc, 53
things that could go wrong, 194	former therapy handling, 65
uses of, 49,189,190	people who don't go past track in Dianetics don't
weak or ill pcs and, 79	recover, 91
what it handles, 269	sick pc can easily be overwhelmed with, 92
,	unreadingflowsarenotrun, 253
when it could be used as a preliminary method for	
handling Int, 190	what happens if you only run incidents late on the
when it is complete, 192	chain, 44
when to run an, 190	what happens if you only run the end of incidents, 44
will not repair flagrant Dianetic errors, 190	what happens when a flow not run on earlier items is
End of Endless Int Rundown; see End of Endless Int	run on later items, 57
Repair Rundown	why ignoring the earlier beginning of an engram causes
end of session, do not end Int RD session with a chain	TA to go up, 44
partially run, 40	why we are safer entering Int RD by running engrams
end phenomena,	to begin with, 213
clearing a word must end in an F/N and VGIs, 184	enterovioform, 159
Crashing Mis-U finding EP, 350, 352	environment(s),
debug tech EP, 352, 407, 409	handle by Suppressed Person Rundown, 271
Dianetic Clear Special Intensive Assessment List EP,	pc is restimulated in current environment, handling, 62
339	restimulation caused by out-ruds plus a suppressive
Dianetic Clear Special Intensive EP, 337	environment or situation, 24
Dianetic EP, 48, 203	rest, quiet and a safe environment for the PTS Type
End of Endless Int Repair RD EP, 221	Three, 292
end result of a well done Method 9,141	EP; see end phenomena

equation, Socratic, 369	ethics (cont,)
erasure(s), erase(d); see also as-is; blowing	crimes; see crimes in Scientology
basic has to be run for the chain or incident to erase,	disciplining them for going past Mis-Us, 356
44	ethics trouble due to unacknowledged state of Dianetic
engrams failing to erase, handling, 68	Clear, 256
first of a chain or the first part of an experience or a first experience has to be run for the chain or inci-	handling bogged students and their twins, 384 how standard tech slips down to "some of the tech
dent to erase, 212	being applied when we can," 223
how as-isness is brought about, 228	how you get a gradually lowered ethics level, 223
how to get any unwanted persisting thing to vanish,	if one twin goes to Review or Ethics the other goes,
228	381, 382, 383, 384
that which is viewed in its own time, place, form and	in-ethics and out-ethics courses, 223
event can be as-ised, 228	out-ethics; see out-ethics
what happens if you only run incidents late on the	penalty;see penalty
chain, 44	solution is not to immediately shoot them for not get
what happens if you only run the end of incidents, 44 error(s), flub(s), goof(s), mlstake(s),	ting out the product, 356 when an SP dominates an area, only ethics actions can
audited pc past exterior, correcting the auditor, 100	handle, 8
auditors who flub, handling, 52	Ethics Hearing for failing to report on unusual solution
auditors who miss withholds, penalty, 242	advised or used, 6
Bolivar's errors, 11	Ethics Officer,
commonest error in Word Clearing, 366	Comm Ev offense to allow out-ethics activities in course
C/S Checklist of Int errors, 217	rooms, 224
C/S Series 53 Short Form contains every element that	handling bogged students and their twins, 384
could be wrong with the mind, 220 C/S who doesn't get high or low TAs handled at once,	PTS handling, 90
handling, 100	R/S reported to, 391 ethics presence,
dating errors which cause no blow, 231	Confessionals and, 250
Dianetic errors must be repaired with L3RF, 190	Sec Checking and, 242
End of Endless Int RD, things that could go wrong on,	Ethics Repair List,
194	indicator that something has been missed, 227
flubsmaranyauditingresult,41	special certificate for any auditor trained to deliver
incomplete confession, errors that cause it, 227	the, 226
Int RD error is corrected as a first action, 98	eucalyptus oil, 181
Int RD errors, list of, 51, 98, 99, 217	evaluation (In management),
Int RD flubbed, handling, 190 list errors; see out-lists	debug tech and, 407 programming and, 407
Manuela Saenz' mistakes, 16,17,18	where the full tech on how to execute and program is,
offenses Course Supervisor may be comm-eved for,	407
224	evaluative, statement (in assessing) can be accusative or
out-tech- see out-tech	evaluative, 419
out-TRs, see out-TRs	evaluator, debug tech and, 407
pc who keeps on goofing, nandling, 63	exchange, product that has no exchange value, 405
PTS RD errors, 124	Examiner,
PTS RD points of breakdown, 91 reason people apparently do not see, hear, notice or	high TA due to "audited over exterior," 32 student goes to Examiner at end of M9 session, 134
handleoutnesses, 329	why the C/S can't be the auditor supervisor and pc
remedy for auditors who make errors on the PTS RD,	interviewer, 7
124	Exam Report, bad Exam Report after Confessional,
sensitivity errors, 154	handling, 250
TRs Course before correcting other auditor or admin	Exchange by Dynamics,
errors, 309	use in debugging an area, 405
TRs outnesses, handling, 434	what it handles, 270
unreading and wrong items run or auditor changing pc's item or just deciding what to run on pc, 209	Ex <i>Dn;see</i> Expanded Dianetics execute, where the full tech on how to execute and pro
what leads to wild efforts, new processes and anything	gram is, 407
but cool standard procedure, 7	executivels~; see also leader
what prevents the EP of getting a prepared list to F/N,	cracking the back of the most resistive nonproducing
222	areas, 407
when to retread a Dianetic auditor, 52, 54	debugging a lack of products and accomplishments of
when to retread an auditor, 52	an org or post, 408
Word Clearing errors, 238	debug tech is a vital executive tool, 401
E/S; see earlier similar	have the task of getting out products, 408
estimate, getting an estimate of a case, 261 ethics; see also justice	how you get executives who will operate out-ethics, off-policy orgs, 223
any activity cannot be run semi-standardly or with	out-ethics and, 223
"pretty much in-ethics," 223	products and, 408
auditors who fail to handle their pcs' ethics, 223	responsibilities of leaders, 11
Committee of Evidence; see Committee of Evidence	responsible for ensuring juniors are studying, 428
Confessional done for justice reasons is not auditing,	senior who doesn't make sure his staff puts in study
246	time off production hours, 403
Court of Ethics for using verbal tech, 318	situation where someone does not organize any corner of

F executive(s) (cont,) his area or work or organization or lines, handling, 406 successful executive, one of the attributes ot a, 428 failure(s), who don't make their juniors study, 428 debugging a person's failures to produce the products Executive or Buslnessman's Intensive, 270 required, 356 exercise (physical), reason for failures to remain a power's power, 20 Purification Rundown and, 167 fall follows at once at the end of the last word of the ques sauna and, 180 tion asked, 320 exercises; see practices false data, Expanded Dianetics, buries itself, 373 improvements in Ex Dn were undertaken in '78, 270 clogs up ability to think and learn, 374 PTS RD not restricted to, 92 collision of false data and true data, without the per Expanded GF 40RD; see Green Form 40 son knowing which is which, 370 competence and effectiveness reduced by, 374 Expanded Grades; see also grades Dianetic Clears and, 270, 332 Crashing MU buried by, 388 out-grades, handling, 69 defense mechanism and, 351 what they handle, 270 duplication vs, 373 expert, indulging in interpretations and even outright lies effects of, 388 to seem wise or expert, 367 examples of false texts, 368 Ext; see exterior finding a whole textbook false, 368 extend, don't extend on a list that is getting no item, 36 handling it with two-way comm, 354 exterior, exteriorize(s), exteriorization; see also interiorihits directly up against the true data, 435 zation; Interiorization Rundown justifying his overts by accepting false data, 370 "audited over exterior," symptoms of, 32 misunderstoods prevented from reading on the meter audited pc past exterior, correcting the auditor, 100 by, 388 auditing past exterior, effects of, 34, 43, 98 person who cannot be hatted at all has false data, 403 auditing past exterior, references, 32 prone to accepting false data, 370 psychologists are loaded with, 435 basics on Ext and Int (reference), 212 beginning of an exteriorization is the interiorization, psychology is the most false subject on the planet, 435 45, 212 Socratic thesis-antithesis-synthesis philosophical equa blows caused by auditing past exterior, 34 tion, 369 sources of, 368 death and, 44 definition, 44, 46, 210 texts and, 368 fact which disproved that Man was an animal, 211 the less a person can confront, the more false data he high TA due to "audited over exterior," 32 has accumulated and will accumulate, 370 Int RD overrun when pc exteriorizes and auditor conthere is no field in all the society where false data is tinues past exterior, 217 not rampant, 367 is not the EP of Int RD, 195 TRs and, 434 new pc who exteriorizes on Objectives and has not yet untrainable on the subject due to false data, 435 had a Dn C/S-1 or any NED auditing, handling, 190 verbal hatting is the main source of, 367 pc exteriorizes in session but hasn't had an Int RD, when to suspect a person has, 368 handling, 38, 80, 99,105 why getting off false data on a subject works, 369 pc goes exterior during Int RD, handling, 48, 195 why trying to teach a correct datum over a false datum pc who goes Ext in auditing being made to do the on the subject does not work, 369 Hubbard New Era Dianetics Course before further won't necessarily read because person believes it to be true, 370 auditing, 101 proof that Man is a spiritual being timeless and deathword not reading on the meter because the person less, 211 "thinks he knows," 367 proof that the individual is not a body, 44, 211 False Data Strlpping, PTS RD and, 92 auditor and Cramming assignment policies, 431 references, 102 Auditor's Code applies to, 374 "Try not to be three feet back of your head," 212 bogs, handling, 374 can be done on or off the meter, 368 what happens when you exteriorize somebody who can be repeated as often as necessary in any specific hasn't had an Int RD, 45 when pc exteriorizes in session it is the EP for that area of training, 369 process or action, 80, 99,105 cautions, 374 when to order a check on interiorization, 39 command for earlier similar, 372 with full perceptions, 274 commands, 371 extroverted, twinning gets students extroverted, 378 Crashing MU buried by false data, handling, 388 eval, Change the Civilization Eval, 307 Date/Locate and, 374 definition, 388 evaluation, evaluate, by asking him what his abilities are in relation to his determining whether or not the person needs this pro mental image pictures, 338 cedure, 370 definition, 39 employed where needed in checkouts, 375 state of Clear and, 244 EP, 373 event, that which is viewed in its own time, place, form False Data Stripping Repair List, use of, 374 and event can be as-ised, 228 finding a whole textbook false, handling, 368 evll Intention, R/S and, 321 gradients and, 369 having a Mis-U just before he received the false data, eveslght, evidence that auditor's eyesight is bad, 145 handling, 373 poor eyesight and misunderstoods, 329 if false datum does not blow on the Recall steps despite

going earlier similar, handling, 374

sight shut off by Mis-U words, 329

False Data Stripping (cont,)	floating needle(s), F/N needle(s), F/N(s)ed(ing),
inability to learn and apply handled by, 374	any item that would cause an F/N to "check" will be
misunderstoods often come up during, 373	hot, 254
new students to Scientology and, 374	auditor backing off from having to F/N a list, reason,
out-ruds handled before you start, 374	146, 255
overrun, 374	auditor can't F/N a C/S 53, handling, 222
point past which one would not continue, 373	bad indicators vs, 7
procedure, 370	blow (in dating) is accompanied by a BD and, 230
recall step, how to avoid overrunning it, 374	can be more than one F/N per word, 184
repeated use of, 373	clearing a word must end in an F/N and VGIs, 184
rudiments and, 374	cognition and, 7, 9
solves the problem of inability to hat or train, 368	Confessionals and, 246
steps, 370 Straightwire and, 370	Confessionals, F/Ning the original question, 246, 248
summary, 374	C/S 53 to F/Ning list, 221, 264 definition, 321
theory, 369	definition of F/Ning a prepared list, 144
TR outnesses corrected with, 435	drill for reading through an F/N, 255
24-hour repair rule, 374	EP and, 322
use of, 368	ethics chit for overrunning a, 5
using meter reads to steer the person, 372	failing to call F/Ns causing high TA, 149,152
who can do it, 368	floating tone arm defined, 322
why getting off false data on a subject works, 369	F/N everything, 70, 72
Word Clearing and, 373	F/Ning prepared lists, 144, 222, 254
False Data Stripping Repair List, use of, 374	F/Ning students, 385
false definition, 363	F/N packs up during assessment of prepared list,
false read(s),	handling, 254
command to check for a, 247	getting a suppressed read by not being able to read
E-Meter is right even when it seems to make the pc	through an F/N, 145, 254
wrong, except when it's a false read, 323	GIs always accompany a real F/N, 71
End of Endless Int Rundown and, 194	how an F/N can obscure a read, 254
indicators of, 247	how they can be obscured, 9, 149,152
"overrepaired" pcs are usually pcs with actual reads	how to get free needles on a pc, 9
missed andfalsereadstaken up, 255	how you get a suppressed read in F/Ning prepared
pc giving false read whenever Int is mentioned due to	lists, 254
protest, 191	indicating an, 71
verifying that you actually have a read on Int, 191	instant F/N and C/S 53, 220
when to check false and protest during a Dianetic Clear	Int button on the C/S 53, do not just F/N it and go
Special Intensive Assessment List, 339	on, 191
false TA pcs bugged by C/S 53 being done on them, 222	intending to F/N the list but the pc is on a big win,
family, overwhelmed by family connections, handling, 62 fat,	handling, 71 low responsibility causing person to F/N, 247
all people have some fatty tissue, 170	Method 3 used to F/N a prepared list, 144
cleaning up the fat tissue in the body, 170	mistaking an F/N right swing for a read, 149, 152
exchanging good oil for bad fat in the body, 170	no free needles show up on a case at all, handling, 7
no such thing as a fat cell, 169	"nonreading, non-F/Ning" prepared lists, 144
toxic substances tend to lock up mainly in the fat	nulling and F/Ning prepared lists, 144
tissue, 170	overrun and, 5, 7, 9,149,152
fees; see price	overrun grades, rehabbing and, 9
FES; see Folder Error Summary	overrunning F/Ns causing high TA, 149, 152
FFD: see Full Flow Dianetics	pc protest, upset or apprehension over extensive repair
FFT; see Full Flow Table	actions or a list having to be F/Ned, main cause of,
fiberglass, 445	146
field staff members, why we have them, 7	persistent F/N; see persistent F/N
finance,	prepared lists that do not read F/N, 145
don't leave an enemy financed and solvent while you	reading through an, 145, 254
let your friends starve, 14	reasons a prepared list does not F/N, 145
Simon Bolivar and, 13	recognizing a, 7
First Dynamic,	sensitivity too high can cause F/N to be obscured and
First Dynamic world, 383	mistaken for a read, 149, 152
twinning brings people out of their First Dynamic and	sensitivity too high or too low, what it does to F/Ns, 6
onto the Third, 378	9, 315
Fixated Person Rundown, what it handles, 271	smooth TRs get you free needles, 10
Fixed Ideas, handling pc who has, 69	speeds up or slows down or does different things while
Flag,	still remaining an F/N, 254
full case resolution at, 273	things that can swallow up free needles, 7
International Training Org and, 274	thinking beginning F/Ns are reads, 155
runs on the basis of results or else, 273	wanting to get one and letting a pc have one, 10
services given at, 273	when it most often occurs, 7
top tech org of the world, 273 what you pay for at, 273	widening F/N, 322 floating TA,
what you pay for at, 275 why Flag lower org services cost more, 273	definition, 322
, - 125 10 01 015 001 11010, 270	

floating TA (cont,)	Folder Error Summary (cont,)
Dianetic Clear Special Intensive and, 337	name of the auditor and C/S should be on it, 209
Int RD and, 49, 195	when to get Qual corrective actions FESed, 423
flow(s)	food(s),
checking each flow for a read before running it, 37,	do not audit a pc who has not had sufficient food, 27
96, 253, 277, 280	fads, 169
complete any Int RD flow on any reading button in one	junk foods, 169
session, 40, 48	food presenatives, 164
definitions of the 4 flows, 58	forgive(ness),
five flows to run on PTS RD final step, 126	adverse reaction to proclamation of forgiveness, hand
handling bogged and missing flows on the FFT, 53	ling, 227
having pc demonstrate the various flows, 192	Confessionals and, 225
inflow;seeinflow	person not being able to accept forgiveness or still
Int and flows, further data on, 212 outflow; see outflow	feeling bad after Confessional, handling, 227 power to forgive, 225, 227
"reaction flow" and "re-reaction flow," 212	statement of forgiveness used at the end of a Confes
running the missing Dianetic flows if reading, 57	sional, 225, 249
stuck flow; see stuck flow	form, that which is viewed in its own time, place, form
unreading flows are not run, 36, 96,126, 253	and event can be as-ised, 228
unreading flows, references, 253	former therapy, handling, 65
unreading questions and items, 36	Four Seasons of Manuela, The, 11
what happens when a flow not run on earlier items is	free(ing),
run on later items, 58	freeing the individual up spiritually, 163
Flow 0,	from depravity, 12
bringing all earlier Dianetic items into four flows, 57	no humanoid is free while aberrated in the body cycle,
definition, 58	12
effect of suddenly beginning Quad without catching	freeneedle;seefloatingneedle
the pc up, 53	Freud, Slgmund, false texts on the mind and, 368
fourth flow on Int, when it is audited, 54, 57	frlends, don't leave an enemy financed and solvent while
is not run for the first time on Int, 47, 54, 57, 103, 201	you let your friends starve, 14
putting in Flow Zero, 53, 57	Full Flow Dianetics,
rule on running Flow Zero, 53	cost and selling of, 59
what happens when a flow not run on earlier items is	offering the public FFD, 59
run on later items, 57	results, 59
Flow 1, definition, 58	shadowy remains of somatics blow with FFD, 59
Flow 2, definition, 58 Flow 3, definition, 58	Full Flow Table,
flu symptoms may turn on with niacin, 173	example, 54, 58 form, 209
flubs; see errors	handling bogged and missing flows on the, 54
flunk(s),	is done by the auditor in his admin time for well done
"double flunk" defined, 382	time credits, 54
Hard Way TRs and, 436	name of the auditor must be clearly noted on the, 209
if a student flunks a Supervisor checkout on materials	what is listed on the, 54
he's been passed on by his twin, both students get	Fundamentals of Thought, TRs data and, 434, 436
a flunk, 381	Funk and Wagnalls Standard English Dictionary, 182,
F/N; see floating needle	364
folder(s),	
always bring your own folder or get it sent to the AO	
if you are going, 272	\mathbf{G}
assessment sheets must be placed in pc folder, 391	
Dianetic Clear Special Intensive and folder study, 334	
folder check before starting a cramming or other Qual	gain; see case gain
corrective action, 423	game(s),
folder study and FES of the Int RD and any repairs of	all limited games come to end, 19
Int RD, 190	players fighting amongst themselves just to have a, 19
Int Rundown Table, where to keep it in the pc folder,	when the game or the show is over, there must be a
191,198	new game or a new show, 20 games condition(s),
locating person's last life folder, 268 marking "Dianetic Clear" on them, 200	
prepared list remains in the folder stapled to the work-	twins getting into a, 382 withholds and, 245
sheet, 70	gastroenteritis,
R/Ses, noting of, 248	definition, 173
Folder Error Summary,	turned on by niacin, 173
data on unreading and wrong items run or auditor	gephalorldlne, 157
changing pc's item or just deciding what to run on	germ(s),
pc must be available, 209	definition, 156
Dianetic Clear Special Intensives and, 334	virus infections and germ infections, 156
folder study and FES of the Int RD and any repairs of	Gerontal, 160
Int RD, 190	· · · · · · · · · · · · · · · · · · ·
	GF; see Green Form
Int RD botched requires full FES of Int RD, 218 Inttroublesand, 197	· · · · · · · · · · · · · · · · · · ·

glib(ness),	Green Form (cont,)
handling the extensively mistrained glib student, 132	Method 3 vs, Method 5, 72
is often trained into students by the current educa-	no or slow case gain handled by, 262
tional methods used in schools, 131	protest sending the TA up, 72
probable basic anatomy of the glib student, 369	Resistive Cases Assessment, 30, 60 ruds won't fly at start of session, handling with GF,
spotting a glib student on M9, 131 goals, achievement of one's purposes and, 374	261
"go do's," 14	Study Green Form, what it does, 270
gonorrhea, cycle of action of, 159	used for general review, 70
good indlcator(s), very good Indlcator(s),	use of, 27, 261
clearing a word must end in F/N and VGIs, 184	Green Form 40, Expanded GF 40RD,
good indicators always accompany a real F/N, 71	checking False and Protest, 262
withhold pulling must be thorough and go to real	Clears, OTs, DianeticClearsand, 262
VGIs, 390	EP, 262
goofs; see errors grade(s); see also levels	form, 60 item reads on Resistive Cases Assessment but not on
all grades below Grade VII are subject to overrun, 9	EXGF 40RD, handling, 261
audited with prior grades out, handling, 68	Method 5 and, 60
bypassed wins on grades, handling, 69	no change case and, 92
can't rehab a grade that hasn't been run, 10	no or slow case gain handled by, 262
checkouts to do before auditing Dianetic Clear or	order of handling reads on the, 261
Natural Clear on the, 332	Resistive Cases Assessment and, 261
Dianetic Clear incomplete on Grades 0-IV, handling,	resistiveness of pc's case handled with, 262
252 Diapatia Clears and 222	slow gain handled by, 262, 270 unhandled drugs reading on a Clear, OT or Dianetic
Dianetic Clears and, 332 difficulties on OT levels prevented by pre-OT having	Clear, handling, 262
grades really in, 332	use of, 261
Expanded Grades; see Expanded Grades	what it handles, 270
must not be delivered over persistent F/N, 332	gross auditing error, looking expectantly at pc for an
must not be skimped on in any way, 332	answer to an uncharged question, flow or item is a,
out-grades, handling, 69	253
pc goes Clear on a grade, handling, 252	group,
pc has failed to attain other grades, handling, 69	Confessional permits person to again feel a part of his
pc not continuing up the Bridge on his grades, 166 pretending grades not attained, handling, 68	group, 246 group agreement in an out-ethics course room, 223
Quickie Grades; see Quickie Grades	Group Auditors Handbook, description, 325
rehabbing earlier grades, importance of, 5	Group Processing,
rehabbing overrun grades, 9	after an Intro Lecture, 269
what Quad Grades and Expanded Grades 0-IV han-	use of, 269
dle, 270	guilt, unsticking person from preoccupation with his
Grade 0, communication grade is out, handling, 69	guilt for the bad things he has done, 225
Grade I, problems grade is out, handling, 69	
Grade II, O/W grade is out, handling, 69 Grade III,	Н
pc anxious about change, handling, 69	11
persisting ARC breaks, handling, 69	
Grade IV,	Hagen, Victor W, von, 11
new Grade IV engran, running part cannot be run	halfdones, reason for, 347
on Clears, 270	happiness, achievement of, 374
pc has service facs, handling, 69	Hard TRs Course; see TRs Course
prerequisite for Course Supervisor is Drug RD and,	HAS Course, Hard TRs vs, 436
309	hat, hatted, hatting,
Grade VII, all grades below Grade VII are subject to overrun, 9	debugging hatting problems, 403 False Data Stripping and hatting, 368
gradient(s),	False Data Stripping and natting, 308 False Data Stripping solves the problem of inability t
debug tech used with gradient approach, 352	hat or train, 368
false data comes off in, 369	handling absence of, 411
HAS Course vs, Hard TRs, 436	person who cannot be hatted at all has false data, 403
running and, 167	primary reason people cannot be hatted, 368
TRs and, 142	rising statistics do not continue rising for long in the
graduated, not getting students through their course	face of neglected hatting and training, 429
and graduated, penalty for, 224 grammar book, used to clear a word in M9, 137, 138	SSO responsibility for standard staff courses, 426 verbal hatting is the main source of false definitions
Green Form,	and false data, 367
assessing GF Method 5 and sending to C/S for pro-	hate(d), hatred(s),
gramming, 261	drug personality and, 164
case still appears resistive after GF, handling, 261	one is what one is, not what one is admired or hated
Clears, OTs, Dianetic Clears and, 262	for, 15
EP, 262	have, havingness,
form, 27 Method 5 and 27, 72, 261	definitions of "can't have," "couldn't have" and "en
Method 5 and, 27, 72, 261 Method 3 and, 27, 72, 261	forced have," 94,126 people who have to have before they can do, 411

have, havingness (cont,)	hostilities, hostile (cont,)
out-Int and havingness, 192	drug personality and, 164
SPs deny Hav and enforce unwanted Hav, 127	removal of life-hostile chemical substances from the
Have You Lived Before This Life? has gone 5X the normal	body, 166
best seller, 275	hours,
HCOB; see Hubbard Communications Office Bulletin	*
HCOPL; see Hubbard Communications Office Policy	cost of 1950-1977 processing compared to NED, 265 Full Flow Table is done in auditor's admin time for
Letter	well done time credits, 54
HC Out-Point Plus-Point Lists,	NED auditor can salvage a person in under 100 hours,
cancelled, 56	270
use incorporated as a step of a RD currently under	Hubbard, L, Ron,
research, 300	discovery of niacin's biochemical reaction, 172
headache(s),	early discoverer and instigator of vitamin therapy, 170
"audited over exterior" and, 32	how long it takes when I teach a course, 307
Int Correction Lists have been done and pc still has	I never run a pc on things that aren't charged, 253
headaches, handling, 100, 104	what Ron would do as an SSO, 429
Int RD and, 80	Hubbard Communications Office Bulletin(s); see also
standard C/S for, 33	technology
healing, calcium and, 174	altering the content of, 318
hear(ing),	bonded by HCO before given access to confidential
Mis-U can prevent a person from understanding the	Dianetic Clear HCOBs, 344
remainder of what is heard or written, 329, 347	corrupting their intent, 318
sound shut off by Mis-U words, 329	giving out data which is contrary to, 318
we have drifted down in literacy to a point where the	interpreting HCOBs or P/Ls verbally or otherwise for
culture can't read or hear, 128	another, 318
heart, Purification Rundown and weak heart, 167	new HCOBs and High Crime checkouts, 375
heat exhaustion, 168	obstructing their use or application, 318
hell, it's an understatement of what really happens, 275	only source of technical data is LRH HCOBs, books
heroin, can lodge in the tissues, 165	and tapes, 417
HGC; see Hubbard Guidance Center	pretending to quote them without showing the actual
High Crime, violating designated use of HC Out-Point	issue, 318
Plus-PointListsisa, 300	Hubbard Communications Office Policy Letter(s); see
High Crime checkouts,	also policy
False Data Stripping, Crashing Mis-U tech, O/W	alteringthecontentof, 318
handling and service facsimile tech must be employe	d corrupting their intent, 318
where needed in checkouts, 375	giving out data which is contrary to, 318
references, 375	interpreting HCOBs or P/Ls verbally or otherwise for
Word Clearing and, 375	another, 318
high TA,	obstructing their use or application, 318
alcohol case and, 22	pretending to quote them without showing the actual
auditing past exterior causing, 32, 43, 98	issue, 318
causes of, 44,149,152	Hubbard Guidance Center,
C/S Series 53RK has been done and the high or low	cancellation of HCO PL 23 Oct 76, Internship and
TA persists, handling, 107	HGC, 263
C/S Series 53 to handle, 147,150	no auditor may audit in an HGC who has not done a
detecting all the reasons for, 107	Hard TRs Course, 302
drug case and, 22	plummeting HGC Completion Statistic, 5
drug chain causing a, 54	rehabbing earlier grades, importance of, 5
earlier beginning and, 44	tech recovery, 5
failing to call F/Ns causing, 149, 152	why we have them, 7
Int trouble is at once suspected, 100, 104	human; see Man
LIX Hi-Lo TA List Revised and, 107	husband/wife auditing teams, possible reason they often
L1C is not used on, 72	fail, 242
mechanics of, 44	Hylan spaceflight, 231
medicine case and, 22	hypnotism, handling pc who has taken part in, 66
overrun and, 9, 44	
overrunning F/Ns causing, 149,152	
protest sending the TA up, 72	I
Short Hi-Lo TA Assessment C/S to handle, 147	
standard C/S for, 33	
unrun or flubbed and unrepaired Int RD causes close	ideal scene,
to 100% of reasons for high TA, 99	courses—their ideal scene, 223
why ignoring the earlier beginning of an engram causes	
TA to go up, 44	Identity Rundown, detached people handled by, 267
why Int sends the TA up, 195	Idlom(s),
hives may turn on with niacin, 173	definition, 134,182
homonym,	have to be cleared, 134, 182
definition, 364	Illness, 111; see also injury antibiotics, administering of, 156
homonymic migunderstoods 364	auditing past exterior causing, 98
homonymic misunderstoods, 364	body is ill, handling, 63
hostilities, hostile; <i>see also</i> antagonism definition of hostile, 298	broken bones, handling, 63

Illness, 111 (cont,)	Individual(s); see also being; case; Man; preclear; thetan
cause of sickness, 24	area or individual creating problems and demanding
chronically ill person is always PTS, 124	solutions to them, handling, 405
destimulation and, 24	freeing the individual up spiritually, 163
disease cycles of action, 159 engram running can easily overwhelm sick pc, 92	handling any insufficiency of viable products coming from an, 401
germ infections, 156	proof that the individual is not a body, 44
handling a resistive situation, 26	Individuation, transgression, withholds and, 245
handling illness in Scientology, 24	Indoctrinations, handling pc who has taken part in earlier
handling somebody whose "lumbosis" has not sur-	indoctrinations, 67
rendered to Dianetics, 26	Industrial culture, breakdown of, 164
hidden illness, handling, 64	Infections, germ infections and virus infections, 156
manifesting PTSness and illnesses due to being audited	Inflow; see also outflow
past Dianetic Clear, 243	balancing inflow with outflow in twinning, 379
measles is a virus illness, 156	training and, 378
most illness is precipitated by suppression, 271 out-ruds and, 24	Injury; see also illness broken bones, handling, 63
pc receiving gains or benefits from being ill or dis-	pc has body parts missing, handling, 64
abled, handling, 63	pc has had body parts removed, handling, 64
PTS RD, currently sick pcs should not be run on it,	pc has physically damaged parts, handling, 64
92	insane, Insanity,
rundown for beating an illness to death, 25	curing insanity with niacin, 172
seriously physically ill, handling, 63	cycle of action, insane person normally will not com
somatics; see somatics	plete a, 404
Straightwire removed locks and released illnesses with-	"insane people" are seldom wild-eyed maniacs, 303
out the pc ever having run an engram, 370	quiet types who have little or nothing to say and speak
temperature, antibiotics and, 157 virus infections, 156	softly, 303 Insectbites, 175
Illustrations, fine arts vs, 331	Insecticides, 178
"Imagination," running past lives as, 91	In session, if pc is not in session you won't get the with
Immortality,	holds, 250
key to, 42	Insolvency, turning insolvency into solvency, 401
proof that Man is a spiritual being timeless and death-	Inspection(s),
less, 44	debug tech and, 401
Impingement, evidence that auditor has no impingement	first action in debugging an area is an, 409
with TR I, 145	how to do an investigation, 401
Implant(ing), implant dates vs, actual dates, 230	inspecting an area for products, 349 of products, 401
pc has taken part in earlier implanting techniques,	seeing what is going on in terms of production, 409
handling, 67	Instant F/N, C/S 53 and, 220
Incident(s); see also engram; engram running; picture;	Instant read(s),
Routine 3RA	change of characteristic is followed up on a Sec Check
basic has to be run for the chain or incident to erase,	if it is instant, 322
44	definition, 70, 321
confusion on two incidents, thinking one happened	fall follows at once at the end of the last word of the
before the other when it is actually vice versa, 228 earlier incident; <i>see</i> earlier incident	question asked, 320 occur instantly on calling the command, 278
earlier similar incident; see earlier similar	valid R/Ses are not always instant reads, 249
Int is a compound of stuck flows and prior incidents,	Insullin, remaining on it, 74
212	Int;see interiorization
pc stuck in a past location, handling, 229	intellIgence, misunderstood words vs, 130
stuck in the time of an incident which acts as PT for	Intensive(s),
him, handling, 228	Dianetic Clear Special Intensive; see Dianetic Clear
two incidents collapsed into one, time-wise, handling,	Special Intensive
228	Executive or Businessman's Intensive, what it handles,
what happens if you only run incidents late on the chain, 44	270 Marriage Intensive, what it handles, 270
what happens if you only run the end of incidents, 44	Money Processing Intensive, what it handles, 271
what has to be run for a chain or incident to erase, 212	NED DRD requires only a few intensives, 266
why you date and locate, 228	Profession Intensive, what it handles, 271
wrong date for an incident, handling, 228	Teacher or Supervisor Intensive, what it handles, 270
wrong or occluded location or a confusion between two	Intention, definition of a problem is intention versus
or more locations, handling, 229	intention, 279
Indicator(s),	Interest,
bad indicators vs, free needle, 7	do not check interest on drug items, 76
good indicators; see good indicators	staff members lack of interest or no interest, handling,
manifestation of a withhold in addition to a Crashing Mis-U, 356	410 Interiorization; see also exteriorization
nonoptimum reactions that may show up in M9, 130	basics on Ext and Int (reference), 212
total organize is an indicator of many misunderstoods	beginning of an exteriorization is an, 45, 212
in the area, 405	birth and, 45
when to check false and protest during a Dianetic	cannot audit over anything else if Int or L & N lists are

Interiorization (cont,)	Interiorization Rundown (cont,)
do not try to fly ruds or word clear over out-Int or out- lists, 423	EP data, 213 EP, vital data on, 195, 217
further data on flows and, 212	errors, 98, 217
is a compound of stuck flows and prior incidents, 2 1 2	errors (list of), 5 1, 99, 2 1 7
out-Int and End of Endless Int Rundown, 190	errors (two major errors), 217
out-Int despite having had Int RD and it has been re- paired, handling, 190	exteriorization is not EP of the, 195 false read whenever Int is mentioned due to protest,
out-Int, do not audit over, 190, 192, 217, 220, 334	191
pcs on whom Int repeatedly kicks in, handling, 189	FES is done first if someone is having trouble with Int,
references, 102 stuck flow of obsessively going in, 212	197 FES required for botched Int RD, 218
using the Recall system to run out-Int, 213	floating TA and, 49,195
when to order a check on interiorization, 39	flows and Int, further data on, 212
why Int sends the TA up, 195	Flow Zero is not run for the first time on Int, 47, 54, 57
InteriorizationRundown,	103, 201
audited over misunderstoods on the, 98 auditing Int RD successfully, 196	flubbed Int RD, handling, 190 flubbing auditors and, 41
auditing fit KD successfully, 170 auditor must understand fully the theory and com-	folder study and FES of the Int RD and any repairs of
mands he is running, 206	Int RD, 190
auditor requirements, 46, 99, 100,189, 206	headaches, 80
auditor requirements to do an Int RD correction, 80	Int Correction Lists have been done and pc still has
auditors who should not be let near an, 99 auditor who can't smoothly audit Int RD, handling,	headaches or other Int troubles, handling, 100, 104 Int is a compound of stuck flows and prior incidents,
106	212
auditor who should not be let near an Int pc, 197	Int Rundown Table; see Int Rundown Table
basics on Ext and Int (reference), 212	is a remedy, 105
beginning of an exteriorization is the interiorization, 45, 212	is done, if reading, before review auditing, ruds or anything else, 42
breaks, rule regarding, 41	is one of the most important single auditing actions
button did not read yet was run, 98	an auditor can do, 189
button read on an MU, handling, 79,103	L1C and, 46
buttons list, 46,193	materials must be checked out starrate and in clay
buttons must be assessed before clearing, 103 buttons not reading, handling, 47, 79,103	before C/S permits auditor to run it, 103 must be completed in as few sessions as possible, 40,
cannot audit over anything else if Int or L & N lists are	48
out, 334	must not audit a pc on Int if it is not charged, 190
Class IV auditor does it, 206	musts, 40
clay demos that are required (list of), 207 clearing only the button with the largest valid read, 218	not to be sold or passed off as a method of exteriorizing a pc, 105
Clear or OT with unresolving Int problems, handling,	"Okay to Audit Int RD," form, 207
32	"Okay to Audit Int Rundown" is required, 206
Clears and, 32, 43, 79, 191,197, 212	OTs and, 32, 43, 79, 191,198, 212
command for going earlier must be given fully with the	
item, 206	out-Int as a primary reason for case bogs, 189 out-Int despite having had Int RD and it has been
commands, 47 commands must be cleared excellently for pc's under-	repaired, handling, 190
standing, 206	out-Int, do not audit over out-Int, 190, 192, 217, 220,
commands (Quad commands for Int buttons), 201	334
complete any flow on any reading button in one ses-	out-Int, handling, 191
sion, 40, 48 completing before all flows are run, example, 196	overrun, how it occurs, 79, 98,103,194 overrun Int, commonest cause of, 194
completing the RD on an intensive basis, 40	overrun when pc exteriorizes and auditor continues
correct Int RD error as a first action, 98	past exterior, 217
correction drill: Date to Blow/Locate to Blow, 79	pc exteriorizes in session but hasn't had an Int RD,
correction list, form, 84 C/S Checklist of Int Errors, 217	handling, 38, 80, 99,105
C/S 53 as next action after the, 197	pc goes exterior during the RD, handling, 48, 195 pc run on Dianetics on the Int RD after Dianetic Clear,
C/S 53 Int section gets a read, handling, 191, 220	handling, 192,198
C/Sing Int, 104	pcs on whom Int repeatedly kicks in, handling, 189
C/S wins and, 106	pc stuck on the stuck flow of time, 212
determining whether Int is out, 190 Dianetic Clears and, 32, 43, 79, 212	pcs who can't move back on the time track more than minutes, 212
Dianetic Clear with Int still out for some peculiar	persistent F/N, handling, 47
reason, handling, 191	persisting Int troubles, handling, 100,104,199
Dianetic C/S-1 is done on unindoctrinated pc before	preassessment and AESPs are not used on, 104,199
Int RD, 100 dissolving the obsessive stuck flow of going in, 213	preliminary method for handling Int on certain pcs, 190
dissolving the obsessive stuck flow of going in, 213 don't run anything else but Int when Int is out, and	procedure, 38, 46 protesty because Int has been run or repaired when it
that includes two-way comm, 217	wasn't charged, 191
End of Endless Int RD is not a substitute for the, 190	"reaction flow," and "re-reaction flow," 212
End of Endless Int Repair Rundown and, 189	reason for the, 34

Interiorization Rundown (cont,) Recalls, liabilities and advantages of running Recalls	Interpretation(s), Interpreting, indulging in interpretations and even outright lies to
on Int, 213	seem wise or expert, 367
references, 51,102	interpreting HCOBs or P/Ls verbally or othervise for
Registrar selling unnecessary Int RD, 80, 105 rehabbing the point of completion, 196	another, 318 Interview; see D of P interview; PTS interview
repairing Int RD, clue to, 100	Int RD; see Interiorization Rundown
repairing pc run on Int RD by R3R or R3RA when he	Intro Lecture, Group Processing after an, 269
was a Dianetic Clear, 190 repair, most flagrant cause of, 196	Int Rundown Correction List, auditors who should not be let near an, 99
repair, most fragram cause of, 190 repair of, 50, 104, 211	Clears, OTs, Dianetic Clears and, 84
"repair of repair of repair" of Int, handling, 190	do not go to another question leaving one that has not
repair, where much of it stems from, 196 review auditing vs, 42	F/Ned, 86 End of Endless Int RD is not a substitute for an, 190
R-Factor to give pc before doing two-way comm step,	form, 84
38	Int Correction Lists have been done and pc still has
roller-coaster due to bad Int RD or Int repair, 92 ruds and, 40, 42, 46	headaches or other Int troubles, handling, 100, 104
rules for Int RD sessions, 40	Int Rundown Table and, 191, 198
running Int with R3RA, 48	persisting Int troubles, handling, 100, 104
shallow running pc, 213 simplicity of doing it, 101	purpose of, 84 R-Factor to give pc, 85
starrate checkouts for, 206	use of, 84,190
starrate with clay demos on the theory and commands	when to end off, 85
is required, 206 stuck flow of "going in" vanishes, 196	Int Rundown Table, form, 198
stuck flow of obsessively going in, 21 2	out-Int handling and, 191, 198
summary, 1 02	where to keep it in the pc folder, 1 91, 1 98
theory of, 34 timeitselfcanbeastuckflow,212	Invalidate(s), Invalidated, Invalidation, by running certain processes that a Clear wouldn't
trigger that puts pc into his Int engrams, 212	respond to, 256
troubles, answerto, 189 trouble, where it comes from, 106	never use meter to challenge, 'correct' or invalidate pc's data when dating, 232
trouble with Int, correct action to take first, 197	one should not invalidate having known certain people
two-way comm and, 38	before, 91
two-way comm materials that auditor must checkout and drill on, 104	past lives being invalidated, 91 state of Clear and, 244
two-way comm on Int and Ext, reason for, 33	Invalidate button,
two-way comm on Int-Ext, procedure, 38	command for putting in Invalidate button, 247
two-way comm session must follow Int RD by not less than a day nor more than a week, 41	commands to put in "Suppress" and "Invalidate," 37 ensure nothing was suppressed, invalidated or mis
two-way comm session, reason for, 41	understood before leaving an unreading item, flow
two-way comm was omitted or not in a separate session, handling, 38	or question, 253 if Suppress or Invalidate reads, handling, 247
unnecessary Int RD, 79,103,105	no read after putting in "Suppress" and "Invalidate,"
unreading item run, 98	37
unrun or flubbed and unrepaired Int RD causes close to 1005'o of reasons for high TA, 99	nulling unrun original items on the list with Suppress and Invalidate buttons, 77
use of Recalls is ideal in the handling of repair of Int,	putting in Suppress, Invalidation or Misunderstood
213 verifying that you actually have a read on Int, 191	Words on the prepared list, 145 when to put it in, 42
weak or ill pc and, 190	Investigation, how to do an, 401
what happens when you exteriorize somebody who hasn't had an Int RD, 45	Investigatory procedure, Crashing Mis-U finding is an,
what it does for the pc, 80, 105	349 IQ Test, Purification Rundown and, 166, 176
what it handles, 267	is, one is what one is, not what one is admired or hated
what it is designed to do, 105	for, 15
what must be blown before you're through with Int, 212 what you want to accomplish with it, 49	check questions, flows or items before running any
when handling Int you address only Int, nothing else,	thing, 253
199 when to order a check on interiorization, 39	Dianetic item; see Dianetic item don't extend on a list that is getting no item, 36
when to run it, 38, 42, 54	hanging pc with a wrong/uncharged item, 190
why Int sends the TA up, 195	item "me" must be accepted on any S & D list, 237
why we are safer entering Int RD by running engrams to begin with, 213	item "me" must never be represented, 237 never prepcheck an item that doesn't read, 36
International Training Org, training and, 274	original item; see original item
internship(s),	running item; see running item
cancellation of HCO PL 23 Oct 76, Internship and HGC, 263	testitemsforreadbeforerunningthem,37 unreading items are not run, 253
certificate expiration if the person has not done the	unreadingquestions and items, 36
internship for the level he is certified for, 309	what to do when pc lists the item "me," 237

Ivory Tower, Case Supervisor and, 7, 258 reason C/S livesin an, 7	leader(s) (cont) tragedy of Manuela Saenz, 16 workable formula used "instinctively" by most suc
reason C/S rivesin an, 7	cessful practical political leaders, 12 you can't live in a world where even the great leaders
J	can't lead, 21 leads, loose connection causing R/S, 321
Joburg assessment procedure, 3 junk foods, 169	learn(ed)(ing), drugs vs, learning rate, 165 false data clogs up ability to think and learn, 374 inability to learn and apply, handling, 374
Justice; see also ethics Confessional done for justice reasons is not auditing,	when he can't seem to apply what he has "learned," suspect false data, 368
246 disciplining them for going past Mis-Us, 356 justification(s), Justify(ing),	with the ability to learn comes stability and the pro duction of valuable products, 374 Learning Drills, twinning on, 379
Crashing MU and, 388 defense mechanism and, 351	level(s); see <i>also</i> grades certificate expiration if the person has not done the
handling of, 406 justifying his overts by accepting false data, 370 references, 388	internship for the level he is certified for, 309 C/Sing for a level for which he has not been trained, penalties for, 304
service facsimiles are cousins to, 389 Justinian II, 17	OT levels; see OT levels there are other OT levels above VIII, 269 when upper levels above VIII will probably be re
	leased, 273 Level II, special certificate for those trained to admin
K	ister Confessional procedure, 226 L4BRA used for list errors, 70
Keyed-Out Clear,	life, living,
Dianetic Clear vs, 257 no such thing as, 200	a life form is a combination of life itself and the physical universe, 166
Keynes, John Maynard, 368	belief that all life came from matter, 165
key-out	dreams are essential in, 401
Recall Processes and, 194 three to ten day key-out period, 1 94	drug residues stop a person's life, 165 mechanism of overrun of life subjects, 9
kidney conditions, Purification Rundown and, 167	once his TRs are "in" they will stay in for life, 143
know(ing), known,	overwhelmed by life, handling, 62
collision of false data and true data, without the person knowing which is which, 370	past life; see past life pretending attalnments m hfe not really attamed,
one should not invalidate having known certain people	handling, 6,8
before, 91	rehab of llfe sltuations of overrun, 7
what is wrong with the pc is not known to the pc, 1 knowledge, person must be at cause when he is expected	removal of life-hostile chemical substances from the body, 166
to apply knowledge or skills, 379	why the human race often reacts so oddly to, 272
Kodak, Eastman, 368	you can't live in a world where even the great leaders
	can't lead life ruds, commands, 25
	liquids, Purification Rundown and, 168
${f L}$	List(s); see also listing and nulling
	Auditing by Lists, 70
Ls, when they can be delivered, 274	correction; see out-lists correction lists; see prepared lists
L & N; see listing and nulling	Dianetic lists; see Dianetic lists
late for course, 384 "latent reads," sensitivity too high causing, 154	don't extend on a list that is getting no item, 36
LC1; see Crashing Mis-U Repair List	errors, see out-lists item "me" on an L & N list must be accepted as the
LCRC, when to use it, 249 250	item, 237
bader(s); see <i>also</i> executive	out-lists; see out-lists
Bolivar and, 11 don't leave an enemy financed and solvent while you	prepared lists; see prepared lists unreading questions and items, 36
let your friends starve, 14	Listing and nulling,
foremost law, if one's ambition is to win, is of course	avoid listing the same question twice on PTS RD, 127
to win, 18 frailty of single solutions, 12	converting the PTS RD 2wcs for items into L & N questions, 127
having the bravery needed to trust inferior minds and	errors- see out-lists
stand by their often shocking blunders, 15	item "me" must never be represented, 237
how real powers are developed, 20 how to move off a point of power, 19	never list a listing question that doesn't read, 36 unreading items are not run, 253
if you have power use it or delegate it, 20	what to do when pc lists the item "me," 237
making far too heavy use of a skill simply because it	literacy, we have drifted down in literacy to a point where
is easy, 12 responsibilities of, 11	the culture can't read or hear, 128 literal rather than literate, 425

Livingness Repair is often the first action taken on a per-	L3RF (cont,)
son by a professional auditor, 269	Method 3 and, 72
LIX HI-Lo TA List Revised,	requires processes, not E/S to get an F/N, 72
C/S 53RK vs, 107	L12, exterior with full perceptions, 274
form, 107 Method 5 and, 107	lungs, eucalyptus oil and, 181
order of handling reads, 107	
location, locating; see also Date/Locate	\mathbf{M}
calling the location back to the pc, 83	
Date to Blow-Locate to Blow steps, 81	
dating and locating, 228	magic, Suppressed Person RD and, 276
definition of locating, 228	magneslum; see also Cal-Mag
Locating Drill 1, 233	calcium and , 1 74
Locating Drill 2, 234	nerves and, 174
pc out of PT fixed by both date and location, 236 purpose of locating (Date/Locate), 231	magneslum carbonate, 1 75 maJor action(s),
stuck viewpoint of location, handling, 229	C/S 53 and, 264
systems of measurement of distance, 231	End of Endless Int Repair RD is a, 190
that which is viewed in its own time, place, form and	Int RD is a, 49
event can be as-ised, 228	pc must be set up before a, 264
theory of dating and locating, 228	set-ups and, 264
why you date and locate, 228	Man; see also culture; individual
wrong or occluded location or a confusion between two	competence and effectiveness reduced by false data,
or more locations, handling, 229 locks, Straightwire and, 370	374 fact which disproved that Man was an animal, 211
logic, Socratic equation and, 369	false data clogs up his ability to think and learn, 374
L1C,	increasing the ability of individuals and the human
done if needle goes dirty in a rehab session, 10	race, 374
Int RD and, 46	is a complex being, 274
Method 3 and, 72	no humanoid is free while aberrated in the body cycle, 12
not used on high or very low TAs, 72	one would have to de-aberrate a man before his whole
used for ARC breaks, 70	social structure could be de-aberrated, 12
"Look at me, Who am I?", 61 look don't listen, 401	proof of the existence of a thetan, 44 proof that Man is a spiritual being, timeless and death
losses, Relief RD to handle 267	less, 211
love, what obsessive attraction is based on, 93	taking responsibility for one's fellow man, 384
low TA,	twinning gets students to take responsibility for their
auditing past exterior causing, 98	fellow man, 378
caused by overwhelming TRs and incomplete actions,	why the human race often reacts so oddly to life, 272
149, 152 C/S Series 53RK has been done and the high or low	marijuana, can lodge in the tissues, 165
TA persists, handling, 107	niacin's effect on, 172
C/S Series53tohandle, 147,150	markets, org which never markets or advertises their
detecting all the reasons for, 107	products, 405
general cause of, 149,152	marriage(s),
Int trouble is at once suspected, 100, 104	cheating on your spouse, 223
L1C is not used on high omrery low TAs, 72	marital difficulties, handling, 270
Short Hi-Lo TA Assessment C/S to handle, 147 LSD,	out-ethics and, 223
Angel Dust and LSD are the worst, 74	Marriage Intensive, what it handles, 270 mass(es), mental mass(es),
burns up B1 and B Complex, 171	auditing past exterior causing heavy masses to come
can stay in the body and release itself now and then,	in, 98
221	electrical resistance and mental mass, 45
circulation cut off by, 165	materlal(s); see also technology
developed to poison and paralyze whole cities, 267	auditors must be checked out and drilled on new
giving the person unpredictable "trips," 165	materials, 52
is basically wheat rust, 165 lodging in the tissues, 165	Course Supervisor not making all materials available, 224
niacin breaks up and unleashes LSD from the tissues	twin always refers his fellow student to source materi
and cells, 172	als, 383
niacin deficiency created by, 171	when he can't get through a specific drill or exercise
Purification Rundown mandatory to any person who	in his training materials, suspect false data, 368
has been on LSD, 166	matter,
remaining in the body, 221, 267	belief that all life came from, 165
restimulation and 165	buildingblocksof, 164
restimulation of an LSD trip, 168, 175 L7, Method 3 and, 72	"me," as an L & N list item, 237 mean reputation pcs, 267
L10, Method 6 is an L10 action, 70	measles is a virus illness, 156
L3RF,	media, false data and, 368
Clears, Dianetic Clears, OTs and, 144, 221	medical doctor, Purification Rundown and, 167
Dianetic errors must be repaired with an, 190	Medical Officer, Purification Rundown and, 167,177
indicating the read to a Clear, OT or Dianetic Clear,	medical treatment, medical,

medical treatment, medical (cont,)	mineralls (cont,)
pc had medical therapy, handling, 65	multi-minerals and Purification Rundown, 171
pc has infectious diseases, handling, 64 medicine(s), medication,	Purification Rundown and, 174 vegetables and, 169
allergy to, 74	minister, power to forgive, 225, 227
high TA and medicine case, 23	miracles, Crashing Mis-U finding and, 356
medicinal drugs have gone into "restim" years after	misemotional, missing a withhold causing person to be
they were taken, 165	misemotional or blow, 388
no medication of a medical nature during Purification Rundown, 176	missed withhold(s); see also rudiments; withholds auditor missing a withhold, what it stems from, 242
prior assessment and, 22	auditors who miss withholds, penalty, 242
Purification Rundown mandatory to any person who	blows and, 242, 388
has a heavy medical drug history, 166	commands to check for M/W/H in Confessional, 248
reason person took up medicine, 22 restim of whatever the effects of the drug or medicine	critical pc and, 248 definition, 297
were, 175	fatal to miss a withhold on someone, 390
somatic shut-off due to, 22	15 manifestations of (reference), 248
meditation, handling pc currently practicing, 66	misemotional person and, 388
memory, drugs vs, 165	mutual out-ruds and, 242 out-ethics and, 242
returning on the Purification Rundown, 176	upset caused by missing a withhold, 351
mental exercises, handling pc currently doing, 66	mistakes; see errors
mental Image pictures, evaluating for pc by asking what	Mis-U; see misunderstood
his abilities are in relation to his mental image pic-	misunderstood(s), mlsunderstood word(s); see also con
tures, 338 mentally ill pc, handling, 63	fusions; definitions; Word Clearing ask for instances of practical usage from the person
mental mass; see mass	you found a Crashing Mis-U on, 352
meter; see E-Meter	audited over misunderstoods on the Int RD, 98
metering,	blankness and, 366
Date/Locate metering rule, 229 definition of mismetering, 146	can prevent a person from understanding the remain der of what is heard or written, 329, 347
how to read through an F/N, 254	can't find a useful definition, handling, 354
rabbittingcausedbyout-TRsorshakymetering, 146	clearing a word to conceptual understanding, 133,
Suppressed Person RD and, 278	183, 425
wrong assessments due to bad metering, 194 Method 3,	comes earlier in time and is more basic than the with hold, 387
CrashingMis-U RepairListand, 357	complete understanding depends on freedom from,
definition, 72	376
Dianetic Clear Special Intensive Assessment List and,	complexity and, 328
337, 339	conceptual understanding, 133,183, 425
F/Ning a prepared list using Method 3,144 Green Form and, 27, 72, 261	confusions and, 328 Crashing Mis-U; see Crashing Misunderstood
how you handle a list Method 3, 144	Crashing Mis-U is not your ordinary common garden
lists that are best done Method 3, 72	variety of Mis-U, 361
procedure, 70	Crashing MU obscured by MUs and confusions, hand
Product Debug Repair List and, 391 Word Clearing Correction List and, 238	ling, 387 cycles of action and, 329, 347
Method 5.	deafness and, 329
Crashing Mis-U Repair List and, 357	definition, 363
C/S 53 and, 147,150, 220, 221	definition of a cleared word, 183
definition, 72, 220 End of Endless Drug Rundowns Repair List and, 187	definition omitted from dictionary, example, 365 detecting if he has or hasn't got the Crashing Mis-U
Expanded Green Form 40RD and, 60	cleared up, 352
Green Form and, 27, 72, 261	disassociation between the definition and the physical
LIX Hi-Lo TA List Revised and, 107	universe, handling, 412
Method 3 not Method 5 for F/Ning a list, 144	disciplining them for going past Mis-Us, 356
protest and, 144 Repair Correction List and, 214	dull feeling and, 130 effect of having gone past many, many Mis-Us in
Resistive Cases Assessment and, 60	reading or education, 130
Word Clearing Correction List and, 238	effects of, 129, 130
Method 6 is an L10 action, 70	elusive or Crashing Mis-U, 361
mind(s), C/S 53 contains everything that can be wrong with a	emotional reactions connected with a rejected defini
C/S 53 contains everything that can be wrong with a 220, 264, 270	tion, handling, 366 encyclopedia used to clear up a, 366
having the bravery needed to trust inferior minds and	example of how to clear a word, 182
stand by their often shocking blunders, 15	example of when you wouldn't ask him for his Mis-U
reactive mind, see reactive mind	in M9, 140
Sigmund Freud'stexts on the, 368 mineral(s),	examples of student reactions and correct handlings on M9, 135
checking for vitamin and mineral deficiencies before	false data preventing misunderstoods from reading on
Purification Rundown, 177	the meter, 388
endocrine system and, 174	False Data Stripping and, 373

```
misunderstood(s), misunderstood word(s) (cont,)
                                                           Misunderstood(s), Misunderstood word(s) (cont,)
                                                               poor eyesight and, 329
   getting a student much more aware of and able to
                                                               read caused by an MU, handling, 47,191,198
       find and handle his own misunderstoods, 132
   getting into a lot of think-think and unnecessary signif-
                                                               reason for people not studying is always misunder
       icance due to, 330
                                                                  stoods, 428
   handling MUs on orders, 403
                                                               rejected definition, example, 366
   he is rejecting the material he is reading or the defini-
                                                               resistance to finding the Mis-U, examples of, 350
      tion of the word he is clearing, handling, 371
                                                               robot or zombie due to, 130
   homonymic definition, 364
                                                               sight, sound and even touch can be shut off by, 329
   homonymic misunderstoods, 364
                                                               student must discipline himself not to go past mis
   how long to use the word in sentences, 133
                                                                  understood words, 366
   how to clear a word, 133, 182
                                                               substitute definition, 365
   how to clear a word when you don't know the context,
                                                               suppressing reactions to, 131
                                                               synonyms, clearing of, 134, 183
   if the twin has missed the student's goof, he must have
                                                               text book used to clear up a, 366
       misunderstoods of his own, 381
                                                               total organize is an indicator of many misunderstoods
   incomplete definition, example, 364
                                                                  in the area, 405
   incorrect definition, example, 363
                                                               twin must have a misunderstood himself if he missed
   indicators of a, 130
                                                                  the other student's goof, 381
   Int button read on an MU, handling, 79
                                                               types of, 129, 363
   intelligence vs, 130
                                                               unsuitable definition, example, 364
   interrupts not only the cycle of communication or
                                                               using the read to steer him to the area and find the,
       understanding, but also interrupts the motion or
                                                               what happens when the Word Clearer has misunder
       action, 348
   invented definition, example, 363
                                                                  stoods on the material being word cleared, 134
   it is the earlier word or symbol which has caused the
                                                               what happens when the word that was misunderstood
       stumble or twitch or blink or omit or mispronuncia-
                                                                  is located, 131
       tionorwhathaveyou, 128
                                                               where there is a student reaction, a misunderstood
   keeps a person from duplicating what the written
                                                                  word will be found, usually just before the point he
       materialsactuallysay, 129
                                                                  reacted, 140
                                                               withholds and, 350, 387
   lacking a sense of organization lies below the level of
       Mis-Us, overts and withholds and PTSness, 330, 406
                                                                  Word Clearer's Mis-Us, 134, 351
                                                               word not reading on the meter because the person
   learn the full definition for a word as well as its syno-
      nyms, 365
                                                                  "thinks he knows," 367
   made to look up words he understood, handling (in
                                                           MisunderstoodWordsbutton,
      M9), 140
                                                               ensure nothing was suppressed, invalidated or mis
   Man has not necessarily properly defined everything
                                                                  understood before leaving an unreading item, flow
       in his technical sphere or culture, 349
                                                                  or question, 253
   misunderstood word or symbol in the definition, hand-
                                                               getting in Suppress, Invalidate and Misunderstood, 47
       ling, 134
                                                               putting in Suppress, Invalidation or Misunderstood
   M9 brings about ability of student to find and clear
                                                                  Words on the prepared list, 145
       his own Mis-Us, 132
                                                           M9; see Word Clearing Method 9
   nonoptimum reaction equals Mis-U, 133
                                                           Model Session, all auditing actions except the CCHs are
   nonoptimum reactions that may show up, 130
                                                                  now done in, 3
   no organize and, 330
                                                           moneg; see price
   no-product situations due to, 329
                                                           Money Processing Intensive, what it handles, 271
                                                           Mood Drills,
   not confronting and duplicating in an area due to,
                                                               50 Foot Mood Drills, 306
   "not-understood" and, 363
                                                               handling if a mood is too hard for the student to
   "not-understood" word or symbol, example, 365
                                                                  master, 305
   organize, organize, organize due to, 330
                                                               procedure, 305
   out of communication due to, 130
                                                               when they should be done, 306
   overts and withholds stem from, 350
                                                           morale,
   overts, withholds and, 387
                                                               achievement of one's purposes and goals, high morale
   pc had misunderstoods in auditing, handling, 69
                                                                  and happiness, 374
   pc had trouble in auditing because of misunderstoods,
                                                               getting roaring, high-morale production, 407
       handling, 69
                                                               is up when competence is demonstrated, 381
   pc had trouble understanding an auditor, handling,
                                                               keepingthe course morale high, 382
                                                               low morale, cause of, 408
   pc had trouble understanding what was going on in a
                                                               production and, 381
       session, handling, 69
                                                               production is the basis of, 408
   people who don't complete cycles of action on certain
                                                               shooting morale up, 429
       subjects have a Mis-U on them, 329
                                                               twinning and, 381
   people who have no idea of concept get bogged into
                                                           motion, Mis-U interrupts not only the cycle of communi
       terms and mechanics, 425
                                                               cation or understanding, but also interrupts the motion
   perception shut-offs due to, 329
                                                                  or action, 348
   person can go blank after he passes a word or symbol
                                                           MU; see misunderstood word
       he doesn't understand, 130
                                                           multlple somatlc Items, do we Triple or Quad them, 58
   person is not duplicating the material he has studied
                                                           muscles, preventing sore muscles, 175
       despite Word Clearing, handling, 371
                                                           muster, Course Supervisor and, 224
   person will not necessarily read on something that he
                                                           mutual rudlmenb between twins, 384
```

M/W/H; see missed withhold

believes to be true, 371

N	not dones, reason for, 347
	"not-understood," 363
Narconon, Purification Rundown and, 163	novocaine, 165
narrative(s), narrative running,	"Now I'm supposed to's," 245
Drug Rundown narrative handling on drugs, 76	nulling and F/Ning prepared lists, 144
prior assessment and, 22	nutrition(al); see also food; vitamms
Natural Clear,	body holding on to something it is short of, 170
a very few thetans have never been anything but Clear,	junk foods, 169
328 checkouts to do before auditing Dianetic Clear or	nutritional deficiencies, 170 Purification Rundown and, 169
Natural Clearon thegrades, 332	why overdosing one vitamin can create a deficiency
Date/Locate and, 338	artificially of another vitamin, 173
Quickie Grades and, 332	NVRD; see New Vitality Rundown
verifying the state of, 338	11,112,500 11011 11mily Italiao III
NED (New Era Dianetics); see Dianetics	
NED (Rundown) for OTs,	
auditor and Cramming assignment policies, 431	0
description, 268	
Dianetic Clears and, 200	
for person run on End of Endless Int while on OT III,	Objective(s), Objective Process(es)(ing),
190	Clear, OT or Dianetic Clear with unhandled drugs is
is a prerequisite for OT VIII, 273	handled with Sweat Program and, 262
OT VIII and, 269, 273	definition of objective, 432
Second Wall of Fire, 268	do not work in the presence of drugs, 165
when it can be given, 269	drug case and, 74
needle; see also various needle reactions by name	Drug Rundown and, 74, 78
all needleresponseisreactive, 2	new pc who exteriorizes on Objectives and has not
how an incorrect can squee~e gives an inaccurate,	yet had a Dn C/S-1 or any NED auditing, handling,
unreliable needle reaction, 312	190
meter responds instantly, 2	Purification Rundown being followed by, 178, 179
question or item aione changes the needle pattern, 320	TRs Course and, 437
question that stops a rising needle, 321	twinning is mandatory on any Upper Indoc and Objec
nerve(s),	tives Course, 379
drug damage to the, 178	undercut by Purification Rundown, 179
magnesium and, 174	Objective ARC, Drug Rundown and, 74
nervous system, calcium and, 174 New Era Dianetics; <i>see</i> Dianetics	Objective Havingness, PTS RD and, 95, 126 Obnosis Drills, twinning on, 379
newspaper, false data and, 368	obsessive attraction, what it is based on, 93
New Vitality Rundown, what it handles, 274	OCA Test,
New World Corps,	low due to unacknowledged state of Dianetic Clear,
Mark VI E-Meter and, 275	256
requirements for, 267, 301	Purification Rundown and, 166, 176
niacin,	ohms, definition, 45
allergies run out by, 173	oil,
background history, 172	diarrhea because of too much oil, 170
breaks up and unleashes LSD, marijuana and other	exchanging good oil for bad fat in the body, 170
drugs and poisons from the tissues and cells, 172	four essential oils, 169
caution, 173	polyunsaturated oil, 169
curinginsanitywith, 172	PurificationRundownand, 169
deficiency brought about by drugs, 171	quantity needed on Purification Rundown, 170
flush turned on by, 172	OK to audit,
increasing niacin and other vitamin quantities, 173	"Okay to Audit Int RD" form, 207
Purification Rundown and, 172	starrate checkouts for "Okay to Audit Int RD," 206
Purification Rundown dosage, 171	onions, Vitamin C and, 171
radiation run out by, 172 skin cancer run out by, 173	Operating Thetan(s); <i>see also</i> OT levels are far easier and faster to handle than non-OTs, 432
sunburn run out by, 173	C/S 53 reads and, 221
taken after a meal or with yoghurt or milk, 173	Dianetics is not run on, 191, 198
theory, 173	drugs reading on C/S 53, handling, 221
things that it may turn on, 173	End of Endless Drug Rundowns Repair List and, 187
upset stomach or a fearful or terrified condition may	Expanded Green Form 40 RD and, 262
turn on with, 173	Green Form and, 262
Vitamin C increased in proportion to, 171	has not had Int RD but Int reads on C/S 53, handling,
what it does, 172	220
what turns it on will turn it off where niacin is con-	Int RD and, 32, 43, 79,191,198, 212
cerned, 173	Int RD would not be run on an, 191,198
niacinamide is worthless, 172	Int Rundown Correction List Revised and, 84
nlghtmares, Vitamin B1 and, 171	L3RF and, 144, 221
no case gain; see case gain	make very fast and spectacular gains, 432
Non-Interference Zone,	Mark VI E-Meter and, 275
definition, 190	out-Int and, 213
End of Endless Int Repair RD and, 190	overrun on the Clearing Course, 256

Operating Thetan(s) (cont,)	Original Assessment Sheet, Drug Rundown and, 75
policy not to assign non-OT Cramming Officers to	orlglnal Items, nulling unrun original items on list with
OTs, 431 pre-OTs; <i>see</i> pre-OTs	Suppress and Invalidate buttons, 77 OT; see Operating Thetan
PTS RD and, 91, 292	OT I, Dianetic Clear and, 252, 272
unhandled drugs on an OT, handling, 262	OT III, person run on End of Endless Int while on OT
unresolving Int problems and, 32	III, handling, 190
why auditors of lower case level aren't assigned to pre-	OT VIII,
OTs, 431	prerequisite for, 269, 273
Op Pro by Dup, Drug Rundown and, 78	there are other OT levels above VIII, 269
order(s), cross orders, handling, 409	when upper levels above VIII will probably be released, 273
debugging orders, 402	other Intentionedness, handling, 415
How to Defeat Verbal Tech Checklist and, 402	OT level(s),
if it isn't written it isn't true, 402	Dianetic Clear who hasn't truly made it will not make
illegal orders, handling, 410	it on the, 244
MUs on orders, handling, 403	grades really in prevents pre-OT difficulties on the,
organization(s), Org(d) Advanced Organizations; see Advanced Organizations	332 someone who has not made Clear will not make it on
area or individual creating problems and demanding	the, 200
solutions to them, handling, 405	there are other OT levels above VIII, 269
areas where staff aren't studying regularly are, in most	when upper levels above VIII will probably be re
cases, the bugged and nonproducing areas, 428	leased, 273
building a sauna, 439	why the person has to learn to audit himself on OT
Class VI Org (Saint Hill) services, 271	auditing, 272
courses Class IV Orgs teach, 271 cracking the back of the most resistive nonproducing	OT Level Debug and Repair, what it handles, 274 OT TR 0.
areas, 407	being able to do a faultless 2 hour OT TR 0,143
debugging a lack of products and accomplishments of	cycling through TRs, 142
an org or post, 408	out-ethics; see also ethics
definition of Class IV Orgs, 269	agreed upon out-ethics, 223
delivery; see delivery	appearing to be no case gain, out-ethics case due to
down statistic, handling, 8 executives; <i>see</i> executives	being audited past Dianetic Clear, 243 definition of in-ethics and out-ethics course, 223
handling any insufficiency of viable products coming	divorce and, 223
from an, 401	group agreement in an out-ethics course room, 223
how you get executives who will operate out-ethics,	handling, 405, 415
off-policy orgs, 224	how you get a gradually lowered ethics level, 223
policywhen an SPisdiscoveredand declared in an, 6	how you get executives who will operate out-ethics,
primary indicator of the presence of an SP in an, 8 production; <i>see</i> production	off-policy orgs, 223 marriages and, 223
production, see production public; see public	M/W/Hs and, 242
Saint Hill Organizations; see Saint Hill Organizations	O/W write-ups and, 405
services which Class IV Orgs can give, 271	student involved in some sort of out-ethics situation,
situation where someone does not organize any corner	handling, 384
of his area or work or organizations or lines, hand-	outflow; see also inflow
ling, 406	balancing inflow with outflow in twinning, 379
staff; see staff statistics; see statistics	"stuck flow" phenomenon whereby he can't outflow the subject, 378
which never markets or advertises their products, 405	out-Int; see interiorization; Interiorization Rundown
organize, organization (as an action),	out-List(s), list errors; see also wrong item
counting up the amount of wasted time simply because	auditing must be very limited if a list is out, 220
of the disorganization of a place, 402	cannot audit over anything else if Int or L & N lists
do not go for an all-organize or an all-production	are out, 334 do not try to fly ruds or word clear over out-Int or out
handling, 406 inadequate organization to get the product, handling,	lists 423
406	L4BRA for list errors, 70
irrational demands to only produce, 330, 406	roller-coaster due to, 92
lacking of a sense of, 406, 416	outnesses, reason people apparently do not see, hear,
lack of a sense of organization lies below the level	notice or handle outnesses, 329
of MUs, overts and withholds and PTSness, 330,	outofvalence, handling, 68
406 misunderstoods resulting in organize, organize, orga-	out-rudiment(s), audited with ruds out, handling, 61
nize, 330	crammed over out-ruds in the past, handling, 422
no grasp of the concept of, 416	cramming and, 421
no organization, handling, 406	Cramming Officer must not try to cram over out-ruds,
no organize and misunderstoods, 330	421
overts and withholds which prevent organizing, 330	False Data Stripping and, 374
total organize, handling, 405 total organize is an indicator of many misunderstoods	illness and, 24 mutual out-ruds, 242
in the area, 405	restimulation caused by, 24

out-tech,	overt product(s) (cont,)
M/W/Hs and, 242	subproduct can be an overt product and block final
Quickie Grades and, 332	products, 402
trying to audit or rehab in an interview is, 333	overwhelm(ed)(ing),
out-TRs, idea that one's TRs could go out overnight, 418	by auditing, handling, 62 by family connections, handling, 62
no reads on prepared lists as evidence of, 145	by life, handling, 62
rabbiting caused by, 146	drugs and, 74
overrun(s), overrunning,	engram running can easily overwhelm sick pc, 92
all grades below Grade VII are subject to, 9	low TA caused by overwhelming TRs, 149,152
Clearing Course overrun, 256	on post, handling, 62
ethics chit for overrunning a free needle, 5	O/Ws,
False Data Stripping and, 374	commands for handling O/Ws in metered Crashing
F/N and, 5, 6, 9,149,152	MU finding, 350, 388
free needle vanishing and, 6	Crashing Mis-Us and, 350, 388
having to find whole track overruns on some pcs in	False Data Stripping, Crashing Mis-U tech, O/W
rehabofgrades, 9	handling and service facsimile tech must be em
high TA and, 44	ployed where needed in checkouts, 375
hitting the purpose that was overrun, 7	handling O/Ws in metered and nonmetered Crashing
Int overrun, commonest cause of, 194 Int RD overrun, how it occurs, 79, 98,103,194	MU finding, 388 O/W write-ups, 405, 415
Int RD overrun when pc exteriorizes and auditor con-	Oxford Capacity Analysis; see OCA Test
tinues past exterior, 217	Oxford English Dictionary, The, 182, 364
life can be an, 7	Oxford English Dictionary, The, 162, 364
mechanism of overrun of life subjects, 9	
never use a new process to cure an, 10	P
policy on rehabilitations, 6	-
purpose overrun, 9	
rehabbing overrun grades, 9	Paid Completion Points for Dianetic Clear Special Inten
rehab of life situations of overrun, 7	sive, 162
tackling the highest overrun first, 7	pain pills, 164
TA going up and, 9	past life, past lives,
TRs and "overrun?", 417	Clear in last life, 243
overt(s), overt act(s); see also O/Ws; rudiments	Dianetic Clear in past life, 243, 266, 268
asking for overts or withholds during nonmetered	invalidation of, 91
Crashing MU finding, 388	locating person's last life folder, 268
audited over an overt, handling, 62	one should not invalidate having known certain people
blows caused by, 34 confessing one's overt acts is the first step toward	before, 91 pc has been audited in an earlier life, handling, 64
taking responsibility for them, 225	people who were only famous characters, 91
continuous overts; see continuous overts	running them as "imaginary," 91
Crashing MUs and, 387	using "I knew you when you were" for 2D
definition, 297	advantage, 91
helping person end cycle on the bad things he has	we discovered past lives, 275
done, 225	patch-up; see repair
justifying his overts by accepting false data, 370	pay, raising staff pay, 429
lack of a sense of organization lies below the level of	pc; see preclear
MUs, overts and withholds and PTSness, 330, 406	pc folder; see folder
misunderstood word or symbol and, 387	peace,
pc gives off another's overt in Confessional, handling,	antagonistic terminal seeking to make peace with the
247	PTS pc, 276
pc gives three or four overts at once in Confessional,	what productive peace is,14
handling, 247 person who has overts and withholds on a subject	penalty, penaltles, auditors who miss withholds, penalty, 242
cannot perform in that area, 311	C/Sing for a level for which he has not been trained,
power to forgive and, 225, 227	penalties for, 304
prone to accepting false data stems from, 370	declaring a Dianetic Clear "achieved in other prac
stem from Mis-Us, 350	tices," penalty for, 328
still stuck in the shame, blame and regret of the un-	disciplining them for going past Mis-Us, 356
confessed overt or withhold, handling, 227	verbal tech penalties, 318
thought of one overt, but told a different overt, 227	penicillin,
why he began to commit overts, 311	antibiotics, administering of, 156
overt product(s),	bloodl eveling time, 157
Crashing Mis-Us and, 351	is growing less effective, 160
definition, 405	oral penicillin, workability of, 160
handling, 414	oral vs, injections, 160
has no exchange value, 404	procaine penicillin, 160
looking for overt products, 405	usually no good for virus infections, 160
remedy of, 405 resources wasted by, 405	perception, difficulties, 329
sector in which you most frequently get them, 330	misunderstoods can act as perception shut-offs, 329
zzzzz m wmen jeu mest frequently get them, 550	and of the detail and the perception share offs, 329

permissiveness, disease of, 378	potential trouble source(s), PTS(es)(ness); see also PTS
persistent F/N,	Rundown; roller-coaster; Search and Discovery;
effect of auditing over a, 280 grades must not be delivered over a, 332	Suppressed Person Rundown accidents and, 415
leaving pc off auditing until persistent F/N dies down,	antagonistic terminal handled with Suppressed Per 277
son RD, 276	antagonistic terminal handred with Suppressed Fer 277
on a prepared list, handling, 71	auditing or training must not be continued over an
persisting, how to get any unwanted persisting thing to	unhandled PTS situation, 290
vanish, 228	Can We Ever Be Friends? used in handling PTS situa
personnel; see staff	tions, 291
Peru, Bolivar and, 14	chronically ill person is always PTS, 124
penersions, technical, 303	coaching him along to see how he himself actually
pesticides, 164,165,178 philosophical Secretic thesis antithesis synthesis philosophical	precipitated the PTS condition, 291 Clay Table De-PTSing; see Clay Table De-PTSing
philosophical, Socratic thesis-antithesis-synthesis philosophical equation, 369	C/S-1; see PTS C/S-1
physical Illness; see illness	definition, 90, 299
physical universe,	down statistic caused by SP or PTS situation, 8
a life form is a combination of life itself and the, 166	educating the PTS, 293
handling disassociation between the definition and	flying ruds and overts Triple or Quad Flow on the
the, 412	antagonistic terminal, 292
picture(s); see also incident	gains vs, 90
drugs turning on whole track pictures, 74	good roads, good weather approach to the antagonistic
evaluating for pc by asking what his abilities are in relation to his mental image pictures, 338	terminal, 290 handle or disconnect, 290
stuck picture; see stuck picture	handling PTSness, first thing you must do, 293
pinch test, procedure, 316	handling PTSness, outline of, 290
planet; see Earth	handling PTSness, references, 291
plant, 256	handling PTSness, three stages of, 90
players fighting amongst themselves just to have a game,	handling the SP person or group and its relationship
19	in the real universe to the pc, 91
pneumonla, cycle of action of, 159	having known the person before this life, 91
polson(s), toxin, toxic; see also drugs	how pc goes the effect of the antagonistic terminal, 276
calcium and toxic substances, 174 flushing poisons and chemical substances out of the	interview; <i>see PTS</i> interview interview by the Ethics Officer as a PTS handling, 90
body, 167	issues to be read by the PTS student or pc, 295
intake of chemical poisons, 164	lack of a sense of organization lies below the level of
nutritional deficiencies created by toxins and drugs,	MUs, overts and withholds and PTSness, 330, 406
171	manifesting PTSness and illnesses due to being audited
remaining in the body for years, 165	past Dianetic Clear, 243
restimulation caused by toxic substances, 166	only PTS situation that is serious and lasting and can
policy; see also Hubbard Communications Office Policy	cause a roller-coaster, 91
Letter	pc connected to someone hostile or antagonistic to
auditor assignment policies, 431	Scientology, handling, 63
Cramming assignment policies, 431 political,	person PTS and dramatizing creating problems during Crashing MU finding, 390
how to bring about a great political reform or improve	person who roller-coasters is always PTS, 124
a failing country, 12	processing or study under the duress of suppression
workable formula used "instinctively" by most suc-	will not produce results, 290
cessful practical political leaders, 12	program to handle the situation is given to the PTS
polyunsaturated oil, 169	person, 291
post(s),	PTS C/S-1 must be done before any sort of PTS inter
debugging a lack of products and accomplishments of	view, 294
an org or post, 408	putting him at cause over the situation, 290, 296 references, 291, 293, 296
having difficulty in an area or on a post, suspect false data, 368	rest, quiet and a safe environment fot the PTS Type
not organizing any corner of his area or work due to	Three, 292
misunderstood words, 330	roller-coaster and, 90, 91,124
pc overwhelmed on post, handling, 62	roller-coaster caused by, 90
posting known criminals or incompetents to training	rulesof, 124
posts, 303	rundown; see PTS Rundown
postulate(s),	temporarily or momentarily PTS, 290
Clear's postulates read as a surge, 257 definition, 297	What Is Scientology? book sent to antagonistic per
mean reputation pcs keep right on being mean until	son, 291 power(s),
they get the postulate off, 267	abandoning power utterly is dangerous indeed, 20
time is basically a postulate or consideration, 230	auditing, power of, 244
'pot,' carbon vs, wire wound, 323	delegating power, 15,18, 20
potassium,	don't ever feel weaker because you work for some
depletion of, 168,180	body stronger, 20
Purification Rundown and, 168	failures to remain a power's power, reason for, 20
"salt substitute," 168	forgive, power to, 225, 227
potatoes, Vitamin C and, 171	how real powers are developed, 20

power(s) (cont,)	preclear(s) (cont,)
how to live in the shadow or employ of a power, 20	leaving pc off auditing until persistent F/N dies down,
how to move off a point of power, 20	277
if you have power use it or delegate it, 20	letting pc have his win, 277
one cannot hold power and not use it, 15	literal rather than literate, 425
push power in the direction of anyone on whose power	low OCA due to unacknowledged state of Dianetic
you depend, 20	Clear, 256
seven things about power, 19	mean reputation, 267
Power Process(es)(ing); see also Super Power	not continuing up the Bridge on his grades, 166
alternate step to Power specially designed for Dianetic	not making it in auditing, check for drug or alcohol
Clears, 252	history, 75
Dianetic Clears are not run on, 252	originates he has achieved Dianetic Clear, handling,
is for those who didn't go Dianetic Clear, 252, 267, 271	
Super Power vs, 267	OTs are easier and faster to handle than non-OTs, 432
practical,	"overrepaired" pcs, usual cause of, 255
ask for instances of practical usage from the person	people who don't study, 428
you found a Crashing Mis-U on, 352	preparing the majority of pcs for making optimum
mandatory twinning on all practical courses, 377	case gain, 164
twinning on practical courses, 378	pretending pc, handling, 68
twinning on practical sections of courses, 379	receiving gains or benefits from being ill or disabled,
practices, exercises,	handling, 63
declaring a Dianetic Clear "achieved in other prac-	running reading items, flows and questions is the only
tices," penalty for, 328	way to make a pc better, 253
earlier practices, handling, 66	set-ups and C/S 53, 264
handling pc currently doing exercises, 66	shallow running pc on Int RD, 213
handling pc doing some exercise between sessions, 67	stuck on the stuck flow of time, 212
pc has taken part in earlier electronic practices, hand-	uneducated pcs and C/S Series 53 Long Form, 220
ling, 67	uneducated pcs require flawless topnotch auditors, 101
pc has taken part in earlier exercises, handling, 66	what is wrong with the pc is not known to the pc, I
pc has taken part in earlier scientific practices, hand-	when a pc is cogniting, look at the meter not the pc, 7
ling, 67	who can't move back on the time track more than
pc has taken part in earlier spiritual practices, hand-	minutes, 212
ling, 67	who does not require a C/S 53 to F/Ning list, 264
pc has taken part in earlier thought practices, hand-	who goes Ext in auditing being made to do the Hub
ling, 67	bard New Era Dianetics Course before further
C ,	
practitioner, why the individual practitioner breaks down, 7	auditing, 101
OOWII. /	
·	why you only run what the meter says, 1
preassessment,	Pre-Havingness Scale (Prehav Scale),
preassessment, do not run preassessment or AESPs on Int, 104, 199	Pre-Havingness Scale (Prehav Scale), assessment procedure, 2
preassessment, do not run preassessment or AESPs on Int, 104, 199 Drug Rundown preassessment procedure, 76	Pre-Havingness Scale (Prehav Scale), assessment procedure, 2 is a picture of reactive thought, 1
preassessment, do not run preassessment or AESPs on Int, 104, 199 Drug Rundown preassessment procedure, 76 prior assessment and, 22	Pre-Havingness Scale (Prehav Scale), assessment procedure, 2 is a picture of reactive thought, 1 why it is in the order it is in, 1
preassessment, do not run preassessment or AESPs on Int, 104, 199 Drug Rundown preassessment procedure, 76 prior assessment and, 22 preclear(s); see also case; individual; thetan	Pre-Havingness Scale (Prehav Scale), assessment procedure, 2 is a picture of reactive thought, 1 why it is in the order it is in, 1 pre-OT(s),
preassessment, do not run preassessment or AESPs on Int, 104, 199 Drug Rundown preassessment procedure, 76 prior assessment and, 22 preclear(s); see also case; individual; thetan accept thepc's data during dating, 231	Pre-Havingness Scale (Prehav Scale), assessment procedure, 2 is a picture of reactive thought, 1 why it is in the order it is in, 1 pre-OT(s), grades really in prevents pre-OT difficulties on OT
preassessment, do not run preassessment or AESPs on Int, 104, 199 Drug Rundown preassessment procedure, 76 prior assessment and, 22 preclear(s); see also case; individual; thetan accept thepe's data during dating, 231 asking pc not to say a word throughout the assess-	Pre-Havingness Scale (Prehav Scale), assessment procedure, 2 is a picture of reactive thought, 1 why it is in the order it is in, 1 pre-OT(s), grades really in prevents pre-OT difficulties on OT levels, 332
preassessment, do not run preassessment or AESPs on Int, 104, 199 Drug Rundown preassessment procedure, 76 prior assessment and, 22 preclear(s); see also case; individual; thetan accept thepc's data during dating, 231 asking pc not to say a word throughout the assessment, 2	Pre-Havingness Scale (Prehav Scale), assessment procedure, 2 is a picture of reactive thought, 1 why it is in the order it is in, 1 pre-OT(s), grades really in prevents pre-OT difficulties on OT
preassessment, do not run preassessment or AESPs on Int, 104, 199 Drug Rundown preassessment procedure, 76 prior assessment and, 22 preclear(s); see also case; individual; thetan accept thepe's data during dating, 231 asking pc not to say a word throughout the assess-	Pre-Havingness Scale (Prehav Scale), assessment procedure, 2 is a picture of reactive thought, 1 why it is in the order it is in, 1 pre-OT(s), grades really in prevents pre-OT difficulties on OT levels, 332
preassessment, do not run preassessment or AESPs on Int, 104, 199 Drug Rundown preassessment procedure, 76 prior assessment and, 22 preclear(s); see also case; individual; thetan accept thepc's data during dating, 231 asking pc not to say a word throughout the assessment, 2	Pre-Havingness Scale (Prehav Scale), assessment procedure, 2 is a picture of reactive thought, 1 why it is in the order it is in, 1 pre-OT(s), grades really in prevents pre-OT difficulties on OT levels, 332 why auditors of lower case level aren't assigned to, 431
preassessment, do not run preassessment or AESPs on Int, 104, 199 Drug Rundown preassessment procedure, 76 prior assessment and, 22 preclear(s); see also case; individual; thetan accept thepe's data during dating, 231 asking pc not to say a word throughout the assessment, 2 attested to Dianetic Clear but hasn't made it, hand-	Pre-Havingness Scale (Prehav Scale), assessment procedure, 2 is a picture of reactive thought, 1 why it is in the order it is in, 1 pre-OT(s), grades really in prevents pre-OT difficulties on OT levels, 332 why auditors of lower case level aren't assigned to, 431 Prepared Assessment Form, what it handles, 267
preassessment, do not run preassessment or AESPs on Int, 104, 199 Drug Rundown preassessment procedure, 76 prior assessment and, 22 preclear(s); see also case; individual; thetan accept thepe's data during dating, 231 asking pc not to say a word throughout the assessment, 2 attested to Dianetic Clear but hasn't made it, handling, 257 audited in an earlier life, handling, 64	Pre-Havingness Scale (Prehav Scale), assessment procedure, 2 is a picture of reactive thought, 1 why it is in the order it is in, 1 pre-OT(s), grades really in prevents pre-OT difficulties on OT levels, 332 why auditors of lower case level aren't assigned to, 431 Prepared Assessment Form, what it handles, 267 prepared List(s); see also various prepared lists by name
preassessment, do not run preassessment or AESPs on Int, 104, 199 Drug Rundown preassessment procedure, 76 prior assessment and, 22 preclear(s); see also case; individual; thetan accept thepe's data during dating, 231 asking pc not to say a word throughout the assessment, 2 attested to Dianetic Clear but hasn't made it, handling, 257 audited in an earlier life, handling, 64 auditor has more control over pe's reactive mind than	Pre-Havingness Scale (Prehav Scale), assessment procedure, 2 is a picture of reactive thought, 1 why it is in the order it is in, 1 pre-OT(s), grades really in prevents pre-OT difficulties on OT levels, 332 why auditors of lower case level aren't assigned to, 431 Prepared Assessment Form, what it handles, 267 prepared List(s); see also various prepared lists by name any item that would cause an F/N to "check" will be hot, 254
preassessment, do not run preassessment or AESPs on Int, 104, 199 Drug Rundown preassessment procedure, 76 prior assessment and, 22 preclear(s); see also case; individual; thetan accept thepe's data during dating, 231 asking pc not to say a word throughout the assessment, 2 attested to Dianetic Clear but hasn't made it, handling, 257 audited in an earlier life, handling, 64 auditor has more control over pe's reactive mind than the pc, 2	Pre-Havingness Scale (Prehav Scale), assessment procedure, 2 is a picture of reactive thought, 1 why it is in the order it is in, 1 pre-OT(s), grades really in prevents pre-OT difficulties on OT levels, 332 why auditors of lower case level aren't assigned to, 431 Prepared Assessment Form, what it handles, 267 prepared List(s); see also various prepared lists by name any item that would cause an F/N to "check" will be hot, 254 assessment sheets must be placed in pc folder, 391
preassessment, do not run preassessment or AESPs on Int, 104, 199 Drug Rundown preassessment procedure, 76 prior assessment and, 22 preclear(s); see also case; individual; thetan accept thepe's data during dating, 231 asking pc not to say a word throughout the assessment, 2 attested to Dianetic Clear but hasn't made it, handling, 257 audited in an earlier life, handling, 64 auditor has more control over pe's reactive mind than the pc, 2 auditor-pc assignment policies, 431	Pre-Havingness Scale (Prehav Scale), assessment procedure, 2 is a picture of reactive thought, 1 why it is in the order it is in, 1 pre-OT(s), grades really in prevents pre-OT difficulties on OT levels, 332 why auditors of lower case level aren't assigned to, 431 Prepared Assessment Form, what it handles, 267 prepared List(s); see also various prepared lists by name any item that would cause an F/N to "check" will be hot, 254 assessment sheets must be placed in pc folder, 391 Auditing by List procedure, 70
preassessment, do not run preassessment or AESPs on Int, 104, 199 Drug Rundown preassessment procedure, 76 prior assessment and, 22 preclear(s); see also case; individual; thetan accept thepe's data during dating, 231 asking pc not to say a word throughout the assessment, 2 attested to Dianetic Clear but hasn't made it, handling, 257 audited in an earlier life, handling, 64 auditor has more control over pe's reactive mind than the pc, 2 auditor-pc assignment policies, 431 being someone else, handling, 68	Pre-Havingness Scale (Prehav Scale), assessment procedure, 2 is a picture of reactive thought, 1 why it is in the order it is in, 1 pre-OT(s), grades really in prevents pre-OT difficulties on OT levels, 332 why auditors of lower case level aren't assigned to, 431 Prepared Assessment Form, what it handles, 267 prepared List(s); see also various prepared lists by name any item that would cause an F/N to "check" will be hot, 254 assessment sheets must be placed in pc folder, 391 Auditing by List procedure, 70 auditor back-off or protest on F/Ning a list, cause of,
preassessment, do not run preassessment or AESPs on Int, 104, 199 Drug Rundown preassessment procedure, 76 prior assessment and, 22 preclear(s); see also case; individual; thetan accept thepe's data during dating, 231 asking pc not to say a word throughout the assessment, 2 attested to Dianetic Clear but hasn't made it, handling, 257 audited in an earlier life, handling, 64 auditor has more control over pe's reactive mind than the pc, 2 auditor-pc assignment policies, 431 being someone else, handling, 68 blown pcs, handling with C/S 53, 220	Pre-Havingness Scale (Prehav Scale), assessment procedure, 2 is a picture of reactive thought, 1 why it is in the order it is in, 1 pre-OT(s), grades really in prevents pre-OT difficulties on OT levels, 332 why auditors of lower case level aren't assigned to, 431 Prepared Assessment Form, what it handles, 267 prepared List(s); see also various prepared lists by name any item that would cause an F/N to "check" will be hot, 254 assessment sheets must be placed in pc folder, 391 Auditing by List procedure, 70 auditor back-off or protest on F/Ning a list, cause of, 146
preassessment, do not run preassessment or AESPs on Int, 104, 199 Drug Rundown preassessment procedure, 76 prior assessment and, 22 preclear(s); see also case; individual; thetan accept thepe's data during dating, 231 asking pc not to say a word throughout the assessment, 2 attested to Dianetic Clear but hasn't made it, handling, 257 audited in an earlier life, handling, 64 auditor has more control over pe's reactive mind than the pc, 2 auditor-pc assignment policies, 431 being someone else, handling, 68 blown pcs, handling with C/S 53, 220 body; see body	Pre-Havingness Scale (Prehav Scale), assessment procedure, 2 is a picture of reactive thought, 1 why it is in the order it is in, 1 pre-OT(s), grades really in prevents pre-OT difficulties on OT levels, 332 why auditors of lower case level aren't assigned to, 431 Prepared Assessment Form, what it handles, 267 prepared List(s); see also various prepared lists by name any item that would cause an F/N to "check" will be hot, 254 assessment sheets must be placed in pc folder, 391 Auditing by List procedure, 70 auditor back-off or protest on F/Ning a list, cause of, 146 auditor indicates when he has finished with the, 72
preassessment, do not run preassessment or AESPs on Int, 104, 199 Drug Rundown preassessment procedure, 76 prior assessment and, 22 preclear(s); see also case; individual; thetan accept thepe's data during dating, 231 asking pc not to say a word throughout the assessment, 2 attested to Dianetic Clear but hasn't made it, handling, 257 audited in an earlier life, handling, 64 auditor has more control over pe's reactive mind than the pc, 2 auditor-pc assignment policies, 431 being someone else, handling, 68 blown pcs, handling with C/S 53, 220 body; see body consistently not making the expected gains from his	Pre-Havingness Scale (Prehav Scale), assessment procedure, 2 is a picture of reactive thought, 1 why it is in the order it is in, 1 pre-OT(s), grades really in prevents pre-OT difficulties on OT levels, 332 why auditors of lower case level aren't assigned to, 431 Prepared Assessment Form, what it handles, 267 prepared List(s); see also various prepared lists by name any item that would cause an F/N to "check" will be hot, 254 assessment sheets must be placed in pc folder, 391 Auditing by List procedure, 70 auditor back-off or protest on F/Ning a list, cause of, 146 auditor indicates when he has finished with the, 72 Bls present on the subject of repair or prepared lists,
preassessment, do not run preassessment or AESPs on Int, 104, 199 Drug Rundown preassessment procedure, 76 prior assessment and, 22 preclear(s); see also case; individual; thetan accept thepe's data during dating, 231 asking pc not to say a word throughout the assessment, 2 attested to Dianetic Clear but hasn't made it, handling, 257 audited in an earlier life, handling, 64 auditor has more control over pe's reactive mind than the pc, 2 auditor-pc assignment policies, 431 being someone else, handling, 68 blown pcs, handling with C/S 53, 220 body; see body consistently not making the expected gains from his processing, 166	Pre-Havingness Scale (Prehav Scale), assessment procedure, 2 is a picture of reactive thought, 1 why it is in the order it is in, 1 pre-OT(s), grades really in prevents pre-OT difficulties on OT levels, 332 why auditors of lower case level aren't assigned to, 431 Prepared Assessment Form, what it handles, 267 prepared List(s); see also various prepared lists by name any item that would cause an F/N to "check" will be hot, 254 assessment sheets must be placed in pc folder, 391 Auditing by List procedure, 70 auditor back-off or protest on F/Ning a list, cause of, 146 auditor indicates when he has finished with the, 72 Bls present on the subject of repair or prepared lists, handling, 214
preassessment, do not run preassessment or AESPs on Int, 104, 199 Drug Rundown preassessment procedure, 76 prior assessment and, 22 preclear(s); see also case; individual; thetan accept thepe's data during dating, 231 asking pc not to say a word throughout the assessment, 2 attested to Dianetic Clear but hasn't made it, handling, 257 audited in an earlier life, handling, 64 auditor has more control over pe's reactive mind than the pc, 2 auditor-pc assignment policies, 431 being someone else, handling, 68 blown pcs, handling with C/S 53, 220 body; see body consistently not making the expected gains from his processing, 166 Dianetic pc who has had drug handling omitted, hand-	Pre-Havingness Scale (Prehav Scale), assessment procedure, 2 is a picture of reactive thought, 1 why it is in the order it is in, 1 pre-OT(s), grades really in prevents pre-OT difficulties on OT levels, 332 why auditors of lower case level aren't assigned to, 431 Prepared Assessment Form, what it handles, 267 prepared List(s); see also various prepared lists by name any item that would cause an F/N to "check" will be hot, 254 assessment sheets must be placed in pc folder, 391 Auditing by List procedure, 70 auditor back-off or protest on F/Ning a list, cause of, 146 auditor indicates when he has finished with the, 72 Bls present on the subject of repair or prepared lists, handling, 214 BPC on improperly done or unnecessary prepared lists
preassessment, do not run preassessment or AESPs on Int, 104, 199 Drug Rundown preassessment procedure, 76 prior assessment and, 22 preclear(s); see also case; individual; thetan accept thepe's data during dating, 231 asking pc not to say a word throughout the assessment, 2 attested to Dianetic Clear but hasn't made it, handling, 257 audited in an earlier life, handling, 64 auditor has more control over pe's reactive mind than the pc, 2 auditor-pc assignment policies, 431 being someone else, handling, 68 blown pcs, handling with C/S 53, 220 body; see body consistently not making the expected gains from his processing, 166 Dianetic pc who has had drug handling omitted, handling, 75	Pre-Havingness Scale (Prehav Scale), assessment procedure, 2 is a picture of reactive thought, 1 why it is in the order it is in, 1 pre-OT(s), grades really in prevents pre-OT difficulties on OT levels, 332 why auditors of lower case level aren't assigned to, 431 Prepared Assessment Form, what it handles, 267 prepared List(s); see also various prepared lists by name any item that would cause an F/N to "check" will be hot, 254 assessment sheets must be placed in pc folder, 391 Auditing by List procedure, 70 auditor back-off or protest on F/Ning a list, cause of, 146 auditor indicates when he has finished with the, 72 Bls present on the subject of repair or prepared lists, handling, 214 BPC on improperly done or unnecessary prepared lists or repair actions, handling, 214
preassessment, do not run preassessment or AESPs on Int, 104, 199 Drug Rundown preassessment procedure, 76 prior assessment and, 22 preclear(s); see also case; individual; thetan accept thepe's data during dating, 231 asking pc not to say a word throughout the assessment, 2 attested to Dianetic Clear but hasn't made it, handling, 257 audited in an earlier life, handling, 64 auditor has more control over pe's reactive mind than the pc, 2 auditor-pc assignment policies, 431 being someone else, handling, 68 blown pcs, handling with C/S 53, 220 body; see body consistently not making the expected gains from his processing, 166 Dianetic pc who has had drug handling omitted, handling, 75 difficult looking pc because of wrong sensitivity set-	Pre-Havingness Scale (Prehav Scale), assessment procedure, 2 is a picture of reactive thought, 1 why it is in the order it is in, 1 pre-OT(s), grades really in prevents pre-OT difficulties on OT levels, 332 why auditors of lower case level aren't assigned to, 431 Prepared Assessment Form, what it handles, 267 prepared List(s); see also various prepared lists by name any item that would cause an F/N to "check" will be hot, 254 assessment sheets must be placed in pc folder, 391 Auditing by List procedure, 70 auditor back-off or protest on F/Ning a list, cause of, 146 auditor indicates when he has finished with the, 72 Bls present on the subject of repair or prepared lists, handling, 214 BPC on improperly done or unnecessary prepared lists or repair actions, handling, 214 calling the list complete when pc has a big win, 71
preassessment, do not run preassessment or AESPs on Int, 104, 199 Drug Rundown preassessment procedure, 76 prior assessment and, 22 preclear(s); see also case; individual; thetan accept thepe's data during dating, 231 asking pc not to say a word throughout the assessment, 2 attested to Dianetic Clear but hasn't made it, handling, 257 audited in an earlier life, handling, 64 auditor has more control over pe's reactive mind than the pc, 2 auditor-pc assignment policies, 431 being someone else, handling, 68 blown pcs, handling with C/S 53, 220 body; see body consistently not making the expected gains from his processing, 166 Dianetic pc who has had drug handling omitted, handling, 75 difficult looking pc because of wrong sensitivity set- tings, 155	Pre-Havingness Scale (Prehav Scale), assessment procedure, 2 is a picture of reactive thought, 1 why it is in the order it is in, 1 pre-OT(s), grades really in prevents pre-OT difficulties on OT levels, 332 why auditors of lower case level aren't assigned to, 431 Prepared Assessment Form, what it handles, 267 prepared List(s); see also various prepared lists by name any item that would cause an F/N to "check" will be hot, 254 assessment sheets must be placed in pc folder, 391 Auditing by List procedure, 70 auditor back-off or protest on F/Ning a list, cause of, 146 auditor indicates when he has finished with the, 72 Bls present on the subject of repair or prepared lists, handling, 214 BPC on improperly done or unnecessary prepared lists or repair actions, handling, 214 calling the list complete when pc has a big win, 71 call questions without looking at the pc, 70
preassessment, do not run preassessment or AESPs on Int, 104, 199 Drug Rundown preassessment procedure, 76 prior assessment and, 22 preclear(s); see also case; individual; thetan accept thepe's data during dating, 231 asking pc not to say a word throughout the assessment, 2 attested to Dianetic Clear but hasn't made it, handling, 257 audited in an earlier life, handling, 64 auditor has more control over pe's reactive mind than the pc, 2 auditor-pc assignment policies, 431 being someone else, handling, 68 blown pcs, handling with C/S 53, 220 body; see body consistently not making the expected gains from his processing, 166 Dianetic pc who has had drug handling omitted, handling, 75 difficult looking pc because of wrong sensitivity settings, 155 dislikes talking to an auditor, handling, 61	Pre-Havingness Scale (Prehav Scale), assessment procedure, 2 is a picture of reactive thought, 1 why it is in the order it is in, 1 pre-OT(s), grades really in prevents pre-OT difficulties on OT levels, 332 why auditors of lower case level aren't assigned to, 431 Prepared Assessment Form, what it handles, 267 prepared List(s); see also various prepared lists by name any item that would cause an F/N to "check" will be hot, 254 assessment sheets must be placed in pc folder, 391 Auditing by List procedure, 70 auditor back-off or protest on F/Ning a list, cause of, 146 auditor indicates when he has finished with the, 72 Bls present on the subject of repair or prepared lists, handling, 214 BPC on improperly done or unnecessary prepared lists or repair actions, handling, 214 calling the list complete when pc has a big win, 71 call questions without looking at the pc, 70 correction lists Cramming Officer must get checked
preassessment, do not run preassessment or AESPs on Int, 104, 199 Drug Rundown preassessment procedure, 76 prior assessment and, 22 preclear(s); see also case; individual; thetan accept thepe's data during dating, 231 asking pc not to say a word throughout the assessment, 2 attested to Dianetic Clear but hasn't made it, handling, 257 audited in an earlier life, handling, 64 auditor has more control over pe's reactive mind than the pc, 2 auditor-pc assignment policies, 431 being someone else, handling, 68 blown pcs, handling with C/S 53, 220 body; see body consistently not making the expected gains from his processing, 166 Dianetic pc who has had drug handling omitted, handling, 75 difficult looking pc because of wrong sensitivity settings, 155 dislikes talking to an auditor, handling, 61 doesn't want auditing, handling, 61	Pre-Havingness Scale (Prehav Scale), assessment procedure, 2 is a picture of reactive thought, 1 why it is in the order it is in, 1 pre-OT(s), grades really in prevents pre-OT difficulties on OT levels, 332 why auditors of lower case level aren't assigned to, 431 Prepared Assessment Form, what it handles, 267 prepared List(s); see also various prepared lists by name any item that would cause an F/N to "check" will be hot, 254 assessment sheets must be placed in pc folder, 391 Auditing by List procedure, 70 auditor back-off or protest on F/Ning a list, cause of, 146 auditor indicates when he has finished with the, 72 Bls present on the subject of repair or prepared lists, handling, 214 BPC on improperly done or unnecessary prepared lists or repair actions, handling, 214 calling the list complete when pc has a big win, 71 call questions without looking at the pc, 70 correction lists Cramming Officer must get checked out on use of, 422
preassessment, do not run preassessment or AESPs on Int, 104, 199 Drug Rundown preassessment procedure, 76 prior assessment and, 22 preclear(s); see also case; individual; thetan accept thepe's data during dating, 231 asking pc not to say a word throughout the assessment, 2 attested to Dianetic Clear but hasn't made it, handling, 257 audited in an earlier life, handling, 64 auditor has more control over pe's reactive mind than the pc, 2 auditor-pc assignment policies, 431 being someone else, handling, 68 blown pcs, handling with C/S 53, 220 body; see body consistently not making the expected gains from his processing, 166 Dianetic pc who has had drug handling omitted, handling, 75 difficult looking pc because of wrong sensitivity settings, 155 dislikes talking to an auditor, handling, 61 doesn't want auditing, handling, 61 ethics trouble due to unacknowledged state of Dia-	Pre-Havingness Scale (Prehav Scale), assessment procedure, 2 is a picture of reactive thought, 1 why it is in the order it is in, 1 pre-OT(s), grades really in prevents pre-OT difficulties on OT levels, 332 why auditors of lower case level aren't assigned to, 431 Prepared Assessment Form, what it handles, 267 prepared List(s); see also various prepared lists by name any item that would cause an F/N to "check" will be hot, 254 assessment sheets must be placed in pc folder, 391 Auditing by List procedure, 70 auditor back-off or protest on F/Ning a list, cause of, 146 auditor indicates when he has finished with the, 72 Bls present on the subject of repair or prepared lists, handling, 214 BPC on improperly done or unnecessary prepared lists or repair actions, handling, 214 calling the list complete when pc has a big win, 71 call questions without looking at the pc, 70 correction lists Cramming Officer must get checked out on use of, 422 Crashing Mis-U RepairList, form, 357
preassessment, do not run preassessment or AESPs on Int, 104, 199 Drug Rundown preassessment procedure, 76 prior assessment and, 22 preclear(s); see also case; individual; thetan accept thepc's data during dating, 231 asking pc not to say a word throughout the assessment, 2 attested to Dianetic Clear but hasn't made it, handling, 257 audited in an earlier life, handling, 64 auditor has more control over pc's reactive mind than the pc, 2 auditor-pc assignment policies, 431 being someone else, handling, 68 blown pcs, handling with C/S 53, 220 body; see body consistently not making the expected gains from his processing, 166 Dianetic pc who has had drug handling omitted, handling, 75 difficult looking pc because of wrong sensitivity settings, 155 dislikes talking to an auditor, handling, 61 doesn't want auditing, handling, 61 ethics trouble due to unacknowledged state of Dianetic Clear, 256	Pre-Havingness Scale (Prehav Scale), assessment procedure, 2 is a picture of reactive thought, 1 why it is in the order it is in, 1 pre-OT(s), grades really in prevents pre-OT difficulties on OT levels, 332 why auditors of lower case level aren't assigned to, 431 Prepared Assessment Form, what it handles, 267 prepared List(s); see also various prepared lists by name any item that would cause an F/N to "check" will be hot, 254 assessment sheets must be placed in pc folder, 391 Auditing by List procedure, 70 auditor back-off or protest on F/Ning a list, cause of, 146 auditor indicates when he has finished with the, 72 Bls present on the subject of repair or prepared lists, handling, 214 BPC on improperly done or unnecessary prepared lists or repair actions, handling, 214 calling the list complete when pc has a big win, 71 call questions without looking at the pc, 70 correction lists Cramming Officer must get checked out on use of, 422 Crashing Mis-U RepairList, form, 357 C/S Series 53RL LF, form, 150
preassessment, do not run preassessment or AESPs on Int, 104, 199 Drug Rundown preassessment procedure, 76 prior assessment and, 22 preclear(s); see also case; individual; thetan accept thepe's data during dating, 231 asking pc not to say a word throughout the assessment, 2 attested to Dianetic Clear but hasn't made it, handling, 257 audited in an earlier life, handling, 64 auditor has more control over pe's reactive mind than the pc, 2 auditor-pc assignment policies, 431 being someone else, handling, 68 blown pcs, handling with C/S 53, 220 body; see body consistently not making the expected gains from his processing, 166 Dianetic pc who has had drug handling omitted, handling, 75 difficult looking pc because of wrong sensitivity settings, 155 dislikes talking to an auditor, handling, 61 doesn't want auditing, handling, 61 ethics trouble due to unacknowledged state of Dianetic Clear, 256 folder; see folder	Pre-Havingness Scale (Prehav Scale), assessment procedure, 2 is a picture of reactive thought, 1 why it is in the order it is in, 1 pre-OT(s), grades really in prevents pre-OT difficulties on OT levels, 332 why auditors of lower case level aren't assigned to, 431 Prepared Assessment Form, what it handles, 267 prepared List(s); see also various prepared lists by name any item that would cause an F/N to "check" will be hot, 254 assessment sheets must be placed in pc folder, 391 Auditing by List procedure, 70 auditor back-off or protest on F/Ning a list, cause of, 146 auditor indicates when he has finished with the, 72 Bls present on the subject of repair or prepared lists, handling, 214 BPC on improperly done or unnecessary prepared lists or repair actions, handling, 214 calling the list complete when pc has a big win, 71 call questions without looking at the pc, 70 correction lists Cramming Officer must get checked out on use of, 422 Crashing Mis-U RepairList, form, 357 C/S Series 53RL LF, form, 150 C/S Series 53RL SF, form, 147
preassessment, do not run preassessment or AESPs on Int, 104, 199 Drug Rundown preassessment procedure, 76 prior assessment and, 22 preclear(s); see also case; individual; thetan accept thepe's data during dating, 231 asking pc not to say a word throughout the assessment, 2 attested to Dianetic Clear but hasn't made it, handling, 257 audited in an earlier life, handling, 64 auditor has more control over pe's reactive mind than the pc, 2 auditor-pc assignment policies, 431 being someone else, handling, 68 blown pcs, handling with C/S 53, 220 body; see body consistently not making the expected gains from his processing, 166 Dianetic pc who has had drug handling omitted, handling, 75 difficult looking pc because of wrong sensitivity settings, 155 dislikes talking to an auditor, handling, 61 doesn't want auditing, handling, 61 ethics trouble due to unacknowledged state of Dianetic Clear, 256 folder; see folder former therapy, handling, 65	Pre-Havingness Scale (Prehav Scale), assessment procedure, 2 is a picture of reactive thought, 1 why it is in the order it is in, 1 pre-OT(s), grades really in prevents pre-OT difficulties on OT levels, 332 why auditors of lower case level aren't assigned to, 431 Prepared Assessment Form, what it handles, 267 prepared List(s); see also various prepared lists by name any item that would cause an F/N to "check" will be hot, 254 assessment sheets must be placed in pc folder, 391 Auditing by List procedure, 70 auditor back-off or protest on F/Ning a list, cause of, 146 auditor indicates when he has finished with the, 72 Bls present on the subject of repair or prepared lists, handling, 214 BPC on improperly done or unnecessary prepared lists or repair actions, handling, 214 calling the list complete when pc has a big win, 71 call questions without looking at the pc, 70 correction lists Cramming Officer must get checked out on use of, 422 Crashing Mis-U RepairList, form, 357 C/S Series 53RL LF, form, 150 C/S Series 53RL SF, form, 147 Debug Tech Checklist, form, 408
preassessment, do not run preassessment or AESPs on Int, 104, 199 Drug Rundown preassessment procedure, 76 prior assessment and, 22 preclear(s); see also case; individual; thetan accept thepe's data during dating, 231 asking pc not to say a word throughout the assessment, 2 attested to Dianetic Clear but hasn't made it, handling, 257 audited in an earlier life, handling, 64 auditor has more control over pe's reactive mind than the pc, 2 auditor-pc assignment policies, 431 being someone else, handling, 68 blown pcs, handling with C/S 53, 220 body; see body consistently not making the expected gains from his processing, 166 Dianetic pc who has had drug handling omitted, handling, 75 difficult looking pc because of wrong sensitivity settings, 155 dislikes talking to an auditor, handling, 61 doesn't want auditing, handling, 61 ethics trouble due to unacknowledged state of Dianetic Clear, 256 folder; see folder former therapy, handling, 65 free needles, how to get them on a pc, 9	Pre-Havingness Scale (Prehav Scale), assessment procedure, 2 is a picture of reactive thought, 1 why it is in the order it is in, 1 pre-OT(s), grades really in prevents pre-OT difficulties on OT levels, 332 why auditors of lower case level aren't assigned to, 431 Prepared Assessment Form, what it handles, 267 prepared List(s); see also various prepared lists by name any item that would cause an F/N to "check" will be hot, 254 assessment sheets must be placed in pc folder, 391 Auditing by List procedure, 70 auditor back-off or protest on F/Ning a list, cause of, 146 auditor indicates when he has finished with the, 72 Bls present on the subject of repair or prepared lists, handling, 214 BPC on improperly done or unnecessary prepared lists or repair actions, handling, 214 calling the list complete when pc has a big win, 71 call questions without looking at the pc, 70 correction lists Cramming Officer must get checked out on use of, 422 Crashing Mis-U RepairList, form, 357 C/S Series 53RL LF, form, 150 C/S Series 53RL SF, form, 147 Debug Tech Checklist, form, 408 definition, 144
preassessment, do not run preassessment or AESPs on Int, 104, 199 Drug Rundown preassessment procedure, 76 prior assessment and, 22 preclear(s); see also case; individual; thetan accept thepe's data during dating, 231 asking pc not to say a word throughout the assessment, 2 attested to Dianetic Clear but hasn't made it, handling, 257 audited in an earlier life, handling, 64 auditor has more control over pe's reactive mind than the pc, 2 auditor-pc assignment policies, 431 being someone else, handling, 68 blown pcs, handling with C/S 53, 220 body; see body consistently not making the expected gains from his processing, 166 Dianetic pc who has had drug handling omitted, handling, 75 difficult looking pc because of wrong sensitivity settings, 155 dislikes talking to an auditor, handling, 61 doesn't want auditing, handling, 61 ethics trouble due to unacknowledged state of Dianetic Clear, 256 folder; see folder former therapy, handling, 65 free needles, how to get them on a pc, 9 goofing, how to handle pc who keeps on goofing, 63	Pre-Havingness Scale (Prehav Scale), assessment procedure, 2 is a picture of reactive thought, 1 why it is in the order it is in, 1 pre-OT(s), grades really in prevents pre-OT difficulties on OT levels, 332 why auditors of lower case level aren't assigned to, 431 Prepared Assessment Form, what it handles, 267 prepared List(s); see also various prepared lists by name any item that would cause an F/N to "check" will be hot, 254 assessment sheets must be placed in pc folder, 391 Auditing by List procedure, 70 auditor back-off or protest on F/Ning a list, cause of, 146 auditor indicates when he has finished with the, 72 Bls present on the subject of repair or prepared lists, handling, 214 BPC on improperly done or unnecessary prepared lists or repair actions, handling, 214 calling the list complete when pc has a big win, 71 call questions without looking at the pc, 70 correction lists Cramming Officer must get checked out on use of, 422 Crashing Mis-U RepairList, form, 357 C/S Series 53RL LF, form, 150 C/S Series 53RL SF, form, 147 Debug Tech Checklist, form, 408 definition, 144 Dianetic Clear Special Intensive Assessment List,
preassessment, do not run preassessment or AESPs on Int, 104, 199 Drug Rundown preassessment procedure, 76 prior assessment and, 22 preclear(s); see also case; individual; thetan accept thepe's data during dating, 231 asking pc not to say a word throughout the assessment, 2 attested to Dianetic Clear but hasn't made it, handling, 257 audited in an earlier life, handling, 64 auditor has more control over pe's reactive mind than the pc, 2 auditor-pc assignment policies, 431 being someone else, handling, 68 blown pcs, handling with C/S 53, 220 body; see body consistently not making the expected gains from his processing, 166 Dianetic pc who has had drug handling omitted, handling, 75 difficult looking pc because of wrong sensitivity settings, 155 dislikes talking to an auditor, handling, 61 doesn't want auditing, handling, 61 ethics trouble due to unacknowledged state of Dianetic Clear, 256 folder; see folder former therapy, handling, 65 free needles, how to get them on a pc, 9 goofing, how to handle pc who keeps on goofing, 63 has not had auditing, handling, 64	Pre-Havingness Scale (Prehav Scale), assessment procedure, 2 is a picture of reactive thought, 1 why it is in the order it is in, 1 pre-OT(s), grades really in prevents pre-OT difficulties on OT levels, 332 why auditors of lower case level aren't assigned to, 431 Prepared Assessment Form, what it handles, 267 prepared List(s); see also various prepared lists by name any item that would cause an F/N to "check" will be hot, 254 assessment sheets must be placed in pc folder, 391 Auditing by List procedure, 70 auditor back-off or protest on F/Ning a list, cause of, 146 auditor indicates when he has finished with the, 72 Bls present on the subject of repair or prepared lists, handling, 214 BPC on improperly done or unnecessary prepared lists or repair actions, handling, 214 calling the list complete when pc has a big win, 71 call questions without looking at the pc, 70 correction lists Cramming Officer must get checked out on use of, 422 Crashing Mis-U RepairList, form, 357 C/S Series 53RL LF, form, 150 C/S Series 53RL SF, form, 147 Debug Tech Checklist, form, 408 definition, 144 Dianetic Clear Special Intensive Assessment List, form, 339
preassessment, do not run preassessment or AESPs on Int, 104, 199 Drug Rundown preassessment procedure, 76 prior assessment and, 22 preclear(s); see also case; individual; thetan accept thepe's data during dating, 231 asking pc not to say a word throughout the assessment, 2 attested to Dianetic Clear but hasn't made it, handling, 257 audited in an earlier life, handling, 64 auditor has more control over pe's reactive mind than the pc, 2 auditor-pc assignment policies, 431 being someone else, handling, 68 blown pcs, handling with C/S 53, 220 body; see body consistently not making the expected gains from his processing, 166 Dianetic pc who has had drug handling omitted, handling, 75 difficult looking pc because of wrong sensitivity settings, 155 dislikes talking to an auditor, handling, 61 doesn't want auditing, handling, 61 ethics trouble due to unacknowledged state of Dianetic Clear, 256 folder; see folder former therapy, handling, 65 free needles, how to get them on a pc, 9 goofing, how to handle pc who keeps on goofing, 63 has not had auditing, handling, 64 here for reasons not disclosed, handling, 62	Pre-Havingness Scale (Prehav Scale), assessment procedure, 2 is a picture of reactive thought, 1 why it is in the order it is in, 1 pre-OT(s), grades really in prevents pre-OT difficulties on OT levels, 332 why auditors of lower case level aren't assigned to, 431 Prepared Assessment Form, what it handles, 267 prepared List(s); see also various prepared lists by name any item that would cause an F/N to "check" will be hot, 254 assessment sheets must be placed in pc folder, 391 Auditing by List procedure, 70 auditor back-off or protest on F/Ning a list, cause of, 146 auditor indicates when he has finished with the, 72 Bls present on the subject of repair or prepared lists, handling, 214 BPC on improperly done or unnecessary prepared lists or repair actions, handling, 214 calling the list complete when pc has a big win, 71 call questions without looking at the pc, 70 correction lists Cramming Officer must get checked out on use of, 422 Crashing Mis-U RepairList, form, 357 C/S Series 53RL LF, form, 150 C/S Series 53RL SF, form, 147 Debug Tech Checklist, form, 408 definition, 144 Dianetic Clear Special Intensive Assessment List, form, 339 do not leave questions merely "clean," 71
preassessment, do not run preassessment or AESPs on Int, 104, 199 Drug Rundown preassessment procedure, 76 prior assessment and, 22 preclear(s); see also case; individual; thetan accept thepe's data during dating, 231 asking pc not to say a word throughout the assessment, 2 attested to Dianetic Clear but hasn't made it, handling, 257 audited in an earlier life, handling, 64 auditor has more control over pe's reactive mind than the pc, 2 auditor-pc assignment policies, 431 being someone else, handling, 68 blown pcs, handling with C/S 53, 220 body; see body consistently not making the expected gains from his processing, 166 Dianetic pc who has had drug handling omitted, handling, 75 difficult looking pc because of wrong sensitivity settings, 155 dislikes talking to an auditor, handling, 61 doesn't want auditing, handling, 61 ethics trouble due to unacknowledged state of Dianetic Clear, 256 folder; see folder former therapy, handling, 65 free needles, how to get them on a pc, 9 goofing, how to handle pc who keeps on goofing, 63 has not had auditing, handling, 64	Pre-Havingness Scale (Prehav Scale), assessment procedure, 2 is a picture of reactive thought, 1 why it is in the order it is in, 1 pre-OT(s), grades really in prevents pre-OT difficulties on OT levels, 332 why auditors of lower case level aren't assigned to, 431 Prepared Assessment Form, what it handles, 267 prepared List(s); see also various prepared lists by name any item that would cause an F/N to "check" will be hot, 254 assessment sheets must be placed in pc folder, 391 Auditing by List procedure, 70 auditor back-off or protest on F/Ning a list, cause of, 146 auditor indicates when he has finished with the, 72 Bls present on the subject of repair or prepared lists, handling, 214 BPC on improperly done or unnecessary prepared lists or repair actions, handling, 214 calling the list complete when pc has a big win, 71 call questions without looking at the pc, 70 correction lists Cramming Officer must get checked out on use of, 422 Crashing Mis-U RepairList, form, 357 C/S Series 53RL LF, form, 150 C/S Series 53RL SF, form, 147 Debug Tech Checklist, form, 408 definition, 144 Dianetic Clear Special Intensive Assessment List, form, 339

prepared List(s) (cont,)	present time problem(s); see also problem; rudiments
earlier similar, asking for an, 71	audited over a problem, handling, 61
End of Endless Drug Rundowns Repair List, form, 187	breaks not taken during Int RD unless pc has a physi
EP of getting a prepared list to F/N, 222	cal PTP, 41
errors that prevent the EP of getting a prepared list to	only a PTP will halt the progress of a case, 276
F/N, 222	preservatives, food, 1 64,1 65 ,1 78
Expanded GF 40RD, form, 60	pressures, standard C/S for heavy pressures, 33
F/N can be obscured and mistaken for a read if sensi-	pretending pc, handling, 68
tivity too high, 149, 152	price(s), pricing,
F/Ning a prepared list defined, 144	cost and selling of Full Flow Dianetics, 59
F/Ning prepared lists, 144, 221, 254	cost of 1950-1977 processing compared to NED, 265
F/N packs up during assessment, handling, 254	getting processing cheaply, 271
getting a suppressed read by not being able to read	reduction in course costs, 269
through an F/N, 145, 254	Saint Hill services cost a bit more than Class IV Org
Green Form, form, 27	services, 271
Hi-Lo TA List Revised, form, 107	why Flag lower org services cost more, 273
how auditor misses charged items and takes up un-	Primary Rundown, twinningon the, 380
charged items, 254	Primary Scale, assessment procedure, 2
intending to F/N the list but the pc is on a big win,	prior assessment,
handling, 71	harmful "cures" handled by, 23
Int Rundown Correction List Revised, form, 84	Prior Assessment to Drugs is only a partial handling,
LC1, form, 357	75
lists that are best done Method 3, 72	procedure, 22
lists that do not read F/N, 145	procedure on Drug Rundown, 77
marking reads, procedure, 70	reads and, 22
maximum time between questions, 2	reads, order of handling, 22
Method 3 assessment; see Method 3	when it is done, 22
Method 3 handlingof a list, 144	problem(s); see also present time problem; rudiments
Method 5 assessment; see Method 5	area or individual creating problems and demanding
mistaking an F/N right swing for a read, 149, 152	solutions to them, handling, 405
"nonreading, non-F/Ning" lists, 144	auditing over a problem, effect of, 220
nulling and F/Ning prepared lists, 144	consists of two or more purposes opposed, 279
pc protests a prepared list or repair action, handling,	definition, 279, 297
214	engaged in creating problems, 347
pc protest, upset or apprehension over extensive repair	lots of unsolvable problems in the area, handling, 415
actions or a list having to be F/Ned, main cause of,	person creating problems and demanding solutions to
146	them, handling, 415
pcs bugged by C/S 53s being done on them, handling,	person PTS and dramati~ing creating problems during
222	Crashing MU finding, 390
pc very upset and words of the Repair Correction List	problems grade is out, handling, 69
have not yet been cleared, handling, 214	Problems of Work, TRs data and, 434, 436
pc volunteers some answer to an unreading question,	Problems Process(es),
handling, 71	commands, 280
persistent F/N on a prepared list, handling, 71	EP of each reading flow of each Problems Process on
procedure for Auditing by Lists, 70	the Suppressed Person RD, 278, 280
Product Debug Repair List, form, 391	references, 279
putting in Suppress, Invalidation or Misunderstood	R1-11commands,288
Words on the list, 145	R2-20 commands, 288
rabbiting from F/Ning a list, 146	R2-71 commands, 284
reading through an F/N, procedure, 145, 254	process(es); see also various processes by name
reasons a list does not F/N, 145	biophysical processes do not work in the presence of
remains in the folder stapled to the worksheet, 70	drugs, 165
RepairCorrectionList,form,214	changing process while TA shows good motion will
Short Hi-Lo TA Assessment C/S, form, 147	leave pc with BPC, 319
"That's clean" or "That reads" is not said to pc, 70	continuing a process that has ceased to produce change
unreading questions and items, 36, 71	is a crime, 5
what to do if list reveals that more needs to be handled,	mental actions do not work in the presence of drugs,
144	165
what to do when an item stating pc has gone Dianetic	never use a new process to cure an overrun, 10
Clear reads on a, 333	processes a Clear wouldn't respond to, 256
Word Clearing Correction List, form, 238	TRs are not processes, 418
Prepcheck(ing),	what leads to wild efforts, new processes and anything
never prepcheck an item that doesn't read, 36	but cool standard procedure, 7
S & D and, 25	processing; see auditing
presence, session and social presence of a professional	product(s);see also production
auditor, 437	completed cycle of action normally results in a, 347
present time; see also environment	Crashing Mis-U may not be on the subject of the prod
Date/Locate to bring the pc to PT, 83	uct itself but in an area related to the subject, 362
out of present time, handling with Date/Locate, 228	Crashing Mis-U tech is used in debugging products,
pc out of PT fixed by both date and location, 236	348
stuck in the time of an incident which acts as PT for	Crashing MU and, 386, 387
him, handling, 228	debugging a lack of, 408

product(s) (cont,)	production, produce, producing (cont,)
debug tech being used until produets are now rolling, 352	craeking the back of the most resistive nonproducing areas, 407
definition, 401	debugging production, 400
executives and, 408 finding a product that can be gotten out, 409	demanding production, 402 do not go for an all-organize or an all-production
getting off the track and clearing up a whole subject	handling, 406
that has nothing to do with getting out his product, 356	exterior influence stopping production, handling, 404 getting roaring, high-morale production, 407
gettingout products, 405	if you don't know what you're trying to produce it can'take forever, 437
getting products of the expected quality and quantity, 352	increasing production, 429
getting the person producing the products he wasn't	inspecting an areafor products and, 401
able to produce before, 350 handling all the factors that prevent the completion of,	inspection to see what is going on in terms of production, 409
330 having no exchange value, handling, 414	irrational demands to only produce, 330, 406 is the basis of morale, 408
how the distance between amateured junk and an	linkagebetweendrugsandproductiondifficulties, 164
effective product is accomplished, 326 inadequate organization to get the product, handling,	list of things that could be standing in the way of, 408 lots of unsolvable problems in the area, handling, 415
406	morale and, 408
inspecting an area for products, 349	morale depends on production, 381
inspection of, 401 insufficiency of viable products, handling, 401	overt products and, 330 people who have to have before they can do, 411
justifications for failure to understand a subject or in-	total organize is an indicator of many misunderstoods
ability to turn out professional products, 389	in the area, 405
key to completed cycles of action and, 347 Mis-Us causing no-product situations, 329	with the ability to learn comes stability and the production of valuable products, 374
no idea at all that products should be gotten out, hand-	wrong stat, handling, 413
ling, 413	professional(s),
no idea of the product, handling, 414 no products, handling, 329, 348, 357, 402	art and, 346 be a professional in whatever you do, 327
no products, reason for, 329, 347	becoming a, 326
org which never markets or advertises their products, 405	definition, 346 ideal scene and, 346
overtproduct;see overtproduct	justifications for failure to understand a subject or
people who don't get products have low morale, 408	inability to turn out professional products, 388
Product Debug Repair List, use of, 406 professionals and, 346	only thinks in terms of getting out an actual product, 346
rules have everything to do with the value of the, 326	product and, 346
solution is not to immediately shoot them for not get-	rules and, 346
ting out the, 356 still not getting out his products or completing cycles	session and social presence of a professional auditor, 437
of action in his area after Crashing Mis-U finding,	viewpoint of a, 346
handling, 357 subproduct can be an overt product and block final	what separates a member of the audience from a, 346 when you have a, 326
products, 402	Profession Intensive, what it handles, 271
trying to turn out a product that has no exchange value,	program(s), programming (admin),
405 turning out a type of product nobody wants, handling,	bugged targets and, 400 debugging programs or targets, 400
405	evaluation and, 407
with the ability to learn comes stability and the pro- duction of valuable products, 374	linkage between drugs and difficulties with program execution, 164
wrong product, handling, 414	where the full tech on how to execute and program
wrong VFP, handling, 414 wrong VFP or wrong product, debugging a, 404	is, 407 program(s), programming (tech),
Product Clearing,	assessing GF Method 5 and sending to C/S for pro
anybody who thinks it's just an odd idea that you just follow the rules should get Short Form Product	gramming, 261 biophysical processes do not work in the presence of
Clearing, 326	drugs, 165
debug tech and, 352	bringing the person up to the level where he is now
Product Debug Repair List, form, 391	ready for processing, 179 cannot audit over anything else if Int or L & N lists
Method 3 and, 391	are out, 334
purpose of, 391	Clear, OT or Dianetic Clear reading on drugs on C/S
R/S turning on on the list, 391 use of, 406	53, handling, 221 C/S 53 as next action after Int RD or End of Endless
production, produce, producing; see also products	Int RD, 197
areas where staff aren't studying regularly are, in most	C/S 53 reads, programming and handling of, 220, 221
cases, the bugged and nonproducing areas, 428 busy busy busy and totally unaware of the fact that they	Dianetic Clears, what they can be audited on, 200, 252 don't run anything else but Int when Int is out, and
were producing absolutely nothing, handling, 408	that includes two-way comm, 217

program(s), programming (tech) (cont,)	psychologist(s),
End of Endless Int Repair Rundown, uses of, 190	belief that all life came from matter, 165
handling a student who cannot grasp or retain the	falsedataand, 435
data of the Data Series, 56	mission to make the population into controllable zom
HC Out-point Plus-point Lists, use of, 300	bies, 435
Int Correction Lists have been done and pc still has	took longest toget through TRs Course, 435
headaches or other Int troubles, 100, 104	psychology,
Int RD error is corrected as a first action, 98	handling pc who had psychology therapy, 65
Int RD, if reading, is done before review auditing,	most false subject on the planet, 435
ruds or anything else, 42	PTP, see present time
Int troubles persisting, handling, 100, 104 Livingness Repair is often the first professional audit-	PTP; see present time problem PTS; see potential trouble source
· ·	PTS C/S-1,
ing action taken on a person, 269 Ls, when they can be delivered, 274	definitions sheet, 296
mental actions do not work in the presence of drugs,	must be done before any other PTS handling is begun,
165	290
NED Drug RD, who it is for, 186	must be done before any sort of PTS interview, 294
NED for OTs, when it can be given, 273	procedure, 294
Objective Processing after Purification Rundown, 178,	PTS RD includes PTS C/S-1, 124
179	purpose of, 294
out-Int despite having had Int RD and it has been re-	R-Factor to give, 294
paired, handling, 190	study section, 295
out-Int, do not audit over out-Int, 190, 192, 217, 220,	what it does for the person, 290
334	who it can be done by, 294
out-list, auditing must be very limited if a list is out,	PTS Interview,
220	nonstandard actions or interviews forbidden, 432
pc exteriorizes in session but hasn't had an Int RD,	PTS C/S-1 must be done before, 294
handling, 38, 80, 99,105	references, 290
preparing the majority of pcs for making optimum	SPcannoteasilybefound, handling, 290
case gain, 164	what to do if difficulty is encountered, 290
PTS handling, outlineof, 290	PTS Rundown; see also Search and Discovery; Sup
PTS RD, when it is done, 292	pressed Person Rundown
Purification Rundown and, 166, 167	avoid listing the same question twice, 127
rundown that undercuts every case, 164	behavior of RD, 92
set-ups and C/S 53, 264	"can't have" and "enforced have" defined, 94,126
substituting Suppressed Person RD for the engram	case conditions not previously remedied can be reme
part of the PTS RD, 276	died by, 92
Suppressed Person RD, when it is done, 277	check each flow of each process for a read before it is
Suppressed Person RD, who it can be done on, 278, 292	run, 96
TRs Course prerequisite, 437	chronic somatics handled by, 92
unreading flows and items are not run, 253	Clears, OTs, Dianetic Clears and, 91, 291
progress; <i>see</i> case gain progress board, Purification Rundown and, 176	commands, 93 commands for final step, 126
project(s),	converting the PTS RD 2WCs for items into L & N
debugging projects, 407	questions, 127
debug tech and, 400	currently sick pcs should not be run on, 92
Project Operators, bugged targets and, 400	development of, 91
promotion of Quad Dianetics, 55	do not run unreading flows, 126
protest(s)(ing),	EP, 92, 292
auditor back-off or protest on F/Ning a list, cause	errors, 92-93,124
of, 146	errors in C/Sing and auditing it are especially rough,
false read whenever Int is mentioned due to protest,	92
191	exteriorization is not the EP, 92
main cause of pc protest, upset, or apprehension over	final step, 126
extensive repair actions or a list having to be F/Ned.	
146	four points of breakdown of the, 91
Method 5 and, 144	if pc does not recover, handling, 93
pc protests a prepared list or repair action, handling,	L & N for places and planets should be restricted to
214	planets only on VA pcs, 127
probable main reason for pc upset or protest against	notes, 127
"overrepair," 255	not restricted to Ex Dn, 92
protesting auditing, handling, 61	Objective Havingness and, 127
TA up on a GF due to, 72	one should not invalidate having known certain people
verifying that a read on Int is not a false read or pro-	before, 91
test read, 191	only reasons PTS RD does not work, 124
when to check False and Protest during a Dianetic	pc gets ill or roller-coasters after the RD, handling, 97
Clear Special Intensive Assessment List, 339	prerequisites (for pcs), 92
psychiatrist, belief that all life came from matter, 165	procedure, 93
osychiatry,	re-dos, 93
desperate measures and, 7	references, 90, 93
pc had psychiatric therapy, handling, 65	relapse after PTS RD, handling, 125
people don't go Clear in garbage eating or, 328	remedies if PTS RD does not work, 124

PTS Rundown (cont,)	Purification Rundown (cont,)
remedy for auditors who make errors on the, 125	length of program, 179
repair of, 96	letdown occurring after the, 178
S & Ds and, 90 set-up includes PTS C/S-1, 124	liquids and, 168 manifestations that turn up on the, 175
set-up not complete, 92	Medical Officer okay required, 177
substituting Suppressed Person RD for the engram	Medical Officer or medical doctor okay required, 167
part of the, 276	memory can return on the, 176
theory, 127	minerals and, 174
three stages of handling PTSness, 91	multi-minerals and, 171
valence shifts and, 92	musters and roll calls, 177
when to run one, 92, 292	Narconon and, 163
who does it, 91	niacin and, 172
PTS/SP Detection, Rouffng and Handling Course, study of the, 294	no medical recommendations or claims for it, 163 no medication of a medical nature during the, 176
PTS Type Three, handling, 292	nutritional deficiencies and, 170
public,	nutritional failure slowing down the, 174
Intro Lecture and Group Processing for raw public,	nutrition and, 169
269	Objective Processing after the , 1 78 ,1 79
public services which Class IV Orgs can give, 269	OCA and IQ Test and, 166
staff courses are not mixed in with public courses, 427	oil and, 169,170
Purification Program In Charge, duties of, 176	overheating in the sauna, 180
Purification Rundown; <i>see also</i> Sweat Program additions, 180	partner or twin and, 168
additions, 180 administration of the, 176	persons it is mandatory for, 166 potassium depletion, 168,180
"All Blend" oil and, 169	product of this program, 178
always done under C/S supervision, 167	programming of, 166, 167
anemic and, 167,177	progress board and, 176
becoming more aware on the, 176	properly ordered personal schedule and, 166,168
blood pressure and, 1 67,1 77	purpose of, 1 78
blood pressure test and, 177	release or quit claim signed, 176
Cal-Mag and, 174	restimulation of an LSD trip turning on, 175
Cal-Magdosage, 171	restimulation of past drugs can and often does occur,
case gain and, 164 case supervision of, 166,177	168 rubberized or vinyl-type sweat suit, when it is not used
Case Supervision of, 100,177 Case Supervisor and, 177	180
circulation and, 167	running is done on a daily basis, 180
cleaning up the fat tissue in the body, 170	running to get the blood circulating, 167
cold showerand, 180	running to work up circulation prior to going into
consequences starting to take on a new meaning, 176	sauna, 180
C/Sokaytobegintheprogramisrequired, 177	saltand, 168
daily reports and, 177	salt depletion, 168,180
definition, 164	"salt substitute," 168
diarrhea because of too much oil,170 diets not required, 169	sauna and, 164,168,180 sauna not available, handling, 180
done 5 hours a day, 166,168,179	schedule and, 166,168
drug deposits inside cells, 170	showers and locker rooms would be located near the
emotions that have been shut off may start to reappear,	sauna, 440
175	sleep and, 168
EP, 178	solution to any manifestation on the, 176
errata and additions, 180	steam baths vs, sauna, 181
eucalyptus oil and, 181	stupidity can be blown through on the, 176
exchanging good oil for bad fat in the body, 170 exercise and, 167,180	summary, 179
5-hour period is NOT 50% exercising and 50~o sauna,	supervision of the, 176 Sweat Program replaced by, 163
180	temperature ranges in the sauna, 168
freeingtheindividualupspiritually, 163	tests continued periodically as person goes through
getting too warm or feeling faint in the sauna, 180	program, 167
handling anyone not keeping to his schedule, 177	tests done before the, 176
having a hard time spending consecutive hours in the	thin people and, 170
sauna, handling, 180	those who must do a program of a much lower gradi
heart conditions and, 167	ent, 167
heat exhaustion and, 168	trips during the, 176
high blood pressure and, 167 how to build a sauna, 439	TRs Course and, 437
idea underlying the original Sweat Program, 165	twinning up individuals on the, 177 undercut to all training and processing, 437
increasing niacin and other vitamin quantities, 173	vegetables and, 169
insect bites turning on, 175	vitamin and mineral deficiencies checked for, 177
is for anyone, 164,166	vitamin rations would have to be in proportion to one
is not a substitute for any kind of processing, 164	another, 174
is not done concurrently with auditing, 167	vitamins and dosages to take, 171
kidney conditions and 167	vitamins continued after the 178

Purification Rundown (cont,)	question(s) (cont,)
vitamins taken after meals or with yoghurt, 172	ehange of eharaeteristie question, 320
warning, 167	eheek questions, flows or items before running any
water and, 168,169	thing, 253
weak heart and, 167	fall follows at onee at the end of the last word of the question asked, 320
weight changes and, 170	*
what it includes, 166 when it is done, 166	getting one auditing question answered before you ask a seeond question, 248
purpose(s),	pe volunteers some answer to an unreading prepared
aehievement of one's purposes and goals, high morale	list question, handling, 71
and happiness, 374	question or item aione ehanges the needle pattern, 320
hitting the purpose that was overrun, 7	students with questions, handling, 382, 427
overrun of, 9	subjective vs, objective questions or actions, 432
problem consists of two or more purposes opposed, 279	
staff members are the most on-purpose Scientologists	unreading questions and items, 36
around, 427	unreading questions are not run, 253
	Quickie Grade(s),
	brought about by lack of Word Clearing, 375
Q	Dianetic Clear and, 332
	out-tech and, 332
	quiet types who have little or nothing to say and speak
Quadruple Dianetics,	softly, 303
all commands are used, 54	quit claim, Purification Rundown and, 176
bringing all earlier Dianetie items into four flows, 57	
cost and selling of, 59	Th.
C/Sing it, 53, 55	R
effect of suddenly beginning Quad without catching	
the pc up, 53	11177
Flow Zero is not run for the first time on Int, 47, 54,	rabbit(ing),
57,103, 201	buttons, 146
handling bogged and missing flows on the FFT, 54	cause of rabbiting, 146
multiple somatic items, do we Triple or Quad them, 58 offering the public FFD, 59	definition (verb), 145 examples, 146
promotion of, 55	radiation, niacin and, 172
putting in Flow Zero, 53	RD; see rundown
rehab of a flow already run to EP, 53	Reach and Withdraw, Crashing Mis-U finding and, 350
requirements for an auditor to run it, 55	reaction(s),
resultof, 55	examples of student reactions and correct handlings
rule on running Flow Zero, 53	on M9, 135
running the missing flows if reading, 57	nonoptimum reaction in M9 equals Mis-U, 133
shadowy remains of somatics blow with FFD, 59	nonoptimum reactions that may show up in M9, 130
unreading flows are not run, 253	"reaction flow" and "re-reaction flow," 212
use of, 53, 57	suppressing reactions to Mis-Us, 131
warningaboutchainsthepcsaysaregone, 59	where there is a student reaction, a misunderstood
what happens when a flow not run on earlier items is	word will be found, usually just before the point he
run on later items, 58 Quadruple Grades,	reactive mind, bank,
Dianetic Clears and, 332	auditor has more control over pe's reactive mind than
what they handle, 270	the pe, 2
Qualifications Division, Qual,	composed of mass, energy, space, time and thought, I
Cramming assignment policies, 431	E-Meter reaets only on the, I
folder eheek before starting a eramming or other Qual	responds instantly on data a billion years ago, I
corrective action, 423	there is no time in the, 2
had Qual corrective actions and has gotten worse or	reactivity, auditing is aimed at, 253
made no improvement, handling, 423	read(s), (ing); see also E-Meter; various E-Meter reads
High Crime checkouts and, 375	by name
nattery about Qual correction actions or Qual, hand-	all needle response is reactive, 2
ling 421	always mark the read an item gave on the worksheet, 37
protest of Qual corrective actions, 421	any item that would cause an F/N to "cheek" will be
resistance to Qual corrective actions, 421	hot, 254 ARC broke meter that won't record a, 7
rules regarding worksheets apply to eramming and any other Qual eorreetive actions, 422	auditor eannot make a prepared list read, reasons for,
SSO responsibility for standard staff eourses, 426	145
staff eourses in the Staff Section in Qual, 426	can fiddle can fake or upset reads, 70
standard staff courses and, 426	change of characteristic, 320, 323
teeh recovery and, 5	eheek an item and flow for read before running Reealls
Word Clearing requirements, 375	or engrams, 37
quarrels or upsets on M9, handling, 140	checking each flow for a read before running it, 37, 96,
query, handling students with questions, 382, 427	253, 277, 280
question(s);see also commands	check questions, flows or items before running any
call prepared list questions without looking at the pc,	thing, 253
71	Clear's postulates read as a surge, 257

read(s), (ing) (cont,)	read(s), (ing) (cont,)
commands to put in "Suppress" and "Invalidate," 37	"tick" or a "stop" is not a, 36
Confessionals and, 246	too low a sensitivity obscuring reads, 154
C/S 53 reads, programming and handling of, 221 definition, 36	unreading flows are not run, 36, 96,126, 253 unreading flows, references, 253
Dianetic lists and, 36	unreading prepared list, handling, 144
do not take up things that don't read, 71	unreading questions and items are not run, 36, 253
do not tell pc what meter is doing, 70	using meter reads to steer the person in False Data
don't audit things that don't read, 42	Stripping, 372
effect of having gone past many, many Mis-Us in	using the read to steer him to the area and find the
reading or education, 130 fall follows at once at the end of the last word of the	Mis-U, 353 verifying that you actually have a read on Int, 191
question asked, 320	what a read means, 253
false data preventing misunderstoods from reading on	what is a read, 36
the meter, 388	why a pc can have a broken leg, yet it might not read,
false datum won't necessarily read because person be-	37
lieves it tobe true, 370	why you cannot run anything not charged (reading),
false reads; see false reads	190
F/N can be obscured and mistaken for a read if sensitivity too high, 149,152	why you only run what the meter says, I why you run what reacts-on the meter, 1, 253
gettingareadableandworkablemeter,316	word not reading on the meter because the person
getting a suppressed read by not being able to read	"thinks he knows," 367
through an F/N, 145, 254	reading,
how an F/N can obscure a read, 254	Mis-U can prevent a person from understanding the
how an incorrect can squeeze gives an inaccurate,	remainder of what is heard or written, 329, 347
unreliable needle reaction, 312	nonoptimum reactions that may show up in M9, 130
how auditor misses charged items and takes up un- charged items, 254	we have drifted down in literacy to a point where the culture can't read or hear, 128
how to read through an F/N, 145, 254	reality,
implant dates usually only give small reads, 230	charge and, 37
indicating L3RF reads to a Clear, OT or Dianetic	definition, 296
Clear, 221	importance of knowing how A and R and C interrelate,
instant read; see instant read	436
Int button read on an MU, handling, 79,103 Int buttons not reading, handling, 103	reads and, 37 Recall(s), Recall Process(es),
"latent reads" and sensitivity too high, 154	check an item and flow for read before running, 36
longest read chosen in Dianetics, 22	False Data Stripping recall step, how to avoid over
means there is charge present and available to run, 253	running it, 374
meter responds instantly, 2	key-outs and, 194
Method 9 on common reading materials, 132	liabilities and advantages of running Recalls on Int,
mistaking an F/N right swing for a, 149,152 misunderstood causing a read, handling, 47, 191, 198	213 use of Recalls is ideal in the handling of repair of Int,
never list a listing question that doesn't read, 36	213
never prepcheck an item that doesn't read, 36	using the Recall system to run out-Int, 213
nevertellpcthatitreadordidn'tread, 72	recover, people who don't go past track in Dianetics
"nonreading, non-F/Ning" prepared lists, 144	don't recover, 91
no read after putting in "Suppress" and "Invalidate,"	recovery, tech, 5
37	reform, how to bring about a great political reform or
no read auditors, reasons for, 145 noted clearly in the worksheets, 335	improve a failing country, 12 Registrar selling unnecessary Int RD, 80,105
order of handling Expanded Green Form 40RD reads,	regret, still stuck in the shame, blame and regret of the
261	unconfessed overt or withhold, handling, 227
"overrepaired" pcs are usually pcs with actual reads	rehab(s), rehabbed, rehabbing, rehabllItation,
missed and false reads taken up, 255	are not a substitute for processes, 10
pc volunteers some answer to an unreading prepared	can't rehab a grade that hasn't been run, 10
list question, handling, 71 person will not necessarily read on something that he	Dianetic Clear rehab, 272 having to find whole track overruns on some pcs in
believes to be true, 371	rehab of grades, 9
prepared lists that do not read F/N, 145	importance of rehabbing earlier grades, 5
prior assessment and, 22	Int RD and, 196
putting in Suppress, Invalidation or Misunderstood	life situations of overrun, rehab of, 7
Words on an unreading prepared list, 145	needle goes dirty in a rehab session, handling, 10
question or item aione changes the needle pattern, 320 reality and, 37	never use a new process to cure an overrun, 10 no free needles show up on a case at all, handling, 7
rings and finger jewelry causing unusual reads, 315	not doing well after an attempt to rehab the state of
running the missing Dianetic flows if reading, 57	Dianetic Clear, handling, 333
sensitivity too low or too high obscures reads and F/Ns,	out-tech to try audit or rehab in an interview, 333
315	overrun grades and, 9
test an item for read before prepchecking, 37	policy on rehabilitations, 6
"That's clean" or "That reads" is not said to pc, 70 things that don't read won't run, 37	rehabbing "from the top down," 7 tackling the highest overrun first, 7
thinking beginning F/Ns are reads, 155	when to rehab a Dianetic flow already run to EP, 53
	, , , , , , , , ,

release signed before doing Purification Rundown, 176 Resistive Cases Assessment, Expanded Green Form 40RD and, 60, 261 Relief Rundown, what it handles, 267 Green Form and, 30 religion(s), Confessionals and, 225 item reads on Resistive Cases Assessment but not on hell is an understatement of what really happens, 275 EXGF 40RD, handling, 261 pc has taken part in earlier religions, handling, 66 resourses, overt products waste resources, 405 remedy, remedles; see also repair responsibility, cannot take responsibility for his withholds and he is all Dianetic remedies remain in full use, 55 for inability to locate the Crashing MU, 389 not benefiting casewise from giving them up, 311 for PTS RD which does not work, 124 confessing one's overt acts is the first step toward tak Int RD is a, 105 ing responsibility for them, 225 Repair; see also prepared lists; remedy leaders, responsibilities of, 11 auditor requirements to do an Int RD, correction, 80 low responsibility causing person to F/N, 247 BIs present on the subject of repair or prepared lists, one is responsible for getting his twin through the handling, 214 course, 381 BPC on improperly done or unnecessary prepared lists SSO responsibility for standard staff courses, 426 or repair actions, handling, 214 taking responsibility for one's fellow man, 378, 384 case who has had rough auditing, handling, 264 twins, responsibility of, 381 Crashing Mis-U finding, repair of, 356 we don't buy the idea that everybody is totally irre Dianetic Debug and Repair, 274 sponsible for everybody else, 383 False Data Stripping and, 374 rest; see also sleep faulty debugging, handling, 406 do not audit a pc who has not had sufficient rest, 27 folder study and FES of the Int RD and any repairs PTS Type Three needs rest, quiet and a safe environ of Int RD, 190 ment. 292 how auditor misses charged items and takes up unrestimulate(d), restimulation, charged items, 254 cause of, 24 Int RD error is corrected as a first action, 98 drugs and, 168 Int RD, if reading, is done before review auditing, ruds LSD and, 165 or anything else, 42 LSD trip, restimulation of an, 168,175 Int RD repair, 49,104 medicinal drugs have gone into "restim" years after Int RD repair, clue to, 100 they were taken, 165 Int repair, most flagrant cause of, 196 pc is restimulated in current environment, handling, Int repair, where much of it stems from, 196 62 OT Level Debug and Repair, 274 toxic substances causing, 166 out-Int despite having had Int RD and it has been result(s), repaired, handling, 190 auditor can't get results without TRs, 420 "overrepaired" pcs, usual cause of, 255 Crashing MU finding results, how to get them, 390 pc protests a prepared list or repair action, handling, Flag runs on the basis of results or else, 273 flubs mar any auditing result, 41 pc protest, upset or apprehension over extensive repair Full Flow Dianetics results, 59 actions or a list having to be F/Ned, main cause of, NED auditor, what he has to know to get uniformly good results, 210 pc run on Int RD by R3R or R3RA when he was a NED results compared to old results, 269 Dianetic Clear, handling, 190 permissive TRs, results of, 436 points a C/S should always look for in repairing cases, processing or study under the duress of suppression will not produce results, 290 processing results attained on person who has been on probable main reason for pc upset or protest against "overrepair," 255 heavy drugs vs, non-drug person, 165 PTS RD repair, 96 Quad Dianetics and, 55 PTS RD which does not work, remedies, 124 speed that NED pcs are achieving results, 265 technical results, what they depend on, 376 "repair of repair" of Int, handling, 190 roller-coaster due to bad Int repair, 92 retrain, for auditor who can't smoothly audit Int RD, 106 24-hour repair rule; see twenty-four repair rule retread, cram or retread auditor who can't F/N a C/S 53, 222 use of Recalls is ideal in the handling of repair of Int, 213 when to retread a Dianetic auditor, 52, 54 when to retread an auditor, 52 Repair Comction List, form, 214 definition, 259 Method 5 and, 214 revivification differentiated from, 259 pc very upset and words of the list have not yet been cleared, handling, 214 use of, 214 Green Form is used for general review, 70 represented, item "me" must never be represented, 237 Int RD vs, review auditing, 42 resistance. Review Section. mental mass and, 45 handling bogged students and their twins, 384 TA actually measures resistance, 45 if one twin goes to Review or Ethics the other goes, resistive case(s), 381, 382, 383, 384 revivification, drug case is one of the, 73 definition, 259 drugs or alcohol make a, 74 EXGF 40RD handles resistiveness of pc's case, 262 End of Endless Int Repair Rundown and, 259 Green Form and, 30 return differentiated from, 259 still appears resistive after GF, handling, 261 rewards, payment of, 13

R-Factor,	Routine 3RA (cont,)
Confessionals and, 246	command for asking for earlier incident in narrative
for person wanting to attest to Dianetic Clear but	handlingondrugs, 76
hasn't made it, 257	command for earler beginning, 48
for person who attested to Dianetic Clear but hasn't	command for earlier incident, 48
made it, 257	command (running item list question for Drug Run
Int RD Correction List R-Factor, 86	down), 76
Int RD two-way comm R-Factor, 38	commands for Int RD, 47
PTS C/S-1 R-Factor, 294	Dianetic Clear, adjudication and declare of the state of, 200
Suppressed Person Rundown and, 277	Drug Rundown procedure in full, 75
when doing a Date/Locate, 232, 233	earlier beginning; see earlier beginning
right, glowing things right, 12	earlier beginning, see earlier beginning earlier incident; see earlier incident
job of the coach and Supervisor is to make the student	erasure; see erasure
right, 143	Int running with R3RA, 48
making himself right and others wrong, 389	narrative handling on drugs, procedure, 76
pc concerned about being right or wrong, handling,	NED auditor must understand the function and pur
69	pose of each of the R3RA commands in a Dianetic
ring(s),	session, 210
R/S and, 321	references to study and demo out what each R3RA
unusual reads caused by, 315	command does, 210
rite(s),	repairing pc run on Int RD by R3R or R3RA when he
handling pc currently practicing, 66	was a Dianetic Clear, 190
pc has taken part in earlier Eastern rites, handling, 67	R3RA audited over and beyond Dianetic Clear as a
pc has taken part in earlier rites, handling, 66	primary reason for case bogs, 189
robotic,	understanding the basic laws of the time track and how
glib student on M9 sounds and looks robotic when he	R3RA commands handle and control the time track,
reads, 131	210
Mis-Us causing one to become a, 130	what has to be run for a chain or incident to erase, 212
never go robotic or rote on M9 procedure, 140	Routine 6 End Words (R6EW),
student reading like a robot and suppressing every-	definition, 272
thing, handling, 131	Dianetic Clear is not run on, 252
rock slam(s),	what it does, 272
definition, 321	R/S; see rock slam
dirty needle will turn into an R/S or will fully clean,	rudiment(s), ruds; see also ARC break; missed withhold;
247	overt; problem; present time problem; withhold
evil intention and, 321	commands for life ruds, 25
loose connection in the leads or meter causing, 321	commands for PTS RD use, 94
Product Debug Repair List and, 391	commands to fly ruds in cramming, 421
reported to Ethics Officer, 391	Confessional end ruds, 249
reporting and noting of, 248	Cramming Officer must get checked out on flying ruds
rings causing, 321	and overts, 422
speck of dust in the 'pot' causing, 323	do not try to fly ruds or word clear over out-Int or out vali
R/Ses are not always instant reads, 249	lists, 423
what it means, 321	don't need a C/S to fly somebody's ruds, 422
width of a, 321	False Data Stripping and, 374
Rodriguez, Slmon, 13	flying ruds and overts Triple or Quad Flow on the
roll book, 427 roller-coaster(s); <i>see also</i> potential trouble source	antagonistic terminal, 292
•	flying ruds in cramming, 421 Green Form when ruds won't fly at start of session,
bad Int RD causing, 92 bad Int repair causing, 92	261
BPC causing, 92	Int RD and, 40, 42, 46
cause of, 90	mutual out-ruds, 242
causes of (besides PTS), 92	mutual rudiments between twins, 384
definition, 90, 298	out-Int and, 192
out-lists causing, 92	out-ruds; see out-rudiments
person who roller-coasters is always PTS, 124	rule(s),
PTS RD EP is a pc who is getting and keeping case	have everything to do with the value of the product,
gains and never again roller-coasters, 292	326
Ron's Journal 30, 265, 301	professional knows the, 346
rote,	why we follow the, 326
Confessional is not a rote procedure, 247	rundown(s),
never go robotic or rote on M9 procedure, 140	Auditor Rundown, what it handles, 270
"round robin," 383	Bright Think Rundown HCOBs withdrawn, 260
R1-11, commands, 288	Drug Rundown procedure in full, 75
R2-20, commands, 288	End of Endless Drug Rundowns Repair List as a, 185,
R2-71, commands, 284	187, 266
Routine 3R, repairing a pc run on Int RD by R3R or	End of Endless Int Repair Rundown, 189
R3RA when he was a Dianetic Clear, 190	Fixated Person Rundown, what it handles, 271
Routine 3RA; see also chains; engram; engram running;	for beating an illness to death, 25
incident; narrative	New Vitality Rundown, what it handles, 274

mundayyn(s) (sant)	course (court)
rundown(s) (cont,)	saunu (cont,)
Purification Rundown, 163	size of, 441
set-up for Flag RDs, what it must include, 264	source of heat to be used, 441
Student Booster Rundown—a fast study remedy, 273	steam baths vs, 181
Suppressed Person RD, 271, 276, 279	stones, 443
that undercuts every case, 164	sweating in the, 168
running,	sweat suit is never worn in the, 168
gradient and, 167	temperature range, 168
partner or twin and, 168	type of heat source to be used, 439
Purification Rundown and, 167,180	ventilation, 446
rubberized or vinyl-type sweat suit and, 180	what to do when a sauna is not available for the Purifi
running Item(s); see also Dianetic item	cation Rundown, 180
Drug Rundown and, 77	what to wear in the, 447
running item list question (Drug Rundown), 76	wiring, 446
running things In auditing; see auditing	say or ask, when not to use it, 339
	schedule(s),
	Purification Rundown and, 166,168
\mathbf{S}	staff study schedules, 427
	schools, glibness is often trained into students by the
	current educational methods used in schools, 131
sad, "Feel Sad" = ARC break of long duration, 148, 152	Science of Survival, Theta-MEST theory and, 165
sad effect, auditing over an ARC break puts pc in sad	scientific practices, pc has taken part in earlier scientific
effect, 220	practices, handling, 67
Saenz, Manuela, 11, 16	Scientologist(s),
Saint Hill Organization(s),	becoming inactive as a Scientologist due to being
	audited past Dianetic Clear, 243
how they came about, 271	
services cost a bit more than Class IV Org services, 271	Clear in last life, 243
services given at, 271	staff members are the most on-purpose Scientologists
where they are located, 271	around, 427
Saint Hill Special Brlefing Course, what happens on it,	Scientology,
272	discoveries and advancements in tech in 1978, 266
salt,	handling illness in, 24
depletion of, 168, 180	organization; see organization
"salt substitute," 168	primary targets in our technology for anyone seeking
salvaged, what really happens to a thetan who is not sal-	to mess it up, 6
vaged or processed and goes on down the route, 275	public; see public
S & D; see Search and Discovery	staff; see staff
sauna,	technology; see technology
additional safety measures, 447	we discovered past lives, 275
advisable not to fall asleep in the, 181	we operate on the Third Dynamic, 384
benches, 446	What Is Scientology?, 251
cold shower and, 180	What Is Scientology? answers questions about, 275
curing the, 447	what success in clearing this planet depends upon, 224
definition, 439	what we're salvaging people from, 275
door recommended for the, 446	Scn; see Scientology
dry sauna vs, wet sauna, 168	scurvy,
eucalyptusoiland, 181	traditionalremedyfor, 171
exercise and, 180	Vitamin C deficiency and, 171
finishing of the walls, 445	Search and Discovery; see also PTS Rundown; Sup
foundation and flooring, 445	pressed Person Rundown
getting too warm or feeling faint in the, 180	commands, 25
having a hard time spending consecutive hours in the,	definition, 299
180	item "me" must be accepted on any S & D list, 237
how to build a, 439	prepchecking any item that does not F/N, 25
how to take a, 447	procedure for three S & Ds, 25
hygiene, 447	PTS Rundown and, 90, 93
insulation, 445	still valid, 90
jewelry removed before going into the, 447	3 S & Ds procedure for PTS RD, 95
location of the, 439, 440	Secondary Scale, assessment procedure, 2
one for men and one for women, 447	Second Dynamic,
overheating in the, 180	cheating on your spouse, 223
prefabricated saunas, 447	husband/wife auditing teams, possible reason they
Purification Rundown and, 164,168,180	often fail, 242
reference books giving further data, 447	marriage and out-ethics, 223
running and, 167, 180	using "I knew you when you were" for 2D
running to work up circulation prior to going into	advantage, 91
sauna, 180	what obsessive attraction is based on, 93
salt depletion symptoms, 168	Second Wall of Fire, 268
scrubbing the room at least once, or oftener, daily, 181	Security Check(s)(ing); see also Confessional
shower before and after, 447	auditors who miss withholds, penalty, 242
shower before and after, 447 showers and locker rooms would be located near the,	change of characteristic is followed up if it is instant,
440	322

Security Check(s)(ing) (cont,)	set-up(s) (cont,)
ethics presence and, 242, 250	C/S 53 and, 264
Sec Checking, Integrity Processing and Confessionals	major actions and, 264
are all the same procedure, 245	most thorough way to set up a case, 264
self-auditing, handling, 64 selling Full Flow Dianetics, 59	PTS RD and, 92 what it consists of, 264
senior(s); see also executive	shallow running pc on Int RD, 213
responsible for ensuring juniors are studying, 428	shame, still stuck in the shame, blame and regret of the
who don't make their juniors study, 428	unconfessed overt or withhold, handling, 227
sensitivity,	shock treatment, pc had electric shock, handling, 65
convulsive or incorrect can squeeze, effects of, 154	Shorter Oxford Dictionary, 182
E-Meter Drill 5RA—Can Squeeze, 312	Short Form Product Clearing; see Product Clearing
errors, 154	shut-off(s),
F/N can be obscured and mistaken for a read if sensitivity too high, 149,152	misunderstoods can act as perception shut-offs, 329 somatic shut-off due to drugs, medicine or alcohol, 22
F/Ns and, 6, 9, 149, 152, 154, 315	sickness; see illness
importance of getting the correct sensitivity setting	sight; see eyesight
for each pc at each session, 315	significance, getting into a lot of think-think and unnec
is different for almost every pc and can change, session	essary significance, 330
to session, even for one pc, 154	simplicities, slmple,
"latent reads" and sensitivity too high, 154	all fundamental discoveries are essentially simple one
procedure for determining the, 4, 312, 319	50
reads obscured by sensitivity too low, 154, 315 set for 1/3 of a dial drop on the can squeeze, 4, 9, 70,	why a person cannot get down to a subject's basic simplicities, 311
155, 312, 315, 316, 320	Single Dianetics,
setting sensitivity at the beginning of each session, 4	putting in Flow Zero on a Single pc, 53
there is no set sensitivity for a pc at any grade level, 4	running the missing flows if reading, 57
too low vs, too high, 6, 9, 154, 315	sins, power to forgive, 225, 227
sentences, how long to use the word in, 133, 182	sinuses, eucalyptus oil and, 181
service(s),	skill, making far too heavy use of a skill simply because
Advanced Org services, 272	it is easy, 12
Class IV Org courses, 271 Class IV Org services, 269	skin cancer, run out by niacin, 173 sleep; see also rest
Class VI Org (Saint Hill) services, 271	advisable not to fall asleep in the sauna, 181
Flag services, 273	Purification Rundown and, 168
prices; see prices	smoking in the course room, 224
why Flag lower org services cost more, 273	society; see culture
service facsimilie(s); see also defense mechanism	Socrates, thesis-antithesis-synthesis philosophical equa
Crashing MU and, 389 definition, 389	tion, 369 sodium chloride; <i>see</i> salt
engrams and, 389	Solo auditing,
False Data Stripping, Crashing Mis-U tech, O/W	OT Level Debug and Repair, what it handles, 274
handling and service facsimile tech must be employed	
where needed in checkouts, 375	auditing, 272
justifications are cousins to, 389	Solo Auditors Course,
pc has service facs, handling, 69	Advanced Orgs and, 272
references, 389 the most universally present aberration of making	taking lower levei professional auditor courses before the, 272
others wrong, 307	solution(s),
session(s),	frailty of single solutions, 12
auditor seated closer to the door, 246	lots of unsolvable problems in the area, handling, 415
breaks; see breaks	unusual solution; see unusual solution
common denominator of flunked video TR sessions,	solvency, solvent,
435	debug tech and, 401
complete any Int RD flow on any reading button in one session, 40, 48	don't leave an enemy financed and solvent while you let your friends starve, 14
how the earliest session blows the later sessions, 58	somatic(s),
Int RD session rules, 40	auditing past exterior causing, 43
meter position while Auditing by List, 70	multiple somatic items, do we Triple or Quad them, 58
pc doing some exercises between sessions, handling, 67	shadowy remains of somatics blow with FFD, 59
pc had trouble understanding what was going on in a	shut-off due to drugs, medicine or alcohol, 22
session, handling, 69	SOP 8C, Drug Rundown and, 78
sensitivity can change, session to session, even for one	
pc, 154 session and social presence of a professional auditor,	source, twin always refers his fellow student to source materials, 383
437	South America, Simon Bolivar and, 11
start of session; see start of session	SP; see suppressive person
when pc exteriorizes in session it is the EP for that	spaceshlp, Hylan, 231
process or action, 80, 99, 105	spasms, calcium and, 174
set, readjusting the needle to set, 312	Special Rundown, 274
set-up(s), Advanced Orgs and, 272	spectatorlsm, 378 spells, handling pc who has cast spells, 67
AMYANCOU OLES AND, 4/4	spens, nanunng pe who has east spells, U/

spiritually, freeing the individual up spiritually, 163	staff course(s) (cont,)
spiritual practices, handling pc who has taken part in	getting staffcourses attended, 427
earlier spiritual practices, 67	putting staff courses there, 426
spot-checking,	schedules, 427
definition, 133	SSO responsibility for, 426
example, 136	standard staff courses are mandatory, 426
squirrel(ing),	Staff Course Supervisor, 427
suppressively validating squirrel practices or groups by stating they are producing Dianetic Clears, 328	Staff Course Supervlsor, 427 Staff Section, staff courses in the, 427
where it stems from, 7	Staff Section, staff courses in the, 427 Staff Section Officer,
SSO; see Staff Section Officer	authority of the SSO regarding staff study, 428
stability, with the ability to learn comes stability and the	getting executive support in maintaining regular staff
production of valuable products, 374	study, 427
staff (member), personnel,	purpose of, 426
absence of altitude, handling, 412	responsibility for standard staff courses, 426
absence of hatting, handling, 411	responsibility of ED to make sure that an SSO is
area or individual creating problems and demanding	posted, 426
solutions to them, handling, 405	what Ron would do as an SSO, 429
areas where staff aren't studying regularly are, in most	standard technology
cases, the bugged and nonproducing areas, 428	Class VIII Course and, 272
are the most on-purpose Scientologists around, 427	how it slips down to "some of the tech being applied
busy busy busy and totally unaware of the fact that they	when we can," 223
were producing absolutely nothing, handling, 408	nonstandard actions or interviews forbidden, 432
can't get out the products expected of him, handling, 408	what leads to wild efforts, new processes and any
conditions contributory to staff not studying, 427	thing but cool standard procedure, 7 Shnlslavsky, Konstantin, 368
counter-intention, handling, 415	starrate checkout; <i>see</i> checkout
creating problems and demanding solutions to them,	start of session,
handling, 415	Green Form when ruds won't fly at start of session,
day staff vs, Foundation staff study schedules, 427	261
debugging personnel problems, 403	high TA due to "audited over exterior," 32
doesn't attend study, handling, 411	setting sensitivity at the beginning of each session,
don't ever feel weaker because you work for somebody	state, letting pc attest to a state he achieved, 258
stronger, 20	statlstlc(s), stat(s),
how to live in the shadow or employ of a power, 20	down statistic, handling, 8
inability to communicate, handling, 412	DTS stat for completion of Dianetic Clear Special
lack of interest or no interest, 410	Intensive, 162
lack of organization, handling, 416	failing to recover after an SP is spotted in a depart
lack of technical know-how, handling, 412	ment, handling, 6
list of things that could be standing in the way of pro- duction, 408	only active suppression can drive a stat down, 8 plummeting HGC Completion Statistic, 5
no idea at all that products should be gotten out,	raisingstats, 429
handling, 413	rising statistics do not continue rising for long in the
no idea of the product, handling, 414	face of neglected hatting and training, 429
not organizing any corner of his area or work due to	SPs and, 6, 8
misunderstood words, 330	"upstats" is no excuse to not study, 429
other-intentionedness, handling, 415	wrong stat, debugging a, 404, 413
out-ethics, handling, 405	steam bath,
people who don't get products have low morale, 408	eucalyptus oil and, 181
people who don't study, 428	sauna vs, 181
people who have to have before they can do, 411	steer,
person who cannot be hatted at all has false data, 403	using meter reads to steer the person in False Data
push power in the direction of anyone on whose power	Stripping, 372
you depend, 20	using the read to steer him to the area and find the
raising staff pay, 429 responsibilities of leaders, 11	Mis-U, 353 stomach,
scarcity of personnel, handling, 411	upset stomach or a fearful or terrified condition may
schedules for study, 427	turn on with niacin, 173
senior who doesn't make sure his staff puts in study	Vitamin C causing stomach problems, 171
time off production hours, 403	vitamins causing stomach burn, 172
situation where someone does not organize any corner	stop is not a read, 36
of his area or work or organizations or lines, hand-	Straightwlre,
ling, 406	False Data Stripping and, 370
solution is not to immediately shoot them for not get-	locks and, 370
tingoutthe product, 356	removed locks and released illnesses without the pc
SSO responsibility for standard staff courses, 426	ever having run an engram, 370
staff courses are not mixed in with public courses, 427	when overdone it can key in underlying engrams, 370
won't complete a cycle of action, handling, 413	why it is called Straightwire, 370
staff course(s),	streptomycin, 157
are not mixed in with public courses, 427	Stuck, Date/Locate used to handle stuck points, 228
checksheets must exist for, 427	Date/Locate used to handle stuck points, 228

stuck (cont,) student(s) (cont,) getting the exact "when" and "where" will unstick talking or goofing off during course hours, 224 teach students to a win, 308, 310 him, 228 pc stuck in the time of an incident which acts as PT teaming up students of comparable case level and for him, handling, 228 ability, 378, 380 still stuck in the shame, blame and regret of the unthose who find study difficult, handling, 267 confessed overt or withhold, handling, 227 training at cause vs, training at effect, 379 stuck viewpoint in time, handling, 229 twin must have a misunderstood himself if he missed stuck viewpoint of location, handling, 229 the other student's goof, 381 twinning on a turn-about basis, 380 stuck flow. blowing the stuck flow of "going in," 196 twinning, what it does for students, 378 twin word clears his fellow student, 381 dissolving the obsessive stuck flow of going in (on Int RD), 213 when to twin, 379 Int is a compound of stuck flows and prior incidents, where there is a student reaction, a misunderstood word will be found, usually just before the point he 212 pc stuck on the stuck flow of time, 212 'stuck flow" phenomenon whereby he can't outflow StudentBoosterRundown, a fast study remedy, 273 the subject, 379 Student Correction List, what it handles, 270 time itself can be a, 212 study(ing); see also courses; student; training stuck picture(s), areas where staff aren't studying regularly are, in most handling, 116 cases, the bugged and nonproducing areas, 428 having him recall a time before it and recall a time auditing or training must not be continued over an after it, 116 unhandled PTS situation, 290 student(s); see also study; training conditions contributory to staff not studying, 427 abandoning one's twin, 381 courses—their ideal scene, 223 answers to students' questions, 382 Course Supervisor who lets students study without balancing inflow with outflow, 379 dictionaries and demo kits, 224 becoming much more aware of and able to find and day staff vs, Foundation staff study schedules, 427 handle his own misunderstoods, 132 dictionaries, names of those recommended, 182 blown student is recovered by his twin, 381, 382 doesn't attend study, handling, 41 1 blown students, handling with C/S 53, 220 executive responsibility for ensuring juniors are study cannot grasp or retain the data of the Data Series, ing, 427 handling, 56 he cannot think with the data and it does not seem to Course Supervisor who lets students study without dicapply, handling, 371 tionaries and demo kits, 224 how to clear a word, 182 disciplining himself not to go past misunderstood inability to learn and apply, handling, 374 words, 366 Mis-U can prevent a person from understanding the examples of student reactions and correct handlings remainder of what is heard or written, 329, 347 on M9, 135 morale and, 381 F/Ning students, 385 participation and action levels brought up by twinning, glibness; see glibness handling bogged students and their twins, 384 people who don't study, 428 handling students with questions, 427 'permissive" teaching, 378 handling the extensively mistrained glib student, 132 person backing off from applying data he is studying despite standard Word Clearing, handling, 371 how he goes into agreement with and contributes to an out-ethics course room, 223 person is not duplicating the material he has studied inability to learn and apply, handling, 374 despite Word Clearing, handling, 371 late for course, 384 person who has overts and withholds on a subject can may not be certified and may not be given a course notperforminthatarea, 311 completion until he has completed his twin, 381 processing or study under the duress of suppression morale and production, 381 will not produce results, 290 musteringstudents, 224 reason for people not studying is always misunder not getting students through their course and gradustoods, 428 senior who doesn't make sure his staff puts in study ated, penalty for, 224 one is responsible for getting his twin through the time off production hours, 403 "stuck flow" phenomenon whereby he can't outflow course, 381 out-ethics situation and, 384 the subject, 379 participation and action levels brought up by twinning, subjects; see subjects texts, choosing of, 368 permitting persons to come into the course room and there is no field in all the society where false data is bother students for any reason is not allowed, 224 not rampant, 367 producing causative, responsible graduates who can thosewhofind study difficult, handling, 267 apply what they have learned, 382 turn-about system described, 380 reading like a robot and suppressing everything, handtwinning on practical sections of course, 379 ling, 131 twinning reinstated, 377 responsibility of twins, 381 "upstats" is no excuse to not study, 429 slow student, handling, 267 when he can't seem to apply what he has "learned," "stuck flow" phenomenon whereby he can't outflow suspect false data, 368 the subject, 379 when to twin, 379 Supervisor checks up on any students who have been why trying to teach a correct datum over a false datum routed off course, 385 on the subject does not work, 369

```
Study Green Form, what it does, 270
                                                            Supervisor; see Case Supervisor; Course Supervisor
study tech, Course Supervisor not fully applying study
                                                            Supervisor Intensive, what it handles, 270
       teeh and using Word Clearing, 224
                                                            suppress(ed)(ion)(ive),
stupidity.
                                                                definition, 298
   curing him of his additives, complexities, apathy and
                                                                examples of suppressive acts, 303
       apparent stupidity on a subject, 370
                                                                getting a suppressed read by not being able to read
   Purification Rundown and, 176
                                                                   through an F/N, 145, 254
subject(s).
                                                                how suppression works, 276
   asking for his withhold on the subject during Crashing
                                                                Mis-Us, suppressing reactions to, 131
       Mis-U finding, 350
                                                                most illness is precipitated by, 271
   ehoosing a text on a, 368
                                                                only active suppression can drive a stat down, 8
   Crashing Mis-U may not be on the subject of the
                                                                pe who has been suppressed by another, handling, 63
       product itself but in an area related to the subject,
                                                                processing or study under the duress of suppression
                                                                   will not produce results, 290
   Crashing MU is a MU that crashes a subject and
                                                                restimulation caused by out-ruds plus a suppressive
       crashes a person, 387
                                                                   environment or situation, 24
   Crashing MU totally blocks person's understanding of
                                                                student reading like a robot and suppressing every the
subject, 387
                                                                   thing, handling, 131
                                                                suppressed physical condition and person on drugs,
   curing him of his additives, complexities, apathy and
                                                                   drink or medicine, 22
       apparent stupidity on a subject, 370
   examples of false texts, 368
                                                            Suppress button,
                                                                command, 37, 247
   getting off the track and clearing up a whole subject
       that has nothing to do with getting out his product,
                                                                ensure nothing was suppressed, invalidated or mis 356
          understood before leaving an unreading item, flow
   how his thinkingness locks up on the subject, 369
                                                                   or question, 253
                                                                getting a suppressed read by not being able to read
   justifications for failure to understand a subject or
       inability to turn out professional products, 388
                                                                   through an F/N, 145, 254
   mechanism of overrun of life subjects, 9
                                                                if Suppress or Invalidate reads, handling, 247
   no Crashing Mis-Us can be found on a subject yet it is
                                                                no read after putting in "Suppress" and "Invalidate,"
       obvious they exist, handling, 371, 386, 387
   people who don't complete cycles of action on certain
                                                                nulling unrun original items on the list with Suppress
       subjects have a Mis-U on them, 329
                                                                   and Invalidate buttons, 77
                                                                putting in Suppress, Invalidation or Misunderstood
   person giving reasons why it is OK not to understand
       the subject or area, handling, 388
                                                                   Words on the prepared list, 145
   person who has overts and withholds on a subject
                                                                when toputitin, 42
                                                            Suppressed Person Rundown,
       cannot perform in that area, 311
   psychology is the most false subject on the planet, 435
                                                                all Problems Processes must be run on the antagonistic
   sources of false data on a subject, 368
                                                                   terminal, 278
   "stuck flow" phenomenon whereby he can't outflow
                                                                antagonistic terminal handled with, 276
       the subject, 379
                                                                checking each flow for a read before running it, 277,
   there is no field in all the society where false data is
       not rampant, 367
                                                                commands for Problems Processes, 280
   untrainable on the subject due to false data, 435
                                                                dominant operating action of this RD, 279
   why a person cannot get down to a subject's basic
                                                                EP, 276, 277, 278, 280, 292
                                                                EP of each reading flow of each Problems Process on
       simplicities, 311
   why a person has a tendency to complicate a subject,
                                                                   the RD, 278, 280
       311
                                                                first and most vital action to begin the, 279
                                                                handles the other person connected to the pc, 91
   why getting off false data on a subject works, 369
                                                                HCOB on, 276, 279
   why trying to teach a correct datum over a false datum
       on the subject does not work, 369
                                                                how it works, 276
   withholds on a subject, effects of, 388
                                                                how long it is continued, 276
subjective,
                                                                important not to underrun the, 277
   definition, 432
                                                                magical new rundown, 276
   TRs are not a "think" action nor a subjective action,
                                                                metering and, 278
       433
                                                                only time it doesn't work, 277, 278, 280
subproduct(s),
                                                                persistent F/N and, 280
                                                                procedure, 277
   can be an overt product and block final products, 402
   how to compile a subproducts list, reference, 405
                                                                references, 279
successes, judging oneself by one's successes breeds con-
                                                                result it produces, 276
       fidence in one's ability, 15
                                                                R-Factor given to pc, 277
sulfadrugs, 159
                                                                substituting it for the engram part of the PTS RD,
sulfathiazole, 160
                                                                   276
                                                                target of this RD, 278
sunburn run out by niacin, 172
Super Power,
                                                                what it handles, 271
   description, 267
                                                                when the RD is done, 277
   Dianetic Clears and, 252, 271
                                                                who it can be done on, 278, 292
   for a student who cannot grasp or retain the data of
                                                            suppressive groups, definition, 298
       the Data Series, 56
                                                            suppressive person(s),
   New World Corps and, 267
                                                                cycle of action and, 404
                                                                definition, 298
   Power Processing vs, 267
   requirements for auditors or C/Ses to be trained to
                                                                denying do and enforcing unwanted do, 127
       deliver it, 301
                                                                denying Hav and enforcing unwanted Hav, 127
```

suppressive person(s) (cont,)	Teacher or Supervisor Intensive, what it handles, 270
handling the SP person or group and its relationship	technology, technical; see also materials
in the real universe to the pc, 91	all Dianetic remedies and general technology remain
offenses that can result in a Course Supervisor being declared SP, 224	in full use, 55 all of it remains very valid, 275
plummeting statistic and, 8	auditors who misapply tech, how you get them, 223
policy when an SP is discovered and declared in an	changing or losing issues, 303
org, 6	crime to alter and pervert tech or procedure to prevent
primary indicator of the presence of an SP in an org, 8	discovery of withholds, 303
primary targets in our technology for anyone seeking	debug tech; see debug tech
to mess it up, 6	discoveries and advancements in tech in 1978, 266
PTS Type Three and apparent SPs, 292	exact application depends on complete understanding,
references, 293	376
seeking peace without ever having been contacted, 271 statistic failing to recover after an SP is spotted in a	HCOBs; see Hubbard Communications Office Bulle tins
department, handling, 6	if it isn't written it isn't true, 317, 402
statistics and, 5, 6, 8	issuing issues in BTB or BPL form that contain in
Suppressed Person RD and, 276	correct and misleading data, 303
suppressive act to send pc through to attest to Dia-	lack of technical know-how, handling, 412
netic Clear when he hasn't truly made it, 244	Man has not necessarily properly defined everything in
tech statistic and, 5	his technical sphere or culture, 349
when an SP dominates an area, only ethics actions can	only source of technical data is LRH HCOBs, books
handle, 8	and tapes, 417
why his case doesn't improve, 8 why SPs are SPs, 127	out-tech; <i>see</i> out-tech perversions, 303
suspended certificate until auditor is retreaded, 52	primary targets in our technology for anyone seeking
sweating, sauna and, 168	to mess it up, 6
Sweat Program; see also Purification Rundown	recovery of, 5
Clear, OT or Dianetic Clear with unhandled drugs is	results, what they depend on, 376
handled with Objectives and, 262	standard tech; see standard tech
Drug Rundown and, 75	verbal tech; see verbal tech
for Clears, OTs and Dianetic Clears with drugs reading	why this technical culture is failing, 128
on C/S 53, 221 idea underlying the, 165	works when it is applied exactly, 376 temperature,
incompleteonthe, 166	getting the temperature subnormal with antibiotics,
Purification Program replaces the, 163	156
references, 75	glass of water or cigarette before temperature taking
sweat sult,	gives a false report, 157
is never worn in the sauna, 168	lowered temperature, what it means, 157
rubberized or vinyl-type, 167,180	rising temperature, what it means, 157
symbol(s), misunderstood word or symbol and overts and with-	what normal temperature is, 157 tension, high, 174
holds, 387	terminal, how he snaps in and becomes the, 245
misunderstood word or symbol defined, 363	testing, Purification Rundown and, 176
misunderstood word or symbol in the definition, hand-	textbook(s),
ling, 134,183	examples of false texts, 368
"not-understood" word or symbol, example, 365	false data and, 368
synonym(s),	finding a whole textbook false, 368
clearing of, 134,183	used to clear up a misunderstood, 366
definition, 129, 365 learn the full definition for a word as well as its syno-	which ones to choose, 368 therapy,
nyms, 365	handling former therapy, 65
synthesis, definition, 369	L, Ron Hubbard as an early discoverer and instigator
syphylis, cure of, 159	of vitamin therapy, 170
	thesis, definition, 369
ran.	Theta-MEST theory, Science of Survival and, 165
T	thetan(s); see also being; case; individual; Man; preclear
	a life form is a combination of life itself and the physi
TA; see tone arm	cal universe, 166 a very few thetans have never been anything but Clear,
talking, pc dislikes talking to an auditor, handling, 61	328
tanglefoot, 425	fact which disproved that Man was an animal, 211
tapes, only source of technical data is LRH HCOBs,	judging oneself by one's successes breeds confidence
books and, 417	in one's ability, 15
target(s),	one is what one is, not what one is admired or hated
bugged targets, 400	for, 15
debugging programs or, 400 teach(ing); see also study; training	proof of the existence of a, 44, 211 proof that Man is a spiritual being, timeless and death
"permissive" teaching, 378	less, 211
teach students to a win, 308, 310	toxic substances in the body causing restimulation, 166
why trying to teach a correct datum over a false datum	what really happens to a thetan who is not salvaged or
on the subject does not work, 369	processed and goes on down the route, 275

41:-1-(:) 41:-1-:	T
think(ing), thinkingness; see also thought	Touch Assist, out-Int and, 192
false data clogs up ability to think and learn, 374	toxin(s), toxic; see poison
he cannot think with the data and it does not seem to	track; see time track; whole track
apply, handling, 371	training; see also checkouts; course; Course Supervisor;
how thinkingness locks up on a subject, 369	drills; internship; student; study; teaching; TRs
inability to think with data, reason for, 368	answers to students' questions, 382
TRs are not a "think" action nor a subjective action,	balancing inflow with outflow, 379
433	cause vs, effect in training, 379
think-think, misunderstoods and, 330	course failures because twinning had fallen into mis
Third Dynamic, we operate on the, 384	use or fallen out completely, 377
thought, pc has taken part in earlier thought practices,	courses Class IV Orgs teach, 271
handling, 67	courses—their ideal scene, 223, 224
tick(s),	C/S doing the training and cramming because there
is always noted, 246	is no Qual Staff Training Officer or Cramming, 106
is not a read, 36	factors missing in modern permissive education, 378
too low a sensitivity making reads look like, 154	False Data Stripping and, 368
time,	False Data Stripping solves the problem of inability to
can be a stuck flow, 212	hat or train, 368
counting up wasted time because of disorganization,	getting training cheaply by taking the training route,
402	271
gettingstuckonthestuckflowof,212	how you get executives who will operate out-ethics,
is basically a postulate or consideration, 230	off-policy orgs, 224
no absolute system for measuring time, 230	inability to learn and apply, handling, 374
proof that Man is a spiritual being, timeless and death-	incomplete course is not allowed by Supervisor, 385
less, 211	inflow and, 379
stuck in the time of an incident which acts as PT for	late for course, 384
him, handling, 228	making the seemingly untrainable trainable, 437
stuck viewpoint in time, handling, 229	mandatory twinning on all practical courses, 377
systems for measuring time, 230	must not be continued over an unhandled PTS situa
that which is viewed in its own time, place, form and	tion, 290
event can be as-ised, 228	participation and action levels brought up by twinning,
there is no time in the reactive mind, 2	378
two incidents collapsed into one, time-wise, handling,	"permissive" teaching, 378
228	person must be at cause when he is expected to apply
time track; see also whole track	knowledge or skills, 379
pcs who can't move back on the time track more than	posting known criminals or incompetents to training
minutes, 212	posts, 303
understanding the basic laws of the time track and	pretendingtraining not attained, handling, 68
how R3RA commands handle and control the, 210	prices; see prices
tissue(s),	processing or study under the duress of suppression
all people have some fatty tissue, 170	will not produce results, 290
cleaning up the fat tissue in the body, 170	producing causative, responsible graduates who can
drugs can lodge in the, 165	apply what they have learned, 382
getting rid of the accumulation of biochemical de-	reduction incoursecosts, 269
posits, 167	rising statistics do not continue rising for long in the
LSD lodging in the, 165	face of neglected hatting and training, 429
niacin breaks up and unleashes LSD, marijuana and	SSO responsibility for standard staff courses, 426
other drugs and poisons from the tissues and cells,	"stuck flow" phenomenon whereby he can't outflow
172	the subject, 379
toxic substances tend to lock up mainly in the fat	student may not be certified and may not be given a
tissue, 170	course completion until he has completed his twin,
tone arm,	381
false TA pcs bugged by C/S 53 being done on them,	Supervisor checks up on any students who have been
222	routed off course, 385
floating TA; see floating TA	teaming up students of comparable case level and
high TA; see high TA	ability, 378
low TA; see low TA	texts, choosing of, 368
resistance is measured by, 45	turn-about system described, 380
tone arm action, tone arm motion,	twinning on practical courses, 379
changing process while TA shows good motion will	twinningreinstated, 377
leave pc with BPC, 319	undercut to all training and processing, 437
noted clearly in the worksheets, 335	untrainable on the subject due to false data, 435
tone level(s),	when he can't get through a specific drill or exercise
changing a chronic tone level, 305	in his training materials, suspect false data, 368
handling fixed, uncontrolled or unsuitable tone levels	when person comes to apply the tech, he is already
in an auditor, 305	able to outflow if he was trained using twinning,
tooth, teeth,	379
pc has tooth decay, handling, 64	when to twin, 379
problems due to Vitamin B1 taken without calcium,	why trying to teach a correct datum over a false datum
175	on the subject does not work, 369
Vitamin C and, 161, 174	tranquilizers, 164
touch shut off by Mis-U words, 329	transgression, individuation and, 245

trip(s),	TRs (cont,)
during the Purification Rundown, handling, 176	once an auditor's TRs are in, they are in, 418
LSD and, 165 restimulation of an LSD trip, 168, 175	once an auditor's TRs are "IN" they don't go out, 302 once his TRs are "in" they will stay in for life, 143
Triple Dianetics,	outnesses, handling, 435
do we Triple or Quad multiple somatic items, 58	out-TRs, see out-TRs
fourth flow is never suddenly introduced on Int if pc	"overrun?" and, 417
has been run on Triples, 54, 57 putting in Flow Zero on a Triple pc, 53	"pat-a-cake" TRs, 418, 419 "permissive TRs," 420
running the missing flows if reading, 57	permissive TRs, results of, 436
TRs,	preliminary step to drilling TRs, 435
ARC and, 435	procedure, 142, 417-420
ARC triangle and, 435, 436 are drills on the various parts of the comm formula,	reactive body motions and, 419 reasonTRsaredone, 142
435	references, 433
are not a "think" action nor a subjective action, 433	rough or choppy TRs in Confessional make pc feel
are not processes, 418	accused, 250
auditor attitude and TRs during a Confessional, 250 auditor can't get results without TRs, 420	session and social presence of a professional auditor, 437
auditors not required to "drill TRs" in the morning	should sound live and interested and natural, 305
or evening as TRs do not fall out, 309	smooth TRs get you free needles, 10
auditors whose TRs are out, handling, 302	student hangs up or fails on a later TR, handling, 419
basics resurrected, 433	study of the theory upon which the TRs are based, 434
basics underlying the, 434 being able to do a faultless 2 hour TR 0, 143	teaching of, 433, 436 the true data on communication and, 435
being who can handle anyone with communication	twinning is mandatory on any Upper Indoc and Objec
alone, 437	tives Course, 378
blinking and, 418, 419	understanding the use of, 435
cancellation of destructive BTBs and BPLs on, 417 challenging or accusative attitude, 353	valuable final products of, 437 video-taped TRs, 433
checking an auditor's TRs in Cramming, 418	way to master TRs, 436
coaches and, 418, 419	why TRs are done, 434
coaching TRs, 143	wins and, 142, 309, 418
coach to wins, not losses, 436 common denominator of flunked video TR sessions,	Word Clearing Method 9 and, 140
435	wriggling around, moving, fidgeting and, 418 TR 0; see also confronting
communication cycle and, 143, 435	being able to do a faultless 2 hour TR 0, 143
communication formula and, 435	"blinkless TR 0," definition, 419
cycling through TRs, 142, 307, 308, 419	cycling through TRs, 142
cycling through TRs, new definition, 419 "dailyTRs," 419	excessive blinking and, 419 manifestations that show that a person is not con
definition, 435	fronting, 418
definition of TRs the Hard Way, 436	TR 1,
dirty needle caused by bad TRs, 10	cycling through TRs, 142
doingness, TRs are a, 433 each button is flattened before it is left, 436	evidence that auditor has no impingement with TR 1, 145
EP, 437	Mood Drills and, 305
false data and, 434	TR 2; see also acknowledgements
False Data Stripping to correct TR outnesses, 435	cycling through TRs, 143
flunks and, 436 getting an honest TRs tape passed by competent au-	poor or comm lag TR 2 in a Confessional, effects of, 250
thority before he audits anybody, 302	TR 3, cycling through TRs, 143
good auditor gets case gain on a pc on his TRs and	TR 4, cycling through TRs, 143
comm cycle aione, 420	TRs Course, Hard TRs Course,
gotten in by drilling them hard, 433 gradients in TRs, 142, 418	ability to confront and communicate are brought abou on the, 307
Hard TRs Course; see TRs Course	ARC triangle and, 434
Hard TRs make an auditor, 436	cancellation of destructive BTBs and BPLs on TRs,
Hard Way TRs, 419, 420	417
Hard Way TRs vs, permissive TRs, 436	Change the Civilization Eval and, 307
HAS Course vs, Hard TRs, 436 how long TRs are drilled, 418	checksheet for the TRs Course which is studied before the student does his TRs, 308
I can get somebody through TRs in three days, 420	communication formula in clay as the beginning part
idea that interns and auditors do daily TRs, 418	of, 434
idea that one's TRs could go out overnight, 418	confront tech has to be part of the TR checksheet,
importance of knowing how A and R and C inter- relate, 436	311 definition of TRs the Hard Way, 436
low TA caused by overwhelming TRs, 149, 152	drug case and, 74, 437
"Major Stable Win" and, 418	Drug RD and, 74, 437
manifestations that show that a person is not con-	EP, 437
fronting, 418 Mood Drills and 305	failing auditors and, 309
Mood Drills and, 305	fast, successful TRs Courses, 143

TRs Course, Hard TRs Course (cont,)	twin(s), twinning (cont,)
Hard TRs Course as an Academy prerequisite, 418	puts students into communication, into doingness and
issued very soon in unalterable book form, 434 length of time to do a, 418, 420	participation, 378 reasons for, 378
mandatory twinning on the, 377	responsibility of twins, 381
mild TRs Course in Division 6, 434	"round robin," 383
new TRs Course at the beginning of major courses, 309	rule of, 380
no auditor may audit in an HGC who has not done a HardTRsCourse, 302	Supervisor's responsibility to enforce twinning, 382 teaming up students of comparable case level and
Objectives and, 437 omitted checksheet, 434	ability, 378, 380
out-basics, 434	turn-about system described, 380 turning a twinship into a trio, 383
prerequisite, 437	twin always refers his fellow student to source materi
preventing horrible slows on, 435	als, 383
psychologists took longest to get through, 435	verbal data and, 382
Purification Rundown and 437	what twinning does, 378
references on Hard TRs Course, 76	when person comes to apply the tech, he is already
time it takes to do one, 437 twinning is mandatory on, 379	able to outflow if he was trained using twinning, 37 when to twin, 379
when it comes to making auditors, there is no sub-	why twinning is so vital, 378
stitute for Hard TRs, 434	Word Clearing and, 379
truth, true,	Word Clearing Method 9 and, 378, 379, 380
as-isness and, 228	two-way communication(s),
doesn't bruise very easily 275 if it isn't written it isn't true, 317, 402	auditor requirements before being allowed to do any two-way comm, 104
person will not necessarily read on something that he	converting the PTS RD 2WCs for items into L & N
believes to be true, 371	questions, 127
"Try not to be three feet back of your head," 212	Dianetic Clear Special Intensive and,335
turn, what turns it on will turn it off, 172	don't run anything else but Int when Int is out, and
turn-about system, 380	that includes two-way comm, 217
TV, false data and, 368 twenty-four hour Repair rule,	EP of all two-way comm sessions, 41 Int RD two-way comm session must follow Int RD by
Crashing Mis-U finding and, 356	not less than a day nor more than a week, 41
False Data Stripping and, 374	Int RD two-way comm was omitted or not in a separate
twin(s), twlnning,	session, handling, 38
abandoning one's twin, 381	on Int and Ext, 33, 38
assigning twins, 379, 380	procedure for two-way comm on Int-Ext, 38
background, 378 balancing inflow with outflow, 379	2WCing the C/S 53 itself, 222 2WC; see two-way communication
blown student is recovered by his twin, 381, 383	2 WC, see two-way communication
brings people out of their First Dynamic and onto the Third, 378	
bugs on, 383	${f U}$
cancellation of issues cancelling twinning, 377	
courses twinning is mandatory on, 379	ymdamayt
definition, 377 done on a "turn-about" basis, 380	undercut, rundown that undercuts every case, 164
"double flunk," when it is given, 382	to all training and processing, 437
E-Meter Drills and, 378, 379	understand(ing),
essence of, 379	ARC and, 435
failure of a twin to be a twin, handling, 382	clearing a word to full conceptual understanding, 183
"games condition" and, 382 gets students extroverted, 378	complete understanding depends on freedom from misunderstood words, 376
gets students extroverted, 378 gets students to take responsibility for their fellow	conceptual understanding, 133,183, 425
man, 378	Crashing Mis-U and cycle of understanding, 348
handling bogged students and their twins, 384	Crashing MU totally blocks person's understanding of
if one twin goes to Review or Ethics the other goes,	the subject, 387
381, 382, 383, 384	cycle of action and cycle of understanding, 348
if one twin should blow, the other twin must go and get him, 381	detecting if he has or hasn't got the Crashing Mis-U cleared up, 352
if the twin has missed the student's goof, he must have	exact application depends on complete understanding,
misunderstoods of his own, 382	376
morale and, 381	justifications for failure to understand a subject or
mutual rudiments between twins, 384	inability to turn out professional products, 389
one does not musical chair twins, 379	misunderstood words; see misunderstood words
one is responsible for getting his twin through the	person giving reasons why it is OK not to understand
course, 381 participation and action levels brought up by, 378	the subject or area, handling, 388 when words are understood, communication can'take
permissive teaching vs, 378	place, 184
practical courses and, 377, 379	universe; see physical universe
Primary Rundown and, 380	unusual solution(s),
Purification Rundown and, 177	Case Supervisor and, 7

unusual solution(s) (cont,)	Vitamin B1 (cont,)
definition, 6	Cal-Mag balaneing out the, 175
poliey on, 6	delirium tremens and, 171
Upper Indoc, twinning is mandatory on any Upper Indoe	LSD burns it up, 171
and Objectives Course, 379 upset(s),	nightmares and, 171 Purification Rundown dosage, 171
auditing past exterior eausing, 43, 98	teeth problems due to Vitamin B1 taken without cal
pc protest, upset or apprehension over extensive repair	cium, 175
aetions or a list having to be F/Ned, main eause	VitaminB2forstomaehandboweleomplaints, 161
of, 146	Vitamin C,
probable main reason for pe upset or protest against	creating a deficiency in C by administering B and
"overrepair," 255	calcium, 1 74
quarrels or upsets on M9, handling, 140	deficiencies result in scurvy, 171
	deficiency brought about by drugs, 171 deficiency characteristies of C, 174
${f v}$	diarrhea ean be eaused by, 171
•	for helping eolds and infections, 161
	for sore teeth or gums, 161
valence, PTS RD and valence shifts, 92	inereased in proportion to the niaein given, 171
valuable final product(s),	"live C" from raw onions or raw potatoes, 171
debugging a wrong VFP or wrong product, 404	Purification Rundown dosage, 171
of TRs, 437	stomach problems eaused by, 171
wrong VFP, handling, 414	teeth and, 161, 174
vegetables, Purification Rundown and, 169 verbal data, verbal tech,	trips during Purification Rundown handled with, 176 Vitamin D, Purification Rundown dosage, 171
auditors who give and aeeept verbal data, how you get	Vitamin E, Purification Rundown dosage, 171 Vitamin E, Purification Rundown dosage, 171
them, 223	2, 1 a 2, 1 a 1 a 1 a a 1 a 1 a
eategories which constitute verbal tech, 318	
Course Supervisor and, 382	
handling, 410	\mathbf{W}
how to defeat verbal teeh, 317, 402	
How to Defeat Verbal Teeh Cheeklist, 402	1.1.
penalties for, 318	war only brings anarehy, 14
references, 382 technical perversion and, 303	water, Purification Rundown and, 168,169 W/Cing; see Word Clearing
twinning and, 382	welght changes on the Purification Rundown, 170
verbal hatting is the main source of false definitions	well done, Full Flow Table is done in auditor's admin
and false data, 367	time for well done time eredits, 54
very good Indicators; see good indicators	W/H; see withhold
VFP; see valuable final product	"What could you say?", 61
video taped TRs, 433 viewPoint,	What is Scientology?
stuck viewpoint in time, handling, 229	answers questions asked about Seientology, 275 description, 251
stuck viewpoint in time, handling, 229	sending a copy to antagonistic persons, 291
vinegar, calcium and, 175	what turns it on will turn it off, 173
virus,	wheat rust, 165
definition, 156	whole track, backtrack; see also time track
germ infections and virus infections, 156	drug ease seldom goes baektraek well, 73
penieillin is usually no good for virus infections, 160	drugs turning on whole track pictures, 74
Vitamin(s); see also nutrition antibiotics and, 158,161	pc consistently immediately dives whole track on Confessional questions, handling, 248
cheeking for vitamin and mineral deficiencies before	people who don't go past track in Dianetics don't
Purification Rundown, 177	recover, 91
continued after the Purification Rundown, 178	whole track drugs not asked for on Drug RD, 186
increasing niacin and other vitamin quantities, 173	whole track system of measuring distance, 231
inproportion to one another, 173	Why Finding, auditor and Cramming assignment poli
L. Ron Hubbard as an early discoverer and instigator	cies, 431 Why Finding Drill Two concellation of 204
of vitamin therapy, 170 taken after meals or with yoghurt, 172	Why Finding Drill—Two, cancellation of, 304 wife, possible reason husband/wife auditing teams often
why overdosing one vitamin can create a deficiency	fail, 242
artificially of another vitamin, 173	win(s),
Vitamin A, Purification Rundown dosage, 171	bypassed wins on grades, handling, 69
Vitamin B Complex,	calling the prepared list complete when pc has a big
creating a deficiency in C by administering B and	win, 71
calcium, 174	foremost law, if one's ambition is to win, is of course
deficiency brought about by drugs, 171 LSD burnsitup, 171	to win, 18 giving pc an appropriate acknowledgement on his
Purification Rundown dosage, 171	win, 258
trips during Purification Rundown handled with, 176	how to have them as a C/S, 106
Vitamin B1,	intending to F/N the list but the pc is on a big win,
alcohol vs, 171	handling, 71
antibiotics and, 161	letting pc attest to a state he achieved, 258

win(s) (cont,)	Word Clearing (cont,)
letting pc have his win, 277	bogs, handling, 238
teach students to a, 308, 310	can be more than one F/N per word, 184
TRs and, 142, 309, 418	can't find a useful definition, handling, 354
witchcraft, handling pc who has practiced, 67	clearing a word must end in an F/N and VGIs, 184
withdrawnl Dymptoms, Hard TRs Course and Objectives	clearing a word to full conceptual understanding, 133,
to handle, 74	188, 425
withhold(d)ing); see also missed withholds; O/Ws	commonest error in, 366
audited over a W/H, handling, 62	consequences of no Word Clearing, 375
auditing over a withhold, effect of, 220	Course Supenisor not fully applying study tech and
auditor missing a withhold, what it stems from, 242	using Word Clearing, 224
auditors who miss withholds, penalty, 242	Crashing Mis-U finding vs, regular W/Cing, 349 definition of a cleared word, 183
Crashing MUs and, 387 crime to alter and pervert tech or procedure to prevent	derivation of word is cleared, 182
discovery of withholds, 303	detecting if he has or hasn't got the Crashing Mis-U
definition, 297	cleared up, 352
dirty needle caused by, 10	dictionaries, names of those recommended, 182
effects of withholds on a subject, 388	disassociation between the definition and the physical
fatal to miss a withhold on someone, 390	universe, 412
games conditions and, 245	do not try to fly ruds or word clear over out-Int or
if pc not in session you won't get the, 250	out-lists, 423
individuation and, 245	emotional reactions connected with a rejected defini
lack of a sense of organization lies below the level of	tion, handling, 366
MUs, overts and withholds and PTSness, 330, 406	errors, 238
manifestation of a withhold in addition to a Crashing	example of how to clear a word, 182
Mis-U, 356	examples of student reactions and correct handlings
misdirections of the pc indicate he is withholding,	on M9, 135
247-248	False Data Stripping and, 373
misunderstood word comes earlier in time and is more	false declares brought about by lack of, 375
basic than the withhold, 387	finding Crashing Mis-Us is not a substitute for full
misunderstood word or symbol and, 387	W/Cing, 347
person who has overts and withholds on a subject	folder check before starting a crammingor other Qual
cannot perform in that area, 311	corrective action, 423
power to forgive, 225, 227	getting a simpler dictionary, 183
pulling withholds in nonmetered Crashing Mis-U find-	had Qual corrective actions and has gotten worse or
ing, 350, 388, 390 pulling withholds must be thorough and go to real	made no improvement, handling, 423 handling MUs and confusions which are obscuring the
VGIs, 390	Crashing MU, 387
pulling withholds off the meter, 390	he is rejecting the material he is reading or the defini
stem from Mis-Us, 350	tion of the word he is clearing, handling, 371
still stuck in the shame, blame and regret of the	High Crime checkouts and, 375
unconfessed overt or withhold, handling, 227	how long to use the word in sentences, 133, 182
taking heavy drugs and alcohol because he had with-	how to clear a word, 133,182
holds and could not confront, 311	how to clear a word when you don't know the context,
upset caused by missing a, 351	183
what withholds add up to, 245	idioms have to be cleared, 134,182
word(s); see also misunderstood word	importance of the Word Clearer knowing the correct
can be more than one F/N per word, 183	definition of the word, 351
clearing a word to conceptual understanding, 133,	learn the full definition for a word as well as its syno
183, 425	nyms, 365
definition of a cleared word, 183	made to look up words he understood, handling (in
made to look up words he understood, handling (in	M9), 140
M9), 140	marry up routine M9 with Crashing Mis-U finding
misunderstood word or symbol defined, 363 notes in dictionary on word usage must be cleared, 134	and all of its steps where the person isn't making it otherwise, 362
"not-understood" word or symbol, example, 365	Method 9 is probably the top key method of Word
"word chains," handling, 183	Clearing today, 375
Word Clearer(s),	miracle results of Word Clearing make all the differ
first action is to himself look up the definition and	ence in the world to the quality of technical delivery,
derivation of the word, 351	375
High Crime checkouts and, 376	misunderstood word or symbol in the definition, hand
importance of the Word Clearer knowing the correct	ling, 134,183
definition of the word, 351	nattery about Qual corrective actions or Qual, hand
Mis-Us and, 134, 351	ling, 422
what happens when the Word Clearer has misunder-	notes in dictionary on word usage must be cleared,
stoods on the material being word cleared, 134	134, 183
Word Clearing; see also misunderstood words	obsolete definitions, when to clear them, 134, 182
all methods of W/Cing are utilized in Crashing Mis-U	out-Int and, 192, 423
finding, 349	people who have no idea of concept get bogged into
archaic definitions, when to clear them, 134, 182	terms and mechanics, 425
ask for instances of practical usage from the person	person backing off from applying data he is studying
you found a Crashing Mis-U on, 352	despite standard Word Clearing, handling, 371

Word Clearing (cont,)	Word Clearing Method 9 (cont,)
person is not duplicating the material he has studied	glib student on M9, spotting him, 131
despite Word Clearing, handling, 371	grammar book used to clear a word, 137, 138
person will not necessarily read on something that he believes to be true, 371	handling the extensively mistrained glib student, 132 High Crime checkouts and, 375
Qualifications Division and, 375	history of, 128
Quickie Grades brought about by lack of, 375	how long to use the word in sentences, 133
responsibility of twins during, 381	how to clear a word, 133
spending a lot of time clearing words within definitions	how to learn Method 9,129
of words, handling, 183	is a great civilization saver, 141
synonyms, clearing of, 134, 182 technical or specialized definitions, when to clear	is probably the top key method of W/Cing today, 128, 375
them, 133,182	it is the earlier word or symbol which has caused the
twinning on, 379	stumble or twitch or blink or omit or mispronuncia
twin word clears his fellow student, 381	tion or what have you, 128
using the read to steer him to the area and find the	made to look up words he understood, handling, 140
Mis-U, 353	marry up routine M9 with Crashing Mis-U finding and
utilize all methods of W/Cing and whatever else it takes to find the Crashing Mis-U, 362	all of its steps where the person isn't making it other wise, 362
what happens when the Word Clearer has misunder-	M8 preceding M9, 129, 132
stoods on the material being word cleared, 134	meter not required for, 129
which definition to clear first, 133	Mis-U may be in an area related to the subject and the
"word chains," handling, 183	word itself doesn't appear in the text you're hand
word not reading on the meter because the person "thinks he knows," 367	ling, 362 M9 Picture Book, 128,141
worksheets, contents and handling of, 140	never go robotic or rote on M9 procedure, 140
you've done full Crashing Mis-U and product debug	nonoptimum reaction equals Mis-U, 133
procedure and still haven't gotten the Crashing	nonoptimum reactions that may show up, 130
Mis-U, handling, 361	procedure, 128,132
Word Clearing Correction List,	quarrels or upsets on M9, handling, 140
form, 238 Method 5 and, 238	right way to do it, 128 spot-checking the student during, 133
Method 3 and, 238	student goes to Examiner at end of M9 session, 134
use of, 238	student reading like a robot and suppressing everyWord
Clearing Method 1,	thing, handling, 131
how to clear a word when you don't know the context,	take the materials one paragraph or section at a time
183	and M9 each other on it, 134
new Method 1 Word Clearing, 270 Word Clearing Method 2, having to do Method 2 and	teaching M9, 129,140 TRs and, 140
Method 4 on certain materials before the Crashing	twinning on, 378, 379, 380
MU can then be located, 387	usefulness of, 129
Word Clearing Method 4, having to do Method 2 and	virtueof, 129
Method 4 on certain materials before the Crashing	what happens when the Word Clearer has misunder
MU can then be located, 387 Word Clearing Method 5, how to clear a word when you	stoods on the material being word cleared, 134 what happens when the word that was misunderstood
don't know the context, 183	is located, 131
Word Clearing Method 6, how to clear a word when you	what is present when M9 doesn't work, 361
don't know the context, 183	where there is a student reaction, a misunderstood
Word Cle~ring Method 8,	word will be found, usually just before the point he
how to clear a word when you don't know the context,	reacted, 140
183 M9 preceded by, 129, 132	which definition to clear first, 133 why Method 9 works, 130
twinning on, 380	why one uses it, 129
Word Clearing Method 9,	you've M9ed the person on his post materials and he's
brings about ability of student to find and clear his	not getting it or making it, handling, 362
own Mis-Us, 132	work(ing),
common reading materials, M9 on, 132 cramming and, 375	don't ever feel weaker because you work for somebody stronger, 20
Crashing Mis-U will not always show up for what it	not organizing any corner of his area or work due to
is in M9ing, 361	misunderstood words, 330
definition, 129	working only to be thanked or admired, 15
does not uncover false data, Crashing Mis-Us, overts,	worksheet(s),
withholds or PTSness, 361	always mark the read an item gave on the, 37
done on a turn-about basis by the students themselves, 128	Confessional worksheets, routing of, 249 definition, 140
end result of a well done Method 9,141	prepared list remains in the folder stapled to the, 70
example of finding a Mis-U with M9, 131	reads, TA action, BDs and needle behavior noted
example of when you wouldn't ask him for his Mis-U,	clearly in the, 335
140	rules regarding worksheets apply to cramming and
examples of student reactions and correct handlings,	any other Qual corrective actions, 422
first versions of M9 were not correctly written up, 128	Word Clearing worksheets, contents and handling of, 140
mot versions of My were not correctly written up, 126	170

writers, people who go to writing courses in college almost never become writers, 307 written, if it isn't written it isn't true, 317, 402 wrong,

if pc knows all about it, it isn't wrong with him, 1 making himself right and others wrong, 389 pc concerned about being right or wrong, handling, 69

the most universally present aberration of making others wrong, 307

what is wrong with the pc is not known to the pc, 1 wrong Item(s); see also out-lists

due to failing to test the question for read, 36 hanging pc with a wrong/uncharged item, 190

W/S; see worksheet

Wundt, Wilhelm, false texts and, 368

Y

year, definition, 230 yoga, handling pc currently practicing, 66 yoghurt, antibiotics and, 161 niacintakenwith, 173 vitamins taken with, 172

\mathbf{Z}

Zombie

Mis-Us causing one to become a, 130 psychologist's mission to make the population into controllable zombies, 435